

Global Duplex Stainless Steel Pipe Market Research Report 2018

https://marketpublishers.com/r/G3AE43F70B1EN.html

Date: June 2018

Pages: 102

Price: US\$ 2,900.00 (Single User License)

ID: G3AE43F70B1EN

Abstracts

This report studies the global Duplex Stainless Steel Pipe market status and forecast, categorizes the global Duplex Stainless Steel Pipe market size (value & volume) by manufacturers, type, application, and region.

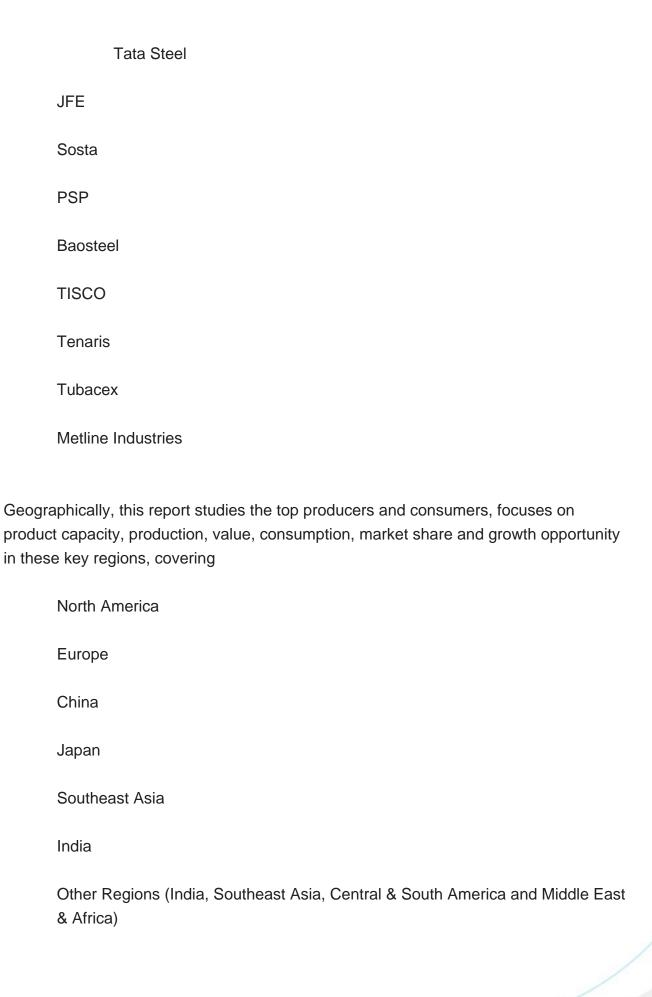
This report focuses on the top manufacturers in North America, Europe, Japan, China and other regions (India, Southeast Asia, Central & South America, and Middle East & Africa).

The global Duplex Stainless Steel Pipe market is valued at million US\$ in 2017 and will reach million US\$ by the end of 2025, growing at a CAGR of during 2018-2025.

The major manufacturers covered in this report

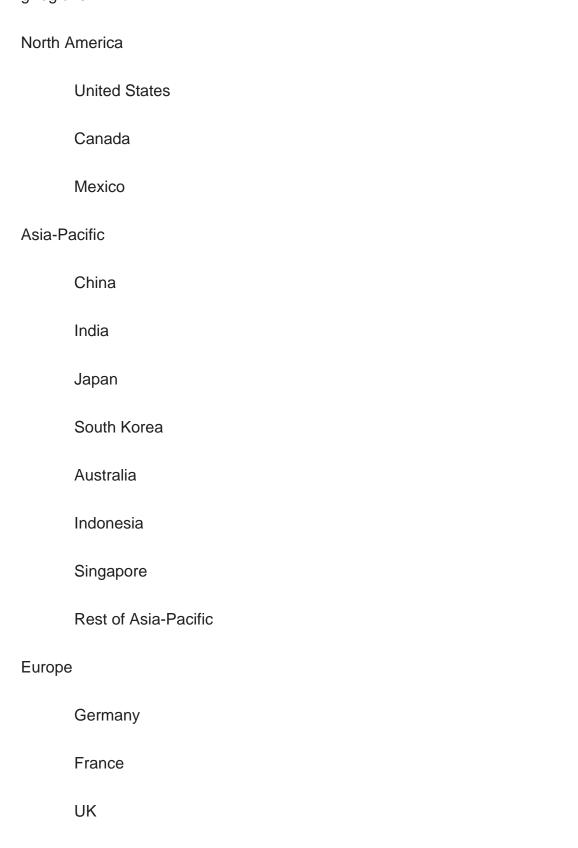
Outokumpu
Sandvik
Butting
ArcelorMittal
ThyssenKrupp
NSSMC
POSCO





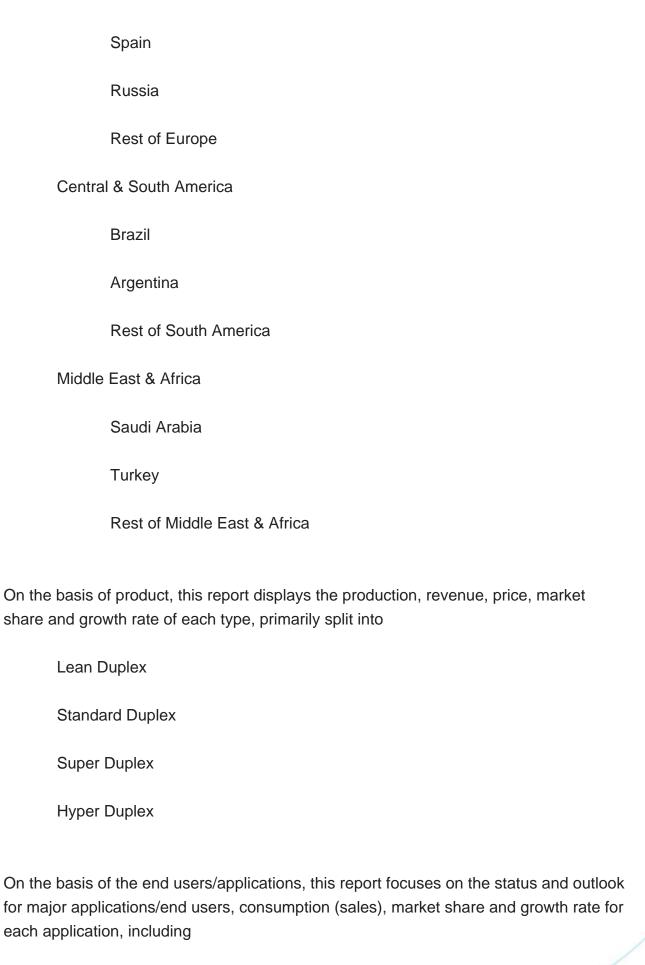


We can also provide the customized separate regional or country-level reports, for the following regions:



Italy







Offshore Oil and Gas

Chemical Process Industry

Chemical Tankers / Shipbuilding

Desalination / Water Treatment

Others

The study objectives of this report are:

To analyze and study the global Duplex Stainless Steel Pipe capacity, production, value, consumption, status (2013-2017) and forecast (2018-2025);

Focuses on the key Duplex Stainless Steel Pipe manufacturers, to study the capacity, production, value, market share and development plans in future.

Focuses on the global key manufacturers, to define, describe and analyze the market competition landscape, SWOT analysis.

To define, describe and forecast the market by type, application and region.

To analyze the global and key regions market potential and advantage, opportunity and challenge, restraints and risks.

To identify significant trends and factors driving or inhibiting the market growth.

To analyze the opportunities in the market for stakeholders by identifying the high growth segments.

To strategically analyze each submarket with respect to individual growth trend and their contribution to the market

To analyze competitive developments such as expansions, agreements, new product launches, and acquisitions in the market

To strategically profile the key players and comprehensively analyze their



growth strategies.

In this study, the years considered to estimate the market size of Duplex Stainless Steel Pipe are as follows:

History Year: 2013-2017

Base Year: 2017

Estimated Year: 2018

Forecast Year 2018 to 2025

For the data information by region, company, type and application, 2017 is considered as the base year. Whenever data information was unavailable for the base year, the prior year has been considered.

Key Stakeholders

Duplex Stainless Steel Pipe Manufacturers

Duplex Stainless Steel Pipe Distributors/Traders/Wholesalers

Duplex Stainless Steel Pipe Subcomponent Manufacturers

Industry Association

Downstream Vendors

Available Customizations

With the given market data, QYResearch offers customizations according to the company's specific needs. The following customization options are available for the report:

Regional and country-level analysis of the Duplex Stainless Steel Pipe market, by enduse.

Detailed analysis and profiles of additional market players.



Contents

Global Duplex Stainless Steel Pipe Market Research Report 2018

1 DUPLEX STAINLESS STEEL PIPE MARKET OVERVIEW

- 1.1 Product Overview and Scope of Duplex Stainless Steel Pipe
- 1.2 Duplex Stainless Steel Pipe Segment by Type (Product Category)
- 1.2.1 Global Duplex Stainless Steel Pipe Production and CAGR (%) Comparison by Type (Product Category)(2013-2025)
- 1.2.2 Global Duplex Stainless Steel Pipe Production Market Share by Type (Product Category) in 2017
 - 1.2.3 Lean Duplex
 - 1.2.4 Standard Duplex
 - 1.2.5 Super Duplex
 - 1.2.6 Hyper Duplex
- 1.3 Global Duplex Stainless Steel Pipe Segment by Application
- 1.3.1 Duplex Stainless Steel Pipe Consumption (Sales) Comparison by Application (2013-2025)
 - 1.3.2 Offshore Oil and Gas
 - 1.3.3 Chemical Process Industry
 - 1.3.4 Chemical Tankers / Shipbuilding
 - 1.3.5 Desalination / Water Treatment
 - 1.3.6 Others
- 1.4 Global Duplex Stainless Steel Pipe Market by Region (2013-2025)
- 1.4.1 Global Duplex Stainless Steel Pipe Market Size (Value) and CAGR (%)

Comparison by Region (2013-2025)

- 1.4.2 Status and Prospect (2013-2025)
- 1.4.3 27 Status and Prospect (2013-2025)
- 1.4.4 North America Status and Prospect (2013-2025)
- 1.4.5 Europe Status and Prospect (2013-2025)
- 1.4.6 China Status and Prospect (2013-2025)
- 1.4.7 Japan Status and Prospect (2013-2025)
- 1.5 Global Market Size (Value) of Duplex Stainless Steel Pipe (2013-2025)
 - 1.5.1 Global Duplex Stainless Steel Pipe Revenue Status and Outlook (2013-2025)
- 1.5.2 Global Duplex Stainless Steel Pipe Capacity, Production Status and Outlook (2013-2025)

2 GLOBAL DUPLEX STAINLESS STEEL PIPE MARKET COMPETITION BY



MANUFACTURERS

- 2.1 Global Duplex Stainless Steel Pipe Capacity, Production and Share by Manufacturers (2013-2018)
- 2.1.1 Global Duplex Stainless Steel Pipe Capacity and Share by Manufacturers (2013-2018)
- 2.1.2 Global Duplex Stainless Steel Pipe Production and Share by Manufacturers (2013-2018)
- 2.2 Global Duplex Stainless Steel Pipe Revenue and Share by Manufacturers (2013-2018)
- 2.3 Global Duplex Stainless Steel Pipe Average Price by Manufacturers (2013-2018)
- 2.4 Manufacturers Duplex Stainless Steel Pipe Manufacturing Base Distribution, Sales Area and Product Type
- 2.5 Duplex Stainless Steel Pipe Market Competitive Situation and Trends
 - 2.5.1 Duplex Stainless Steel Pipe Market Concentration Rate
- 2.5.2 Duplex Stainless Steel Pipe Market Share of Top 3 and Top 5 Manufacturers
- 2.5.3 Mergers & Acquisitions, Expansion

3 GLOBAL DUPLEX STAINLESS STEEL PIPE CAPACITY, PRODUCTION, REVENUE (VALUE) BY REGION (2013-2018)

- 3.1 Global Duplex Stainless Steel Pipe Capacity and Market Share by Region (2013-2018)
- 3.2 Global Duplex Stainless Steel Pipe Production and Market Share by Region (2013-2018)
- 3.3 Global Duplex Stainless Steel Pipe Revenue (Value) and Market Share by Region (2013-2018)
- 3.4 Global Duplex Stainless Steel Pipe Capacity, Production, Revenue, Price and Gross Margin (2013-2018)
- 3.5 North America Duplex Stainless Steel Pipe Capacity, Production, Revenue, Price and Gross Margin (2013-2018)
- 3.6 Europe Duplex Stainless Steel Pipe Capacity, Production, Revenue, Price and Gross Margin (2013-2018)
- 3.7 China Duplex Stainless Steel Pipe Capacity, Production, Revenue, Price and Gross Margin (2013-2018)
- 3.8 Japan Duplex Stainless Steel Pipe Capacity, Production, Revenue, Price and Gross Margin (2013-2018)
- 3.9 Southeast Asia Duplex Stainless Steel Pipe Capacity, Production, Revenue, Price and Gross Margin (2013-2018)



3.10 India Duplex Stainless Steel Pipe Capacity, Production, Revenue, Price and Gross Margin (2013-2018)

4 GLOBAL DUPLEX STAINLESS STEEL PIPE SUPPLY (PRODUCTION), CONSUMPTION, EXPORT, IMPORT BY REGION (2013-2018)

- 4.1 Global Duplex Stainless Steel Pipe Consumption by Region (2013-2018)
- 4.2 North America Duplex Stainless Steel Pipe Production, Consumption, Export, Import (2013-2018)
- 4.3 Europe Duplex Stainless Steel Pipe Production, Consumption, Export, Import (2013-2018)
- 4.4 China Duplex Stainless Steel Pipe Production, Consumption, Export, Import (2013-2018)
- 4.5 Japan Duplex Stainless Steel Pipe Production, Consumption, Export, Import (2013-2018)
- 4.6 Southeast Asia Duplex Stainless Steel Pipe Production, Consumption, Export, Import (2013-2018)
- 4.7 India Duplex Stainless Steel Pipe Production, Consumption, Export, Import (2013-2018)
- 4.6 Southeast Asia Duplex Stainless Steel Pipe Production, Consumption, Export, Import (2013-2018)
- 4.7 India Duplex Stainless Steel Pipe Production, Consumption, Export, Import (2013-2018)
- 4.8 South America Duplex Stainless Steel Pipe Production, Consumption, Export, Import (2013-2018)
- 4.9 Middle East and Africa Duplex Stainless Steel Pipe Production, Consumption, Export, Import (2013-2018)

5 GLOBAL DUPLEX STAINLESS STEEL PIPE PRODUCTION, REVENUE (VALUE), PRICE TREND BY TYPE

- 5.1 Global Duplex Stainless Steel Pipe Production and Market Share by Type (2013-2018)
- 5.2 Global Duplex Stainless Steel Pipe Revenue and Market Share by Type (2013-2018)
- 5.3 Global Duplex Stainless Steel Pipe Price by Type (2013-2018)
- 5.4 Global Duplex Stainless Steel Pipe Production Growth by Type (2013-2018)

6 GLOBAL DUPLEX STAINLESS STEEL PIPE MARKET ANALYSIS BY



APPLICATION

- 6.1 Global Duplex Stainless Steel Pipe Consumption and Market Share by Application (2013-2018)
- 6.2 Global Duplex Stainless Steel Pipe Consumption Growth Rate by Application (2013-2018)
- 6.3 Market Drivers and Opportunities
 - 6.3.1 Potential Applications
 - 6.3.2 Emerging Markets/Countries

7 GLOBAL DUPLEX STAINLESS STEEL PIPE MANUFACTURERS PROFILES/ANALYSIS

- 7.1 Outokumpu
- 7.1.1 Company Basic Information, Manufacturing Base, Sales Area and Its Competitors
 - 7.1.2 Duplex Stainless Steel Pipe Product Category, Application and Specification
 - 7.1.2.1 Product A
 - 7.1.2.2 Product B
- 7.1.3 Outokumpu Duplex Stainless Steel Pipe Capacity, Production, Revenue, Price and Gross Margin (2013-2018)
 - 7.1.4 Main Business/Business Overview
- 7.2 Sandvik
- 7.2.1 Company Basic Information, Manufacturing Base, Sales Area and Its Competitors
 - 7.2.2 Duplex Stainless Steel Pipe Product Category, Application and Specification
 - 7.2.2.1 Product A
 - 7.2.2.2 Product B
- 7.2.3 Sandvik Duplex Stainless Steel Pipe Capacity, Production, Revenue, Price and Gross Margin (2013-2018)
 - 7.2.4 Main Business/Business Overview
- 7.3 Butting
- 7.3.1 Company Basic Information, Manufacturing Base, Sales Area and Its Competitors
 - 7.3.2 Duplex Stainless Steel Pipe Product Category, Application and Specification
 - 7.3.2.1 Product A
 - 7.3.2.2 Product B
- 7.3.3 Butting Duplex Stainless Steel Pipe Capacity, Production, Revenue, Price and Gross Margin (2013-2018)



- 7.3.4 Main Business/Business Overview
- 7.4 ArcelorMittal
- 7.4.1 Company Basic Information, Manufacturing Base, Sales Area and Its Competitors
 - 7.4.2 Duplex Stainless Steel Pipe Product Category, Application and Specification
 - 7.4.2.1 Product A
 - 7.4.2.2 Product B
- 7.4.3 ArcelorMittal Duplex Stainless Steel Pipe Capacity, Production, Revenue, Price and Gross Margin (2013-2018)
 - 7.4.4 Main Business/Business Overview
- 7.5 ThyssenKrupp
- 7.5.1 Company Basic Information, Manufacturing Base, Sales Area and Its Competitors
 - 7.5.2 Duplex Stainless Steel Pipe Product Category, Application and Specification
 - 7.5.2.1 Product A
 - 7.5.2.2 Product B
- 7.5.3 ThyssenKrupp Duplex Stainless Steel Pipe Capacity, Production, Revenue, Price and Gross Margin (2015-2018)
 - 7.5.4 Main Business/Business Overview
- 7.6 NSSMC
- 7.6.1 Company Basic Information, Manufacturing Base, Sales Area and Its Competitors
 - 7.6.2 Duplex Stainless Steel Pipe Product Category, Application and Specification
 - 7.6.2.1 Product A
 - 7.6.2.2 Product B
- 7.6.3 NSSMC Duplex Stainless Steel Pipe Capacity, Production, Revenue, Price and Gross Margin (2013-2018)
 - 7.6.4 Main Business/Business Overview
- 7.7 POSCO
- 7.7.1 Company Basic Information, Manufacturing Base, Sales Area and Its Competitors
 - 7.7.2 Duplex Stainless Steel Pipe Product Category, Application and Specification
 - 7.7.2.1 Product A
 - 7.7.2.2 Product B
- 7.7.3 POSCO Duplex Stainless Steel Pipe Capacity, Production, Revenue, Price and Gross Margin (2013-2018)
 - 7.7.4 Main Business/Business Overview
- 7.8 Tata Steel
 - 7.8.1 Company Basic Information, Manufacturing Base, Sales Area and Its



Competitors

- 7.8.2 Duplex Stainless Steel Pipe Product Category, Application and Specification
 - 7.8.2.1 Product A
 - 7.8.2.2 Product B
- 7.8.3 Tata Steel Duplex Stainless Steel Pipe Capacity, Production, Revenue, Price and Gross Margin (2013-2018)
 - 7.8.4 Main Business/Business Overview
- 7.9 JFE
- 7.9.1 Company Basic Information, Manufacturing Base, Sales Area and Its Competitors
 - 7.9.2 Duplex Stainless Steel Pipe Product Category, Application and Specification
 - 7.9.2.1 Product A
 - 7.9.2.2 Product B
- 7.9.3 JFE Duplex Stainless Steel Pipe Capacity, Production, Revenue, Price and Gross Margin (2013-2020)
 - 7.9.4 Main Business/Business Overview
- 7.10 Sosta
- 7.10.1 Company Basic Information, Manufacturing Base, Sales Area and Its Competitors
 - 7.10.2 Duplex Stainless Steel Pipe Product Category, Application and Specification
 - 7.10.2.1 Product A
 - 7.10.2.2 Product B
- 7.10.3 Sosta Duplex Stainless Steel Pipe Capacity, Production, Revenue, Price and Gross Margin (2013-2020)
 - 7.10.4 Main Business/Business Overview
- 7.11 PSP
- 7.12 Baosteel
- **7.13 TISCO**
- 7.14 Tenaris
- 7.15 Tubacex
- 7.16 Metline Industries

8 DUPLEX STAINLESS STEEL PIPE MANUFACTURING COST ANALYSIS

- 8.1 Duplex Stainless Steel Pipe Key Raw Materials Analysis
 - 8.1.1 Key Raw Materials
 - 8.1.2 Price Trend of Key Raw Materials
 - 8.1.3 Key Suppliers of Raw Materials
 - 8.1.4 Market Concentration Rate of Raw Materials



- 8.2 Proportion of Manufacturing Cost Structure
 - 8.2.1 Raw Materials
 - 8.2.2 Labor Cost
 - 8.2.3 Manufacturing Expenses
- 8.3 Manufacturing Process Analysis of Duplex Stainless Steel Pipe

9 INDUSTRIAL CHAIN, SOURCING STRATEGY AND DOWNSTREAM BUYERS

- 9.1 Duplex Stainless Steel Pipe Industrial Chain Analysis
- 9.2 Upstream Raw Materials Sourcing
- 9.3 Raw Materials Sources of Duplex Stainless Steel Pipe Major Manufacturers in 2017
- 9.4 Downstream Buyers

10 MARKETING STRATEGY ANALYSIS, DISTRIBUTORS/TRADERS

- 10.1 Marketing Channel
 - 10.1.1 Direct Marketing
 - 10.1.2 Indirect Marketing
 - 10.1.3 Marketing Channel Development Trend
- 10.2 Market Positioning
 - 10.2.1 Pricing Strategy
 - 10.2.2 Brand Strategy
 - 10.2.3 Target Client
- 10.3 Distributors/Traders List

11 MARKET EFFECT FACTORS ANALYSIS

- 11.1 Technology Progress/Risk
 - 11.1.1 Substitutes Threat
 - 11.1.2 Technology Progress in Related Industry
- 11.2 Consumer Needs/Customer Preference Change
- 11.3 Economic/Political Environmental Change

12 GLOBAL DUPLEX STAINLESS STEEL PIPE MARKET FORECAST (2018-2025)

- 12.1 Global Duplex Stainless Steel Pipe Capacity, Production, Revenue Forecast (2018-2025)
- 12.1.1 Global Duplex Stainless Steel Pipe Capacity, Production and Growth Rate Forecast (2018-2025)



- 12.1.2 Global Duplex Stainless Steel Pipe Revenue and Growth Rate Forecast (2018-2025)
- 12.1.3 Global Duplex Stainless Steel Pipe Price and Trend Forecast (2018-2025)
- 12.2 Global Duplex Stainless Steel Pipe Production, Consumption, Import and Export Forecast by Region (2018-2025)
- 12.2.1 North America Duplex Stainless Steel Pipe Production, Revenue, Consumption, Export and Import Forecast (2018-2025)
- 12.2.2 Europe Duplex Stainless Steel Pipe Production, Revenue, Consumption, Export and Import Forecast (2018-2025)
- 12.2.3 China Duplex Stainless Steel Pipe Production, Revenue, Consumption, Export and Import Forecast (2018-2025)
- 12.2.4 Japan Duplex Stainless Steel Pipe Production, Revenue, Consumption, Export and Import Forecast (2018-2025)
- 12.2.5 Southeast Asia Duplex Stainless Steel Pipe Production, Revenue, Consumption, Export and Import Forecast (2018-2025)
- 12.2.6 India Duplex Stainless Steel Pipe Production, Revenue, Consumption, Export and Import Forecast (2018-2025)
- 12.3 Global Duplex Stainless Steel Pipe Production, Revenue and Price Forecast by Type (2018-2025)
 - 12.3.1 North America Duplex Stainless Steel Pipe Consumption Forecast (2018-2025)
 - 12.3.2 Europe Duplex Stainless Steel Pipe Consumption Forecast (2018-2025)
 - 12.3.3 China Duplex Stainless Steel Pipe Consumption Forecast (2018-2025)
 - 12.3.4 Japan Duplex Stainless Steel Pipe Consumption Forecast (2018-2025)
 - 12.3.5 Southeast Asia Duplex Stainless Steel Pipe Consumption Forecast (2018-2025)
 - 12.3.6 India Duplex Stainless Steel Pipe Consumption Forecast (2018-2025)
 - 12.3.7 South America Duplex Stainless Steel Pipe Consumption Forecast (2018-2025)
 - 12.3.8 Middle East Duplex Stainless Steel Pipe Consumption Forecast (2018-2025)
- 12.4 Global Duplex Stainless Steel Pipe Production, Revenue and Price Forecast by Type (2018-2025)
- 12.5 Global Duplex Stainless Steel Pipe Consumption Forecast by Application (2018-2025)

13 RESEARCH FINDINGS AND CONCLUSION

14 APPENDIX

- 14.1 Methodology/Research Approach
- 14.1.1 Research Programs/Design
- 14.1.2 Market Size Estimation



- 14.1.3 Market Breakdown and Data Triangulation
- 14.2 Data Source
 - 14.2.1 Secondary Sources
 - 14.2.2 Primary Sources
- 14.3 Disclaimer

The report requires updating with new data and is sent in 2-3 business days after order is placed.



List Of Tables

LIST OF TABLES AND FIGURES

Figure Picture of Duplex Stainless Steel Pipe

Figure Global Duplex Stainless Steel Pipe Production (K MT) and CAGR (%)

Comparison by Types (Product Category) (2013-2025)

Figure Global Duplex Stainless Steel Pipe Production Market Share by Types (Product Category) in 2017

Figure Product Picture of Lean Duplex

Table Major Manufacturers of Lean Duplex

Figure Product Picture of Standard Duplex

Table Major Manufacturers of Standard Duplex

Figure Product Picture of Super Duplex

Table Major Manufacturers of Super Duplex

Figure Product Picture of Hyper Duplex

Table Major Manufacturers of Hyper Duplex

Figure Global Duplex Stainless Steel Pipe Consumption (K MT) by Applications (2013-2025)

Figure Global Duplex Stainless Steel Pipe Consumption Market Share by Applications in 2017

Figure Offshore Oil and Gas Examples

Table Key Downstream Customer in Offshore Oil and Gas

Figure Chemical Process Industry Examples

Table Key Downstream Customer in Chemical Process Industry

Figure Chemical Tankers / Shipbuilding Examples

Table Key Downstream Customer in Chemical Tankers / Shipbuilding

Figure Desalination / Water Treatment Examples

Table Key Downstream Customer in Desalination / Water Treatment

Figure Others Examples

Table Key Downstream Customer in Others

Figure Global Duplex Stainless Steel Pipe Market Size (Million USD), Comparison (K MT) and CAGR (%) by Regions (2013-2025)

Figure North America Duplex Stainless Steel Pipe Revenue (Million USD) and Growth Rate (2013-2025)

Figure Europe Duplex Stainless Steel Pipe Revenue (Million USD) and Growth Rate (2013-2025)

Figure China Duplex Stainless Steel Pipe Revenue (Million USD) and Growth Rate (2013-2025)



Figure Japan Duplex Stainless Steel Pipe Revenue (Million USD) and Growth Rate (2013-2025)

Figure Southeast Asia Duplex Stainless Steel Pipe Revenue (Million USD) and Growth Rate (2013-2025)

Figure India Duplex Stainless Steel Pipe Revenue (Million USD) and Growth Rate (2013-2025)

Figure Global Duplex Stainless Steel Pipe Revenue (Million USD) Status and Outlook (2013-2025)

Figure Global Duplex Stainless Steel Pipe Capacity, Production (K MT) Status and Outlook (2013-2025)

Figure Global Duplex Stainless Steel Pipe Major Players Product Capacity (K MT) (2013-2018)

Table Global Duplex Stainless Steel Pipe Capacity (K MT) of Key Manufacturers (2013-2018)

Table Global Duplex Stainless Steel Pipe Capacity Market Share of Key Manufacturers (2013-2018)

Figure Global Duplex Stainless Steel Pipe Capacity (K MT) of Key Manufacturers in 2017

Figure Global Duplex Stainless Steel Pipe Capacity (K MT) of Key Manufacturers in 2018

Figure Global Duplex Stainless Steel Pipe Major Players Product Production (K MT) (2013-2018)

Table Global Duplex Stainless Steel Pipe Production (K MT) of Key Manufacturers (2013-2018)

Table Global Duplex Stainless Steel Pipe Production Share by Manufacturers (2013-2018)

Figure 2017 Duplex Stainless Steel Pipe Production Share by Manufacturers
Figure 2017 Duplex Stainless Steel Pipe Production Share by Manufacturers
Figure Global Duplex Stainless Steel Pipe Major Players Product Revenue (Million USD) (2013-2018)

Table Global Duplex Stainless Steel Pipe Revenue (Million USD) by Manufacturers (2013-2018)

Table Global Duplex Stainless Steel Pipe Revenue Share by Manufacturers (2013-2018)

Table 2017 Global Duplex Stainless Steel Pipe Revenue Share by Manufacturers Table 2018 Global Duplex Stainless Steel Pipe Revenue Share by Manufacturers Table Global Market Duplex Stainless Steel Pipe Average Price (USD/MT) of Key Manufacturers (2013-2018)

Figure Global Market Duplex Stainless Steel Pipe Average Price (USD/MT) of Key



Manufacturers in 2017

Table Manufacturers Duplex Stainless Steel Pipe Manufacturing Base Distribution and Sales Area

Table Manufacturers Duplex Stainless Steel Pipe Product Category

Figure Duplex Stainless Steel Pipe Market Share of Top 3 Manufacturers

Figure Duplex Stainless Steel Pipe Market Share of Top 5 Manufacturers

Table Global Duplex Stainless Steel Pipe Capacity (K MT) by Region (2013-2018)

Figure Global Duplex Stainless Steel Pipe Capacity Market Share by Region (2013-2018)

Figure Global Duplex Stainless Steel Pipe Capacity Market Share by Region (2013-2018)

Figure 2017 Global Duplex Stainless Steel Pipe Capacity Market Share by Region Table Global Duplex Stainless Steel Pipe Production by Region (2013-2018)

Figure Global Duplex Stainless Steel Pipe Production (K MT) by Region (2013-2018) Figure Global Duplex Stainless Steel Pipe Production Market Share by Region

(2013-2018)

Figure 2017 Global Duplex Stainless Steel Pipe Production Market Share by Region Table Global Duplex Stainless Steel Pipe Revenue (Million USD) by Region (2013-2018)

Table Global Duplex Stainless Steel Pipe Revenue Market Share by Region (2013-2018)

Figure Global Duplex Stainless Steel Pipe Revenue Market Share by Region (2013-2018)

Table 2017 Global Duplex Stainless Steel Pipe Revenue Market Share by Region Figure Global Duplex Stainless Steel Pipe Capacity, Production (K MT) and Growth Rate (2013-2018)

Table Global Duplex Stainless Steel Pipe Capacity, Production (K MT), Revenue (Million USD), Price (USD/MT) and Gross Margin (2013-2018)

Table North America Duplex Stainless Steel Pipe Capacity, Production (K MT),

Revenue (Million USD), Price (USD/MT) and Gross Margin (2013-2018)

Table Europe Duplex Stainless Steel Pipe Capacity, Production (K MT), Revenue (Million USD), Price (USD/MT) and Gross Margin (2013-2018)

Table China Duplex Stainless Steel Pipe Capacity, Production (K MT), Revenue (Million USD), Price (USD/MT) and Gross Margin (2013-2018)

Table Japan Duplex Stainless Steel Pipe Capacity, Production (K MT), Revenue (Million USD), Price (USD/MT) and Gross Margin (2013-2018)

Table Southeast Asia Duplex Stainless Steel Pipe Capacity, Production (K MT),

Revenue (Million USD), Price (USD/MT) and Gross Margin (2013-2018)

Table India Duplex Stainless Steel Pipe Capacity, Production (K MT), Revenue (Million



USD), Price (USD/MT) and Gross Margin (2013-2018)

Table Global Duplex Stainless Steel Pipe Consumption (K MT) Market by Region (2013-2018)

Table Global Duplex Stainless Steel Pipe Consumption Market Share by Region (2013-2018)

Figure Global Duplex Stainless Steel Pipe Consumption Market Share by Region (2013-2018)

Figure 2017 Global Duplex Stainless Steel Pipe Consumption (K MT) Market Share by Region

Table North America Duplex Stainless Steel Pipe Production, Consumption, Import & Export (K MT) (2013-2018)

Table Europe Duplex Stainless Steel Pipe Production, Consumption, Import & Export (K MT) (2013-2018)

Table China Duplex Stainless Steel Pipe Production, Consumption, Import & Export (K MT) (2013-2018)

Table Japan Duplex Stainless Steel Pipe Production, Consumption, Import & Export (K MT) (2013-2018)

Table Southeast Asia Duplex Stainless Steel Pipe Production, Consumption, Import & Export (K MT) (2013-2018)

Table India Duplex Stainless Steel Pipe Production, Consumption, Import & Export (K MT) (2013-2018)

Table Global Duplex Stainless Steel Pipe Production (K MT) by Type (2013-2018)

Table Global Duplex Stainless Steel Pipe Production Share by Type (2013-2018)

Figure Production Market Share of Duplex Stainless Steel Pipe by Type (2013-2018)

Figure 2017 Production Market Share of Duplex Stainless Steel Pipe by Type

Table Global Duplex Stainless Steel Pipe Revenue (Million USD) by Type (2013-2018)

Table Global Duplex Stainless Steel Pipe Revenue Share by Type (2013-2018)

Figure Production Revenue Share of Duplex Stainless Steel Pipe by Type (2013-2018)

Figure 2017 Revenue Market Share of Duplex Stainless Steel Pipe by Type

Table Global Duplex Stainless Steel Pipe Price (USD/MT) by Type (2013-2018)

Figure Global Duplex Stainless Steel Pipe Production Growth by Type (2013-2018)

Table Global Duplex Stainless Steel Pipe Consumption (K MT) by Application (2013-2018)

Table Global Duplex Stainless Steel Pipe Consumption Market Share by Application (2013-2018)

Figure Global Duplex Stainless Steel Pipe Consumption Market Share by Applications (2013-2018)

Figure Global Duplex Stainless Steel Pipe Consumption Market Share by Application in 2017



Table Global Duplex Stainless Steel Pipe Consumption Growth Rate by Application (2013-2018)

Figure Global Duplex Stainless Steel Pipe Consumption Growth Rate by Application (2013-2018)

Table Outokumpu Basic Information, Manufacturing Base, Sales Area and Its Competitors

Table Outokumpu Duplex Stainless Steel Pipe Capacity, Production (K MT), Revenue (Million USD), Price (Outokumpu) and Gross Margin (2013-2018)

Figure Outokumpu Duplex Stainless Steel Pipe Production Growth Rate (2013-2018)

Figure Outokumpu Duplex Stainless Steel Pipe Production Market Share (2013-2018)

Figure Outokumpu Duplex Stainless Steel Pipe Revenue Market Share (2013-2018)

Table Sandvik Basic Information, Manufacturing Base, Sales Area and Its Competitors Table Sandvik Duplex Stainless Steel Pipe Capacity, Production (K MT), Revenue

(Million USD), Price (USD/MT) and Gross Margin (2013-2018)

Figure Sandvik Duplex Stainless Steel Pipe Production Growth Rate (2013-2018)

Figure Sandvik Duplex Stainless Steel Pipe Production Market Share (2013-2018)

Figure Sandvik Duplex Stainless Steel Pipe Revenue Market Share (2013-2018)

Table Butting Basic Information, Manufacturing Base, Sales Area and Its Competitors Table Butting Duplex Stainless Steel Pipe Capacity, Production (K MT), Revenue

(Million USD), Price (USD/MT) and Gross Margin (2013-2018)

Figure Butting Duplex Stainless Steel Pipe Production Growth Rate (2013-2018)

Figure Butting Duplex Stainless Steel Pipe Production Market Share (2013-2018)

Figure Butting Duplex Stainless Steel Pipe Revenue Market Share (2013-2018)

Table ArcelorMittal Basic Information, Manufacturing Base, Sales Area and Its Competitors

Table ArcelorMittal Duplex Stainless Steel Pipe Capacity, Production (K MT), Revenue (Million USD), Price (USD/MT) and Gross Margin (2013-2018)

Figure ArcelorMittal Duplex Stainless Steel Pipe Production Growth Rate (2013-2018)

Figure ArcelorMittal Duplex Stainless Steel Pipe Production Market Share (2013-2018)

Figure ArcelorMittal Duplex Stainless Steel Pipe Revenue Market Share (2013-2018)

Table ThyssenKrupp Basic Information, Manufacturing Base, Sales Area and Its Competitors

Table ThyssenKrupp Duplex Stainless Steel Pipe Capacity, Production (K MT),

Revenue (Million USD), Price (USD/MT) and Gross Margin (2013-2018)

Figure ThyssenKrupp Duplex Stainless Steel Pipe Production Growth Rate (2013-2018)

Figure ThyssenKrupp Duplex Stainless Steel Pipe Production Market Share (2013-2018)

Figure ThyssenKrupp Duplex Stainless Steel Pipe Revenue Market Share (2013-2018) Table NSSMC Basic Information, Manufacturing Base, Sales Area and Its Competitors



Table NSSMC Duplex Stainless Steel Pipe Capacity, Production (K MT), Revenue (Million USD), Price (USD/MT) and Gross Margin (2013-2018)

Figure NSSMC Duplex Stainless Steel Pipe Production Growth Rate (2013-2018)

Figure NSSMC Duplex Stainless Steel Pipe Production Market Share (2013-2018)

Figure NSSMC Duplex Stainless Steel Pipe Revenue Market Share (2013-2018)

Table POSCO Basic Information, Manufacturing Base, Sales Area and Its Competitors

Table POSCO Duplex Stainless Steel Pipe Capacity, Production (K MT), Revenue (Million USD), Price (USD/MT) and Gross Margin (2013-2018)

Figure POSCO Duplex Stainless Steel Pipe Production Growth Rate (2013-2018)

Figure POSCO Duplex Stainless Steel Pipe Production Market Share (2013-2018)

Figure POSCO Duplex Stainless Steel Pipe Revenue Market Share (2013-2018)

Table Tata Steel Basic Information, Manufacturing Base, Sales Area and Its Competitors

Table Tata Steel Duplex Stainless Steel Pipe Capacity, Production (K MT), Revenue (Million USD), Price (USD/MT) and Gross Margin (2013-2018)

Figure Tata Steel Duplex Stainless Steel Pipe Production Growth Rate (2013-2018)

Figure Tata Steel Duplex Stainless Steel Pipe Production Market Share (2013-2018)

Figure Tata Steel Duplex Stainless Steel Pipe Revenue Market Share (2013-2018)

Table JFE Basic Information, Manufacturing Base, Sales Area and Its Competitors

Table JFE Duplex Stainless Steel Pipe Capacity, Production (K MT), Revenue (Million

USD), Price (USD/MT) and Gross Margin (2013-2018)

Figure JFE Duplex Stainless Steel Pipe Production Growth Rate (2013-2018)

Figure JFE Duplex Stainless Steel Pipe Production Market Share (2013-2018)

Figure JFE Duplex Stainless Steel Pipe Revenue Market Share (2013-2018)

Table Sosta Basic Information, Manufacturing Base, Sales Area and Its Competitors

Table Sosta Duplex Stainless Steel Pipe Capacity, Production (K MT), Revenue (Million

USD), Price (USD/MT) and Gross Margin (2013-2018)

Figure Sosta Duplex Stainless Steel Pipe Production Growth Rate (2013-2018)

Figure Sosta Duplex Stainless Steel Pipe Production Market Share (2013-2018)

Figure Sosta Duplex Stainless Steel Pipe Revenue Market Share (2013-2018)

Table Production Base and Market Concentration Rate of Raw Material

Figure Price Trend of Key Raw Materials

Table Key Suppliers of Raw Materials

Figure Manufacturing Cost Structure of Duplex Stainless Steel Pipe

Figure Manufacturing Process Analysis of Duplex Stainless Steel Pipe

Figure Duplex Stainless Steel Pipe Industrial Chain Analysis

Table Raw Materials Sources of Duplex Stainless Steel Pipe Major Manufacturers in 2017

Table Major Buyers of Duplex Stainless Steel Pipe



Table Distributors/Traders List

Figure Global Duplex Stainless Steel Pipe Capacity, Production (K MT) and Growth Rate Forecast (2018-2025)

Figure Global Duplex Stainless Steel Pipe Revenue (Million USD) and Growth Rate Forecast (2018-2025)

Figure Global Duplex Stainless Steel Pipe Price (Million USD) and Trend Forecast (2018-2025)

Table Global Duplex Stainless Steel Pipe Production (K MT) Forecast by Region (2018-2025)

Figure Global Duplex Stainless Steel Pipe Production Market Share Forecast by Region (2018-2025)

Table Global Duplex Stainless Steel Pipe Consumption (K MT) Forecast by Region (2018-2025)

Figure Global Duplex Stainless Steel Pipe Consumption Market Share Forecast by Region (2018-2025)

Figure North America Duplex Stainless Steel Pipe Production (K MT) and Growth Rate Forecast (2018-2025)

Figure North America Duplex Stainless Steel Pipe Revenue (Million USD) and Growth Rate Forecast (2018-2025)

Table North America Duplex Stainless Steel Pipe Production, Consumption, Export and Import (K MT) Forecast (2018-2025)

Figure Europe Duplex Stainless Steel Pipe Production (K MT) and Growth Rate Forecast (2018-2025)

Figure Europe Duplex Stainless Steel Pipe Revenue (Million USD) and Growth Rate Forecast (2018-2025)

Table Europe Duplex Stainless Steel Pipe Production, Consumption, Export and Import (K MT) Forecast (2018-2025)

Figure China Duplex Stainless Steel Pipe Production (K MT) and Growth Rate Forecast (2018-2025)

Figure China Duplex Stainless Steel Pipe Revenue (Million USD) and Growth Rate Forecast (2018-2025)

Table China Duplex Stainless Steel Pipe Production, Consumption, Export and Import (K MT) Forecast (2018-2025)

Figure Japan Duplex Stainless Steel Pipe Production (K MT) and Growth Rate Forecast (2018-2025)

Figure Japan Duplex Stainless Steel Pipe Revenue (Million USD) and Growth Rate Forecast (2018-2025)

Table Japan Duplex Stainless Steel Pipe Production, Consumption, Export and Import (K MT) Forecast (2018-2025)



Table Global Duplex Stainless Steel Pipe Production (K MT) Forecast by Type (2018-2025)

Figure Global Duplex Stainless Steel Pipe Production (K MT) Forecast by Type (2018-2025)

Table Global Duplex Stainless Steel Pipe Revenue (Million USD) Forecast by Type (2018-2025)

Figure Global Duplex Stainless Steel Pipe Revenue Market Share Forecast by Type (2018-2025)

Table Global Duplex Stainless Steel Pipe Price Forecast by Type (2018-2025)

Table Global Duplex Stainless Steel Pipe Consumption (K MT) Forecast by Application (2018-2025)

Figure Global Duplex Stainless Steel Pipe Consumption (K MT) Forecast by Application (2018-2025)

Table Research Programs/Design for This Report

Figure Bottom-up and Top-down Approaches for This Report

Figure Data Triangulation

Table Key Data Information from Secondary Sources

Table Key Data Information from Primary Source



I would like to order

Product name: Global Duplex Stainless Steel Pipe Market Research Report 2018

Product link: https://marketpublishers.com/r/G3AE43F70B1EN.html

Price: US\$ 2,900.00 (Single User License / Electronic Delivery)

If you want to order Corporate License or Hard Copy, please, contact our Customer

Service:

info@marketpublishers.com

Payment

First name:

To pay by Credit Card (Visa, MasterCard, American Express, PayPal), please, click button on product page https://marketpublishers.com/r/G3AE43F70B1EN.html

To pay by Wire Transfer, please, fill in your contact details in the form below:

Last Haine.	
Email:	
Company:	
Address:	
City:	
Zip code:	
Country:	
Tel:	
Fax:	
Your message:	
	**All fields are required
	Custumer signature

Please, note that by ordering from marketpublishers.com you are agreeing to our Terms & Conditions at https://marketpublishers.com/docs/terms.html

To place an order via fax simply print this form, fill in the information below and fax the completed form to +44 20 7900 3970