

# Global Disposable Cookwares Market Professional Survey Report 2018

https://marketpublishers.com/r/GF175892B71EN.html

Date: June 2018

Pages: 103

Price: US\$ 3,500.00 (Single User License)

ID: GF175892B71EN

#### **Abstracts**

This report studies the global Disposable Cookwares market status and forecast, categorizes the global Disposable Cookwares market size (value & volume) by manufacturers, type, application, and region. This report focuses on the top manufacturers in North America, Europe, Japan, China, India, Southeast Asia and other regions (Central & South America, and Middle East & Africa).

The global Disposable Cookwares market is valued at xx million US\$ in 2017 and is expected to reach xx million US\$ by the end of 2025, growing at a CAGR of xx.x % between 2018 and 2025.

The major manufacturers covered in this report

American Metalcraft

Novacart

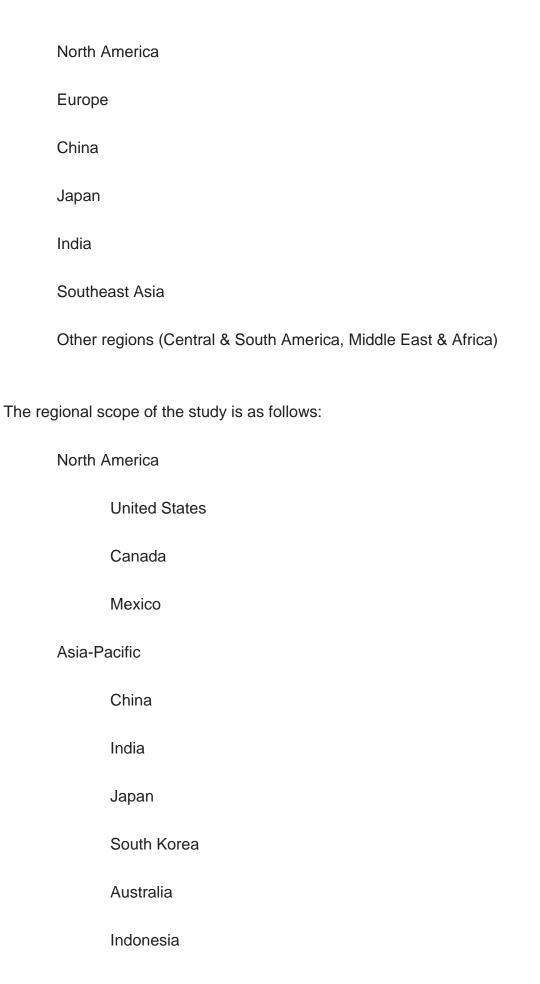
Pactiv

Western Plastics

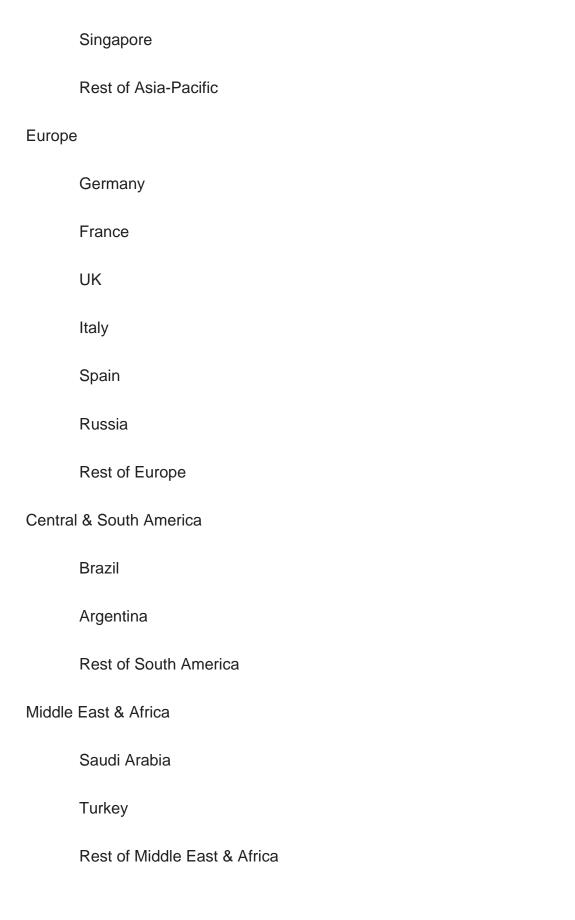
Winco

Geographically, this report studies the top producers and consumers, focuses on product capacity, production, value, consumption, market share and growth opportunity in these key regions, covering



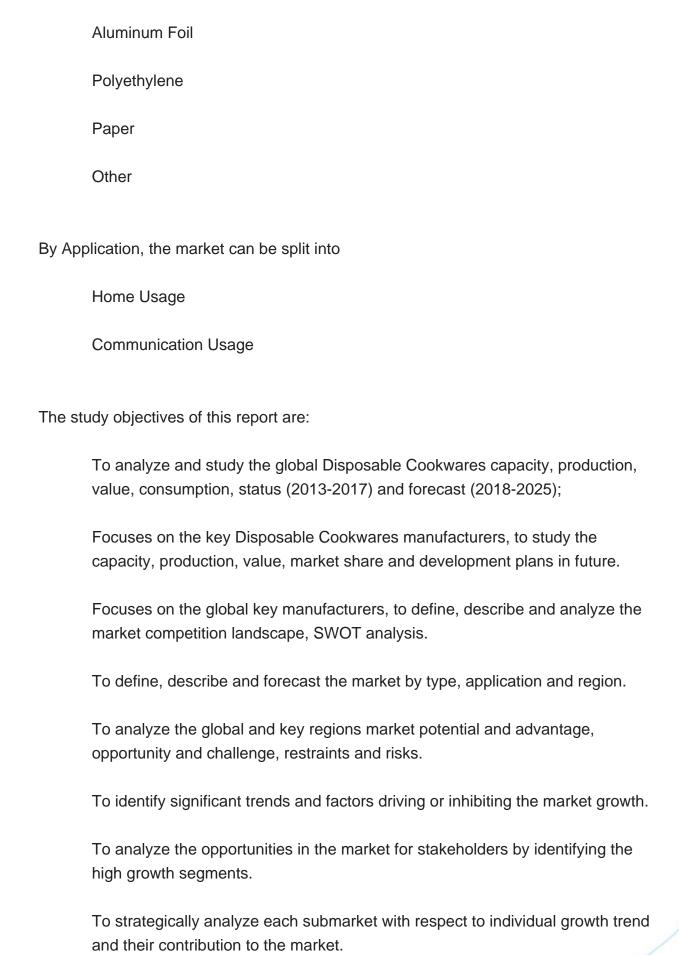






On the basis of product, this report displays the production, revenue, price, market share and growth rate of each type, primarily split into







To analyze competitive developments such as expansions, agreements, new product launches, and acquisitions in the market.

To strategically profile the key players and comprehensively analyze their growth strategies.

In this study, the years considered to estimate the market size of Disposable Cookwares are as follows:

History Year: 2013-2017

Base Year: 2017

Estimated Year: 2018

Forecast Year 2018 to 2025

For the data information by region, company, type and application, 2017 is considered as the base year. Whenever data information was unavailable for the base year, the prior year has been considered.

Key Stakeholders
Disposable Cookwares Manufacturers
Disposable Cookwares Distributors/Traders/Wholesalers
Disposable Cookwares Subcomponent Manufacturers
Industry Association
Downstream Vendors
Available Customizations

With the given market data, QYResearch offers customizations according to the company's specific needs. The following customization options are available for the report:

Regional and country-level analysis of the Disposable Cookwares market, by end-use. Detailed analysis and profiles of additional market players.



#### **Contents**

Global Disposable Cookwares Market Professional Survey Report 2018

#### 1 INDUSTRY OVERVIEW OF DISPOSABLE COOKWARES

- 1.1 Definition and Specifications of Disposable Cookwares
  - 1.1.1 Definition of Disposable Cookwares
  - 1.1.2 Specifications of Disposable Cookwares
- 1.2 Classification of Disposable Cookwares
  - 1.2.1 Aluminum Foil
  - 1.2.2 Polyethylene
  - 1.2.3 Paper
  - 1.2.4 Other
- 1.3 Applications of Disposable Cookwares
  - 1.3.1 Home Usage
  - 1.3.2 Communication Usage
  - 1.3.3 Application
- 1.4 Market Segment by Regions
  - 1.4.1 North America
- 1.4.2 Europe
- 1.4.3 China
- 1.4.4 Japan
- 1.4.5 Southeast Asia
- 1.4.6 India

### 2 MANUFACTURING COST STRUCTURE ANALYSIS OF DISPOSABLE COOKWARES

- 2.1 Raw Material and Suppliers
- 2.2 Manufacturing Cost Structure Analysis of Disposable Cookwares
- 2.3 Manufacturing Process Analysis of Disposable Cookwares
- 2.4 Industry Chain Structure of Disposable Cookwares

### 3 TECHNICAL DATA AND MANUFACTURING PLANTS ANALYSIS OF DISPOSABLE COOKWARES

3.1 Capacity and Commercial Production Date of Global Disposable Cookwares Major Manufacturers in 2017



- 3.2 Manufacturing Plants Distribution of Global Disposable Cookwares Major Manufacturers in 2017
- 3.3 R&D Status and Technology Source of Global Disposable Cookwares Major Manufacturers in 2017
- 3.4 Raw Materials Sources Analysis of Global Disposable Cookwares Major Manufacturers in 2017

#### 4 GLOBAL DISPOSABLE COOKWARES OVERALL MARKET OVERVIEW

- 4.1 2013-2018E Overall Market Analysis
- 4.2 Capacity Analysis
  - 4.2.1 2013-2018E Global Disposable Cookwares Capacity and Growth Rate Analysis
  - 4.2.2 2017 Disposable Cookwares Capacity Analysis (Company Segment)
- 4.3 Sales Analysis
  - 4.3.1 2013-2018E Global Disposable Cookwares Sales and Growth Rate Analysis
  - 4.3.2 2017 Disposable Cookwares Sales Analysis (Company Segment)
- 4.4 Sales Price Analysis
  - 4.4.1 2013-2018E Global Disposable Cookwares Sales Price
  - 4.4.2 2017 Disposable Cookwares Sales Price Analysis (Company Segment)

#### **5 DISPOSABLE COOKWARES REGIONAL MARKET ANALYSIS**

- 5.1 North America Disposable Cookwares Market Analysis
  - 5.1.1 North America Disposable Cookwares Market Overview
- 5.1.2 North America 2013-2018E Disposable Cookwares Local Supply, Import, Export, Local Consumption Analysis
  - 5.1.3 North America 2013-2018E Disposable Cookwares Sales Price Analysis
  - 5.1.4 North America 2017 Disposable Cookwares Market Share Analysis
- 5.2 Europe Disposable Cookwares Market Analysis
  - 5.2.1 Europe Disposable Cookwares Market Overview
- 5.2.2 Europe 2013-2018E Disposable Cookwares Local Supply, Import, Export, Local Consumption Analysis
  - 5.2.3 Europe 2013-2018E Disposable Cookwares Sales Price Analysis
  - 5.2.4 Europe 2017 Disposable Cookwares Market Share Analysis
- 5.3 China Disposable Cookwares Market Analysis
  - 5.3.1 China Disposable Cookwares Market Overview
- 5.3.2 China 2013-2018E Disposable Cookwares Local Supply, Import, Export, Local Consumption Analysis
  - 5.3.3 China 2013-2018E Disposable Cookwares Sales Price Analysis



- 5.3.4 China 2017 Disposable Cookwares Market Share Analysis
- 5.4 Japan Disposable Cookwares Market Analysis
- 5.4.1 Japan Disposable Cookwares Market Overview
- 5.4.2 Japan 2013-2018E Disposable Cookwares Local Supply, Import, Export, Local Consumption Analysis
- 5.4.3 Japan 2013-2018E Disposable Cookwares Sales Price Analysis
- 5.4.4 Japan 2017 Disposable Cookwares Market Share Analysis
- 5.5 Southeast Asia Disposable Cookwares Market Analysis
  - 5.5.1 Southeast Asia Disposable Cookwares Market Overview
- 5.5.2 Southeast Asia 2013-2018E Disposable Cookwares Local Supply, Import, Export, Local Consumption Analysis
  - 5.5.3 Southeast Asia 2013-2018E Disposable Cookwares Sales Price Analysis
- 5.5.4 Southeast Asia 2017 Disposable Cookwares Market Share Analysis
- 5.6 India Disposable Cookwares Market Analysis
  - 5.6.1 India Disposable Cookwares Market Overview
- 5.6.2 India 2013-2018E Disposable Cookwares Local Supply, Import, Export, Local Consumption Analysis
- 5.6.3 India 2013-2018E Disposable Cookwares Sales Price Analysis
- 5.6.4 India 2017 Disposable Cookwares Market Share Analysis

## 6 GLOBAL 2013-2018E DISPOSABLE COOKWARES SEGMENT MARKET ANALYSIS (BY TYPE)

- 6.1 Global 2013-2018E Disposable Cookwares Sales by Type
- 6.2 Different Types of Disposable Cookwares Product Interview Price Analysis
- 6.3 Different Types of Disposable Cookwares Product Driving Factors Analysis
- 6.3.1 Aluminum Foil of Disposable Cookwares Growth Driving Factor Analysis
- 6.3.2 Polyethylene of Disposable Cookwares Growth Driving Factor Analysis
- 6.3.3 Paper of Disposable Cookwares Growth Driving Factor Analysis
- 6.3.4 Other of Disposable Cookwares Growth Driving Factor Analysis

# 7 GLOBAL 2013-2018E DISPOSABLE COOKWARES SEGMENT MARKET ANALYSIS (BY APPLICATION)

- 7.1 Global 2013-2018E Disposable Cookwares Consumption by Application
- 7.2 Different Application of Disposable Cookwares Product Interview Price Analysis
- 7.3 Different Application of Disposable Cookwares Product Driving Factors Analysis
  - 7.3.1 Home Usage of Disposable Cookwares Growth Driving Factor Analysis
  - 7.3.2 Communication Usage of Disposable Cookwares Growth Driving Factor Analysis



#### 8 MAJOR MANUFACTURERS ANALYSIS OF DISPOSABLE COOKWARES

- 8.1 American Metalcraft
  - 8.1.1 Company Profile
  - 8.1.2 Product Picture and Specifications
    - 8.1.2.1 Product A
    - 8.1.2.2 Product B
- 8.1.3 American Metalcraft 2017 Disposable Cookwares Sales, Ex-factory Price, Revenue, Gross Margin Analysis
- 8.1.4 American Metalcraft 2017 Disposable Cookwares Business Region Distribution Analysis
- 8.2 Novacart
  - 8.2.1 Company Profile
  - 8.2.2 Product Picture and Specifications
    - 8.2.2.1 Product A
    - 8.2.2.2 Product B
- 8.2.3 Novacart 2017 Disposable Cookwares Sales, Ex-factory Price, Revenue, Gross Margin Analysis
  - 8.2.4 Novacart 2017 Disposable Cookwares Business Region Distribution Analysis
- 8.3 Pactiv
  - 8.3.1 Company Profile
  - 8.3.2 Product Picture and Specifications
    - 8.3.2.1 Product A
    - 8.3.2.2 Product B
- 8.3.3 Pactiv 2017 Disposable Cookwares Sales, Ex-factory Price, Revenue, Gross Margin Analysis
  - 8.3.4 Pactiv 2017 Disposable Cookwares Business Region Distribution Analysis
- 8.4 Western Plastics
  - 8.4.1 Company Profile
  - 8.4.2 Product Picture and Specifications
    - 8.4.2.1 Product A
    - 8.4.2.2 Product B
- 8.4.3 Western Plastics 2017 Disposable Cookwares Sales, Ex-factory Price, Revenue, Gross Margin Analysis
- 8.4.4 Western Plastics 2017 Disposable Cookwares Business Region Distribution Analysis
- 8.5 Winco
- 8.5.1 Company Profile



- 8.5.2 Product Picture and Specifications
  - 8.5.2.1 Product A
  - 8.5.2.2 Product B
- 8.5.3 Winco 2017 Disposable Cookwares Sales, Ex-factory Price, Revenue, Gross Margin Analysis
  - 8.5.4 Winco 2017 Disposable Cookwares Business Region Distribution Analysis

### 9 DEVELOPMENT TREND OF ANALYSIS OF DISPOSABLE COOKWARES MARKET

- 9.1 Global Disposable Cookwares Market Trend Analysis
- 9.1.1 Global 2018-2025 Disposable Cookwares Market Size (Volume and Value) Forecast
  - 9.1.2 Global 2018-2025 Disposable Cookwares Sales Price Forecast
- 9.2 Disposable Cookwares Regional Market Trend
  - 9.2.1 North America 2018-2025 Disposable Cookwares Consumption Forecast
  - 9.2.2 Europe 2018-2025 Disposable Cookwares Consumption Forecast
  - 9.2.3 China 2018-2025 Disposable Cookwares Consumption Forecast
  - 9.2.4 Japan 2018-2025 Disposable Cookwares Consumption Forecast
  - 9.2.5 Southeast Asia 2018-2025 Disposable Cookwares Consumption Forecast
- 9.2.6 India 2018-2025 Disposable Cookwares Consumption Forecast
- 9.3 Disposable Cookwares Market Trend (Product Type)
- 9.4 Disposable Cookwares Market Trend (Application)

#### 10 DISPOSABLE COOKWARES MARKETING TYPE ANALYSIS

- 10.1 Disposable Cookwares Regional Marketing Type Analysis
- 10.2 Disposable Cookwares International Trade Type Analysis
- 10.3 Traders or Distributors with Contact Information of Disposable Cookwares by Region
- 10.4 Disposable Cookwares Supply Chain Analysis

#### 11 CONSUMERS ANALYSIS OF DISPOSABLE COOKWARES

- 11.1 Consumer 1 Analysis
- 11.2 Consumer 2 Analysis
- 11.3 Consumer 3 Analysis
- 11.4 Consumer 4 Analysis



# 12 CONCLUSION OF THE GLOBAL DISPOSABLE COOKWARES MARKET PROFESSIONAL SURVEY REPORT 2017

Methodology Analyst Introduction Data Source

The report requires updating with new data and is sent in 2-3 business days after order is placed.



#### **List Of Tables**

#### LIST OF TABLES AND FIGURES

Figure Picture of Disposable Cookwares

Table Product Specifications of Disposable Cookwares

Table Classification of Disposable Cookwares

Figure Global Production Market Share of Disposable Cookwares by Type in 2017

Figure Aluminum Foil Picture

Table Major Manufacturers of Aluminum Foil

Figure Polyethylene Picture

Table Major Manufacturers of Polyethylene

Figure Paper Picture

Table Major Manufacturers of Paper

Figure Other Picture

Table Major Manufacturers of Other

Table Applications of Disposable Cookwares

Figure Global Consumption Volume Market Share of Disposable Cookwares by

Application in 2017

Figure Home Usage Examples

Table Major Consumers in Home Usage

Figure Communication Usage Examples

Table Major Consumers in Communication Usage

Figure Market Share of Disposable Cookwares by Regions

Figure North America Disposable Cookwares Market Size (Million USD) (2013-2025)

Figure Europe Disposable Cookwares Market Size (Million USD) (2013-2025)

Figure China Disposable Cookwares Market Size (Million USD) (2013-2025)

Figure Japan Disposable Cookwares Market Size (Million USD) (2013-2025)

Figure Southeast Asia Disposable Cookwares Market Size (Million USD) (2013-2025)

Figure India Disposable Cookwares Market Size (Million USD) (2013-2025)

Table Disposable Cookwares Raw Material and Suppliers

Table Manufacturing Cost Structure Analysis of Disposable Cookwares in 2017

Figure Manufacturing Process Analysis of Disposable Cookwares

Figure Industry Chain Structure of Disposable Cookwares

Table Capacity and Commercial Production Date of Global Disposable Cookwares

Major Manufacturers in 2017

Table Manufacturing Plants Distribution of Global Disposable Cookwares Major

Manufacturers in 2017

Table R&D Status and Technology Source of Global Disposable Cookwares Major



Manufacturers in 2017

Table Raw Materials Sources Analysis of Global Disposable Cookwares Major Manufacturers in 2017

Table Global Capacity, Sales, Price, Cost, Sales Revenue (M USD) and Gross Margin of Disposable Cookwares 2013-2018E

Figure Global 2013-2018E Disposable Cookwares Market Size (Volume) and Growth Rate

Figure Global 2013-2018E Disposable Cookwares Market Size (Value) and Growth Rate

Table 2013-2018E Global Disposable Cookwares Capacity and Growth Rate

Table 2017 Global Disposable Cookwares Capacity (K Units) List (Company Segment)

Table 2013-2018E Global Disposable Cookwares Sales (K Units) and Growth Rate

Table 2017 Global Disposable Cookwares Sales (K Units) List (Company Segment)

Table 2013-2018E Global Disposable Cookwares Sales Price (USD/Unit)

Table 2017 Global Disposable Cookwares Sales Price (USD/Unit) List (Company Segment)

Figure North America Capacity Overview

Table North America Supply, Import, Export and Consumption (K Units) of Disposable Cookwares 2013-2018E

Figure North America 2013-2018E Disposable Cookwares Sales Price (USD/Unit)

Figure North America 2017 Disposable Cookwares Sales Market Share

Figure Europe Capacity Overview

Table Europe Supply, Import, Export and Consumption (K Units) of Disposable Cookwares 2013-2018E

Figure Europe 2013-2018E Disposable Cookwares Sales Price (USD/Unit)

Figure Europe 2017 Disposable Cookwares Sales Market Share

Figure China Capacity Overview

Table China Supply, Import, Export and Consumption (K Units) of Disposable Cookwares 2013-2018E

Figure China 2013-2018E Disposable Cookwares Sales Price (USD/Unit)

Figure China 2017 Disposable Cookwares Sales Market Share

Figure Japan Capacity Overview

Table Japan Supply, Import, Export and Consumption (K Units) of Disposable Cookwares 2013-2018E

Figure Japan 2013-2018E Disposable Cookwares Sales Price (USD/Unit)

Figure Japan 2017 Disposable Cookwares Sales Market Share

Figure Southeast Asia Capacity Overview

Table Southeast Asia Supply, Import, Export and Consumption (K Units) of Disposable Cookwares 2013-2018E



Figure Southeast Asia 2013-2018E Disposable Cookwares Sales Price (USD/Unit)

Figure Southeast Asia 2017 Disposable Cookwares Sales Market Share

Figure India Capacity Overview

Table India Supply, Import, Export and Consumption (K Units) of Disposable

Cookwares 2013-2018E

Figure India 2013-2018E Disposable Cookwares Sales Price (USD/Unit)

Figure India 2017 Disposable Cookwares Sales Market Share

Table Global 2013-2018E Disposable Cookwares Sales (K Units) by Type

Table Different Types Disposable Cookwares Product Interview Price

Table Global 2013-2018E Disposable Cookwares Sales (K Units) by Application

Table Different Application Disposable Cookwares Product Interview Price

Table American Metalcraft Information List

Table Product A Overview

Table Product B Overview

Table 2017 American Metalcraft Disposable Cookwares Revenue (Million USD), Sales (K Units), Ex-factory Price (USD/Unit)

Figure 2017 American Metalcraft Disposable Cookwares Business Region Distribution

**Table Novacart Information List** 

Table Product A Overview

Table Product B Overview

Table 2017 Novacart Disposable Cookwares Revenue (Million USD), Sales (K Units),

Ex-factory Price (USD/Unit)

Figure 2017 Novacart Disposable Cookwares Business Region Distribution

**Table Pactiv Information List** 

**Table Product A Overview** 

**Table Product B Overview** 

Table 2015 Pactiv Disposable Cookwares Revenue (Million USD), Sales (K Units), Exfactory Price (USD/Unit)

Figure 2017 Pactiv Disposable Cookwares Business Region Distribution

Table Western Plastics Information List

**Table Product A Overview** 

Table Product B Overview

Table 2017 Western Plastics Disposable Cookwares Revenue (Million USD), Sales (K

Units), Ex-factory Price (USD/Unit)

Figure 2017 Western Plastics Disposable Cookwares Business Region Distribution

**Table Winco Information List** 

**Table Product A Overview** 

**Table Product B Overview** 

Table 2017 Winco Disposable Cookwares Revenue (Million USD), Sales (K Units), Ex-



factory Price (USD/Unit)

Figure 2017 Winco Disposable Cookwares Business Region Distribution

Figure Global 2018-2025 Disposable Cookwares Market Size (K Units) and Growth Rate Forecast

Figure Global 2018-2025 Disposable Cookwares Market Size (Million USD) and Growth Rate Forecast

Figure Global 2018-2025 Disposable Cookwares Sales Price (USD/Unit) Forecast Figure North America 2018-2025 Disposable Cookwares Consumption Volume (K Units) and Growth Rate Forecast

Figure China 2018-2025 Disposable Cookwares Consumption Volume (K Units) and Growth Rate Forecast

Figure Europe 2018-2025 Disposable Cookwares Consumption Volume (K Units) and Growth Rate Forecast

Figure Southeast Asia 2018-2025 Disposable Cookwares Consumption Volume (K Units) and Growth Rate Forecast

Figure Japan 2018-2025 Disposable Cookwares Consumption Volume (K Units) and Growth Rate Forecast

Figure India 2018-2025 Disposable Cookwares Consumption Volume (K Units) and Growth Rate Forecast

Table Global Sales Volume (K Units) of Disposable Cookwares by Type 2018-2025
Table Global Consumption Volume (K Units) of Disposable Cookwares by Application 2018-2025

Table Traders or Distributors with Contact Information of Disposable Cookwares by Region



#### I would like to order

Product name: Global Disposable Cookwares Market Professional Survey Report 2018

Product link: https://marketpublishers.com/r/GF175892B71EN.html

Price: US\$ 3,500.00 (Single User License / Electronic Delivery)

If you want to order Corporate License or Hard Copy, please, contact our Customer

Service:

info@marketpublishers.com

#### **Payment**

To pay by Credit Card (Visa, MasterCard, American Express, PayPal), please, click button on product page <a href="https://marketpublishers.com/r/GF175892B71EN.html">https://marketpublishers.com/r/GF175892B71EN.html</a>

To pay by Wire Transfer, please, fill in your contact details in the form below:

| First name:   |                           |
|---------------|---------------------------|
| Last name:    |                           |
| Email:        |                           |
| Company:      |                           |
| Address:      |                           |
| City:         |                           |
| Zip code:     |                           |
| Country:      |                           |
| Tel:          |                           |
| Fax:          |                           |
| Your message: |                           |
|               |                           |
|               |                           |
|               |                           |
|               | **All fields are required |
|               | Custumer signature        |
|               |                           |
|               |                           |

Please, note that by ordering from marketpublishers.com you are agreeing to our Terms & Conditions at <a href="https://marketpublishers.com/docs/terms.html">https://marketpublishers.com/docs/terms.html</a>

To place an order via fax simply print this form, fill in the information below and fax the completed form to +44 20 7900 3970