

Global Disposable Camera Market Professional Survey Report 2018

https://marketpublishers.com/r/G79CFD72ADDEN.html

Date: June 2018

Pages: 102

Price: US\$ 3,500.00 (Single User License)

ID: G79CFD72ADDEN

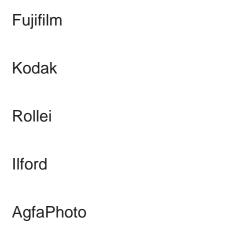
Abstracts

This report studies the global Disposable Camera market status and forecast, categorizes the global Disposable Camera market size (value & volume) by manufacturers, type, application, and region.

This report focuses on the top manufacturers in North America, Europe, Japan, China, India, Southeast Asia and other regions (Central & South America, and Middle East & Africa).

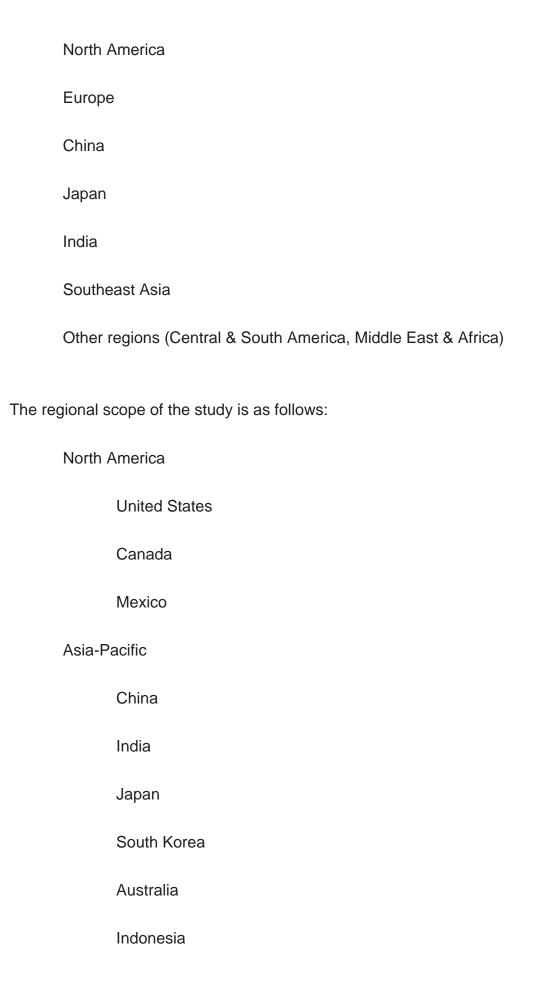
The global Disposable Camera market is valued at xx million US\$ in 2017 and is expected to reach xx million US\$ by the end of 2025, growing at a CAGR of xx.x % between 2018 and 2025.

The major manufacturers covered in this report

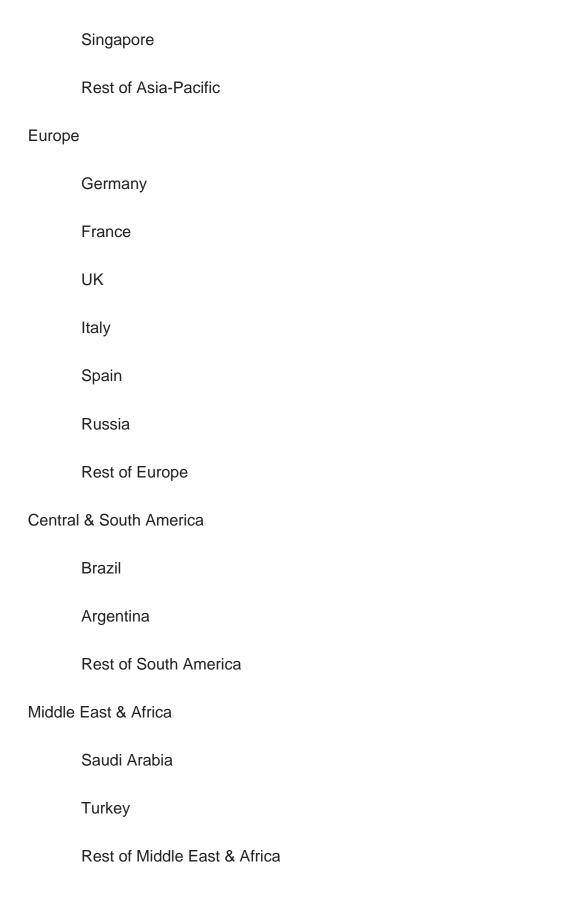


Geographically, this report studies the top producers and consumers, focuses on product capacity, production, value, consumption, market share and growth opportunity in these key regions, covering









On the basis of product, this report displays the production, revenue, price, market share and growth rate of each type, primarily split into



Black and White Disposable Camera

Color Disposable Camera

By Application, the market can be split into

Professional

Amateur

The study objectives of this report are:

To analyze and study the global Disposable Camera capacity, production, value, consumption, status (2013-2017) and forecast (2018-2025);

Focuses on the key Disposable Camera manufacturers, to study the capacity, production, value, market share and development plans in future.

Focuses on the global key manufacturers, to define, describe and analyze the market competition landscape, SWOT analysis.

To define, describe and forecast the market by type, application and region.

To analyze the global and key regions market potential and advantage, opportunity and challenge, restraints and risks.

To identify significant trends and factors driving or inhibiting the market growth.

To analyze the opportunities in the market for stakeholders by identifying the high growth segments.

To strategically analyze each submarket with respect to individual growth trend and their contribution to the market.

To analyze competitive developments such as expansions, agreements, new product launches, and acquisitions in the market.



To strategically profile the key players and comprehensively analyze their growth strategies.

In this study, the years considered to estimate the market size of Disposable Camera are as follows:

History Year: 2013-2017

Base Year: 2017

Estimated Year: 2018

Forecast Year 2018 to 2025

For the data information by region, company, type and application, 2017 is considered as the base year. Whenever data information was unavailable for the base year, the prior year has been considered.

Key Stakeholders

Disposable Camera Manufacturers

Disposable Camera Distributors/Traders/Wholesalers

Disposable Camera Subcomponent Manufacturers

Industry Association

Downstream Vendors

Available Customizations

With the given market data, QYResearch offers customizations according to the company's specific needs. The following customization options are available for the report:

Regional and country-level analysis of the Disposable Camera market, by end-use. Detailed analysis and profiles of additional market players.



Contents

Global Disposable Camera Market Professional Survey Report 2018

1 INDUSTRY OVERVIEW OF DISPOSABLE CAMERA

- 1.1 Definition and Specifications of Disposable Camera
 - 1.1.1 Definition of Disposable Camera
 - 1.1.2 Specifications of Disposable Camera
- 1.2 Classification of Disposable Camera
 - 1.2.1 Black and White Disposable Camera
 - 1.2.2 Color Disposable Camera
- 1.3 Applications of Disposable Camera
 - 1.3.1 Professional
 - 1.3.2 Amateur
 - 1.3.3 Application
- 1.4 Market Segment by Regions
 - 1.4.1 North America
 - 1.4.2 Europe
 - 1.4.3 China
 - 1.4.4 Japan
 - 1.4.5 Southeast Asia
 - 1.4.6 India

2 MANUFACTURING COST STRUCTURE ANALYSIS OF DISPOSABLE CAMERA

- 2.1 Raw Material and Suppliers
- 2.2 Manufacturing Cost Structure Analysis of Disposable Camera
- 2.3 Manufacturing Process Analysis of Disposable Camera
- 2.4 Industry Chain Structure of Disposable Camera

3 TECHNICAL DATA AND MANUFACTURING PLANTS ANALYSIS OF DISPOSABLE CAMERA

- 3.1 Capacity and Commercial Production Date of Global Disposable Camera Major Manufacturers in 2017
- 3.2 Manufacturing Plants Distribution of Global Disposable Camera Major Manufacturers in 2017
- 3.3 R&D Status and Technology Source of Global Disposable Camera Major



Manufacturers in 2017

3.4 Raw Materials Sources Analysis of Global Disposable Camera Major Manufacturers in 2017

4 GLOBAL DISPOSABLE CAMERA OVERALL MARKET OVERVIEW

- 4.1 2013-2018E Overall Market Analysis
- 4.2 Capacity Analysis
 - 4.2.1 2013-2018E Global Disposable Camera Capacity and Growth Rate Analysis
- 4.2.2 2017 Disposable Camera Capacity Analysis (Company Segment)
- 4.3 Sales Analysis
 - 4.3.1 2013-2018E Global Disposable Camera Sales and Growth Rate Analysis
 - 4.3.2 2017 Disposable Camera Sales Analysis (Company Segment)
- 4.4 Sales Price Analysis
 - 4.4.1 2013-2018E Global Disposable Camera Sales Price
 - 4.4.2 2017 Disposable Camera Sales Price Analysis (Company Segment)

5 DISPOSABLE CAMERA REGIONAL MARKET ANALYSIS

- 5.1 North America Disposable Camera Market Analysis
 - 5.1.1 North America Disposable Camera Market Overview
- 5.1.2 North America 2013-2018E Disposable Camera Local Supply, Import, Export, Local Consumption Analysis
 - 5.1.3 North America 2013-2018E Disposable Camera Sales Price Analysis
 - 5.1.4 North America 2017 Disposable Camera Market Share Analysis
- 5.2 Europe Disposable Camera Market Analysis
 - 5.2.1 Europe Disposable Camera Market Overview
- 5.2.2 Europe 2013-2018E Disposable Camera Local Supply, Import, Export, Local Consumption Analysis
 - 5.2.3 Europe 2013-2018E Disposable Camera Sales Price Analysis
 - 5.2.4 Europe 2017 Disposable Camera Market Share Analysis
- 5.3 China Disposable Camera Market Analysis
 - 5.3.1 China Disposable Camera Market Overview
- 5.3.2 China 2013-2018E Disposable Camera Local Supply, Import, Export, Local Consumption Analysis
 - 5.3.3 China 2013-2018E Disposable Camera Sales Price Analysis
 - 5.3.4 China 2017 Disposable Camera Market Share Analysis
- 5.4 Japan Disposable Camera Market Analysis
- 5.4.1 Japan Disposable Camera Market Overview



- 5.4.2 Japan 2013-2018E Disposable Camera Local Supply, Import, Export, Local Consumption Analysis
- 5.4.3 Japan 2013-2018E Disposable Camera Sales Price Analysis
- 5.4.4 Japan 2017 Disposable Camera Market Share Analysis
- 5.5 Southeast Asia Disposable Camera Market Analysis
 - 5.5.1 Southeast Asia Disposable Camera Market Overview
- 5.5.2 Southeast Asia 2013-2018E Disposable Camera Local Supply, Import, Export, Local Consumption Analysis
 - 5.5.3 Southeast Asia 2013-2018E Disposable Camera Sales Price Analysis
 - 5.5.4 Southeast Asia 2017 Disposable Camera Market Share Analysis
- 5.6 India Disposable Camera Market Analysis
 - 5.6.1 India Disposable Camera Market Overview
- 5.6.2 India 2013-2018E Disposable Camera Local Supply, Import, Export, Local Consumption Analysis
 - 5.6.3 India 2013-2018E Disposable Camera Sales Price Analysis
- 5.6.4 India 2017 Disposable Camera Market Share Analysis

6 GLOBAL 2013-2018E DISPOSABLE CAMERA SEGMENT MARKET ANALYSIS (BY TYPE)

- 6.1 Global 2013-2018E Disposable Camera Sales by Type
- 6.2 Different Types of Disposable Camera Product Interview Price Analysis
- 6.3 Different Types of Disposable Camera Product Driving Factors Analysis
- 6.3.1 Black and White Disposable Camera of Disposable Camera Growth Driving Factor Analysis
- 6.3.2 Color Disposable Camera of Disposable Camera Growth Driving Factor Analysis

7 GLOBAL 2013-2018E DISPOSABLE CAMERA SEGMENT MARKET ANALYSIS (BY APPLICATION)

- 7.1 Global 2013-2018E Disposable Camera Consumption by Application
- 7.2 Different Application of Disposable Camera Product Interview Price Analysis
- 7.3 Different Application of Disposable Camera Product Driving Factors Analysis
 - 7.3.1 Professional of Disposable Camera Growth Driving Factor Analysis
 - 7.3.2 Amateur of Disposable Camera Growth Driving Factor Analysis

8 MAJOR MANUFACTURERS ANALYSIS OF DISPOSABLE CAMERA

8.1 Fujifilm



- 8.1.1 Company Profile
- 8.1.2 Product Picture and Specifications
 - 8.1.2.1 Product A
 - 8.1.2.2 Product B
- 8.1.3 Fujifilm 2017 Disposable Camera Sales, Ex-factory Price, Revenue, Gross Margin Analysis
- 8.1.4 Fujifilm 2017 Disposable Camera Business Region Distribution Analysis
- 8.2 Kodak
 - 8.2.1 Company Profile
 - 8.2.2 Product Picture and Specifications
 - 8.2.2.1 Product A
 - 8.2.2.2 Product B
- 8.2.3 Kodak 2017 Disposable Camera Sales, Ex-factory Price, Revenue, Gross Margin Analysis
 - 8.2.4 Kodak 2017 Disposable Camera Business Region Distribution Analysis
- 8.3 Rollei
 - 8.3.1 Company Profile
 - 8.3.2 Product Picture and Specifications
 - 8.3.2.1 Product A
 - 8.3.2.2 Product B
- 8.3.3 Rollei 2017 Disposable Camera Sales, Ex-factory Price, Revenue, Gross Margin Analysis
- 8.3.4 Rollei 2017 Disposable Camera Business Region Distribution Analysis
- 8.4 Ilford
 - 8.4.1 Company Profile
 - 8.4.2 Product Picture and Specifications
 - 8.4.2.1 Product A
 - 8.4.2.2 Product B
- 8.4.3 Ilford 2017 Disposable Camera Sales, Ex-factory Price, Revenue, Gross Margin Analysis
 - 8.4.4 Ilford 2017 Disposable Camera Business Region Distribution Analysis
- 8.5 AgfaPhoto
 - 8.5.1 Company Profile
 - 8.5.2 Product Picture and Specifications
 - 8.5.2.1 Product A
 - 8.5.2.2 Product B
- 8.5.3 AgfaPhoto 2017 Disposable Camera Sales, Ex-factory Price, Revenue, Gross Margin Analysis
- 8.5.4 AgfaPhoto 2017 Disposable Camera Business Region Distribution Analysis



9 DEVELOPMENT TREND OF ANALYSIS OF DISPOSABLE CAMERA MARKET

- 9.1 Global Disposable Camera Market Trend Analysis
 - 9.1.1 Global 2018-2025 Disposable Camera Market Size (Volume and Value) Forecast
- 9.1.2 Global 2018-2025 Disposable Camera Sales Price Forecast
- 9.2 Disposable Camera Regional Market Trend
 - 9.2.1 North America 2018-2025 Disposable Camera Consumption Forecast
 - 9.2.2 Europe 2018-2025 Disposable Camera Consumption Forecast
 - 9.2.3 China 2018-2025 Disposable Camera Consumption Forecast
 - 9.2.4 Japan 2018-2025 Disposable Camera Consumption Forecast
 - 9.2.5 Southeast Asia 2018-2025 Disposable Camera Consumption Forecast
 - 9.2.6 India 2018-2025 Disposable Camera Consumption Forecast
- 9.3 Disposable Camera Market Trend (Product Type)
- 9.4 Disposable Camera Market Trend (Application)

10 DISPOSABLE CAMERA MARKETING TYPE ANALYSIS

- 10.1 Disposable Camera Regional Marketing Type Analysis
- 10.2 Disposable Camera International Trade Type Analysis
- 10.3 Traders or Distributors with Contact Information of Disposable Camera by Region
- 10.4 Disposable Camera Supply Chain Analysis

11 CONSUMERS ANALYSIS OF DISPOSABLE CAMERA

- 11.1 Consumer 1 Analysis
- 11.2 Consumer 2 Analysis
- 11.3 Consumer 3 Analysis
- 11.4 Consumer 4 Analysis

12 CONCLUSION OF THE GLOBAL DISPOSABLE CAMERA MARKET PROFESSIONAL SURVEY REPORT 2017

Methodology
Analyst Introduction
Data Source

The report requires updating with new data and is sent in 2-3 business days after order is placed.



List Of Tables

LIST OF TABLES AND FIGURES

Figure Picture of Disposable Camera

Table Product Specifications of Disposable Camera

Table Classification of Disposable Camera

Figure Global Production Market Share of Disposable Camera by Type in 2017

Figure Black and White Disposable Camera Picture

Table Major Manufacturers of Black and White Disposable Camera

Figure Color Disposable Camera Picture

Table Major Manufacturers of Color Disposable Camera

Table Applications of Disposable Camera

Figure Global Consumption Volume Market Share of Disposable Camera by Application in 2017

Figure Professional Examples

Table Major Consumers in Professional

Figure Amateur Examples

Table Major Consumers in Amateur

Figure Market Share of Disposable Camera by Regions

Figure North America Disposable Camera Market Size (Million USD) (2013-2025)

Figure Europe Disposable Camera Market Size (Million USD) (2013-2025)

Figure China Disposable Camera Market Size (Million USD) (2013-2025)

Figure Japan Disposable Camera Market Size (Million USD) (2013-2025)

Figure Southeast Asia Disposable Camera Market Size (Million USD) (2013-2025)

Figure India Disposable Camera Market Size (Million USD) (2013-2025)

Table Disposable Camera Raw Material and Suppliers

Table Manufacturing Cost Structure Analysis of Disposable Camera in 2017

Figure Manufacturing Process Analysis of Disposable Camera

Figure Industry Chain Structure of Disposable Camera

Table Capacity and Commercial Production Date of Global Disposable Camera Major Manufacturers in 2017

Table Manufacturing Plants Distribution of Global Disposable Camera Major Manufacturers in 2017

Table R&D Status and Technology Source of Global Disposable Camera Major Manufacturers in 2017

Table Raw Materials Sources Analysis of Global Disposable Camera Major Manufacturers in 2017

Table Global Capacity, Sales, Price, Cost, Sales Revenue (M USD) and Gross Margin of Disposable Camera 2013-2018E



Figure Global 2013-2018E Disposable Camera Market Size (Volume) and Growth Rate

Figure Global 2013-2018E Disposable Camera Market Size (Value) and Growth Rate

Table 2013-2018E Global Disposable Camera Capacity and Growth Rate

Table 2017 Global Disposable Camera Capacity (K Units) List (Company Segment)

Table 2013-2018E Global Disposable Camera Sales (K Units) and Growth Rate

Table 2017 Global Disposable Camera Sales (K Units) List (Company Segment)

Table 2013-2018E Global Disposable Camera Sales Price (USD/Unit)

Table 2017 Global Disposable Camera Sales Price (USD/Unit) List (Company Segment)

Figure North America Capacity Overview

Table North America Supply, Import, Export and Consumption (K Units) of Disposable Camera 2013-2018E

Figure North America 2013-2018E Disposable Camera Sales Price (USD/Unit)

Figure North America 2017 Disposable Camera Sales Market Share

Figure Europe Capacity Overview

Table Europe Supply, Import, Export and Consumption (K Units) of Disposable Camera 2013-2018E

Figure Europe 2013-2018E Disposable Camera Sales Price (USD/Unit)

Figure Europe 2017 Disposable Camera Sales Market Share

Figure China Capacity Overview

Table China Supply, Import, Export and Consumption (K Units) of Disposable Camera 2013-2018E

Figure China 2013-2018E Disposable Camera Sales Price (USD/Unit)

Figure China 2017 Disposable Camera Sales Market Share

Figure Japan Capacity Overview

Table Japan Supply, Import, Export and Consumption (K Units) of Disposable Camera 2013-2018E

Figure Japan 2013-2018E Disposable Camera Sales Price (USD/Unit)

Figure Japan 2017 Disposable Camera Sales Market Share

Figure Southeast Asia Capacity Overview

Table Southeast Asia Supply, Import, Export and Consumption (K Units) of Disposable Camera 2013-2018E

Figure Southeast Asia 2013-2018E Disposable Camera Sales Price (USD/Unit)

Figure Southeast Asia 2017 Disposable Camera Sales Market Share

Figure India Capacity Overview

Table India Supply, Import, Export and Consumption (K Units) of Disposable Camera 2013-2018E

Figure India 2013-2018E Disposable Camera Sales Price (USD/Unit)

Figure India 2017 Disposable Camera Sales Market Share



Table Global 2013-2018E Disposable Camera Sales (K Units) by Type

Table Different Types Disposable Camera Product Interview Price

Table Global 2013-2018E Disposable Camera Sales (K Units) by Application

Table Different Application Disposable Camera Product Interview Price

Table Fujifilm Information List

Table Product A Overview

Table Product B Overview

Table 2017 Fujifilm Disposable Camera Revenue (Million USD), Sales (K Units), Exfactory Price (USD/Unit)

Figure 2017 Fujifilm Disposable Camera Business Region Distribution

Table Kodak Information List

Table Product A Overview

Table Product B Overview

Table 2017 Kodak Disposable Camera Revenue (Million USD), Sales (K Units), Exfactory Price (USD/Unit)

Figure 2017 Kodak Disposable Camera Business Region Distribution

Table Rollei Information List

Table Product A Overview

Table Product B Overview

Table 2015 Rollei Disposable Camera Revenue (Million USD), Sales (K Units), Exfactory Price (USD/Unit)

Figure 2017 Rollei Disposable Camera Business Region Distribution

Table Ilford Information List

Table Product A Overview

Table Product B Overview

Table 2017 Ilford Disposable Camera Revenue (Million USD), Sales (K Units), Exfactory Price (USD/Unit)

Figure 2017 Ilford Disposable Camera Business Region Distribution

Table AgfaPhoto Information List

Table Product A Overview

Table Product B Overview

Table 2017 AgfaPhoto Disposable Camera Revenue (Million USD), Sales (K Units), Exfactory Price (USD/Unit)

Figure 2017 AgfaPhoto Disposable Camera Business Region Distribution

Figure Global 2018-2025 Disposable Camera Market Size (K Units) and Growth Rate Forecast

Figure Global 2018-2025 Disposable Camera Market Size (Million USD) and Growth Rate Forecast

Figure Global 2018-2025 Disposable Camera Sales Price (USD/Unit) Forecast



Figure North America 2018-2025 Disposable Camera Consumption Volume (K Units) and Growth Rate Forecast

Figure China 2018-2025 Disposable Camera Consumption Volume (K Units) and Growth Rate Forecast

Figure Europe 2018-2025 Disposable Camera Consumption Volume (K Units) and Growth Rate Forecast

Figure Southeast Asia 2018-2025 Disposable Camera Consumption Volume (K Units) and Growth Rate Forecast

Figure Japan 2018-2025 Disposable Camera Consumption Volume (K Units) and Growth Rate Forecast

Figure India 2018-2025 Disposable Camera Consumption Volume (K Units) and Growth Rate Forecast

Table Global Sales Volume (K Units) of Disposable Camera by Type 2018-2025
Table Global Consumption Volume (K Units) of Disposable Camera by Application 2018-2025

Table Traders or Distributors with Contact Information of Disposable Camera by Region



I would like to order

Product name: Global Disposable Camera Market Professional Survey Report 2018

Product link: https://marketpublishers.com/r/G79CFD72ADDEN.html

Price: US\$ 3,500.00 (Single User License / Electronic Delivery)

If you want to order Corporate License or Hard Copy, please, contact our Customer

Service:

info@marketpublishers.com

Payment

To pay by Credit Card (Visa, MasterCard, American Express, PayPal), please, click button on product page https://marketpublishers.com/r/G79CFD72ADDEN.html

To pay by Wire Transfer, please, fill in your contact details in the form below:

First name:		
Last name:		
Email:		
Company:		
Address:		
City:		
Zip code:		
Country:		
Tel:		
Fax:		
Your message:		
	**All fields are required	
	Custumer signature	

Please, note that by ordering from marketpublishers.com you are agreeing to our Terms & Conditions at https://marketpublishers.com/docs/terms.html

To place an order via fax simply print this form, fill in the information below and fax the completed form to +44 20 7900 3970