

# Global Dimethylformamide (DMF) Market Professional Survey Report 2018

https://marketpublishers.com/r/G63057B8EDFEN.html

Date: July 2018

Pages: 112

Price: US\$ 3,500.00 (Single User License)

ID: G63057B8EDFEN

### **Abstracts**

This report studies the global Dimethylformamide (DMF) market status and forecast, categorizes the global Dimethylformamide (DMF) market size (value & volume) by manufacturers, type, application, and region. This report focuses on the top manufacturers in North America, Europe, Japan, China, India, Southeast Asia and other regions (Central & South America, and Middle East & Africa).

Dimethylformamide is an organic compound with the formula (CH3)2NC(O)H. Commonly abbreviated as DMF (although this acronym is sometimes used for dimethylfuran), this colourless liquid is miscible with water and the majority of organic liquids. DMF is a common solvent for chemical reactions. Dimethylformamide is odorless whereas technical grade or degraded samples often have a fishy smell due to impurity of dimethylamine. As its name indicates, it is a derivative of formamide, the amide of formic acid.

First, the Dimethylformamide (DMF) industry concentration is high; China is the biggest producer and consumer of DMF. There are no more than one hundred manufacturers in the world, and high-end products mainly come from America and western European. In the world wide, giant manufactures mainly distribute in China. The four biggest manufactures of DMF are located in China, which accounts for nearly a half of the global production. American and Europe has a long history and unshakable status in this industry, like BASF and DuPont, both have perfect products. Asia companies Samsung and Mitsubishi are also important player in this market.

Second, many company have several plants, usually close to aimed consumption market. Jiangshan Chemical and Jinmei Riyue are typical manufacturers that aiming at Zhejiang market and Shandong Market where produces most part of China's PU material. Some company usually take a joint venture enter into aim market, like BASF-YPC is a joint venture of BASF and Sinopec, which locates in Jiangsu province. Third, all manufactures in the world are committed to the improvement of product.



These two years, some Chinese manufactures can almost catch up with the world's leading technology too.%li%

Fourth, the import and export percent of this industry is high. Since the supply of DMF in China is more than demand, China has to export more than 100 KMT products to other area. Also, foreign companies are willing to buy Chinese products due to its low price. Fifth, company mergers and acquisitions, and inter-companies cooperation have occurred for development and growth. Belgium company Taminco bought UBC to develop its market of DMF, then bought American company Air product to develop its business in United States. Now Tamin co is a subsidiary of Eastman. As the downstream consumption usually follows with developed and rapid economic growth areas, the developed areas' company prefers investing to underdevelopment regions these years., such as German Company Helm provide technical support to Saudis Chemanol.

Sixth, this industry is affected by the economy and policy, so it's important to put an eye to economic indexes and leaders' prefer. With the global economic recovery, more and more people pay attention to rising environment standards, especially in underdevelopment regions that have a large population and fast economic growth, the need of Dimethylformamide (DMF) will increase.

Seventh, we tend to believe this industry now is close to mature, and the consumption increasing degree will show a smooth curve. On product prices, the slow downward trend in recent years will maintain in the future, as competition intensifies, prices gap between different brands will go narrowing. Similarly, there will be fluctuation in gross margin.

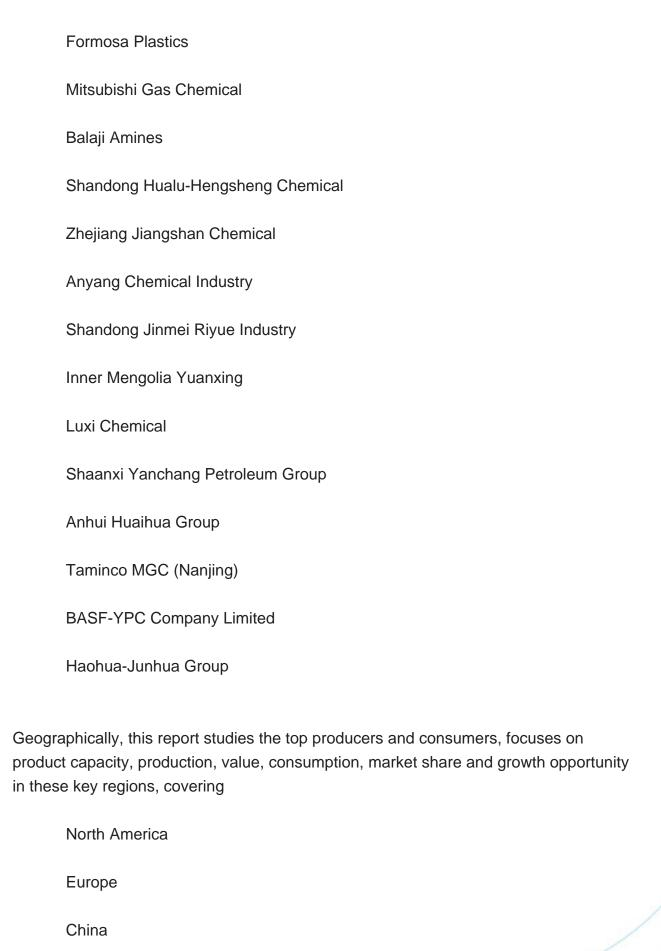
The global Dimethylformamide (DMF) market is valued at xx million US\$ in 2017 and will reach xx million US\$ by the end of 2025, growing at a CAGR of xx% during 2018-2025.

The major manufacturers covered in this report

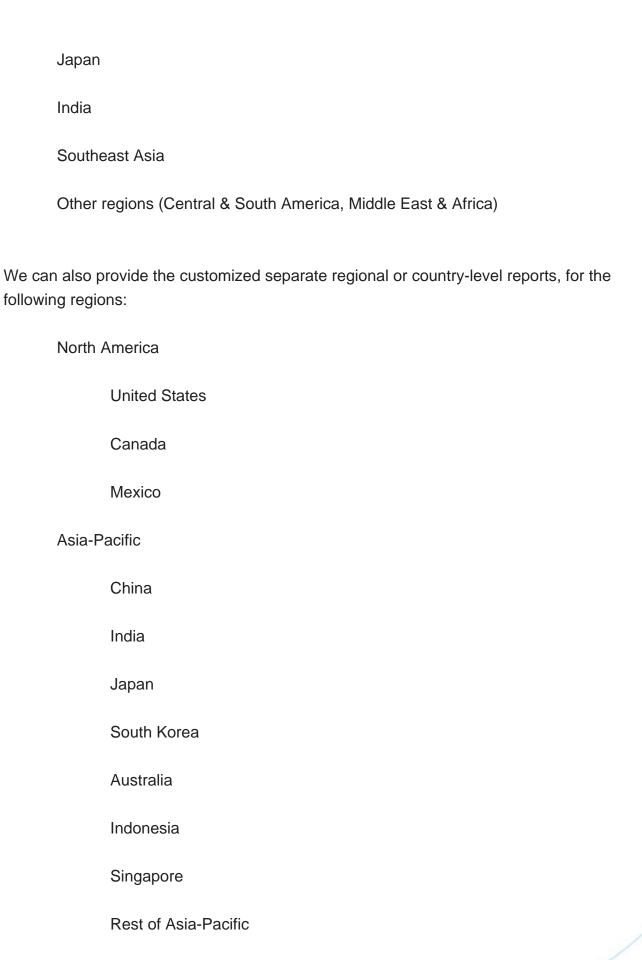
Samsung Fine Chemicals	
BASF	
Dupont	
Saudis Chemanol	

Taminco

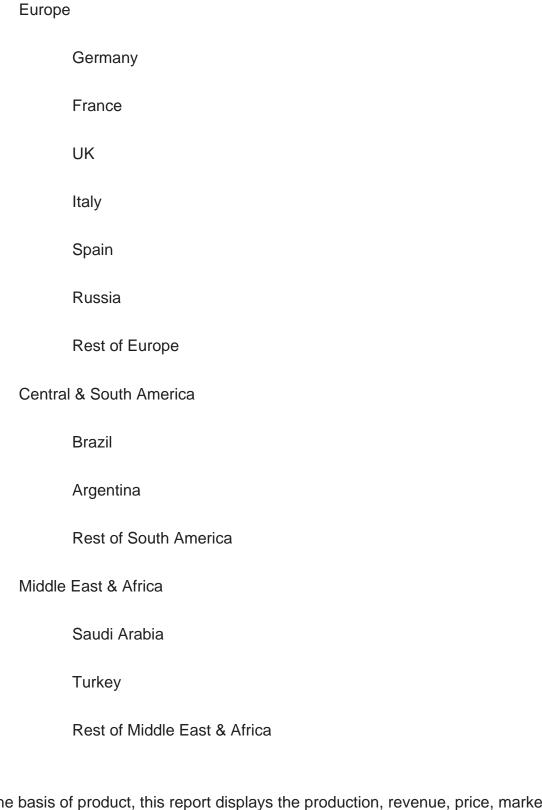












On the basis of product, this report displays the production, revenue, price, market share and growth rate of each type, primarily split into

First grade

Qualified grade



Other

By Application, the market can be split into

Polyurethane processing

Polyacrylonitrile

Copper Clad Laminate

**Pharmaceuticals** 

Other

The study objectives of this report are:

To analyze and study the global Dimethylformamide (DMF) capacity, production, value, consumption, status (2013-2017) and forecast (2018-2025);

Focuses on the key Dimethylformamide (DMF) manufacturers, to study the capacity, production, value, market share and development plans in future.

Focuses on the global key manufacturers, to define, describe and analyze the market competition landscape, SWOT analysis.

To define, describe and forecast the market by type, application and region.

To analyze the global and key regions market potential and advantage, opportunity and challenge, restraints and risks.

To identify significant trends and factors driving or inhibiting the market growth.

To analyze the opportunities in the market for stakeholders by identifying the high growth segments.

To strategically analyze each submarket with respect to individual growth trend



and their contribution to the market.

To analyze competitive developments such as expansions, agreements, new product launches, and acquisitions in the market.

To strategically profile the key players and comprehensively analyze their growth strategies.

In this study, the years considered to estimate the market size of Dimethylformamide (DMF) are as follows:

History Year: 2013-2017

Base Year: 2017

Estimated Year: 2018

Forecast Year 2018 to 2025

For the data information by region, company, type and application, 2017 is considered as the base year. Whenever data information was unavailable for the base year, the prior year has been considered.

Key Stakeholders
Dimethylformamide (DMF) Manufacturers
Dimethylformamide (DMF) Distributors/Traders/Wholesalers
Dimethylformamide (DMF) Subcomponent Manufacturers
Industry Association
Downstream Vendors

#### **Available Customizations**

With the given market data, QYResearch offers customizations according to the company's specific needs. The following customization options are available for the report:

Regional and country-level analysis of the Dimethylformamide (DMF) market, by



end-use.

Detailed analysis and profiles of additional market players.



### **Contents**

Global Dimethylformamide (DMF) Market Professional Survey Report 2018

### 1 INDUSTRY OVERVIEW OF DIMETHYLFORMAMIDE (DMF)

- 1.1 Definition and Specifications of Dimethylformamide (DMF)
  - 1.1.1 Definition of Dimethylformamide (DMF)
  - 1.1.2 Specifications of Dimethylformamide (DMF)
- 1.2 Classification of Dimethylformamide (DMF)
  - 1.2.1 First grade
  - 1.2.2 Qualified grade
  - 1.2.3 Other
- 1.3 Applications of Dimethylformamide (DMF)
  - 1.3.1 Polyurethane processing
  - 1.3.2 Polyacrylonitrile
  - 1.3.3 Copper Clad Laminate
  - 1.3.4 Pharmaceuticals
  - 1.3.5 Other
- 1.4 Market Segment by Regions
  - 1.4.1 North America
  - 1.4.2 Europe
  - 1.4.3 China
  - 1.4.4 Japan
  - 1.4.5 Southeast Asia
  - 1.4.6 India

### 2 MANUFACTURING COST STRUCTURE ANALYSIS OF DIMETHYLFORMAMIDE (DMF)

- 2.1 Raw Material and Suppliers
- 2.2 Manufacturing Cost Structure Analysis of Dimethylformamide (DMF)
- 2.3 Manufacturing Process Analysis of Dimethylformamide (DMF)
- 2.4 Industry Chain Structure of Dimethylformamide (DMF)

# 3 TECHNICAL DATA AND MANUFACTURING PLANTS ANALYSIS OF DIMETHYLFORMAMIDE (DMF)

3.1 Capacity and Commercial Production Date of Global Dimethylformamide (DMF)



### Major Manufacturers in 2017

- 3.2 Manufacturing Plants Distribution of Global Dimethylformamide (DMF) Major Manufacturers in 2017
- 3.3 R&D Status and Technology Source of Global Dimethylformamide (DMF) Major Manufacturers in 2017
- 3.4 Raw Materials Sources Analysis of Global Dimethylformamide (DMF) Major Manufacturers in 2017

### 4 GLOBAL DIMETHYLFORMAMIDE (DMF) OVERALL MARKET OVERVIEW

- 4.1 2013-2018E Overall Market Analysis
- 4.2 Capacity Analysis
- 4.2.1 2013-2018E Global Dimethylformamide (DMF) Capacity and Growth Rate Analysis
- 4.2.2 2017 Dimethylformamide (DMF) Capacity Analysis (Company Segment)
- 4.3 Sales Analysis
  - 4.3.1 2013-2018E Global Dimethylformamide (DMF) Sales and Growth Rate Analysis
  - 4.3.2 2017 Dimethylformamide (DMF) Sales Analysis (Company Segment)
- 4.4 Sales Price Analysis
  - 4.4.1 2013-2018E Global Dimethylformamide (DMF) Sales Price
- 4.4.2 2017 Dimethylformamide (DMF) Sales Price Analysis (Company Segment)

#### 5 DIMETHYLFORMAMIDE (DMF) REGIONAL MARKET ANALYSIS

- 5.1 North America Dimethylformamide (DMF) Market Analysis
  - 5.1.1 North America Dimethylformamide (DMF) Market Overview
- 5.1.2 North America 2013-2018E Dimethylformamide (DMF) Local Supply, Import, Export, Local Consumption Analysis
- 5.1.3 North America 2013-2018E Dimethylformamide (DMF) Sales Price Analysis
- 5.1.4 North America 2017 Dimethylformamide (DMF) Market Share Analysis
- 5.2 Europe Dimethylformamide (DMF) Market Analysis
  - 5.2.1 Europe Dimethylformamide (DMF) Market Overview
- 5.2.2 Europe 2013-2018E Dimethylformamide (DMF) Local Supply, Import, Export, Local Consumption Analysis
  - 5.2.3 Europe 2013-2018E Dimethylformamide (DMF) Sales Price Analysis
  - 5.2.4 Europe 2017 Dimethylformamide (DMF) Market Share Analysis
- 5.3 China Dimethylformamide (DMF) Market Analysis
  - 5.3.1 China Dimethylformamide (DMF) Market Overview
  - 5.3.2 China 2013-2018E Dimethylformamide (DMF) Local Supply, Import, Export,



### **Local Consumption Analysis**

- 5.3.3 China 2013-2018E Dimethylformamide (DMF) Sales Price Analysis
- 5.3.4 China 2017 Dimethylformamide (DMF) Market Share Analysis
- 5.4 Japan Dimethylformamide (DMF) Market Analysis
  - 5.4.1 Japan Dimethylformamide (DMF) Market Overview
- 5.4.2 Japan 2013-2018E Dimethylformamide (DMF) Local Supply, Import, Export, Local Consumption Analysis
  - 5.4.3 Japan 2013-2018E Dimethylformamide (DMF) Sales Price Analysis
- 5.4.4 Japan 2017 Dimethylformamide (DMF) Market Share Analysis
- 5.5 Southeast Asia Dimethylformamide (DMF) Market Analysis
  - 5.5.1 Southeast Asia Dimethylformamide (DMF) Market Overview
- 5.5.2 Southeast Asia 2013-2018E Dimethylformamide (DMF) Local Supply, Import, Export, Local Consumption Analysis
- 5.5.3 Southeast Asia 2013-2018E Dimethylformamide (DMF) Sales Price Analysis
- 5.5.4 Southeast Asia 2017 Dimethylformamide (DMF) Market Share Analysis
- 5.6 India Dimethylformamide (DMF) Market Analysis
  - 5.6.1 India Dimethylformamide (DMF) Market Overview
- 5.6.2 India 2013-2018E Dimethylformamide (DMF) Local Supply, Import, Export, Local Consumption Analysis
  - 5.6.3 India 2013-2018E Dimethylformamide (DMF) Sales Price Analysis
  - 5.6.4 India 2017 Dimethylformamide (DMF) Market Share Analysis

## 6 GLOBAL 2013-2018E DIMETHYLFORMAMIDE (DMF) SEGMENT MARKET ANALYSIS (BY TYPE)

- 6.1 Global 2013-2018E Dimethylformamide (DMF) Sales by Type
- 6.2 Different Types of Dimethylformamide (DMF) Product Interview Price Analysis
- 6.3 Different Types of Dimethylformamide (DMF) Product Driving Factors Analysis
  - 6.3.1 First grade Growth Driving Factor Analysis
  - 6.3.2 Qualified grade Growth Driving Factor Analysis
  - 6.3.3 Other Growth Driving Factor Analysis

## 7 GLOBAL 2013-2018E DIMETHYLFORMAMIDE (DMF) SEGMENT MARKET ANALYSIS (BY APPLICATION)

- 7.1 Global 2013-2018E Dimethylformamide (DMF) Consumption by Application
- 7.2 Different Application of Dimethylformamide (DMF) Product Interview Price Analysis
- 7.3 Different Application of Dimethylformamide (DMF) Product Driving Factors Analysis
  - 7.3.1 Polyurethane processing of Dimethylformamide (DMF) Growth Driving Factor



### **Analysis**

- 7.3.2 Polyacrylonitrile of Dimethylformamide (DMF) Growth Driving Factor Analysis
- 7.3.3 Copper Clad Laminate of Dimethylformamide (DMF) Growth Driving Factor Analysis
- 7.3.4 Pharmaceuticals of Dimethylformamide (DMF) Growth Driving Factor Analysis
- 7.3.5 Other of Dimethylformamide (DMF) Growth Driving Factor Analysis

### 8 MAJOR MANUFACTURERS ANALYSIS OF DIMETHYLFORMAMIDE (DMF)

- 8.1 Samsung Fine Chemicals
  - 8.1.1 Company Profile
  - 8.1.2 Product Picture and Specifications
    - 8.1.2.1 Product A
    - 8.1.2.2 Product B
- 8.1.3 Samsung Fine Chemicals 2017 Dimethylformamide (DMF) Sales, Ex-factory Price, Revenue, Gross Margin Analysis
- 8.1.4 Samsung Fine Chemicals 2017 Dimethylformamide (DMF) Business Region Distribution Analysis
- **8.2 BASF** 
  - 8.2.1 Company Profile
  - 8.2.2 Product Picture and Specifications
    - 8.2.2.1 Product A
    - 8.2.2.2 Product B
- 8.2.3 BASF 2017 Dimethylformamide (DMF) Sales, Ex-factory Price, Revenue, Gross Margin Analysis
- 8.2.4 BASF 2017 Dimethylformamide (DMF) Business Region Distribution Analysis 8.3 Dupont
  - 8.3.1 Company Profile
  - 8.3.2 Product Picture and Specifications
    - 8.3.2.1 Product A
    - 8.3.2.2 Product B
- 8.3.3 Dupont 2017 Dimethylformamide (DMF) Sales, Ex-factory Price, Revenue, Gross Margin Analysis
  - 8.3.4 Dupont 2017 Dimethylformamide (DMF) Business Region Distribution Analysis
- 8.4 Saudis Chemanol
  - 8.4.1 Company Profile
  - 8.4.2 Product Picture and Specifications
    - 8.4.2.1 Product A
    - 8.4.2.2 Product B



- 8.4.3 Saudis Chemanol 2017 Dimethylformamide (DMF) Sales, Ex-factory Price, Revenue, Gross Margin Analysis
- 8.4.4 Saudis Chemanol 2017 Dimethylformamide (DMF) Business Region Distribution Analysis
- 8.5 Taminco
  - 8.5.1 Company Profile
  - 8.5.2 Product Picture and Specifications
    - 8.5.2.1 Product A
    - 8.5.2.2 Product B
- 8.5.3 Taminco 2017 Dimethylformamide (DMF) Sales, Ex-factory Price, Revenue, Gross Margin Analysis
- 8.5.4 Taminco 2017 Dimethylformamide (DMF) Business Region Distribution Analysis 8.6 Formosa Plastics
- 8.6.1 Company Profile
- 8.6.2 Product Picture and Specifications
  - 8.6.2.1 Product A
  - 8.6.2.2 Product B
- 8.6.3 Formosa Plastics 2017 Dimethylformamide (DMF) Sales, Ex-factory Price, Revenue, Gross Margin Analysis
- 8.6.4 Formosa Plastics 2017 Dimethylformamide (DMF) Business Region Distribution Analysis
- 8.7 Mitsubishi Gas Chemical
  - 8.7.1 Company Profile
  - 8.7.2 Product Picture and Specifications
    - 8.7.2.1 Product A
    - 8.7.2.2 Product B
- 8.7.3 Mitsubishi Gas Chemical 2017 Dimethylformamide (DMF) Sales, Ex-factory Price, Revenue, Gross Margin Analysis
- 8.7.4 Mitsubishi Gas Chemical 2017 Dimethylformamide (DMF) Business Region Distribution Analysis
- 8.8 Balaji Amines
  - 8.8.1 Company Profile
  - 8.8.2 Product Picture and Specifications
    - 8.8.2.1 Product A
    - 8.8.2.2 Product B
- 8.8.3 Balaji Amines 2017 Dimethylformamide (DMF) Sales, Ex-factory Price, Revenue, Gross Margin Analysis
- 8.8.4 Balaji Amines 2017 Dimethylformamide (DMF) Business Region Distribution Analysis



- 8.9 Shandong Hualu-Hengsheng Chemical
  - 8.9.1 Company Profile
  - 8.9.2 Product Picture and Specifications
    - 8.9.2.1 Product A
    - 8.9.2.2 Product B
- 8.9.3 Shandong Hualu-Hengsheng Chemical 2017 Dimethylformamide (DMF) Sales,

Ex-factory Price, Revenue, Gross Margin Analysis

8.9.4 Shandong Hualu-Hengsheng Chemical 2017 Dimethylformamide (DMF)

**Business Region Distribution Analysis** 

- 8.10 Zhejiang Jiangshan Chemical
  - 8.10.1 Company Profile
  - 8.10.2 Product Picture and Specifications
    - 8.10.2.1 Product A
    - 8.10.2.2 Product B
- 8.10.3 Zhejiang Jiangshan Chemical 2017 Dimethylformamide (DMF) Sales, Exfactory Price, Revenue, Gross Margin Analysis
- 8.10.4 Zhejiang Jiangshan Chemical 2017 Dimethylformamide (DMF) Business Region Distribution Analysis
- 8.11 Anyang Chemical Industry
- 8.12 Shandong Jinmei Riyue Industry
- 8.13 Inner Mengolia Yuanxing
- 8.14 Luxi Chemical
- 8.15 Shaanxi Yanchang Petroleum Group
- 8.16 Anhui Huaihua Group
- 8.17 Taminco MGC (Nanjing)
- 8.18 BASF-YPC Company Limited
- 8.19 Haohua-Junhua Group

### 9 DEVELOPMENT TREND OF ANALYSIS OF DIMETHYLFORMAMIDE (DMF) MARKET

- 9.1 Global Dimethylformamide (DMF) Market Trend Analysis
- 9.1.1 Global 2018-2025 Dimethylformamide (DMF) Market Size (Volume and Value) Forecast
- 9.1.2 Global 2018-2025 Dimethylformamide (DMF) Sales Price Forecast
- 9.2 Dimethylformamide (DMF) Regional Market Trend
  - 9.2.1 North America 2018-2025 Dimethylformamide (DMF) Consumption Forecast
  - 9.2.2 Europe 2018-2025 Dimethylformamide (DMF) Consumption Forecast
  - 9.2.3 China 2018-2025 Dimethylformamide (DMF) Consumption Forecast



- 9.2.4 Japan 2018-2025 Dimethylformamide (DMF) Consumption Forecast
- 9.2.5 Southeast Asia 2018-2025 Dimethylformamide (DMF) Consumption Forecast
- 9.2.6 India 2018-2025 Dimethylformamide (DMF) Consumption Forecast
- 9.3 Dimethylformamide (DMF) Market Trend (Product Type)
- 9.4 Dimethylformamide (DMF) Market Trend (Application)

### 10 DIMETHYLFORMAMIDE (DMF) MARKETING TYPE ANALYSIS

- 10.1 Dimethylformamide (DMF) Regional Marketing Type Analysis
- 10.2 Dimethylformamide (DMF) International Trade Type Analysis
- 10.3 Traders or Distributors with Contact Information of Dimethylformamide (DMF) by Region
- 10.4 Dimethylformamide (DMF) Supply Chain Analysis

### 11 CONSUMERS ANALYSIS OF DIMETHYLFORMAMIDE (DMF)

- 11.1 Consumer 1 Analysis
- 11.2 Consumer 2 Analysis
- 11.3 Consumer 3 Analysis
- 11.4 Consumer 4 Analysis

### 12 CONCLUSION OF THE GLOBAL DIMETHYLFORMAMIDE (DMF) MARKET PROFESSIONAL SURVEY REPORT 2017

Methodology Analyst Introduction Data Source

The report requires updating with new data and is sent in 2-3 business days after order is placed.



### **List Of Tables**

#### LIST OF TABLES AND FIGURES

Figure Picture of Dimethylformamide (DMF)

Table Product Specifications of Dimethylformamide (DMF)

Table Classification of Dimethylformamide (DMF)

Figure Global Production Market Share of Dimethylformamide (DMF) by Type in 2017

Figure First grade Picture

Table Major Manufacturers of First grade

Figure Qualified grade Picture

Table Major Manufacturers of Qualified grade

Figure Other Picture

Table Major Manufacturers of Other

Table Applications of Dimethylformamide (DMF)

Figure Global Consumption Volume Market Share of Dimethylformamide (DMF) by

Application in 2017

Figure Polyurethane processing Examples

Table Major Consumers in Polyurethane processing

Figure Polyacrylonitrile Examples

Table Major Consumers in Polyacrylonitrile

Figure Copper Clad Laminate Examples

Table Major Consumers in Copper Clad Laminate

Figure Pharmaceuticals Examples

Table Major Consumers in Pharmaceuticals

Figure Other Examples

Table Major Consumers in Other

Figure Market Share of Dimethylformamide (DMF) by Regions

Figure North America Dimethylformamide (DMF) Market Size (Million USD) (2013-2025)

Figure Europe Dimethylformamide (DMF) Market Size (Million USD) (2013-2025)

Figure China Dimethylformamide (DMF) Market Size (Million USD) (2013-2025)

Figure Japan Dimethylformamide (DMF) Market Size (Million USD) (2013-2025)

Figure Southeast Asia Dimethylformamide (DMF) Market Size (Million USD)

(2013-2025)

Figure India Dimethylformamide (DMF) Market Size (Million USD) (2013-2025)

Table Dimethylformamide (DMF) Raw Material and Suppliers

Table Manufacturing Cost Structure Analysis of Dimethylformamide (DMF) in 2017

Figure Manufacturing Process Analysis of Dimethylformamide (DMF)

Figure Industry Chain Structure of Dimethylformamide (DMF)



Table Capacity and Commercial Production Date of Global Dimethylformamide (DMF) Major Manufacturers in 2017

Table Manufacturing Plants Distribution of Global Dimethylformamide (DMF) Major Manufacturers in 2017

Table R&D Status and Technology Source of Global Dimethylformamide (DMF) Major Manufacturers in 2017

Table Raw Materials Sources Analysis of Global Dimethylformamide (DMF) Major Manufacturers in 2017

Table Global Capacity, Sales, Price, Cost, Sales Revenue (M USD) and Gross Margin of Dimethylformamide (DMF) 2013-2018E

Figure Global 2013-2018E Dimethylformamide (DMF) Market Size (Volume) and Growth Rate

Figure Global 2013-2018E Dimethylformamide (DMF) Market Size (Value) and Growth Rate

Table 2013-2018E Global Dimethylformamide (DMF) Capacity and Growth Rate Table 2017 Global Dimethylformamide (DMF) Capacity (K Units) List (Company Segment)

Table 2013-2018E Global Dimethylformamide (DMF) Sales (K Units) and Growth Rate Table 2017 Global Dimethylformamide (DMF) Sales (K Units) List (Company Segment)

Table 2013-2018E Global Dimethylformamide (DMF) Sales Price (USD/Unit)

Table 2017 Global Dimethylformamide (DMF) Sales Price (USD/Unit) List (Company Segment)

Figure North America Capacity Overview

Table North America Supply, Import, Export and Consumption (K Units) of Dimethylformamide (DMF) 2013-2018E

Figure North America 2013-2018E Dimethylformamide (DMF) Sales Price (USD/Unit)

Figure North America 2017 Dimethylformamide (DMF) Sales Market Share

Figure Europe Capacity Overview

Table Europe Supply, Import, Export and Consumption (K Units) of Dimethylformamide (DMF) 2013-2018E

Figure Europe 2013-2018E Dimethylformamide (DMF) Sales Price (USD/Unit)

Figure Europe 2017 Dimethylformamide (DMF) Sales Market Share

Figure China Capacity Overview

Table China Supply, Import, Export and Consumption (K Units) of Dimethylformamide (DMF) 2013-2018E

Figure China 2013-2018E Dimethylformamide (DMF) Sales Price (USD/Unit)

Figure China 2017 Dimethylformamide (DMF) Sales Market Share

Figure Japan Capacity Overview

Table Japan Supply, Import, Export and Consumption (K Units) of Dimethylformamide



(DMF) 2013-2018E

Figure Japan 2013-2018E Dimethylformamide (DMF) Sales Price (USD/Unit)

Figure Japan 2017 Dimethylformamide (DMF) Sales Market Share

Figure Southeast Asia Capacity Overview

Table Southeast Asia Supply, Import, Export and Consumption (K Units) of

Dimethylformamide (DMF) 2013-2018E

Figure Southeast Asia 2013-2018E Dimethylformamide (DMF) Sales Price (USD/Unit)

Figure Southeast Asia 2017 Dimethylformamide (DMF) Sales Market Share

Figure India Capacity Overview

Table India Supply, Import, Export and Consumption (K Units) of Dimethylformamide (DMF) 2013-2018E

Figure India 2013-2018E Dimethylformamide (DMF) Sales Price (USD/Unit)

Figure India 2017 Dimethylformamide (DMF) Sales Market Share

Table Global 2013-2018E Dimethylformamide (DMF) Sales (K Units) by Type

Table Different Types Dimethylformamide (DMF) Product Interview Price

Table Global 2013-2018E Dimethylformamide (DMF) Sales (K Units) by Application

Table Different Application Dimethylformamide (DMF) Product Interview Price

Table Samsung Fine Chemicals Information List

**Table Product Overview** 

Table 2017 Samsung Fine Chemicals Dimethylformamide (DMF) Revenue (Million USD), Sales (K Units), Ex-factory Price (USD/Unit)

Figure 2017 Samsung Fine Chemicals Dimethylformamide (DMF) Business Region Distribution

**Table BASF Information List** 

**Table Product Overview** 

Table 2017 BASF Dimethylformamide (DMF) Revenue (Million USD), Sales (K Units),

Ex-factory Price (USD/Unit)

Figure 2017 BASF Dimethylformamide (DMF) Business Region Distribution

**Table Dupont Information List** 

**Table Product Overview** 

Table 2017 Dupont Dimethylformamide (DMF) Revenue (Million USD), Sales (K Units),

Ex-factory Price (USD/Unit)

Figure 2017 Dupont Dimethylformamide (DMF) Business Region Distribution

Table Saudis Chemanol Information List

**Table Product Overview** 

Table 2017 Saudis Chemanol Dimethylformamide (DMF) Revenue (Million USD), Sales (K Units), Ex-factory Price (USD/Unit)

Figure 2017 Saudis Chemanol Dimethylformamide (DMF) Business Region Distribution Table Taminco Information List



**Table Product Overview** 

Table 2017 Taminco Dimethylformamide (DMF) Revenue (Million USD), Sales (K Units), Ex-factory Price (USD/Unit)

Figure 2017 Taminco Dimethylformamide (DMF) Business Region Distribution

Table Formosa Plastics Information List

**Table Product Overview** 

Table 2017 Formosa Plastics Dimethylformamide (DMF) Revenue (Million USD), Sales (K Units), Ex-factory Price (USD/Unit)

Figure 2017 Formosa Plastics Dimethylformamide (DMF) Business Region Distribution Table Mitsubishi Gas Chemical Information List

**Table Product Overview** 

Table 2017 Mitsubishi Gas Chemical Dimethylformamide (DMF) Revenue (Million USD), Sales (K Units), Ex-factory Price (USD/Unit)

Figure 2017 Mitsubishi Gas Chemical Dimethylformamide (DMF) Business Region Distribution

Table Balaji Amines Information List

**Table Product Overview** 

Table 2017 Balaji Amines Dimethylformamide (DMF) Revenue (Million USD), Sales (K Units), Ex-factory Price (USD/Unit)

Figure 2017 Balaji Amines Dimethylformamide (DMF) Business Region Distribution

Table Shandong Hualu-Hengsheng Chemical Information List

**Table Product Overview** 

Table 2017 Shandong Hualu-Hengsheng Chemical Dimethylformamide (DMF) Revenue (Million USD), Sales (K Units), Ex-factory Price (USD/Unit)

Figure 2017 Shandong Hualu-Hengsheng Chemical Dimethylformamide (DMF)

**Business Region Distribution** 

Table Zhejiang Jiangshan Chemical Information List

**Table Product Overview** 

Table 2017 Zhejiang Jiangshan Chemical Dimethylformamide (DMF) Revenue (Million USD), Sales (K Units), Ex-factory Price (USD/Unit)

Figure 2017 Zhejiang Jiangshan Chemical Dimethylformamide (DMF) Business Region Distribution

Table Anyang Chemical Industry Information List

Table Shandong Jinmei Riyue Industry Information List

Table Inner Mengolia Yuanxing Information List

Table Luxi Chemical Information List

Table Shaanxi Yanchang Petroleum Group Information List

Table Anhui Huaihua Group Information List

Table Taminco MGC (Nanjing) Information List



Table BASF-YPC Company Limited Information List

Table Haohua-Junhua Group Information List

Figure Global 2018-2025 Dimethylformamide (DMF) Market Size (K Units) and Growth Rate Forecast

Figure Global 2018-2025 Dimethylformamide (DMF) Market Size (Million USD) and Growth Rate Forecast

Figure Global 2018-2025 Dimethylformamide (DMF) Sales Price (USD/Unit) Forecast Figure North America 2018-2025 Dimethylformamide (DMF) Consumption Volume (K Units) and Growth Rate Forecast

Figure China 2018-2025 Dimethylformamide (DMF) Consumption Volume (K Units) and Growth Rate Forecast

Figure Europe 2018-2025 Dimethylformamide (DMF) Consumption Volume (K Units) and Growth Rate Forecast

Figure Southeast Asia 2018-2025 Dimethylformamide (DMF) Consumption Volume (K Units) and Growth Rate Forecast

Figure Japan 2018-2025 Dimethylformamide (DMF) Consumption Volume (K Units) and Growth Rate Forecast

Figure India 2018-2025 Dimethylformamide (DMF) Consumption Volume (K Units) and Growth Rate Forecast

Table Global Sales Volume (K Units) of Dimethylformamide (DMF) by Type 2018-2025 Table Global Consumption Volume (K Units) of Dimethylformamide (DMF) by Application 2018-2025

Table Traders or Distributors with Contact Information of Dimethylformamide (DMF) by Region



#### I would like to order

Product name: Global Dimethylformamide (DMF) Market Professional Survey Report 2018

Product link: <a href="https://marketpublishers.com/r/G63057B8EDFEN.html">https://marketpublishers.com/r/G63057B8EDFEN.html</a>

Price: US\$ 3,500.00 (Single User License / Electronic Delivery)

If you want to order Corporate License or Hard Copy, please, contact our Customer

Service:

info@marketpublishers.com

### **Payment**

To pay by Credit Card (Visa, MasterCard, American Express, PayPal), please, click button on product page <a href="https://marketpublishers.com/r/G63057B8EDFEN.html">https://marketpublishers.com/r/G63057B8EDFEN.html</a>

To pay by Wire Transfer, please, fill in your contact details in the form below:

First name:	
Last name:	
Email:	
Company:	
Address:	
City:	
Zip code:	
Country:	
Tel:	
Fax:	
Your message:	
	**All fields are required
	Custumer signature

Please, note that by ordering from marketpublishers.com you are agreeing to our Terms & Conditions at <a href="https://marketpublishers.com/docs/terms.html">https://marketpublishers.com/docs/terms.html</a>

To place an order via fax simply print this form, fill in the information below and fax the completed form to +44 20 7900 3970