

Global DC Motor Sales Market Report 2021

https://marketpublishers.com/r/G4A5019D2D7EN.html

Date: July 2016

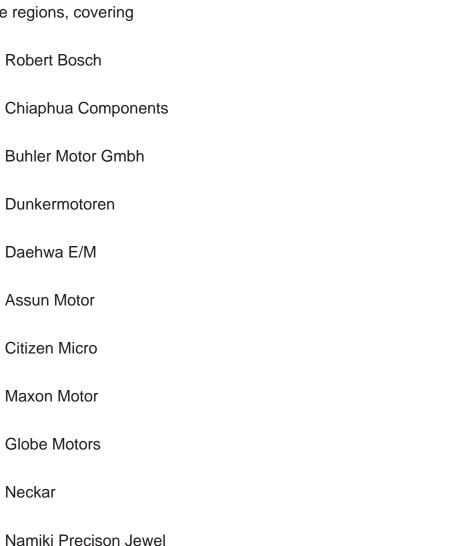
Pages: 128

Price: US\$ 4,000.00 (Single User License)

ID: G4A5019D2D7EN

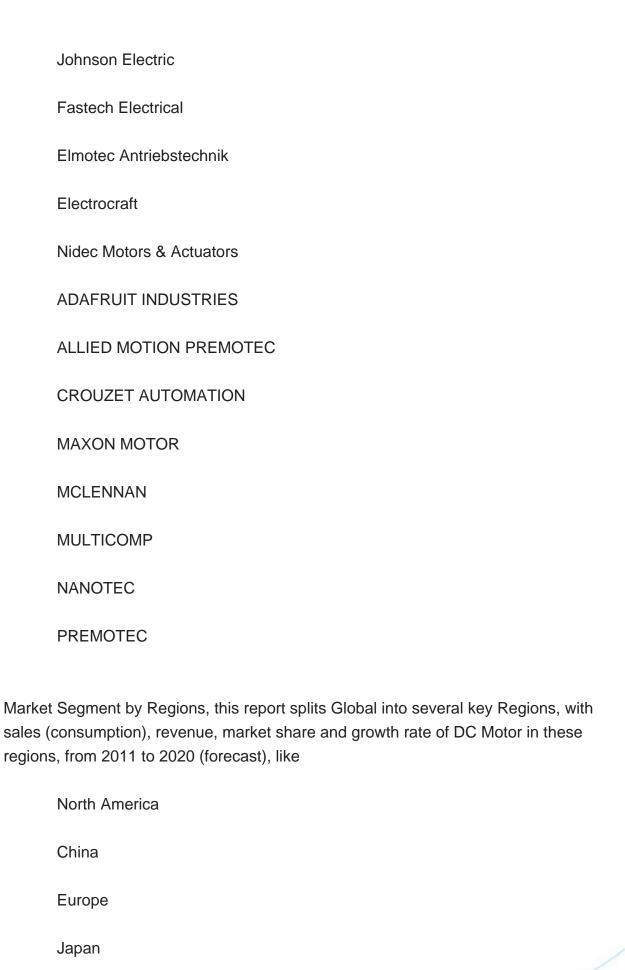
Abstracts

This report studies sales (consumption) of DC Motor in Global market, especially in North America, Europe, China, Japan, Southeast Asia and India, focuses on top players in these regions/countries, with sales, price, revenue and market share for each player in these regions, covering

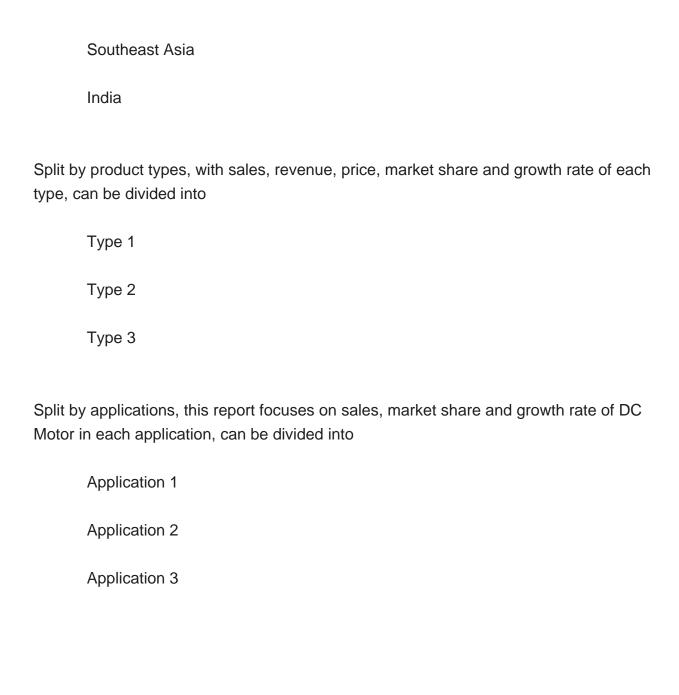


Precision Motors Minebea











Contents

Global DC Motor Sales Market Report 2021

1 DC MOTOR OVERVIEW

- 1.1 Product Overview and Scope of DC Motor
- 1.2 Classification of DC Motor
 - 1.2.1 Type
 - 1.2.2 Type
 - 1.2.3 Type
- 1.3 Applications of DC Motor
- 1.4 DC Motor Market by Regions
- 1.4.1 North America Status and Prospect (2011-2020)
- 1.4.2 China Status and Prospect (2011-2020)
- 1.4.3 Europe Status and Prospect (2011-2020)
- 1.4.4 Japan Status and Prospect (2011-2020)
- 1.4.5 Southeast Asia Status and Prospect (2011-2020)
- 1.4.6 India Status and Prospect (2011-2020)
- 1.5 Global Market Size (Value and Volume) of DC Motor (2011-2020)
- 1.5.1 Global DC Motor Sales, Revenue and Price (2011-2020)
- 1.5.2 Global DC Motor Sales and Growth Rate (2011-2020)
- 1.5.3 Global DC Motor Revenue and Growth Rate (2011-2020)

2 GLOBAL DC MOTOR COMPETITION BY MANUFACTURERS, TYPE AND APPLICATION

- 2.1 Global DC Motor Market Competition by Manufacturers
- 2.1.1 Global DC Motor Sales and Market Share of Key Manufacturers (2015 and 2016)
- 2.1.2 Global DC Motor Revenue and Share by Manufacturers (2015 and 2016)
- 2.2 Global DC Motor (Volume and Value) by Type
 - 2.2.1 Global DC Motor Sales and Market Share by Type (2011-2020)
 - 2.2.2 Global DC Motor Revenue and Market Share by Type (2011-2020)
- 2.3 Global DC Motor (Volume and Value) by Regions
 - 2.3.1 Global DC Motor Sales and Market Share by Regions (2011-2020)
 - 2.3.2 Global DC Motor Revenue and Market Share by Regions (2011-2020)
- 2.4 Global DC Motor (Volume) by Application

3 NORTH AMERICA DC MOTOR (VOLUME, VALUE AND SALES PRICE



- 3.1 North America DC Motor Sales and Value (2011-2020)
 - 3.1.1 North America DC Motor Sales and Growth Rate (2011-2020)
 - 3.1.2 North America DC Motor Revenue and Growth Rate (2011-2020)
- 3.1.3 North America DC Motor Sales Price Trend (2011-2020)
- 3.2 North America DC Motor Sales and Market Share by Manufacturers
- 3.3 North America DC Motor Sales and Market Share by Type
- 3.4 North America DC Motor Sales and Market Share by Applications

4 CHINA DC MOTOR (VOLUME, VALUE AND SALES PRICE

- 4.1 China DC Motor Sales and Value (2011-2020)
 - 4.1.1 China DC Motor Sales and Growth Rate (2011-2020)
 - 4.1.2 China DC Motor Revenue and Growth Rate (2011-2020)
 - 4.1.3 China DC Motor Sales Price Trend (2011-2020)
- 4.2 China DC Motor Sales and Market Share by Manufacturers
- 4.3 China DC Motor Sales and Market Share by Type
- 4.4 China DC Motor Sales and Market Share by Applications

5 EUROPE DC MOTOR (VOLUME, VALUE AND SALES PRICE

- 5.1 Europe DC Motor Sales and Value (2011-2020)
 - 5.1.1 Europe DC Motor Sales and Growth Rate (2011-2020)
- 5.1.2 Europe DC Motor Revenue and Growth Rate (2011-2020)
- 5.1.3 Europe DC Motor Sales Price Trend (2011-2020)
- 5.2 Europe DC Motor Sales and Market Share by Manufacturers
- 5.3 Europe DC Motor Sales and Market Share by Type
- 5.4 Europe DC Motor Sales and Market Share by Applications

6 JAPAN DC MOTOR (VOLUME, VALUE AND SALES PRICE

- 6.1 Japan DC Motor Sales and Value (2011-2020)
 - 6.1.1 Japan DC Motor Sales and Growth Rate (2011-2020)
 - 6.1.2 Japan DC Motor Revenue and Growth Rate (2011-2020)
 - 6.1.3 Japan DC Motor Sales Price Trend (2011-2020)
- 6.2 Japan DC Motor Sales and Market Share by Manufacturers
- 6.3 Japan DC Motor Sales and Market Share by Type
- 6.4 Japan DC Motor Sales and Market Share by Applications



7 SOUTHEAST ASIA DC MOTOR (VOLUME, VALUE AND SALES PRICE

- 7.1 Southeast Asia DC Motor Sales and Value (2011-2020)
 - 7.1.1 Southeast Asia DC Motor Sales and Growth Rate (2011-2020)
 - 7.1.2 Southeast Asia DC Motor Revenue and Growth Rate (2011-2020)
- 7.1.3 Southeast Asia DC Motor Sales Price Trend (2011-2020)
- 7.2 Southeast Asia DC Motor Sales and Market Share by Manufacturers
- 7.3 Southeast Asia DC Motor Sales and Market Share by Type
- 7.4 Southeast Asia DC Motor Sales and Market Share by Applications

8 INDIA DC MOTOR (VOLUME, VALUE AND SALES PRICE

- 8.1 India DC Motor Sales and Value (2011-2020)
 - 8.1.1 India DC Motor Sales and Growth Rate (2011-2020)
 - 8.1.2 India DC Motor Revenue and Growth Rate (2011-2020)
 - 8.1.3 India DC Motor Sales Price Trend (2011-2020)
- 8.2 India DC Motor Sales and Market Share by Manufacturers
- 8.3 India DC Motor Sales and Market Share by Type
- 8.4 India DC Motor Sales and Market Share by Applications

9 GLOBAL DC MOTOR MANUFACTURERS ANALYSIS

- 9.1 Robert Bosch
 - 9.1.1 Company Basic Information, Manufacturing Base and Competitors
 - 9.1.2 DC Motor Product Type and Technology
 - 9.1.2.1 Type
 - 9.1.2.2 Type
 - 9.1.3 DC Motor Sales, Revenue, Price of Company One (2015 and 2016)
- 9.2 Chiaphua Components
 - 9.2.1 Company Basic Information, Manufacturing Base and Competitors
 - 9.2.2 DC Motor Product Type and Technology
 - 9.2.2.1 Type
 - 9.2.2.2 Type
 - 9.2.3 DC Motor Sales, Revenue, Price of Company One (2015 and 2016)
- 9.3 Buhler Motor Gmbh
 - 9.3.1 Company Basic Information, Manufacturing Base and Competitors
 - 9.3.2 DC Motor Product Type and Technology
 - 9.3.2.1 Type
 - 9.3.2.2 Type



- 9.3.3 DC Motor Sales, Revenue, Price of Company One (2015 and 2016)
- 9.4 Dunkermotoren
 - 9.4.1 Company Basic Information, Manufacturing Base and Competitors
 - 9.4.2 DC Motor Product Type and Technology
 - 9.4.2.1 Type
 - 9.4.2.2 Type
- 9.4.3 DC Motor Sales, Revenue, Price of Company One (2015 and 2016)
- 9.5 Daehwa E/M
 - 9.5.1 Company Basic Information, Manufacturing Base and Competitors
 - 9.5.2 DC Motor Product Type and Technology
 - 9.5.2.1 Type
 - 9.5.2.2 Type
 - 9.5.3 DC Motor Sales, Revenue, Price of Company One (2015 and 2016)
- 9.6 Assun Motor
 - 9.6.1 Company Basic Information, Manufacturing Base and Competitors
 - 9.6.2 DC Motor Product Type and Technology
 - 9.6.2.1 Type
 - 9.6.2.2 Type
 - 9.6.3 DC Motor Sales, Revenue, Price of Company One (2015 and 2016)
- 9.7 Citizen Micro
 - 9.7.1 Company Basic Information, Manufacturing Base and Competitors
 - 9.7.2 DC Motor Product Type and Technology
 - 9.7.2.1 Type
 - 9.7.2.2 Type
- 9.7.3 DC Motor Sales, Revenue, Price of Company One (2015 and 2017)
- 9.8 Maxon Motor
 - 9.8.1 Company Basic Information, Manufacturing Base and Competitors
 - 9.8.2 DC Motor Product Type and Technology
 - 9.8.2.1 Type
 - 9.8.2.2 Type
- 9.8.3 DC Motor Sales, Revenue, Price of Company One (2015 and 2018)
- 9.9 Globe Motors
 - 9.9.1 Company Basic Information, Manufacturing Base and Competitors
 - 9.9.2 DC Motor Product Type and Technology
 - 9.9.2.1 Type
 - 9.9.2.2 Type
 - 9.9.3 DC Motor Sales, Revenue, Price of Company One (2015 and 2019)
- 9.10 Neckar
 - 9.10.1 Company Basic Information, Manufacturing Base and Competitors



- 9.10.2 DC Motor Product Type and Technology
 - 9.10.2.1 Type
 - 9.10.2.2 Type
- 9.10.3 DC Motor Sales, Revenue, Price of Company One (2015 and 2020)
- 9.11 Namiki Precison Jewel
- 9.12 Precision Motors Minebea
- 9.13 Johnson Electric
- 9.14 Fastech Electrical
- 9.15 Elmotec Antriebstechnik
- 9.16 Electrocraft
- 9.17 Nidec Motors & Actuators
- 9.18 ADAFRUIT INDUSTRIES
- 9.19 ALLIED MOTION PREMOTEC
- 9.20 CROUZET AUTOMATION
- 9.21 MAXON MOTOR
- 9.22 MCLENNAN
- 9.23 MULTICOMP
- 9.24 NANOTEC
- 9.25 PREMOTEC

10 DC MOTOR TECHNOLOGY AND DEVELOPMENT TREND

- 10.1 DC Motor Technology Analysis
- 10.2 DC Motor Technology Development Trend

11 RESEARCH FINDINGS AND CONCLUSION



List Of Tables

LIST OF TABLES AND FIGURES

Figure Picture of DC Motor

Table Classification of DC Motor

Figure Global Sales Market Share of DC Motor by Types in 2015

Table Applications of DC Motor

Figure Global Sales Market Share of DC Motor by Applications in 2015

Figure North America DC Motor Revenue and Growth Rate (2011-2020)

Figure China DC Motor Revenue and Growth Rate (2011-2020)

Figure Europe DC Motor Revenue and Growth Rate (2011-2020)

Figure Japan DC Motor Revenue and Growth Rate (2011-2020)

Figure Southeast Asia DC Motor Revenue and Growth Rate (2011-2020)

Figure India DC Motor Revenue and Growth Rate (2011-2020)

Table Global DC Motor Sales, Revenue and Price (2011-2020)

Figure Global DC Motor Sales and Growth Rate (2011-2020)

Figure Global DC Motor Revenue and Growth Rate (2011-2020)

Table Global DC Motor Sales of Key Manufacturers (2015 and 2016)

Table Global DC Motor Sales Share by Manufacturers (2015 and 2016)

Figure 2015 DC Motor Sales Share by Manufacturers

Figure 2016 DC Motor Sales Share by Manufacturers

Table Global DC Motor Revenue by Manufacturers (2015 and 2016)

Table Global DC Motor Revenue Share by Manufacturers (2015 and 2016)

Table 2015 Global DC Motor Revenue Share by Manufacturers

Table 2016 Global DC Motor Revenue Share by Manufacturers

Table Global DC Motor Sales and Market Share by Type (2011-2020)

Table Global DC Motor Sales Share by Type (2011-2020)

Figure Sales Market Share of DC Motor by Type (2011-2020)

Figure Global DC Motor Sales Growth Rate by Type (2011-2020)

Table Global DC Motor Revenue and Market Share by Type (2011-2020)

Table Global DC Motor Revenue Share by Type (2011-2020)

Figure Revenue Market Share of DC Motor by Type (2011-2020)

Figure Global DC Motor Revenue Growth Rate by Type (2011-2020)

Table Global DC Motor Sales and Market Share by Regions (2011-2020)

Table Global DC Motor Sales Share by Regions (2011-2020)

Figure Sales Market Share of DC Motor by Regions (2011-2020)

Figure Global DC Motor Sales Growth Rate by Regions (2011-2020)

Table Global DC Motor Revenue and Market Share by Regions (2011-2020)



Table Global DC Motor Revenue Share by Regions (2011-2020)

Figure Revenue Market Share of DC Motor by Regions (2011-2020)

Figure Global DC Motor Revenue Growth Rate by Regions (2011-2020)

Table Global DC Motor Sales and Market Share by Application (2011-2020)

Table Global DC Motor Sales Share by Application (2011-2020)

Figure Sales Market Share of DC Motor by Application (2011-2020)

Figure Global DC Motor Sales Growth Rate by Application (2011-2020)

Figure North America DC Motor Sales and Growth Rate (2011-2020)

Figure North America DC Motor Revenue and Growth Rate (2011-2020)

Figure North America DC Motor Sales Price Trend (2011-2020)

Table North America DC Motor Sales by Manufacturers (2015 and 2016)

Table North America DC Motor Market Share by Manufacturers (2015 and 2016)

Table North America DC Motor Sales by Type (2015 and 2016)

Table North America DC Motor Market Share by Type (2015 and 2016)

Table North America DC Motor Sales by Applications (2015 and 2016)

Table North America DC Motor Market Share by Applications (2015 and 2016)

Figure Europe DC Motor Sales and Growth Rate (2011-2020)

Figure Europe DC Motor Revenue and Growth Rate (2011-2020)

Figure Europe DC Motor Sales Price Trend (2011-2020)

Table Europe DC Motor Sales by Manufacturers (2015 and 2016)

Table Europe DC Motor Market Share by Manufacturers (2015 and 2016)

Table Europe DC Motor Sales by Type (2015 and 2016)

Table Europe DC Motor Market Share by Type (2015 and 2016)

Table Europe DC Motor Sales by Applications (2015 and 2016)

Table Europe DC Motor Market Share by Applications (2015 and 2016)

Figure China DC Motor Sales and Growth Rate (2011-2020)

Figure China DC Motor Revenue and Growth Rate (2011-2020)

Figure China DC Motor Sales Price Trend (2011-2020)

Table China DC Motor Sales by Manufacturers (2015 and 2016)

Table China DC Motor Market Share by Manufacturers (2015 and 2016)

Table China DC Motor Sales by Type (2015 and 2016)

Table China DC Motor Market Share by Type (2015 and 2016)

Table China DC Motor Sales by Applications (2015 and 2016)

Table China DC Motor Market Share by Applications (2015 and 2016)

Figure Japan DC Motor Sales and Growth Rate (2011-2020)

Figure Japan DC Motor Revenue and Growth Rate (2011-2020)

Figure Japan DC Motor Sales Price Trend (2011-2020)

Table Japan DC Motor Sales by Manufacturers (2015 and 2016)

Table Japan DC Motor Market Share by Manufacturers (2015 and 2016)



Table Japan DC Motor Sales by Type (2015 and 2016)

Table Japan DC Motor Market Share by Type (2015 and 2016)

Table Japan DC Motor Sales by Applications (2015 and 2016)

Table Japan DC Motor Market Share by Applications (2015 and 2016)

Figure India DC Motor Sales and Growth Rate (2011-2020)

Figure India DC Motor Revenue and Growth Rate (2011-2020)

Figure India DC Motor Sales Price Trend (2011-2020)

Table India DC Motor Sales by Manufacturers (2015 and 2016)

Table India DC Motor Market Share by Manufacturers (2015 and 2016)

Table India DC Motor Sales by Type (2015 and 2016)

Table India DC Motor Market Share by Type (2015 and 2016)

Table India DC Motor Sales by Applications (2015 and 2016)

Table India DC Motor Market Share by Applications (2015 and 2016)

Figure Southeast Asia DC Motor Sales and Growth Rate (2011-2020)

Figure Southeast Asia DC Motor Revenue and Growth Rate (2011-2020)

Figure Southeast Asia DC Motor Sales Price Trend (2011-2020)

Table Southeast Asia DC Motor Sales by Manufacturers (2015 and 2016)

Table Southeast Asia DC Motor Market Share by Manufacturers (2015 and 2016)

Table Southeast Asia DC Motor Sales by Type (2015 and 2016)

Table Southeast Asia DC Motor Market Share by Type (2015 and 2016)

Table Southeast Asia DC Motor Sales by Applications (2015 and 2016)

Table Southeast Asia DC Motor Market Share by Applications (2015 and 2016)

Table Robert Bosch Basic Information List

Table DC Motor Sales, Revenue, Price of Robert Bosch (2015 and 2016)

Table Chiaphua Components Basic Information List

Table DC Motor Sales, Revenue, Price of Chiaphua Components (2015 and 2016)

Table Buhler Motor Gmbh Basic Information List

Table DC Motor Sales, Revenue, Price of Buhler Motor Gmbh (2015 and 2016)

Table Dunkermotoren Basic Information List

Table DC Motor Sales, Revenue, Price of Dunkermotoren (2015 and 2016)

Table Daehwa E/M Basic Information List

Table DC Motor Sales, Revenue, Price of Daehwa E/M (2015 and 2016)

Table Assun Motor Basic Information List

Table DC Motor Sales, Revenue, Price of Assun Motor (2015 and 2016)

Table Citizen Micro Basic Information List

Table DC Motor Sales, Revenue, Price of Citizen Micro (2015 and 2016)

Table Maxon Motor Basic Information List

Table DC Motor Sales, Revenue, Price of Maxon Motor (2015 and 2016)

Table Globe Motors Basic Information List



Table DC Motor Sales, Revenue, Price of Globe Motors (2015 and 2016)

Table Neckar Basic Information List

Table DC Motor Sales, Revenue, Price of Neckar (2015 and 2016)

Table Namiki Precison Jewel Basic Information List

Table DC Motor Sales, Revenue, Price of Namiki Precison Jewel (2015 and 2016)

Table Precision Motors Minebea Basic Information List

Table DC Motor Sales, Revenue, Price of Precision Motors Minebea (2015 and 2016)

Table Johnson Electric Basic Information List

Table DC Motor Sales, Revenue, Price of Johnson Electric (2015 and 2016)

Table Fastech Electrical Basic Information List

Table DC Motor Sales, Revenue, Price of Fastech Electrical (2015 and 2016)

Table Elmotec Antriebstechnik Basic Information List

Table DC Motor Sales, Revenue, Price of Elmotec Antriebstechnik (2015 and 2016)

Table Electrocraft Basic Information List

Table DC Motor Sales, Revenue, Price of Electrocraft (2015 and 2016)

Table Nidec Motors & Actuators Basic Information List

Table DC Motor Sales, Revenue, Price of Nidec Motors & Actuators (2015 and 2016)

Table ADAFRUIT INDUSTRIES Basic Information List

Table DC Motor Sales, Revenue, Price of ADAFRUIT INDUSTRIES (2015 and 2016)

Table ALLIED MOTION PREMOTEC Basic Information List

Table DC Motor Sales, Revenue, Price of ALLIED MOTION PREMOTEC (2015 and 2016)

Table CROUZET AUTOMATION Basic Information List

Table DC Motor Sales, Revenue, Price of CROUZET AUTOMATION (2015 and 2016)

Table MAXON MOTOR Basic Information List

Table DC Motor Sales, Revenue, Price of MAXON MOTOR (2015 and 2016)

Table MCLENNAN Basic Information List

Table DC Motor Sales, Revenue, Price of MCLENNAN (2015 and 2016)

Table MULTICOMP Basic Information List

Table DC Motor Sales, Revenue, Price of MULTICOMP (2015 and 2016)

Table NANOTEC Basic Information List

Table DC Motor Sales, Revenue, Price of NANOTEC (2015 and 2016)

Table PREMOTEC Basic Information List

Table DC Motor Sales, Revenue, Price of PREMOTEC (2015 and 2016)



I would like to order

Product name: Global DC Motor Sales Market Report 2021

Product link: https://marketpublishers.com/r/G4A5019D2D7EN.html

Price: US\$ 4,000.00 (Single User License / Electronic Delivery)

If you want to order Corporate License or Hard Copy, please, contact our Customer

Service:

info@marketpublishers.com

Payment

To pay by Credit Card (Visa, MasterCard, American Express, PayPal), please, click button on product page https://marketpublishers.com/r/G4A5019D2D7EN.html

To pay by Wire Transfer, please, fill in your contact details in the form below:

First name:		
Last name:		
Email:		
Company:		
Address:		
City:		
Zip code:		
Country:		
Tel:		
Fax:		
Your message:		
	**All fields are required	
	Custumer signature	

Please, note that by ordering from marketpublishers.com you are agreeing to our Terms & Conditions at https://marketpublishers.com/docs/terms.html

To place an order via fax simply print this form, fill in the information below and fax the completed form to +44 20 7900 3970