

# Global Copolymer Resin Market Research Report 2018

https://marketpublishers.com/r/GDA1113952AEN.html

Date: June 2018

Pages: 91

Price: US\$ 2,900.00 (Single User License)

ID: GDA1113952AEN

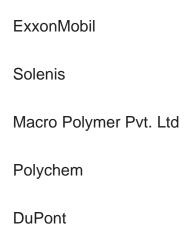
# **Abstracts**

This report studies the global Copolymer Resin market status and forecast, categorizes the global Copolymer Resin market size (value & volume) by manufacturers, type, application, and region.

This report focuses on the top manufacturers in North America, Europe, Japan, China and other regions (India, Southeast Asia, Central & South America, and Middle East & Africa).

The global Copolymer Resin market is valued at million US\$ in 2017 and will reach million US\$ by the end of 2025, growing at a CAGR of during 2018-2025.

The major manufacturers covered in this report

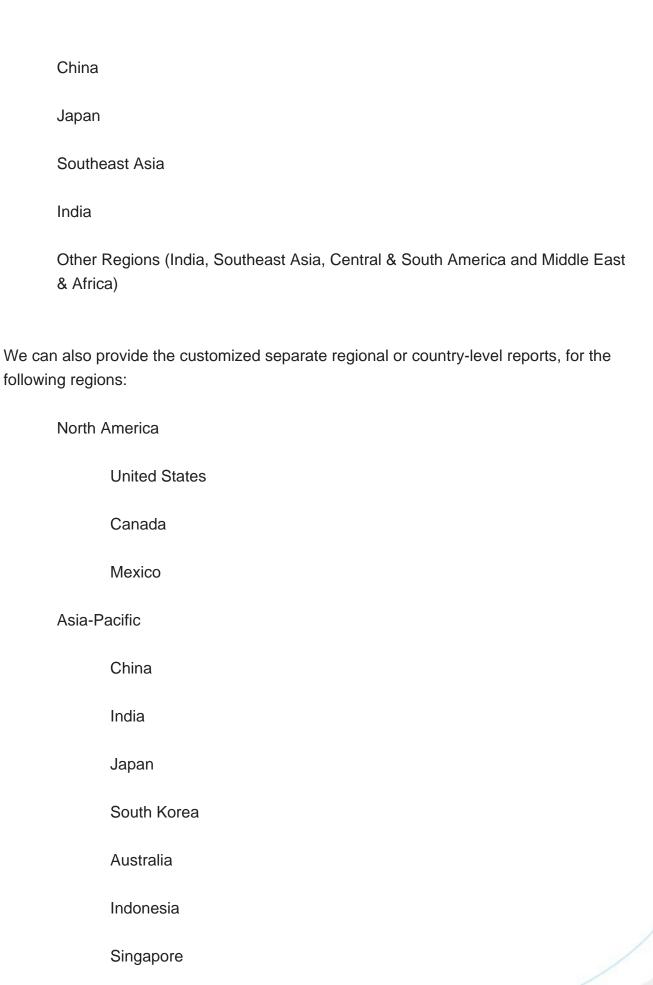


Geographically, this report studies the top producers and consumers, focuses on product capacity, production, value, consumption, market share and growth opportunity in these key regions, covering

North America

Europe



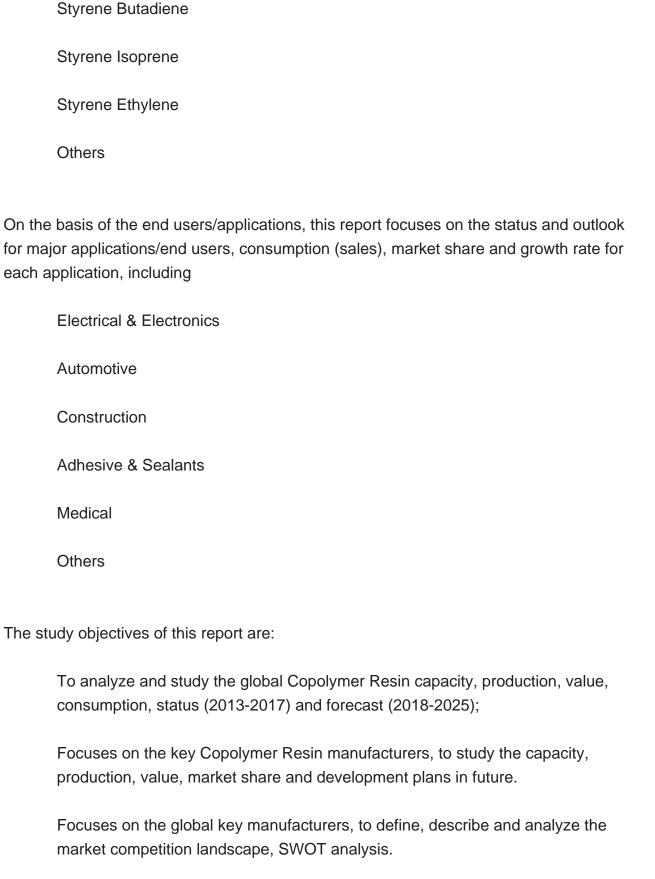




	Rest of Asia-Pacific	
Europe		
	Germany	
	France	
	UK	
	Italy	
	Spain	
	Russia	
	Rest of Europe	
Central & South America		
	Brazil	
	Argentina	
	Rest of South America	
Middle East & Africa		
	Saudi Arabia	
	Turkey	
	Rest of Middle East & Africa	

On the basis of product, this report displays the production, revenue, price, market share and growth rate of each type, primarily split into





To define, describe and forecast the market by type, application and region.



To analyze the global and key regions market potential and advantage, opportunity and challenge, restraints and risks.

To identify significant trends and factors driving or inhibiting the market growth.

To analyze the opportunities in the market for stakeholders by identifying the high growth segments.

To strategically analyze each submarket with respect to individual growth trend and their contribution to the market

To analyze competitive developments such as expansions, agreements, new product launches, and acquisitions in the market

To strategically profile the key players and comprehensively analyze their growth strategies.

In this study, the years considered to estimate the market size of Copolymer Resin are as follows:

History Year: 2013-2017

Base Year: 2017

Estimated Year: 2018

Forecast Year 2018 to 2025

For the data information by region, company, type and application, 2017 is considered as the base year. Whenever data information was unavailable for the base year, the prior year has been considered.

**Key Stakeholders** 

Copolymer Resin Manufacturers

Copolymer Resin Distributors/Traders/Wholesalers

Copolymer Resin Subcomponent Manufacturers

**Industry Association** 

Downstream Vendors



### **Available Customizations**

With the given market data, QYResearch offers customizations according to the company's specific needs. The following customization options are available for the report:

Regional and country-level analysis of the Copolymer Resin market, by end-use. Detailed analysis and profiles of additional market players.



# **Contents**

Global Copolymer Resin Market Research Report 2018

#### 1 COPOLYMER RESIN MARKET OVERVIEW

- 1.1 Product Overview and Scope of Copolymer Resin
- 1.2 Copolymer Resin Segment by Type (Product Category)
- 1.2.1 Global Copolymer Resin Production and CAGR (%) Comparison by Type (Product Category)(2013-2025)
- 1.2.2 Global Copolymer Resin Production Market Share by Type (Product Category) in 2017
  - 1.2.3 Styrene Butadiene
  - 1.2.4 Styrene Isoprene
  - 1.2.5 Styrene Ethylene
  - 1.2.6 Others
- 1.3 Global Copolymer Resin Segment by Application
  - 1.3.1 Copolymer Resin Consumption (Sales) Comparison by Application (2013-2025)
  - 1.3.2 Electrical & Electronics
  - 1.3.3 Automotive
  - 1.3.4 Construction
  - 1.3.5 Adhesive & Sealants
  - 1.3.6 Medical
  - 1.3.7 Others
- 1.4 Global Copolymer Resin Market by Region (2013-2025)
- 1.4.1 Global Copolymer Resin Market Size (Value) and CAGR (%) Comparison by Region (2013-2025)
  - 1.4.2 Status and Prospect (2013-2025)
  - 1.4.3 28 Status and Prospect (2013-2025)
  - 1.4.4 North America Status and Prospect (2013-2025)
  - 1.4.5 Europe Status and Prospect (2013-2025)
  - 1.4.6 China Status and Prospect (2013-2025)
  - 1.4.7 Japan Status and Prospect (2013-2025)
- 1.5 Global Market Size (Value) of Copolymer Resin (2013-2025)
  - 1.5.1 Global Copolymer Resin Revenue Status and Outlook (2013-2025)
- 1.5.2 Global Copolymer Resin Capacity, Production Status and Outlook (2013-2025)

#### 2 GLOBAL COPOLYMER RESIN MARKET COMPETITION BY MANUFACTURERS



- 2.1 Global Copolymer Resin Capacity, Production and Share by Manufacturers (2013-2018)
  - 2.1.1 Global Copolymer Resin Capacity and Share by Manufacturers (2013-2018)
  - 2.1.2 Global Copolymer Resin Production and Share by Manufacturers (2013-2018)
- 2.2 Global Copolymer Resin Revenue and Share by Manufacturers (2013-2018)
- 2.3 Global Copolymer Resin Average Price by Manufacturers (2013-2018)
- 2.4 Manufacturers Copolymer Resin Manufacturing Base Distribution, Sales Area and Product Type
- 2.5 Copolymer Resin Market Competitive Situation and Trends
  - 2.5.1 Copolymer Resin Market Concentration Rate
  - 2.5.2 Copolymer Resin Market Share of Top 3 and Top 5 Manufacturers
  - 2.5.3 Mergers & Acquisitions, Expansion

# 3 GLOBAL COPOLYMER RESIN CAPACITY, PRODUCTION, REVENUE (VALUE) BY REGION (2013-2018)

- 3.1 Global Copolymer Resin Capacity and Market Share by Region (2013-2018)
- 3.2 Global Copolymer Resin Production and Market Share by Region (2013-2018)
- 3.3 Global Copolymer Resin Revenue (Value) and Market Share by Region (2013-2018)
- 3.4 Global Copolymer Resin Capacity, Production, Revenue, Price and Gross Margin (2013-2018)
- 3.5 North America Copolymer Resin Capacity, Production, Revenue, Price and Gross Margin (2013-2018)
- 3.6 Europe Copolymer Resin Capacity, Production, Revenue, Price and Gross Margin (2013-2018)
- 3.7 China Copolymer Resin Capacity, Production, Revenue, Price and Gross Margin (2013-2018)
- 3.8 Japan Copolymer Resin Capacity, Production, Revenue, Price and Gross Margin (2013-2018)
- 3.9 Southeast Asia Copolymer Resin Capacity, Production, Revenue, Price and Gross Margin (2013-2018)
- 3.10 India Copolymer Resin Capacity, Production, Revenue, Price and Gross Margin (2013-2018)

# 4 GLOBAL COPOLYMER RESIN SUPPLY (PRODUCTION), CONSUMPTION, EXPORT, IMPORT BY REGION (2013-2018)

4.1 Global Copolymer Resin Consumption by Region (2013-2018)



- 4.2 North America Copolymer Resin Production, Consumption, Export, Import (2013-2018)
- 4.3 Europe Copolymer Resin Production, Consumption, Export, Import (2013-2018)
- 4.4 China Copolymer Resin Production, Consumption, Export, Import (2013-2018)
- 4.5 Japan Copolymer Resin Production, Consumption, Export, Import (2013-2018)
- 4.6 Southeast Asia Copolymer Resin Production, Consumption, Export, Import (2013-2018)
- 4.7 India Copolymer Resin Production, Consumption, Export, Import (2013-2018)
- 4.6 Southeast Asia Copolymer Resin Production, Consumption, Export, Import (2013-2018)
- 4.7 India Copolymer Resin Production, Consumption, Export, Import (2013-2018)
- 4.8 South America Copolymer Resin Production, Consumption, Export, Import (2013-2018)
- 4.9 Middle East and Africa Copolymer Resin Production, Consumption, Export, Import (2013-2018)

# 5 GLOBAL COPOLYMER RESIN PRODUCTION, REVENUE (VALUE), PRICE TREND BY TYPE

- 5.1 Global Copolymer Resin Production and Market Share by Type (2013-2018)
- 5.2 Global Copolymer Resin Revenue and Market Share by Type (2013-2018)
- 5.3 Global Copolymer Resin Price by Type (2013-2018)
- 5.4 Global Copolymer Resin Production Growth by Type (2013-2018)

#### 6 GLOBAL COPOLYMER RESIN MARKET ANALYSIS BY APPLICATION

- 6.1 Global Copolymer Resin Consumption and Market Share by Application (2013-2018)
- 6.2 Global Copolymer Resin Consumption Growth Rate by Application (2013-2018)
- 6.3 Market Drivers and Opportunities
  - 6.3.1 Potential Applications
  - 6.3.2 Emerging Markets/Countries

#### 7 GLOBAL COPOLYMER RESIN MANUFACTURERS PROFILES/ANALYSIS

- 7.1 ExxonMobil
- 7.1.1 Company Basic Information, Manufacturing Base, Sales Area and Its Competitors
  - 7.1.2 Copolymer Resin Product Category, Application and Specification



- 7.1.2.1 Product A
- 7.1.2.2 Product B
- 7.1.3 ExxonMobil Copolymer Resin Capacity, Production, Revenue, Price and Gross Margin (2013-2018)
  - 7.1.4 Main Business/Business Overview
- 7.2 Solenis
- 7.2.1 Company Basic Information, Manufacturing Base, Sales Area and Its Competitors
  - 7.2.2 Copolymer Resin Product Category, Application and Specification
    - 7.2.2.1 Product A
    - 7.2.2.2 Product B
- 7.2.3 Solenis Copolymer Resin Capacity, Production, Revenue, Price and Gross Margin (2013-2018)
  - 7.2.4 Main Business/Business Overview
- 7.3 Macro Polymer Pvt. Ltd
- 7.3.1 Company Basic Information, Manufacturing Base, Sales Area and Its Competitors
  - 7.3.2 Copolymer Resin Product Category, Application and Specification
    - 7.3.2.1 Product A
    - 7.3.2.2 Product B
- 7.3.3 Macro Polymer Pvt. Ltd Copolymer Resin Capacity, Production, Revenue, Price and Gross Margin (2013-2018)
  - 7.3.4 Main Business/Business Overview
- 7.4 Polychem
- 7.4.1 Company Basic Information, Manufacturing Base, Sales Area and Its Competitors
  - 7.4.2 Copolymer Resin Product Category, Application and Specification
    - 7.4.2.1 Product A
    - 7.4.2.2 Product B
- 7.4.3 Polychem Copolymer Resin Capacity, Production, Revenue, Price and Gross Margin (2013-2018)
  - 7.4.4 Main Business/Business Overview
- 7.5 DuPont
- 7.5.1 Company Basic Information, Manufacturing Base, Sales Area and Its Competitors
  - 7.5.2 Copolymer Resin Product Category, Application and Specification
    - 7.5.2.1 Product A
    - 7.5.2.2 Product B
- 7.5.3 DuPont Copolymer Resin Capacity, Production, Revenue, Price and Gross



Margin (2015-2018)

7.5.4 Main Business/Business Overview

#### **8 COPOLYMER RESIN MANUFACTURING COST ANALYSIS**

- 8.1 Copolymer Resin Key Raw Materials Analysis
  - 8.1.1 Key Raw Materials
  - 8.1.2 Price Trend of Key Raw Materials
  - 8.1.3 Key Suppliers of Raw Materials
  - 8.1.4 Market Concentration Rate of Raw Materials
- 8.2 Proportion of Manufacturing Cost Structure
  - 8.2.1 Raw Materials
  - 8.2.2 Labor Cost
  - 8.2.3 Manufacturing Expenses
- 8.3 Manufacturing Process Analysis of Copolymer Resin

### 9 INDUSTRIAL CHAIN, SOURCING STRATEGY AND DOWNSTREAM BUYERS

- 9.1 Copolymer Resin Industrial Chain Analysis
- 9.2 Upstream Raw Materials Sourcing
- 9.3 Raw Materials Sources of Copolymer Resin Major Manufacturers in 2017
- 9.4 Downstream Buyers

### 10 MARKETING STRATEGY ANALYSIS, DISTRIBUTORS/TRADERS

- 10.1 Marketing Channel
  - 10.1.1 Direct Marketing
  - 10.1.2 Indirect Marketing
  - 10.1.3 Marketing Channel Development Trend
- 10.2 Market Positioning
  - 10.2.1 Pricing Strategy
  - 10.2.2 Brand Strategy
  - 10.2.3 Target Client
- 10.3 Distributors/Traders List

#### 11 MARKET EFFECT FACTORS ANALYSIS

- 11.1 Technology Progress/Risk
  - 11.1.1 Substitutes Threat



- 11.1.2 Technology Progress in Related Industry
- 11.2 Consumer Needs/Customer Preference Change
- 11.3 Economic/Political Environmental Change

# 12 GLOBAL COPOLYMER RESIN MARKET FORECAST (2018-2025)

- 12.1 Global Copolymer Resin Capacity, Production, Revenue Forecast (2018-2025)
- 12.1.1 Global Copolymer Resin Capacity, Production and Growth Rate Forecast (2018-2025)
  - 12.1.2 Global Copolymer Resin Revenue and Growth Rate Forecast (2018-2025)
  - 12.1.3 Global Copolymer Resin Price and Trend Forecast (2018-2025)
- 12.2 Global Copolymer Resin Production, Consumption, Import and Export Forecast by Region (2018-2025)
- 12.2.1 North America Copolymer Resin Production, Revenue, Consumption, Export and Import Forecast (2018-2025)
- 12.2.2 Europe Copolymer Resin Production, Revenue, Consumption, Export and Import Forecast (2018-2025)
- 12.2.3 China Copolymer Resin Production, Revenue, Consumption, Export and Import Forecast (2018-2025)
- 12.2.4 Japan Copolymer Resin Production, Revenue, Consumption, Export and Import Forecast (2018-2025)
- 12.2.5 Southeast Asia Copolymer Resin Production, Revenue, Consumption, Export and Import Forecast (2018-2025)
- 12.2.6 India Copolymer Resin Production, Revenue, Consumption, Export and Import Forecast (2018-2025)
- 12.3 Global Copolymer Resin Production, Revenue and Price Forecast by Type (2018-2025)
  - 12.3.1 North America Copolymer Resin Consumption Forecast (2018-2025)
  - 12.3.2 Europe Copolymer Resin Consumption Forecast (2018-2025)
  - 12.3.3 China Copolymer Resin Consumption Forecast (2018-2025)
  - 12.3.4 Japan Copolymer Resin Consumption Forecast (2018-2025)
  - 12.3.5 Southeast Asia Copolymer Resin Consumption Forecast (2018-2025)
  - 12.3.6 India Copolymer Resin Consumption Forecast (2018-2025)
  - 12.3.7 South America Copolymer Resin Consumption Forecast (2018-2025)
  - 12.3.8 Middle East Copolymer Resin Consumption Forecast (2018-2025)
- 12.4 Global Copolymer Resin Production, Revenue and Price Forecast by Type (2018-2025)
- 12.5 Global Copolymer Resin Consumption Forecast by Application (2018-2025)



### 13 RESEARCH FINDINGS AND CONCLUSION

#### **14 APPENDIX**

- 14.1 Methodology/Research Approach
  - 14.1.1 Research Programs/Design
  - 14.1.2 Market Size Estimation
  - 14.1.3 Market Breakdown and Data Triangulation
- 14.2 Data Source
  - 14.2.1 Secondary Sources
  - 14.2.2 Primary Sources
- 14.3 Disclaimer

The report requires updating with new data and is sent in 2-3 business days after order is placed.



# **List Of Tables**

#### LIST OF TABLES AND FIGURES

Figure Picture of Copolymer Resin

Figure Global Copolymer Resin Production (K MT) and CAGR (%) Comparison by

Types (Product Category) (2013-2025)

Figure Global Copolymer Resin Production Market Share by Types (Product Category)

in 2017

Figure Product Picture of Styrene Butadiene

Table Major Manufacturers of Styrene Butadiene

Figure Product Picture of Styrene Isoprene

Table Major Manufacturers of Styrene Isoprene

Figure Product Picture of Styrene Ethylene

Table Major Manufacturers of Styrene Ethylene

Figure Product Picture of Others

Table Major Manufacturers of Others

Figure Global Copolymer Resin Consumption (K MT) by Applications (2013-2025)

Figure Global Copolymer Resin Consumption Market Share by Applications in 2017

Figure Electrical & Electronics Examples

Table Key Downstream Customer in Electrical & Electronics

Figure Automotive Examples

Table Key Downstream Customer in Automotive

Figure Construction Examples

Table Key Downstream Customer in Construction

Figure Adhesive & Sealants Examples

Table Key Downstream Customer in Adhesive & Sealants

Figure Medical Examples

Table Key Downstream Customer in Medical

Figure Others Examples

Table Key Downstream Customer in Others

Figure Global Copolymer Resin Market Size (Million USD), Comparison (K MT) and CAGR (%) by Regions (2013-2025)

Figure North America Copolymer Resin Revenue (Million USD) and Growth Rate (2013-2025)

Figure Europe Copolymer Resin Revenue (Million USD) and Growth Rate (2013-2025)

Figure China Copolymer Resin Revenue (Million USD) and Growth Rate (2013-2025)

Figure Japan Copolymer Resin Revenue (Million USD) and Growth Rate (2013-2025)

Figure Southeast Asia Copolymer Resin Revenue (Million USD) and Growth Rate



(2013-2025)

Figure India Copolymer Resin Revenue (Million USD) and Growth Rate (2013-2025)

Figure Global Copolymer Resin Revenue (Million USD) Status and Outlook (2013-2025)

Figure Global Copolymer Resin Capacity, Production (K MT) Status and Outlook (2013-2025)

Figure Global Copolymer Resin Major Players Product Capacity (K MT) (2013-2018)

Table Global Copolymer Resin Capacity (K MT) of Key Manufacturers (2013-2018)

Table Global Copolymer Resin Capacity Market Share of Key Manufacturers (2013-2018)

Figure Global Copolymer Resin Capacity (K MT) of Key Manufacturers in 2017

Figure Global Copolymer Resin Capacity (K MT) of Key Manufacturers in 2018

Figure Global Copolymer Resin Major Players Product Production (K MT) (2013-2018)

Table Global Copolymer Resin Production (K MT) of Key Manufacturers (2013-2018)

Table Global Copolymer Resin Production Share by Manufacturers (2013-2018)

Figure 2017 Copolymer Resin Production Share by Manufacturers

Figure 2017 Copolymer Resin Production Share by Manufacturers

Figure Global Copolymer Resin Major Players Product Revenue (Million USD) (2013-2018)

Table Global Copolymer Resin Revenue (Million USD) by Manufacturers (2013-2018)

Table Global Copolymer Resin Revenue Share by Manufacturers (2013-2018)

Table 2017 Global Copolymer Resin Revenue Share by Manufacturers

Table 2018 Global Copolymer Resin Revenue Share by Manufacturers

Table Global Market Copolymer Resin Average Price (USD/MT) of Key Manufacturers (2013-2018)

Figure Global Market Copolymer Resin Average Price (USD/MT) of Key Manufacturers in 2017

Table Manufacturers Copolymer Resin Manufacturing Base Distribution and Sales Area

Table Manufacturers Copolymer Resin Product Category

Figure Copolymer Resin Market Share of Top 3 Manufacturers

Figure Copolymer Resin Market Share of Top 5 Manufacturers

Table Global Copolymer Resin Capacity (K MT) by Region (2013-2018)

Figure Global Copolymer Resin Capacity Market Share by Region (2013-2018)

Figure Global Copolymer Resin Capacity Market Share by Region (2013-2018)

Figure 2017 Global Copolymer Resin Capacity Market Share by Region

Table Global Copolymer Resin Production by Region (2013-2018)

Figure Global Copolymer Resin Production (K MT) by Region (2013-2018)

Figure Global Copolymer Resin Production Market Share by Region (2013-2018)

Figure 2017 Global Copolymer Resin Production Market Share by Region

Table Global Copolymer Resin Revenue (Million USD) by Region (2013-2018)



Table Global Copolymer Resin Revenue Market Share by Region (2013-2018)

Figure Global Copolymer Resin Revenue Market Share by Region (2013-2018)

Table 2017 Global Copolymer Resin Revenue Market Share by Region

Figure Global Copolymer Resin Capacity, Production (K MT) and Growth Rate (2013-2018)

Table Global Copolymer Resin Capacity, Production (K MT), Revenue (Million USD), Price (USD/MT) and Gross Margin (2013-2018)

Table North America Copolymer Resin Capacity, Production (K MT), Revenue (Million USD), Price (USD/MT) and Gross Margin (2013-2018)

Table Europe Copolymer Resin Capacity, Production (K MT), Revenue (Million USD), Price (USD/MT) and Gross Margin (2013-2018)

Table China Copolymer Resin Capacity, Production (K MT), Revenue (Million USD), Price (USD/MT) and Gross Margin (2013-2018)

Table Japan Copolymer Resin Capacity, Production (K MT), Revenue (Million USD), Price (USD/MT) and Gross Margin (2013-2018)

Table Southeast Asia Copolymer Resin Capacity, Production (K MT), Revenue (Million USD), Price (USD/MT) and Gross Margin (2013-2018)

Table India Copolymer Resin Capacity, Production (K MT), Revenue (Million USD), Price (USD/MT) and Gross Margin (2013-2018)

Table Global Copolymer Resin Consumption (K MT) Market by Region (2013-2018)

Table Global Copolymer Resin Consumption Market Share by Region (2013-2018)

Figure Global Copolymer Resin Consumption Market Share by Region (2013-2018)

Figure 2017 Global Copolymer Resin Consumption (K MT) Market Share by Region

Table North America Copolymer Resin Production, Consumption, Import & Export (K MT) (2013-2018)

Table Europe Copolymer Resin Production, Consumption, Import & Export (K MT) (2013-2018)

Table China Copolymer Resin Production, Consumption, Import & Export (K MT) (2013-2018)

Table Japan Copolymer Resin Production, Consumption, Import & Export (K MT) (2013-2018)

Table Southeast Asia Copolymer Resin Production, Consumption, Import & Export (K MT) (2013-2018)

Table India Copolymer Resin Production, Consumption, Import & Export (K MT) (2013-2018)

Table Global Copolymer Resin Production (K MT) by Type (2013-2018)

Table Global Copolymer Resin Production Share by Type (2013-2018)

Figure Production Market Share of Copolymer Resin by Type (2013-2018)

Figure 2017 Production Market Share of Copolymer Resin by Type



Table Global Copolymer Resin Revenue (Million USD) by Type (2013-2018)

Table Global Copolymer Resin Revenue Share by Type (2013-2018)

Figure Production Revenue Share of Copolymer Resin by Type (2013-2018)

Figure 2017 Revenue Market Share of Copolymer Resin by Type

Table Global Copolymer Resin Price (USD/MT) by Type (2013-2018)

Figure Global Copolymer Resin Production Growth by Type (2013-2018)

Table Global Copolymer Resin Consumption (K MT) by Application (2013-2018)

Table Global Copolymer Resin Consumption Market Share by Application (2013-2018)

Figure Global Copolymer Resin Consumption Market Share by Applications (2013-2018)

Figure Global Copolymer Resin Consumption Market Share by Application in 2017

Table Global Copolymer Resin Consumption Growth Rate by Application (2013-2018)

Figure Global Copolymer Resin Consumption Growth Rate by Application (2013-2018)

Table ExxonMobil Basic Information, Manufacturing Base, Sales Area and Its Competitors

Table ExxonMobil Copolymer Resin Capacity, Production (K MT), Revenue (Million

USD), Price (ExxonMobil) and Gross Margin (2013-2018)

Figure ExxonMobil Copolymer Resin Production Growth Rate (2013-2018)

Figure ExxonMobil Copolymer Resin Production Market Share (2013-2018)

Figure ExxonMobil Copolymer Resin Revenue Market Share (2013-2018)

Table Solenis Basic Information, Manufacturing Base, Sales Area and Its Competitors

Table Solenis Copolymer Resin Capacity, Production (K MT), Revenue (Million USD),

Price (USD/MT) and Gross Margin (2013-2018)

Figure Solenis Copolymer Resin Production Growth Rate (2013-2018)

Figure Solenis Copolymer Resin Production Market Share (2013-2018)

Figure Solenis Copolymer Resin Revenue Market Share (2013-2018)

Table Macro Polymer Pvt. Ltd Basic Information, Manufacturing Base, Sales Area and Its Competitors

Table Macro Polymer Pvt. Ltd Copolymer Resin Capacity, Production (K MT), Revenue (Million USD), Price (USD/MT) and Gross Margin (2013-2018)

Figure Macro Polymer Pvt. Ltd Copolymer Resin Production Growth Rate (2013-2018)

Figure Macro Polymer Pvt. Ltd Copolymer Resin Production Market Share (2013-2018)

Figure Macro Polymer Pvt. Ltd Copolymer Resin Revenue Market Share (2013-2018)

Table Polychem Basic Information, Manufacturing Base, Sales Area and Its Competitors

Table Polychem Copolymer Resin Capacity, Production (K MT), Revenue (Million USD), Price (USD/MT) and Gross Margin (2013-2018)

Figure Polychem Copolymer Resin Production Growth Rate (2013-2018)

Figure Polychem Copolymer Resin Production Market Share (2013-2018)



Figure Polychem Copolymer Resin Revenue Market Share (2013-2018)

Table DuPont Basic Information, Manufacturing Base, Sales Area and Its Competitors

Table DuPont Copolymer Resin Capacity, Production (K MT), Revenue (Million USD),

Price (USD/MT) and Gross Margin (2013-2018)

Figure DuPont Copolymer Resin Production Growth Rate (2013-2018)

Figure DuPont Copolymer Resin Production Market Share (2013-2018)

Figure DuPont Copolymer Resin Revenue Market Share (2013-2018)

Table Production Base and Market Concentration Rate of Raw Material

Figure Price Trend of Key Raw Materials

Table Key Suppliers of Raw Materials

Figure Manufacturing Cost Structure of Copolymer Resin

Figure Manufacturing Process Analysis of Copolymer Resin

Figure Copolymer Resin Industrial Chain Analysis

Table Raw Materials Sources of Copolymer Resin Major Manufacturers in 2017

Table Major Buyers of Copolymer Resin

Table Distributors/Traders List

Figure Global Copolymer Resin Capacity, Production (K MT) and Growth Rate Forecast (2018-2025)

Figure Global Copolymer Resin Revenue (Million USD) and Growth Rate Forecast (2018-2025)

Figure Global Copolymer Resin Price (Million USD) and Trend Forecast (2018-2025)

Table Global Copolymer Resin Production (K MT) Forecast by Region (2018-2025)

Figure Global Copolymer Resin Production Market Share Forecast by Region (2018-2025)

Table Global Copolymer Resin Consumption (K MT) Forecast by Region (2018-2025)

Figure Global Copolymer Resin Consumption Market Share Forecast by Region (2018-2025)

Figure North America Copolymer Resin Production (K MT) and Growth Rate Forecast (2018-2025)

Figure North America Copolymer Resin Revenue (Million USD) and Growth Rate Forecast (2018-2025)

Table North America Copolymer Resin Production, Consumption, Export and Import (K MT) Forecast (2018-2025)

Figure Europe Copolymer Resin Production (K MT) and Growth Rate Forecast (2018-2025)

Figure Europe Copolymer Resin Revenue (Million USD) and Growth Rate Forecast (2018-2025)

Table Europe Copolymer Resin Production, Consumption, Export and Import (K MT) Forecast (2018-2025)



Figure China Copolymer Resin Production (K MT) and Growth Rate Forecast (2018-2025)

Figure China Copolymer Resin Revenue (Million USD) and Growth Rate Forecast (2018-2025)

Table China Copolymer Resin Production, Consumption, Export and Import (K MT) Forecast (2018-2025)

Figure Japan Copolymer Resin Production (K MT) and Growth Rate Forecast (2018-2025)

Figure Japan Copolymer Resin Revenue (Million USD) and Growth Rate Forecast (2018-2025)

Table Japan Copolymer Resin Production, Consumption, Export and Import (K MT) Forecast (2018-2025)

Table Global Copolymer Resin Production (K MT) Forecast by Type (2018-2025)

Figure Global Copolymer Resin Production (K MT) Forecast by Type (2018-2025)

Table Global Copolymer Resin Revenue (Million USD) Forecast by Type (2018-2025)

Figure Global Copolymer Resin Revenue Market Share Forecast by Type (2018-2025)

Table Global Copolymer Resin Price Forecast by Type (2018-2025)

Table Global Copolymer Resin Consumption (K MT) Forecast by Application (2018-2025)

Figure Global Copolymer Resin Consumption (K MT) Forecast by Application (2018-2025)

Table Research Programs/Design for This Report

Figure Bottom-up and Top-down Approaches for This Report

Figure Data Triangulation

Table Key Data Information from Secondary Sources

Table Key Data Information from Primary Source



#### I would like to order

Product name: Global Copolymer Resin Market Research Report 2018

Product link: <a href="https://marketpublishers.com/r/GDA1113952AEN.html">https://marketpublishers.com/r/GDA1113952AEN.html</a>

Price: US\$ 2,900.00 (Single User License / Electronic Delivery)

If you want to order Corporate License or Hard Copy, please, contact our Customer

Service:

info@marketpublishers.com

# **Payment**

To pay by Credit Card (Visa, MasterCard, American Express, PayPal), please, click button on product page <a href="https://marketpublishers.com/r/GDA1113952AEN.html">https://marketpublishers.com/r/GDA1113952AEN.html</a>

To pay by Wire Transfer, please, fill in your contact details in the form below:

First name:	
Last name:	
Email:	
Company:	
Address:	
City:	
Zip code:	
Country:	
Tel:	
Fax:	
Your message:	
	**All fields are required
	Custumer signature

Please, note that by ordering from marketpublishers.com you are agreeing to our Terms & Conditions at <a href="https://marketpublishers.com/docs/terms.html">https://marketpublishers.com/docs/terms.html</a>

To place an order via fax simply print this form, fill in the information below and fax the completed form to +44 20 7900 3970