

Global Coaxial Connector Market Professional Survey Report 2018

https://marketpublishers.com/r/G366D356D7DEN.html

Date: June 2018

Pages: 120

Price: US\$ 3,500.00 (Single User License)

ID: G366D356D7DEN

Abstracts

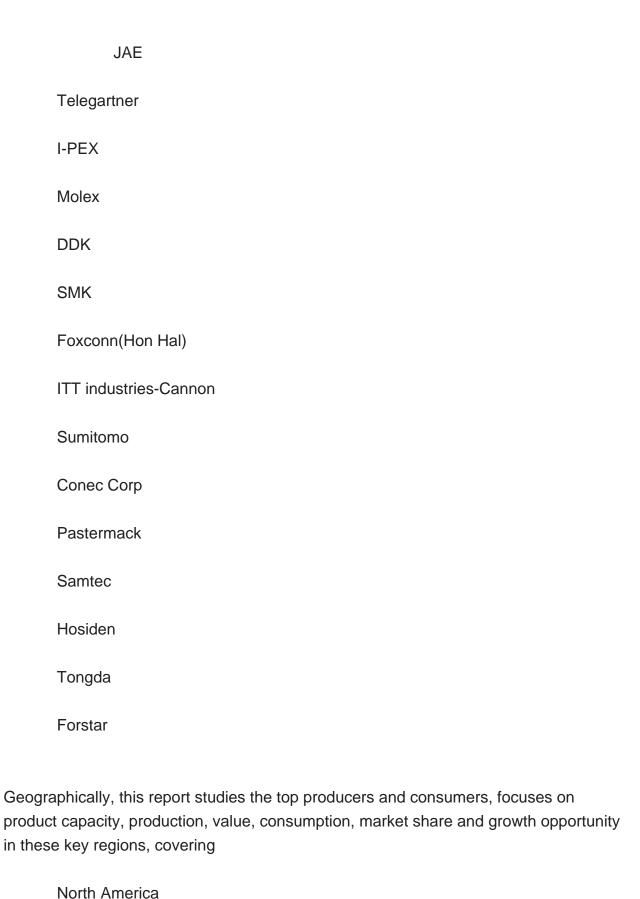
This report studies the global Coaxial Connector market status and forecast, categorizes the global Coaxial Connector market size (value & volume) by manufacturers, type, application, and region. This report focuses on the top manufacturers in North America, Europe, Japan, China, India, Southeast Asia and other regions (Central & South America, and Middle East & Africa).

The global Coaxial Connector market is valued at xx million US\$ in 2017 and is expected to reach xx million US\$ by the end of 2025, growing at a CAGR of xx.x % between 2018 and 2025.

The major manufacturers covered in this report

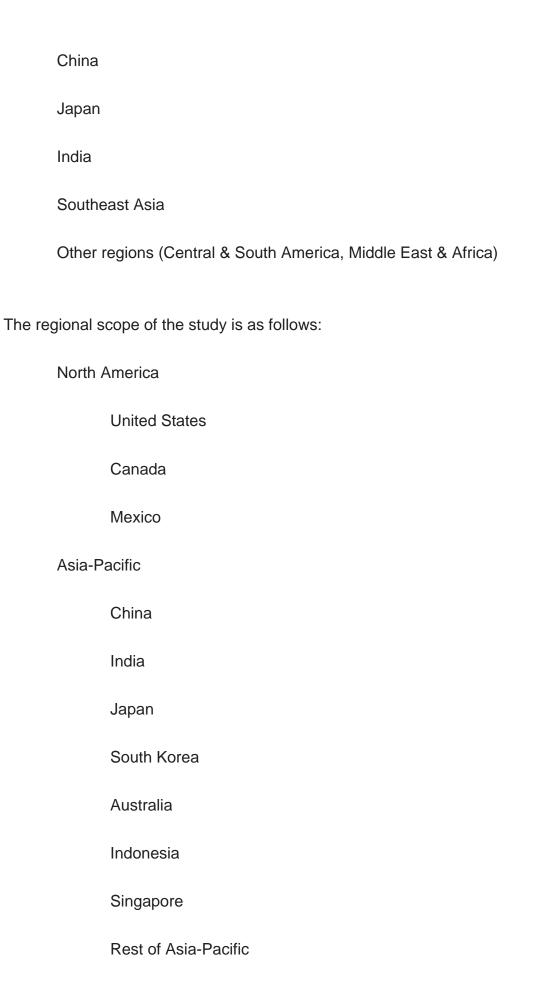
Rosenberger
Tyco Electronics
Huber+Suhner
Amphenol
Radiall
Hirose
Commscope



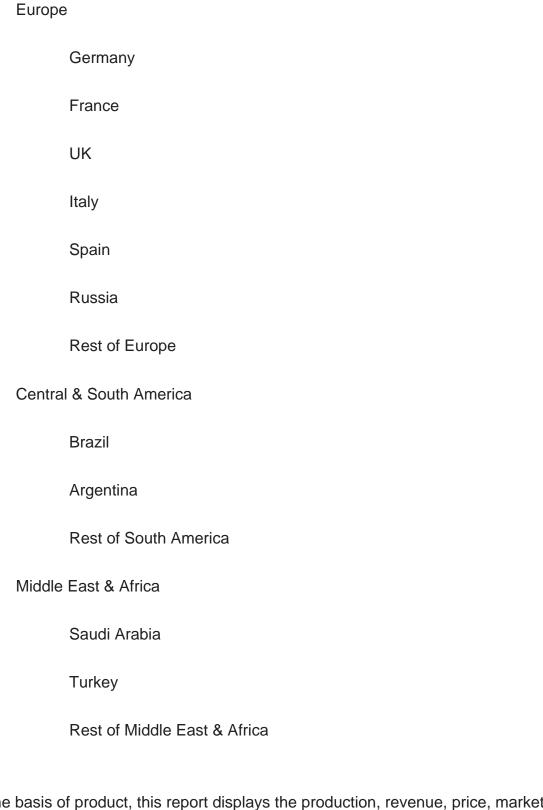


Europe









On the basis of product, this report displays the production, revenue, price, market share and growth rate of each type, primarily split into

Standard Type

Miniature Type



Micro-miniature Type

	Minitype	
Ву А	Application, the market can be split into	
	Wireless Communication	
	Computer	
	Television	
	Aerospace	
	Electronic Equipment	
	Medical Equipment	
The study objectives of this report are:		
	To analyze and study the global Coaxial Connector capacity, production, value, consumption, status (2013-2017) and forecast (2018-2025);	
	Focuses on the key Coaxial Connector manufacturers, to study the capacity, production, value, market share and development plans in future.	
	Focuses on the global key manufacturers, to define, describe and analyze the market competition landscape, SWOT analysis.	
	To define, describe and forecast the market by type, application and region.	

To analyze the global and key regions market potential and advantage,

To identify significant trends and factors driving or inhibiting the market growth.

opportunity and challenge, restraints and risks.



To analyze the opportunities in the market for stakeholders by identifying the high growth segments.

To strategically analyze each submarket with respect to individual growth trend and their contribution to the market.

To analyze competitive developments such as expansions, agreements, new product launches, and acquisitions in the market.

To strategically profile the key players and comprehensively analyze their growth strategies.

In this study, the years considered to estimate the market size of Coaxial Connector are as follows:

History Year: 2013-2017

Base Year: 2017

Estimated Year: 2018

Forecast Year 2018 to 2025

For the data information by region, company, type and application, 2017 is considered as the base year. Whenever data information was unavailable for the base year, the prior year has been considered.

Key Stakeholders
Coaxial Connector Manufacturers
Coaxial Connector Distributors/Traders/Wholesalers
Coaxial Connector Subcomponent Manufacturers
Industry Association
Downstream Vendors
Available Customizations

With the given market data, QYResearch offers customizations according to the company's specific needs. The following customization options are available for the



report:

Regional and country-level analysis of the Coaxial Connector market, by end-use. Detailed analysis and profiles of additional market players.



Contents

Global Coaxial Connector Market Professional Survey Report 2018

1 INDUSTRY OVERVIEW OF COAXIAL CONNECTOR

- 1.1 Definition and Specifications of Coaxial Connector
 - 1.1.1 Definition of Coaxial Connector
 - 1.1.2 Specifications of Coaxial Connector
- 1.2 Classification of Coaxial Connector
 - 1.2.1 Standard Type
 - 1.2.2 Miniature Type
 - 1.2.3 Micro-miniature Type
 - 1.2.4 Minitype
- 1.3 Applications of Coaxial Connector
 - 1.3.1 Wireless Communication
 - 1.3.2 Computer
 - 1.3.3 Television
 - 1.3.4 Aerospace
 - 1.3.5 Electronic Equipment
 - 1.3.6 Medical Equipment
- 1.4 Market Segment by Regions
 - 1.4.1 North America
 - 1.4.2 Europe
 - 1.4.3 China
 - 1.4.4 Japan
 - 1.4.5 Southeast Asia
 - 1.4.6 India

2 MANUFACTURING COST STRUCTURE ANALYSIS OF COAXIAL CONNECTOR

- 2.1 Raw Material and Suppliers
- 2.2 Manufacturing Cost Structure Analysis of Coaxial Connector
- 2.3 Manufacturing Process Analysis of Coaxial Connector
- 2.4 Industry Chain Structure of Coaxial Connector

3 TECHNICAL DATA AND MANUFACTURING PLANTS ANALYSIS OF COAXIAL CONNECTOR



- 3.1 Capacity and Commercial Production Date of Global Coaxial Connector Major Manufacturers in 2017
- 3.2 Manufacturing Plants Distribution of Global Coaxial Connector Major Manufacturers in 2017
- 3.3 R&D Status and Technology Source of Global Coaxial Connector Major Manufacturers in 2017
- 3.4 Raw Materials Sources Analysis of Global Coaxial Connector Major Manufacturers in 2017

4 GLOBAL COAXIAL CONNECTOR OVERALL MARKET OVERVIEW

- 4.1 2013-2018E Overall Market Analysis
- 4.2 Capacity Analysis
 - 4.2.1 2013-2018E Global Coaxial Connector Capacity and Growth Rate Analysis
- 4.2.2 2017 Coaxial Connector Capacity Analysis (Company Segment)
- 4.3 Sales Analysis
 - 4.3.1 2013-2018E Global Coaxial Connector Sales and Growth Rate Analysis
 - 4.3.2 2017 Coaxial Connector Sales Analysis (Company Segment)
- 4.4 Sales Price Analysis
 - 4.4.1 2013-2018E Global Coaxial Connector Sales Price
 - 4.4.2 2017 Coaxial Connector Sales Price Analysis (Company Segment)

5 COAXIAL CONNECTOR REGIONAL MARKET ANALYSIS

- 5.1 North America Coaxial Connector Market Analysis
 - 5.1.1 North America Coaxial Connector Market Overview
- 5.1.2 North America 2013-2018E Coaxial Connector Local Supply, Import, Export, Local Consumption Analysis
 - 5.1.3 North America 2013-2018E Coaxial Connector Sales Price Analysis
 - 5.1.4 North America 2017 Coaxial Connector Market Share Analysis
- 5.2 Europe Coaxial Connector Market Analysis
 - 5.2.1 Europe Coaxial Connector Market Overview
- 5.2.2 Europe 2013-2018E Coaxial Connector Local Supply, Import, Export, Local Consumption Analysis
- 5.2.3 Europe 2013-2018E Coaxial Connector Sales Price Analysis
- 5.2.4 Europe 2017 Coaxial Connector Market Share Analysis
- 5.3 China Coaxial Connector Market Analysis
 - 5.3.1 China Coaxial Connector Market Overview
- 5.3.2 China 2013-2018E Coaxial Connector Local Supply, Import, Export, Local



Consumption Analysis

- 5.3.3 China 2013-2018E Coaxial Connector Sales Price Analysis
- 5.3.4 China 2017 Coaxial Connector Market Share Analysis
- 5.4 Japan Coaxial Connector Market Analysis
 - 5.4.1 Japan Coaxial Connector Market Overview
- 5.4.2 Japan 2013-2018E Coaxial Connector Local Supply, Import, Export, Local Consumption Analysis
 - 5.4.3 Japan 2013-2018E Coaxial Connector Sales Price Analysis
 - 5.4.4 Japan 2017 Coaxial Connector Market Share Analysis
- 5.5 Southeast Asia Coaxial Connector Market Analysis
- 5.5.1 Southeast Asia Coaxial Connector Market Overview
- 5.5.2 Southeast Asia 2013-2018E Coaxial Connector Local Supply, Import, Export, Local Consumption Analysis
 - 5.5.3 Southeast Asia 2013-2018E Coaxial Connector Sales Price Analysis
- 5.5.4 Southeast Asia 2017 Coaxial Connector Market Share Analysis
- 5.6 India Coaxial Connector Market Analysis
 - 5.6.1 India Coaxial Connector Market Overview
- 5.6.2 India 2013-2018E Coaxial Connector Local Supply, Import, Export, Local Consumption Analysis
 - 5.6.3 India 2013-2018E Coaxial Connector Sales Price Analysis
 - 5.6.4 India 2017 Coaxial Connector Market Share Analysis

6 GLOBAL 2013-2018E COAXIAL CONNECTOR SEGMENT MARKET ANALYSIS (BY TYPE)

- 6.1 Global 2013-2018E Coaxial Connector Sales by Type
- 6.2 Different Types of Coaxial Connector Product Interview Price Analysis
- 6.3 Different Types of Coaxial Connector Product Driving Factors Analysis
- 6.3.1 Standard Type of Coaxial Connector Growth Driving Factor Analysis
- 6.3.2 Miniature Type of Coaxial Connector Growth Driving Factor Analysis
- 6.3.3 Micro-miniature Type of Coaxial Connector Growth Driving Factor Analysis
- 6.3.4 Minitype of Coaxial Connector Growth Driving Factor Analysis

7 GLOBAL 2013-2018E COAXIAL CONNECTOR SEGMENT MARKET ANALYSIS (BY APPLICATION)

- 7.1 Global 2013-2018E Coaxial Connector Consumption by Application
- 7.2 Different Application of Coaxial Connector Product Interview Price Analysis
- 7.3 Different Application of Coaxial Connector Product Driving Factors Analysis



- 7.3.1 Wireless Communication of Coaxial Connector Growth Driving Factor Analysis
- 7.3.2 Computer of Coaxial Connector Growth Driving Factor Analysis
- 7.3.3 Television of Coaxial Connector Growth Driving Factor Analysis
- 7.3.4 Aerospace of Coaxial Connector Growth Driving Factor Analysis
- 7.3.5 Electronic Equipment of Coaxial Connector Growth Driving Factor Analysis
- 7.3.6 Medical Equipment of Coaxial Connector Growth Driving Factor Analysis

8 MAJOR MANUFACTURERS ANALYSIS OF COAXIAL CONNECTOR

- 8.1 Rosenberger
 - 8.1.1 Company Profile
 - 8.1.2 Product Picture and Specifications
 - 8.1.2.1 Product A
 - 8.1.2.2 Product B
- 8.1.3 Rosenberger 2017 Coaxial Connector Sales, Ex-factory Price, Revenue, Gross Margin Analysis
- 8.1.4 Rosenberger 2017 Coaxial Connector Business Region Distribution Analysis
- 8.2 Tyco Electronics
 - 8.2.1 Company Profile
 - 8.2.2 Product Picture and Specifications
 - 8.2.2.1 Product A
 - 8.2.2.2 Product B
- 8.2.3 Tyco Electronics 2017 Coaxial Connector Sales, Ex-factory Price, Revenue, Gross Margin Analysis
- 8.2.4 Tyco Electronics 2017 Coaxial Connector Business Region Distribution Analysis
- 8.3 Huber+Suhner
 - 8.3.1 Company Profile
 - 8.3.2 Product Picture and Specifications
 - 8.3.2.1 Product A
 - 8.3.2.2 Product B
- 8.3.3 Huber+Suhner 2017 Coaxial Connector Sales, Ex-factory Price, Revenue, Gross Margin Analysis
- 8.3.4 Huber+Suhner 2017 Coaxial Connector Business Region Distribution Analysis
- 8.4 Amphenol
 - 8.4.1 Company Profile
 - 8.4.2 Product Picture and Specifications
 - 8.4.2.1 Product A
 - 8.4.2.2 Product B
 - 8.4.3 Amphenol 2017 Coaxial Connector Sales, Ex-factory Price, Revenue, Gross



Margin Analysis

- 8.4.4 Amphenol 2017 Coaxial Connector Business Region Distribution Analysis
- 8.5 Radiall
 - 8.5.1 Company Profile
 - 8.5.2 Product Picture and Specifications
 - 8.5.2.1 Product A
 - 8.5.2.2 Product B
- 8.5.3 Radiall 2017 Coaxial Connector Sales, Ex-factory Price, Revenue, Gross Margin Analysis
- 8.5.4 Radiall 2017 Coaxial Connector Business Region Distribution Analysis
- 8.6 Hirose
 - 8.6.1 Company Profile
 - 8.6.2 Product Picture and Specifications
 - 8.6.2.1 Product A
 - 8.6.2.2 Product B
- 8.6.3 Hirose 2017 Coaxial Connector Sales, Ex-factory Price, Revenue, Gross Margin Analysis
- 8.6.4 Hirose 2017 Coaxial Connector Business Region Distribution Analysis
- 8.7 Commscope
 - 8.7.1 Company Profile
 - 8.7.2 Product Picture and Specifications
 - 8.7.2.1 Product A
 - 8.7.2.2 Product B
- 8.7.3 Commscope 2017 Coaxial Connector Sales, Ex-factory Price, Revenue, Gross Margin Analysis
- 8.7.4 Commscope 2017 Coaxial Connector Business Region Distribution Analysis 8.8 JAE
 - 8.8.1 Company Profile
 - 8.8.2 Product Picture and Specifications
 - 8.8.2.1 Product A
 - 8.8.2.2 Product B
- 8.8.3 JAE 2017 Coaxial Connector Sales, Ex-factory Price, Revenue, Gross Margin Analysis
 - 8.8.4 JAE 2017 Coaxial Connector Business Region Distribution Analysis
- 8.9 Telegartner
 - 8.9.1 Company Profile
 - 8.9.2 Product Picture and Specifications
 - 8.9.2.1 Product A
 - 8.9.2.2 Product B



- 8.9.3 Telegartner 2017 Coaxial Connector Sales, Ex-factory Price, Revenue, Gross Margin Analysis
- 8.9.4 Telegartner 2017 Coaxial Connector Business Region Distribution Analysis
- 8.10 I-PEX
 - 8.10.1 Company Profile
 - 8.10.2 Product Picture and Specifications
 - 8.10.2.1 Product A
 - 8.10.2.2 Product B
- 8.10.3 I-PEX 2017 Coaxial Connector Sales, Ex-factory Price, Revenue, Gross Margin Analysis
- 8.10.4 I-PEX 2017 Coaxial Connector Business Region Distribution Analysis
- 8.11 Molex
- 8.12 DDK
- 8.13 SMK
- 8.14 Foxconn(Hon Hal)
- 8.15 ITT industries-Cannon
- 8.16 Sumitomo
- 8.17 Conec Corp
- 8.18 Pastermack
- 8.19 Samtec
- 8.20 Hosiden
- 8.21 Tongda
- 8.22 Forstar

9 DEVELOPMENT TREND OF ANALYSIS OF COAXIAL CONNECTOR MARKET

- 9.1 Global Coaxial Connector Market Trend Analysis
- 9.1.1 Global 2018-2025 Coaxial Connector Market Size (Volume and Value) Forecast
- 9.1.2 Global 2018-2025 Coaxial Connector Sales Price Forecast
- 9.2 Coaxial Connector Regional Market Trend
 - 9.2.1 North America 2018-2025 Coaxial Connector Consumption Forecast
 - 9.2.2 Europe 2018-2025 Coaxial Connector Consumption Forecast
 - 9.2.3 China 2018-2025 Coaxial Connector Consumption Forecast
 - 9.2.4 Japan 2018-2025 Coaxial Connector Consumption Forecast
 - 9.2.5 Southeast Asia 2018-2025 Coaxial Connector Consumption Forecast
 - 9.2.6 India 2018-2025 Coaxial Connector Consumption Forecast
- 9.3 Coaxial Connector Market Trend (Product Type)
- 9.4 Coaxial Connector Market Trend (Application)



10 COAXIAL CONNECTOR MARKETING TYPE ANALYSIS

- 10.1 Coaxial Connector Regional Marketing Type Analysis
- 10.2 Coaxial Connector International Trade Type Analysis
- 10.3 Traders or Distributors with Contact Information of Coaxial Connector by Region
- 10.4 Coaxial Connector Supply Chain Analysis

11 CONSUMERS ANALYSIS OF COAXIAL CONNECTOR

- 11.1 Consumer 1 Analysis
- 11.2 Consumer 2 Analysis
- 11.3 Consumer 3 Analysis
- 11.4 Consumer 4 Analysis

12 CONCLUSION OF THE GLOBAL COAXIAL CONNECTOR MARKET PROFESSIONAL SURVEY REPORT 2017

Methodology Analyst Introduction Data Source

The report requires updating with new data and is sent in 2-3 business days after order is placed.



List Of Tables

LIST OF TABLES AND FIGURES

Figure Picture of Coaxial Connector

Table Product Specifications of Coaxial Connector

Table Classification of Coaxial Connector

Figure Global Production Market Share of Coaxial Connector by Type in 2017

Figure Standard Type Picture

Table Major Manufacturers of Standard Type

Figure Miniature Type Picture

Table Major Manufacturers of Miniature Type

Figure Micro-miniature Type Picture

Table Major Manufacturers of Micro-miniature Type

Figure Minitype Picture

Table Major Manufacturers of Minitype

Table Applications of Coaxial Connector

Figure Global Consumption Volume Market Share of Coaxial Connector by Application in 2017

Figure Wireless Communication Examples

Table Major Consumers in Wireless Communication

Figure Computer Examples

Table Major Consumers in Computer

Figure Television Examples

Table Major Consumers in Television

Figure Aerospace Examples

Table Major Consumers in Aerospace

Figure Electronic Equipment Examples

Table Major Consumers in Electronic Equipment

Figure Medical Equipment Examples

Table Major Consumers in Medical Equipment

Figure Market Share of Coaxial Connector by Regions

Figure North America Coaxial Connector Market Size (Million USD) (2013-2025)

Figure Europe Coaxial Connector Market Size (Million USD) (2013-2025)

Figure China Coaxial Connector Market Size (Million USD) (2013-2025)

Figure Japan Coaxial Connector Market Size (Million USD) (2013-2025)

Figure Southeast Asia Coaxial Connector Market Size (Million USD) (2013-2025)

Figure India Coaxial Connector Market Size (Million USD) (2013-2025)

Table Coaxial Connector Raw Material and Suppliers



Table Manufacturing Cost Structure Analysis of Coaxial Connector in 2017

Figure Manufacturing Process Analysis of Coaxial Connector

Figure Industry Chain Structure of Coaxial Connector

Table Capacity and Commercial Production Date of Global Coaxial Connector Major Manufacturers in 2017

Table Manufacturing Plants Distribution of Global Coaxial Connector Major Manufacturers in 2017

Table R&D Status and Technology Source of Global Coaxial Connector Major Manufacturers in 2017

Table Raw Materials Sources Analysis of Global Coaxial Connector Major Manufacturers in 2017

Table Global Capacity, Sales, Price, Cost, Sales Revenue (M USD) and Gross Margin of Coaxial Connector 2013-2018E

Figure Global 2013-2018E Coaxial Connector Market Size (Volume) and Growth Rate

Figure Global 2013-2018E Coaxial Connector Market Size (Value) and Growth Rate

Table 2013-2018E Global Coaxial Connector Capacity and Growth Rate

Table 2017 Global Coaxial Connector Capacity (K Units) List (Company Segment)

Table 2013-2018E Global Coaxial Connector Sales (K Units) and Growth Rate

Table 2017 Global Coaxial Connector Sales (K Units) List (Company Segment)

Table 2013-2018E Global Coaxial Connector Sales Price (USD/Unit)

Table 2017 Global Coaxial Connector Sales Price (USD/Unit) List (Company Segment)

Figure North America Capacity Overview

Table North America Supply, Import, Export and Consumption (K Units) of Coaxial Connector 2013-2018E

Figure North America 2013-2018E Coaxial Connector Sales Price (USD/Unit)

Figure North America 2017 Coaxial Connector Sales Market Share

Figure Europe Capacity Overview

Table Europe Supply, Import, Export and Consumption (K Units) of Coaxial Connector 2013-2018E

Figure Europe 2013-2018E Coaxial Connector Sales Price (USD/Unit)

Figure Europe 2017 Coaxial Connector Sales Market Share

Figure China Capacity Overview

Table China Supply, Import, Export and Consumption (K Units) of Coaxial Connector 2013-2018E

Figure China 2013-2018E Coaxial Connector Sales Price (USD/Unit)

Figure China 2017 Coaxial Connector Sales Market Share

Figure Japan Capacity Overview

Table Japan Supply, Import, Export and Consumption (K Units) of Coaxial Connector 2013-2018E



Figure Japan 2013-2018E Coaxial Connector Sales Price (USD/Unit)

Figure Japan 2017 Coaxial Connector Sales Market Share

Figure Southeast Asia Capacity Overview

Table Southeast Asia Supply, Import, Export and Consumption (K Units) of Coaxial Connector 2013-2018E

Figure Southeast Asia 2013-2018E Coaxial Connector Sales Price (USD/Unit)

Figure Southeast Asia 2017 Coaxial Connector Sales Market Share

Figure India Capacity Overview

Table India Supply, Import, Export and Consumption (K Units) of Coaxial Connector 2013-2018E

Figure India 2013-2018E Coaxial Connector Sales Price (USD/Unit)

Figure India 2017 Coaxial Connector Sales Market Share

Table Global 2013-2018E Coaxial Connector Sales (K Units) by Type

Table Different Types Coaxial Connector Product Interview Price

Table Global 2013-2018E Coaxial Connector Sales (K Units) by Application

Table Different Application Coaxial Connector Product Interview Price

Table Rosenberger Information List

Table Product A Overview

Table Product B Overview

Table 2017 Rosenberger Coaxial Connector Revenue (Million USD), Sales (K Units), Exfactory Price (USD/Unit)

Figure 2017 Rosenberger Coaxial Connector Business Region Distribution

Table Tyco Electronics Information List

Table Product A Overview

Table Product B Overview

Table 2017 Tyco Electronics Coaxial Connector Revenue (Million USD), Sales (K

Units), Ex-factory Price (USD/Unit)

Figure 2017 Tyco Electronics Coaxial Connector Business Region Distribution

Table Huber+Suhner Information List

Table Product A Overview

Table Product B Overview

Table 2015 Huber+Suhner Coaxial Connector Revenue (Million USD), Sales (K Units),

Ex-factory Price (USD/Unit)

Figure 2017 Huber+Suhner Coaxial Connector Business Region Distribution

Table Amphenol Information List

Table Product A Overview

Table Product B Overview

Table 2017 Amphenol Coaxial Connector Revenue (Million USD), Sales (K Units), Exfactory Price (USD/Unit)



Figure 2017 Amphenol Coaxial Connector Business Region Distribution

Table Radiall Information List

Table Product A Overview

Table Product B Overview

Table 2017 Radiall Coaxial Connector Revenue (Million USD), Sales (K Units), Ex-

factory Price (USD/Unit)

Figure 2017 Radiall Coaxial Connector Business Region Distribution

Table Hirose Information List

Table Product A Overview

Table Product B Overview

Table 2017 Hirose Coaxial Connector Revenue (Million USD), Sales (K Units), Ex-

factory Price (USD/Unit)

Figure 2017 Hirose Coaxial Connector Business Region Distribution

Table Commscope Information List

Table Product A Overview

Table Product B Overview

Table 2017 Commscope Coaxial Connector Revenue (Million USD), Sales (K Units), Ex-

factory Price (USD/Unit)

Figure 2017 Commscope Coaxial Connector Business Region Distribution

Table JAE Information List

Table Product A Overview

Table Product B Overview

Table 2017 JAE Coaxial Connector Revenue (Million USD), Sales (K Units), Ex-factory

Price (USD/Unit)

Figure 2017 JAE Coaxial Connector Business Region Distribution

Table Telegartner Information List

Table Product A Overview

Table Product B Overview

Table 2017 Telegartner Coaxial Connector Revenue (Million USD), Sales (K Units), Ex-

factory Price (USD/Unit)

Figure 2017 Telegartner Coaxial Connector Business Region Distribution

Table I-PEX Information List

Table Product A Overview

Table Product B Overview

Table 2017 I-PEX Coaxial Connector Revenue (Million USD), Sales (K Units), Ex-

factory Price (USD/Unit)

Figure 2017 I-PEX Coaxial Connector Business Region Distribution

Table Molex Information List

Table DDK Information List



Table SMK Information List

Table Foxconn(Hon Hal) Information List

Table ITT industries-Cannon Information List

Table Sumitomo Information List

Table Conec Corp Information List

Table Pastermack Information List

Table Samtec Information List

Table Hosiden Information List

Table Tongda Information List

Table Forstar Information List

Figure Global 2018-2025 Coaxial Connector Market Size (K Units) and Growth Rate Forecast

Figure Global 2018-2025 Coaxial Connector Market Size (Million USD) and Growth Rate Forecast

Figure Global 2018-2025 Coaxial Connector Sales Price (USD/Unit) Forecast Figure North America 2018-2025 Coaxial Connector Consumption Volume (K Units) and Growth Rate Forecast

Figure China 2018-2025 Coaxial Connector Consumption Volume (K Units) and Growth Rate Forecast

Figure Europe 2018-2025 Coaxial Connector Consumption Volume (K Units) and Growth Rate Forecast

Figure Southeast Asia 2018-2025 Coaxial Connector Consumption Volume (K Units) and Growth Rate Forecast

Figure Japan 2018-2025 Coaxial Connector Consumption Volume (K Units) and Growth Rate Forecast

Figure India 2018-2025 Coaxial Connector Consumption Volume (K Units) and Growth Rate Forecast

Table Global Sales Volume (K Units) of Coaxial Connector by Type 2018-2025
Table Global Consumption Volume (K Units) of Coaxial Connector by Application 2018-2025

Table Traders or Distributors with Contact Information of Coaxial Connector by Region



I would like to order

Product name: Global Coaxial Connector Market Professional Survey Report 2018

Product link: https://marketpublishers.com/r/G366D356D7DEN.html

Price: US\$ 3,500.00 (Single User License / Electronic Delivery)

If you want to order Corporate License or Hard Copy, please, contact our Customer

Service:

info@marketpublishers.com

Payment

To pay by Credit Card (Visa, MasterCard, American Express, PayPal), please, click button on product page https://marketpublishers.com/r/G366D356D7DEN.html

To pay by Wire Transfer, please, fill in your contact details in the form below:

First name:	
Last name:	
Email:	
Company:	
Address:	
City:	
Zip code:	
Country:	
Tel:	
Fax:	
Your message:	
	**All fields are required
	Custumer signature

Please, note that by ordering from marketpublishers.com you are agreeing to our Terms & Conditions at https://marketpublishers.com/docs/terms.html

To place an order via fax simply print this form, fill in the information below and fax the completed form to +44 20 7900 3970