

Global CO2 Laser Market Research Report 2017

https://marketpublishers.com/r/GBD74B872FAEN.html

Date: October 2017

Pages: 111


Price: US\$ 2,900.00 (Single User License)

ID: GBD74B872FAEN

Abstracts

In this report, the global CO2 Laser market is valued at USD XX million in 2016 and is expected to reach USD XX million by the end of 2022, growing at a CAGR of XX% between 2016 and 2022.

Geographically, this report is segmented into several key Regions, with production, consumption, revenue (million USD), market share and growth rate of CO2 Laser in these regions, from 2012 to 2022 (forecast), covering

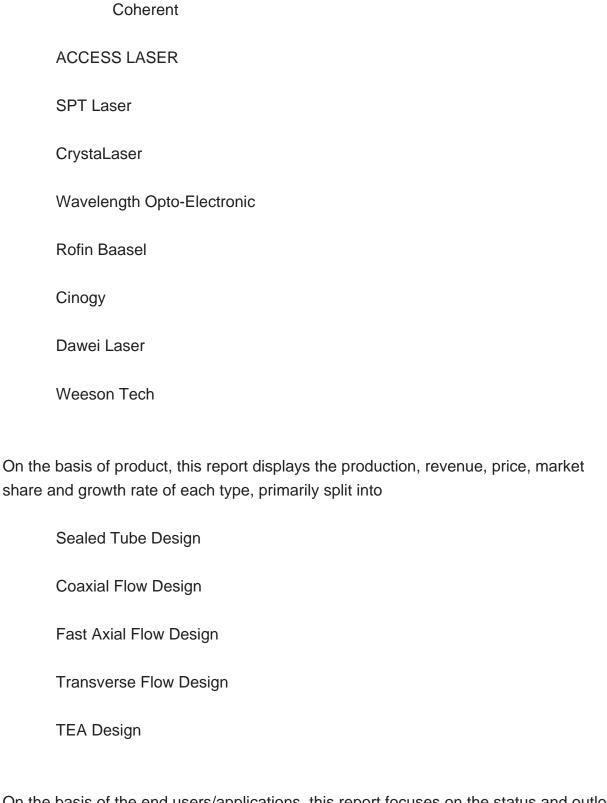


Global CO2 Laser market competition by top manufacturers, with production, price, revenue (value) and market share for each manufacturer; the top players including

Lumenis

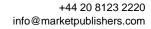
Soliton GmbH





On the basis of the end users/applications, this report focuses on the status and outlook for major applications/end users, consumption (sales), market share and growth rate for each application, including

Welding and Cutting





Medical			
Energy			
Other			

If you have any special requirements, please let us know and we will offer you the report as you want.



Contents

Global CO2 Laser Market Research Report 2017

1 CO2 LASER MARKET OVERVIEW

- 1.1 Product Overview and Scope of CO2 Laser
- 1.2 CO2 Laser Segment by Type (Product Category)
- 1.2.1 Global CO2 Laser Production and CAGR (%) Comparison by Type (Product Category)(2012-2022)
 - 1.2.2 Global CO2 Laser Production Market Share by Type (Product Category) in 2016
 - 1.2.3 Sealed Tube Design
 - 1.2.4 Coaxial Flow Design
 - 1.2.5 Fast Axial Flow Design
 - 1.2.6 Transverse Flow Design
 - 1.2.7 TEA Design
- 1.3 Global CO2 Laser Segment by Application
 - 1.3.1 CO2 Laser Consumption (Sales) Comparison by Application (2012-2022)
 - 1.3.2 Welding and Cutting
 - 1.3.3 Medical
 - 1.3.4 Energy
 - 1.3.5 Other
- 1.4 Global CO2 Laser Market by Region (2012-2022)
- 1.4.1 Global CO2 Laser Market Size (Value) and CAGR (%) Comparison by Region (2012-2022)
 - 1.4.2 North America Status and Prospect (2012-2022)
 - 1.4.3 Europe Status and Prospect (2012-2022)
 - 1.4.4 China Status and Prospect (2012-2022)
 - 1.4.5 Japan Status and Prospect (2012-2022)
 - 1.4.6 Southeast Asia Status and Prospect (2012-2022)
 - 1.4.7 India Status and Prospect (2012-2022)
- 1.5 Global Market Size (Value) of CO2 Laser (2012-2022)
 - 1.5.1 Global CO2 Laser Revenue Status and Outlook (2012-2022)
 - 1.5.2 Global CO2 Laser Capacity, Production Status and Outlook (2012-2022)

2 GLOBAL CO2 LASER MARKET COMPETITION BY MANUFACTURERS

- 2.1 Global CO2 Laser Capacity, Production and Share by Manufacturers (2012-2017)
 - 2.1.1 Global CO2 Laser Capacity and Share by Manufacturers (2012-2017)



- 2.1.2 Global CO2 Laser Production and Share by Manufacturers (2012-2017)
- 2.2 Global CO2 Laser Revenue and Share by Manufacturers (2012-2017)
- 2.3 Global CO2 Laser Average Price by Manufacturers (2012-2017)
- 2.4 Manufacturers CO2 Laser Manufacturing Base Distribution, Sales Area and Product Type
- 2.5 CO2 Laser Market Competitive Situation and Trends
 - 2.5.1 CO2 Laser Market Concentration Rate
 - 2.5.2 CO2 Laser Market Share of Top 3 and Top 5 Manufacturers
 - 2.5.3 Mergers & Acquisitions, Expansion

3 GLOBAL CO2 LASER CAPACITY, PRODUCTION, REVENUE (VALUE) BY REGION (2012-2017)

- 3.1 Global CO2 Laser Capacity and Market Share by Region (2012-2017)
- 3.2 Global CO2 Laser Production and Market Share by Region (2012-2017)
- 3.3 Global CO2 Laser Revenue (Value) and Market Share by Region (2012-2017)
- 3.4 Global CO2 Laser Capacity, Production, Revenue, Price and Gross Margin (2012-2017)
- 3.5 North America CO2 Laser Capacity, Production, Revenue, Price and Gross Margin (2012-2017)
- 3.6 Europe CO2 Laser Capacity, Production, Revenue, Price and Gross Margin (2012-2017)
- 3.7 China CO2 Laser Capacity, Production, Revenue, Price and Gross Margin (2012-2017)
- 3.8 Japan CO2 Laser Capacity, Production, Revenue, Price and Gross Margin (2012-2017)
- 3.9 Southeast Asia CO2 Laser Capacity, Production, Revenue, Price and Gross Margin (2012-2017)
- 3.10 India CO2 Laser Capacity, Production, Revenue, Price and Gross Margin (2012-2017)

4 GLOBAL CO2 LASER SUPPLY (PRODUCTION), CONSUMPTION, EXPORT, IMPORT BY REGION (2012-2017)

- 4.1 Global CO2 Laser Consumption by Region (2012-2017)
- 4.2 North America CO2 Laser Production, Consumption, Export, Import (2012-2017)
- 4.3 Europe CO2 Laser Production, Consumption, Export, Import (2012-2017)
- 4.4 China CO2 Laser Production, Consumption, Export, Import (2012-2017)
- 4.5 Japan CO2 Laser Production, Consumption, Export, Import (2012-2017)



- 4.6 Southeast Asia CO2 Laser Production, Consumption, Export, Import (2012-2017)
- 4.7 India CO2 Laser Production, Consumption, Export, Import (2012-2017)

5 GLOBAL CO2 LASER PRODUCTION, REVENUE (VALUE), PRICE TREND BY TYPE

- 5.1 Global CO2 Laser Production and Market Share by Type (2012-2017)
- 5.2 Global CO2 Laser Revenue and Market Share by Type (2012-2017)
- 5.3 Global CO2 Laser Price by Type (2012-2017)
- 5.4 Global CO2 Laser Production Growth by Type (2012-2017)

6 GLOBAL CO2 LASER MARKET ANALYSIS BY APPLICATION

- 6.1 Global CO2 Laser Consumption and Market Share by Application (2012-2017)
- 6.2 Global CO2 Laser Consumption Growth Rate by Application (2012-2017)
- 6.3 Market Drivers and Opportunities
 - 6.3.1 Potential Applications
 - 6.3.2 Emerging Markets/Countries

7 GLOBAL CO2 LASER MANUFACTURERS PROFILES/ANALYSIS

- 7.1 Lumenis
- 7.1.1 Company Basic Information, Manufacturing Base, Sales Area and Its Competitors
 - 7.1.2 CO2 Laser Product Category, Application and Specification
 - 7.1.2.1 Product A
 - 7.1.2.2 Product B
- 7.1.3 Lumenis CO2 Laser Capacity, Production, Revenue, Price and Gross Margin (2012-2017)
 - 7.1.4 Main Business/Business Overview
- 7.2 Soliton GmbH
- 7.2.1 Company Basic Information, Manufacturing Base, Sales Area and Its Competitors
 - 7.2.2 CO2 Laser Product Category, Application and Specification
 - 7.2.2.1 Product A
 - 7.2.2.2 Product B
- 7.2.3 Soliton GmbH CO2 Laser Capacity, Production, Revenue, Price and Gross Margin (2012-2017)
 - 7.2.4 Main Business/Business Overview



7.3 Coherent

7.3.1 Company Basic Information, Manufacturing Base, Sales Area and Its Competitors

7.3.2 CO2 Laser Product Category, Application and Specification

7.3.2.1 Product A

7.3.2.2 Product B

7.3.3 Coherent CO2 Laser Capacity, Production, Revenue, Price and Gross Margin (2012-2017)

7.3.4 Main Business/Business Overview

7.4 ACCESS LASER

7.4.1 Company Basic Information, Manufacturing Base, Sales Area and Its Competitors

7.4.2 CO2 Laser Product Category, Application and Specification

7.4.2.1 Product A

7.4.2.2 Product B

7.4.3 ACCESS LASER CO2 Laser Capacity, Production, Revenue, Price and Gross Margin (2012-2017)

7.4.4 Main Business/Business Overview

7.5 SPT Laser

7.5.1 Company Basic Information, Manufacturing Base, Sales Area and Its Competitors

7.5.2 CO2 Laser Product Category, Application and Specification

7.5.2.1 Product A

7.5.2.2 Product B

7.5.3 SPT Laser CO2 Laser Capacity, Production, Revenue, Price and Gross Margin (2012-2017)

7.5.4 Main Business/Business Overview

7.6 CrystaLaser

7.6.1 Company Basic Information, Manufacturing Base, Sales Area and Its Competitors

7.6.2 CO2 Laser Product Category, Application and Specification

7.6.2.1 Product A

7.6.2.2 Product B

7.6.3 CrystaLaser CO2 Laser Capacity, Production, Revenue, Price and Gross Margin (2012-2017)

7.6.4 Main Business/Business Overview

7.7 Wavelength Opto-Electronic

7.7.1 Company Basic Information, Manufacturing Base, Sales Area and Its Competitors



- 7.7.2 CO2 Laser Product Category, Application and Specification
 - 7.7.2.1 Product A
 - 7.7.2.2 Product B
- 7.7.3 Wavelength Opto-Electronic CO2 Laser Capacity, Production, Revenue, Price and Gross Margin (2012-2017)
 - 7.7.4 Main Business/Business Overview
- 7.8 Rofin Baasel
- 7.8.1 Company Basic Information, Manufacturing Base, Sales Area and Its Competitors
 - 7.8.2 CO2 Laser Product Category, Application and Specification
 - 7.8.2.1 Product A
 - 7.8.2.2 Product B
- 7.8.3 Rofin Baasel CO2 Laser Capacity, Production, Revenue, Price and Gross Margin (2012-2017)
- 7.8.4 Main Business/Business Overview
- 7.9 Cinogy
- 7.9.1 Company Basic Information, Manufacturing Base, Sales Area and Its Competitors
 - 7.9.2 CO2 Laser Product Category, Application and Specification
 - 7.9.2.1 Product A
 - 7.9.2.2 Product B
- 7.9.3 Cinogy CO2 Laser Capacity, Production, Revenue, Price and Gross Margin (2012-2017)
 - 7.9.4 Main Business/Business Overview
- 7.10 Dawei Laser
- 7.10.1 Company Basic Information, Manufacturing Base, Sales Area and Its Competitors
 - 7.10.2 CO2 Laser Product Category, Application and Specification
 - 7.10.2.1 Product A
 - 7.10.2.2 Product B
- 7.10.3 Dawei Laser CO2 Laser Capacity, Production, Revenue, Price and Gross Margin (2012-2017)
 - 7.10.4 Main Business/Business Overview
- 7.11 Weeson Tech

8 CO2 LASER MANUFACTURING COST ANALYSIS

- 8.1 CO2 Laser Key Raw Materials Analysis
 - 8.1.1 Key Raw Materials



- 8.1.2 Price Trend of Key Raw Materials
- 8.1.3 Key Suppliers of Raw Materials
- 8.1.4 Market Concentration Rate of Raw Materials
- 8.2 Proportion of Manufacturing Cost Structure
 - 8.2.1 Raw Materials
 - 8.2.2 Labor Cost
- 8.2.3 Manufacturing Expenses
- 8.3 Manufacturing Process Analysis of CO2 Laser

9 INDUSTRIAL CHAIN, SOURCING STRATEGY AND DOWNSTREAM BUYERS

- 9.1 CO2 Laser Industrial Chain Analysis
- 9.2 Upstream Raw Materials Sourcing
- 9.3 Raw Materials Sources of CO2 Laser Major Manufacturers in 2015
- 9.4 Downstream Buyers

10 MARKETING STRATEGY ANALYSIS, DISTRIBUTORS/TRADERS

- 10.1 Marketing Channel
 - 10.1.1 Direct Marketing
 - 10.1.2 Indirect Marketing
 - 10.1.3 Marketing Channel Development Trend
- 10.2 Market Positioning
 - 10.2.1 Pricing Strategy
 - 10.2.2 Brand Strategy
 - 10.2.3 Target Client
- 10.3 Distributors/Traders List

11 MARKET EFFECT FACTORS ANALYSIS

- 11.1 Technology Progress/Risk
 - 11.1.1 Substitutes Threat
 - 11.1.2 Technology Progress in Related Industry
- 11.2 Consumer Needs/Customer Preference Change
- 11.3 Economic/Political Environmental Change

12 GLOBAL CO2 LASER MARKET FORECAST (2017-2022)

12.1 Global CO2 Laser Capacity, Production, Revenue Forecast (2017-2022)



- 12.1.1 Global CO2 Laser Capacity, Production and Growth Rate Forecast (2017-2022)
- 12.1.2 Global CO2 Laser Revenue and Growth Rate Forecast (2017-2022)
- 12.1.3 Global CO2 Laser Price and Trend Forecast (2017-2022)
- 12.2 Global CO2 Laser Production, Consumption, Import and Export Forecast by Region (2017-2022)
- 12.2.1 North America CO2 Laser Production, Revenue, Consumption, Export and Import Forecast (2017-2022)
- 12.2.2 Europe CO2 Laser Production, Revenue, Consumption, Export and Import Forecast (2017-2022)
- 12.2.3 China CO2 Laser Production, Revenue, Consumption, Export and Import Forecast (2017-2022)
- 12.2.4 Japan CO2 Laser Production, Revenue, Consumption, Export and Import Forecast (2017-2022)
- 12.2.5 Southeast Asia CO2 Laser Production, Revenue, Consumption, Export and Import Forecast (2017-2022)
- 12.2.6 India CO2 Laser Production, Revenue, Consumption, Export and Import Forecast (2017-2022)
- 12.3 Global CO2 Laser Production, Revenue and Price Forecast by Type (2017-2022)
- 12.4 Global CO2 Laser Consumption Forecast by Application (2017-2022)

13 RESEARCH FINDINGS AND CONCLUSION

14 APPENDIX

- 14.1 Methodology/Research Approach
 - 14.1.1 Research Programs/Design
 - 14.1.2 Market Size Estimation
 - 14.1.3 Market Breakdown and Data Triangulation
- 14.2 Data Source
 - 14.2.1 Secondary Sources
 - 14.2.2 Primary Sources
- 14.3 Disclaimer

The report requires updating with new data and is sent in 2-3 business days after order is placed.



List Of Tables

LIST OF TABLES AND FIGURES

Figure Picture of CO2 Laser

Figure Global CO2 Laser Production (K Units) and CAGR (%) Comparison by Types (Product Category) (2012-2022)

Figure Global CO2 Laser Production Market Share by Types (Product Category) in 2016

Figure Product Picture of Sealed Tube Design

Table Major Manufacturers of Sealed Tube Design

Figure Product Picture of Coaxial Flow Design

Table Major Manufacturers of Coaxial Flow Design

Figure Product Picture of Fast Axial Flow Design

Table Major Manufacturers of Fast Axial Flow Design

Figure Product Picture of Transverse Flow Design

Table Major Manufacturers of Transverse Flow Design

Figure Product Picture of TEA Design

Table Major Manufacturers of TEA Design

Figure Global CO2 Laser Consumption (K Units) by Applications (2012-2022)

Figure Global CO2 Laser Consumption Market Share by Applications in 2016

Figure Welding and Cutting Examples

Table Key Downstream Customer in Welding and Cutting

Figure Medical Examples

Table Key Downstream Customer in Medical

Figure Energy Examples

Table Key Downstream Customer in Energy

Figure Other Examples

Table Key Downstream Customer in Other

Figure Global CO2 Laser Market Size (Million USD), Comparison (K Units) and CAGR (%) by Regions (2012-2022)

Figure North America CO2 Laser Revenue (Million USD) and Growth Rate (2012-2022)

Figure Europe CO2 Laser Revenue (Million USD) and Growth Rate (2012-2022)

Figure China CO2 Laser Revenue (Million USD) and Growth Rate (2012-2022)

Figure Japan CO2 Laser Revenue (Million USD) and Growth Rate (2012-2022)

Figure Southeast Asia CO2 Laser Revenue (Million USD) and Growth Rate (2012-2022)

Figure India CO2 Laser Revenue (Million USD) and Growth Rate (2012-2022)

Figure Global CO2 Laser Revenue (Million USD) Status and Outlook (2012-2022)

Figure Global CO2 Laser Capacity, Production (K Units) Status and Outlook



(2012-2022)

Figure Global CO2 Laser Major Players Product Capacity (K Units) (2012-2017)

Table Global CO2 Laser Capacity (K Units) of Key Manufacturers (2012-2017)

Table Global CO2 Laser Capacity Market Share of Key Manufacturers (2012-2017)

Figure Global CO2 Laser Capacity (K Units) of Key Manufacturers in 2016

Figure Global CO2 Laser Capacity (K Units) of Key Manufacturers in 2017

Figure Global CO2 Laser Major Players Product Production (K Units) (2012-2017)

Table Global CO2 Laser Production (K Units) of Key Manufacturers (2012-2017)

Table Global CO2 Laser Production Share by Manufacturers (2012-2017)

Figure 2016 CO2 Laser Production Share by Manufacturers

Figure 2017 CO2 Laser Production Share by Manufacturers

Figure Global CO2 Laser Major Players Product Revenue (Million USD) (2012-2017)

Table Global CO2 Laser Revenue (Million USD) by Manufacturers (2012-2017)

Table Global CO2 Laser Revenue Share by Manufacturers (2012-2017)

Table 2016 Global CO2 Laser Revenue Share by Manufacturers

Table 2017 Global CO2 Laser Revenue Share by Manufacturers

Table Global Market CO2 Laser Average Price (USD/Unit) of Key Manufacturers (2012-2017)

Figure Global Market CO2 Laser Average Price (USD/Unit) of Key Manufacturers in 2016

Table Manufacturers CO2 Laser Manufacturing Base Distribution and Sales Area

Table Manufacturers CO2 Laser Product Category

Figure CO2 Laser Market Share of Top 3 Manufacturers

Figure CO2 Laser Market Share of Top 5 Manufacturers

Table Global CO2 Laser Capacity (K Units) by Region (2012-2017)

Figure Global CO2 Laser Capacity Market Share by Region (2012-2017)

Figure Global CO2 Laser Capacity Market Share by Region (2012-2017)

Figure 2016 Global CO2 Laser Capacity Market Share by Region

Table Global CO2 Laser Production by Region (2012-2017)

Figure Global CO2 Laser Production (K Units) by Region (2012-2017)

Figure Global CO2 Laser Production Market Share by Region (2012-2017)

Figure 2016 Global CO2 Laser Production Market Share by Region

Table Global CO2 Laser Revenue (Million USD) by Region (2012-2017)

Table Global CO2 Laser Revenue Market Share by Region (2012-2017)

Figure Global CO2 Laser Revenue Market Share by Region (2012-2017)

Table 2016 Global CO2 Laser Revenue Market Share by Region

Figure Global CO2 Laser Capacity, Production (K Units) and Growth Rate (2012-2017)

Table Global CO2 Laser Capacity, Production (K Units), Revenue (Million USD), Price (USD/Unit) and Gross Margin (2012-2017)



Table North America CO2 Laser Capacity, Production (K Units), Revenue (Million USD), Price (USD/Unit) and Gross Margin (2012-2017)

Table Europe CO2 Laser Capacity, Production (K Units), Revenue (Million USD), Price (USD/Unit) and Gross Margin (2012-2017)

Table China CO2 Laser Capacity, Production (K Units), Revenue (Million USD), Price (USD/Unit) and Gross Margin (2012-2017)

Table Japan CO2 Laser Capacity, Production (K Units), Revenue (Million USD), Price (USD/Unit) and Gross Margin (2012-2017)

Table Southeast Asia CO2 Laser Capacity, Production (K Units), Revenue (Million USD), Price (USD/Unit) and Gross Margin (2012-2017)

Table India CO2 Laser Capacity, Production (K Units), Revenue (Million USD), Price (USD/Unit) and Gross Margin (2012-2017)

Table Global CO2 Laser Consumption (K Units) Market by Region (2012-2017)

Table Global CO2 Laser Consumption Market Share by Region (2012-2017)

Figure Global CO2 Laser Consumption Market Share by Region (2012-2017)

Figure 2016 Global CO2 Laser Consumption (K Units) Market Share by Region

Table North America CO2 Laser Production, Consumption, Import & Export (K Units) (2012-2017)

Table Europe CO2 Laser Production, Consumption, Import & Export (K Units) (2012-2017)

Table China CO2 Laser Production, Consumption, Import & Export (K Units) (2012-2017)

Table Japan CO2 Laser Production, Consumption, Import & Export (K Units) (2012-2017)

Table Southeast Asia CO2 Laser Production, Consumption, Import & Export (K Units) (2012-2017)

Table India CO2 Laser Production, Consumption, Import & Export (K Units) (2012-2017)

Table Global CO2 Laser Production (K Units) by Type (2012-2017)

Table Global CO2 Laser Production Share by Type (2012-2017)

Figure Production Market Share of CO2 Laser by Type (2012-2017)

Figure 2016 Production Market Share of CO2 Laser by Type

Table Global CO2 Laser Revenue (Million USD) by Type (2012-2017)

Table Global CO2 Laser Revenue Share by Type (2012-2017)

Figure Production Revenue Share of CO2 Laser by Type (2012-2017)

Figure 2016 Revenue Market Share of CO2 Laser by Type

Table Global CO2 Laser Price (USD/Unit) by Type (2012-2017)

Figure Global CO2 Laser Production Growth by Type (2012-2017)

Table Global CO2 Laser Consumption (K Units) by Application (2012-2017)

Table Global CO2 Laser Consumption Market Share by Application (2012-2017)



Figure Global CO2 Laser Consumption Market Share by Applications (2012-2017)

Figure Global CO2 Laser Consumption Market Share by Application in 2016

Table Global CO2 Laser Consumption Growth Rate by Application (2012-2017)

Figure Global CO2 Laser Consumption Growth Rate by Application (2012-2017)

Table Lumenis Basic Information, Manufacturing Base, Sales Area and Its Competitors Table Lumenis CO2 Laser Capacity, Production (K Units), Revenue (Million USD), Price

(USD/Unit) and Gross Margin (2012-2017)

Figure Lumenis CO2 Laser Production Growth Rate (2012-2017)

Figure Lumenis CO2 Laser Production Market Share (2012-2017)

Figure Lumenis CO2 Laser Revenue Market Share (2012-2017)

Table Soliton GmbH Basic Information, Manufacturing Base, Sales Area and Its Competitors

Table Soliton GmbH CO2 Laser Capacity, Production (K Units), Revenue (Million USD),

Price (USD/Unit) and Gross Margin (2012-2017)

Figure Soliton GmbH CO2 Laser Production Growth Rate (2012-2017)

Figure Soliton GmbH CO2 Laser Production Market Share (2012-2017)

Figure Soliton GmbH CO2 Laser Revenue Market Share (2012-2017)

Table Coherent Basic Information, Manufacturing Base, Sales Area and Its Competitors

Table Coherent CO2 Laser Capacity, Production (K Units), Revenue (Million USD),

Price (USD/Unit) and Gross Margin (2012-2017)

Figure Coherent CO2 Laser Production Growth Rate (2012-2017)

Figure Coherent CO2 Laser Production Market Share (2012-2017)

Figure Coherent CO2 Laser Revenue Market Share (2012-2017)

Table ACCESS LASER Basic Information, Manufacturing Base, Sales Area and Its Competitors

Table ACCESS LASER CO2 Laser Capacity, Production (K Units), Revenue (Million

USD), Price (USD/Unit) and Gross Margin (2012-2017)

Figure ACCESS LASER CO2 Laser Production Growth Rate (2012-2017)

Figure ACCESS LASER CO2 Laser Production Market Share (2012-2017)

Figure ACCESS LASER CO2 Laser Revenue Market Share (2012-2017)

Table SPT Laser Basic Information, Manufacturing Base, Sales Area and Its Competitors

Table SPT Laser CO2 Laser Capacity, Production (K Units), Revenue (Million USD),

Price (USD/Unit) and Gross Margin (2012-2017)

Figure SPT Laser CO2 Laser Production Growth Rate (2012-2017)

Figure SPT Laser CO2 Laser Production Market Share (2012-2017)

Figure SPT Laser CO2 Laser Revenue Market Share (2012-2017)

Table CrystaLaser Basic Information, Manufacturing Base, Sales Area and Its Competitors



Table CrystaLaser CO2 Laser Capacity, Production (K Units), Revenue (Million USD),

Price (USD/Unit) and Gross Margin (2012-2017)

Figure CrystaLaser CO2 Laser Production Growth Rate (2012-2017)

Figure CrystaLaser CO2 Laser Production Market Share (2012-2017)

Figure CrystaLaser CO2 Laser Revenue Market Share (2012-2017)

Table Wavelength Opto-Electronic Basic Information, Manufacturing Base, Sales Area and Its Competitors

Table Wavelength Opto-Electronic CO2 Laser Capacity, Production (K Units), Revenue (Million USD), Price (USD/Unit) and Gross Margin (2012-2017)

Figure Wavelength Opto-Electronic CO2 Laser Production Growth Rate (2012-2017)

Figure Wavelength Opto-Electronic CO2 Laser Production Market Share (2012-2017)

Figure Wavelength Opto-Electronic CO2 Laser Revenue Market Share (2012-2017)

Table Rofin Baasel Basic Information, Manufacturing Base, Sales Area and Its Competitors

Table Rofin Baasel CO2 Laser Capacity, Production (K Units), Revenue (Million USD), Price (USD/Unit) and Gross Margin (2012-2017)

Figure Rofin Baasel CO2 Laser Production Growth Rate (2012-2017)

Figure Rofin Baasel CO2 Laser Production Market Share (2012-2017)

Figure Rofin Baasel CO2 Laser Revenue Market Share (2012-2017)

Table Cinogy Basic Information, Manufacturing Base, Sales Area and Its Competitors Table Cinogy CO2 Laser Capacity, Production (K Units), Revenue (Million USD), Price (USD/Unit) and Gross Margin (2012-2017)

Figure Cinogy CO2 Laser Production Growth Rate (2012-2017)

Figure Cinogy CO2 Laser Production Market Share (2012-2017)

Figure Cinogy CO2 Laser Revenue Market Share (2012-2017)

Table Dawei Laser Basic Information, Manufacturing Base, Sales Area and Its Competitors

Table Dawei Laser CO2 Laser Capacity, Production (K Units), Revenue (Million USD),

Price (USD/Unit) and Gross Margin (2012-2017)

Figure Dawei Laser CO2 Laser Production Growth Rate (2012-2017)

Figure Dawei Laser CO2 Laser Production Market Share (2012-2017)

Figure Dawei Laser CO2 Laser Revenue Market Share (2012-2017)

Table Production Base and Market Concentration Rate of Raw Material

Figure Price Trend of Key Raw Materials

Table Key Suppliers of Raw Materials

Figure Manufacturing Cost Structure of CO2 Laser

Figure Manufacturing Process Analysis of CO2 Laser

Figure CO2 Laser Industrial Chain Analysis

Table Raw Materials Sources of CO2 Laser Major Manufacturers in 2016



Table Major Buyers of CO2 Laser

Table Distributors/Traders List

Figure Global CO2 Laser Capacity, Production (K Units) and Growth Rate Forecast (2017-2022)

Figure Global CO2 Laser Revenue (Million USD) and Growth Rate Forecast (2017-2022)

Figure Global CO2 Laser Price (Million USD) and Trend Forecast (2017-2022)

Table Global CO2 Laser Production (K Units) Forecast by Region (2017-2022)

Figure Global CO2 Laser Production Market Share Forecast by Region (2017-2022)

Table Global CO2 Laser Consumption (K Units) Forecast by Region (2017-2022)

Figure Global CO2 Laser Consumption Market Share Forecast by Region (2017-2022)

Figure North America CO2 Laser Production (K Units) and Growth Rate Forecast (2017-2022)

Figure North America CO2 Laser Revenue (Million USD) and Growth Rate Forecast (2017-2022)

Table North America CO2 Laser Production, Consumption, Export and Import (K Units) Forecast (2017-2022)

Figure Europe CO2 Laser Production (K Units) and Growth Rate Forecast (2017-2022) Figure Europe CO2 Laser Revenue (Million USD) and Growth Rate Forecast (2017-2022)

Table Europe CO2 Laser Production, Consumption, Export and Import (K Units) Forecast (2017-2022)

Figure China CO2 Laser Production (K Units) and Growth Rate Forecast (2017-2022) Figure China CO2 Laser Revenue (Million USD) and Growth Rate Forecast (2017-2022)

Table China CO2 Laser Production, Consumption, Export and Import (K Units) Forecast (2017-2022)

Figure Japan CO2 Laser Production (K Units) and Growth Rate Forecast (2017-2022) Figure Japan CO2 Laser Revenue (Million USD) and Growth Rate Forecast (2017-2022)

Table Japan CO2 Laser Production, Consumption, Export and Import (K Units) Forecast (2017-2022)

Figure Southeast Asia CO2 Laser Production (K Units) and Growth Rate Forecast (2017-2022)

Figure Southeast Asia CO2 Laser Revenue (Million USD) and Growth Rate Forecast (2017-2022)

Table Southeast Asia CO2 Laser Production, Consumption, Export and Import (K Units) Forecast (2017-2022)

Figure India CO2 Laser Production (K Units) and Growth Rate Forecast (2017-2022)



Figure India CO2 Laser Revenue (Million USD) and Growth Rate Forecast (2017-2022) Table India CO2 Laser Production, Consumption, Export and Import (K Units) Forecast (2017-2022)

Table Global CO2 Laser Production (K Units) Forecast by Type (2017-2022)

Figure Global CO2 Laser Production (K Units) Forecast by Type (2017-2022)

Table Global CO2 Laser Revenue (Million USD) Forecast by Type (2017-2022)

Figure Global CO2 Laser Revenue Market Share Forecast by Type (2017-2022)

Table Global CO2 Laser Price Forecast by Type (2017-2022)

Table Global CO2 Laser Consumption (K Units) Forecast by Application (2017-2022)

Figure Global CO2 Laser Consumption (K Units) Forecast by Application (2017-2022)

Table Research Programs/Design for This Report

Figure Bottom-up and Top-down Approaches for This Report

Figure Data Triangulation

Table Key Data Information from Secondary Sources

Table Key Data Information from Primary Source



I would like to order

Product name: Global CO2 Laser Market Research Report 2017

Product link: https://marketpublishers.com/r/GBD74B872FAEN.html

Price: US\$ 2,900.00 (Single User License / Electronic Delivery)

If you want to order Corporate License or Hard Copy, please, contact our Customer

Service:

info@marketpublishers.com

Payment

First name:

To pay by Credit Card (Visa, MasterCard, American Express, PayPal), please, click button on product page https://marketpublishers.com/r/GBD74B872FAEN.html

To pay by Wire Transfer, please, fill in your contact details in the form below:

Last name:	
Email:	
Company:	
Address:	
City:	
Zip code:	
Country:	
Tel:	
Fax:	
Your message:	
	**All fields are required
	Custumer signature

Please, note that by ordering from marketpublishers.com you are agreeing to our Terms & Conditions at https://marketpublishers.com/docs/terms.html

To place an order via fax simply print this form, fill in the information below and fax the completed form to +44 20 7900 3970