

# Global Clay Coated Kraft Rlease Liner Market Research Report 2018

https://marketpublishers.com/r/G6D67FD181EQEN.html

Date: March 2018

Pages: 112


Price: US\$ 2,900.00 (Single User License)

ID: G6D67FD181EQEN

#### **Abstracts**

In this report, the global Clay Coated Kraft Rlease Liner market is valued at USD XX million in 2017 and is expected to reach USD XX million by the end of 2025, growing at a CAGR of XX% between 2017 and 2025.

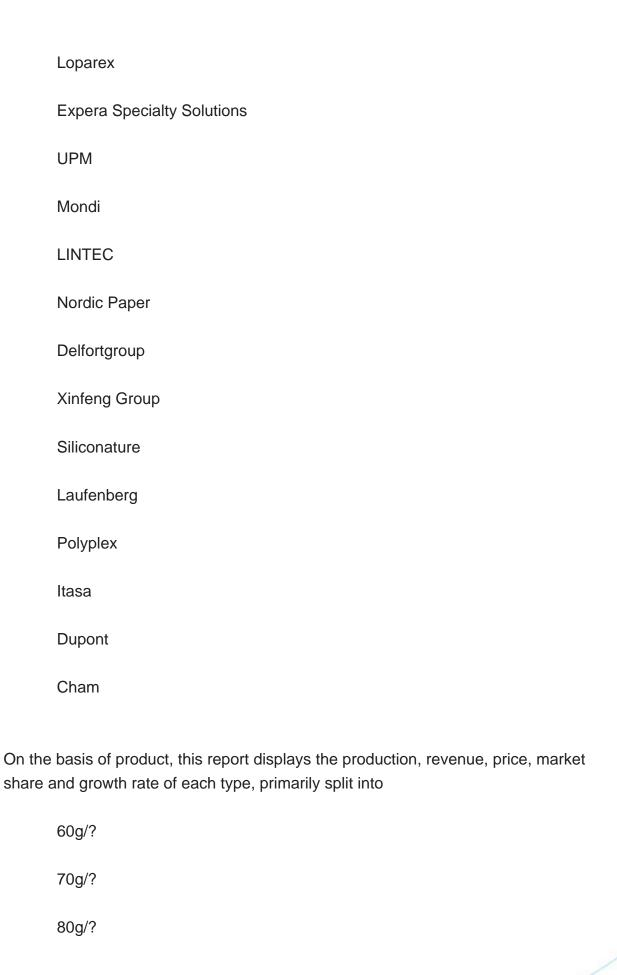
Geographically, this report is segmented into several key Regions, with production, consumption, revenue (million USD), market share and growth rate of Clay Coated Kraft Rlease Liner in these regions, from 2013 to 2025 (forecast), covering



Global Clay Coated Kraft Rlease Liner market competition by top manufacturers, with production, price, revenue (value) and market share for each manufacturer; the top players including

Munksj?

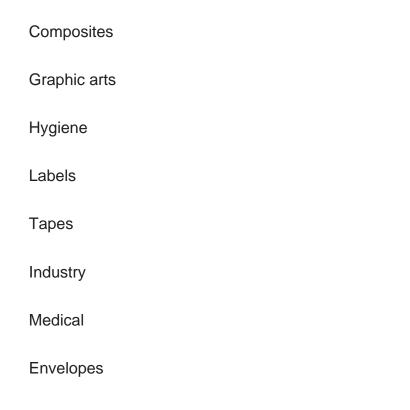






#### Others

On the basis of the end users/applications, this report focuses on the status and outlook for major applications/end users, consumption (sales), market share and growth rate for each application, including



If you have any special requirements, please let us know and we will offer you the report as you want.



#### **Contents**

Global Clay Coated Kraft Rlease Liner Market Research Report 2018

#### 1 CLAY COATED KRAFT RLEASE LINER MARKET OVERVIEW

- 1.1 Product Overview and Scope of Clay Coated Kraft Rlease Liner
- 1.2 Clay Coated Kraft Rlease Liner Segment by Type (Product Category)
- 1.2.1 Global Clay Coated Kraft Rlease Liner Production and CAGR (%) Comparison by Type (Product Category)(2013-2025)
- 1.2.2 Global Clay Coated Kraft Rlease Liner Production Market Share by Type (Product Category) in 2017
  - 1.2.3 60g/?
  - 1.2.4 70g/?
  - 1.2.5 80g/?
  - 1.2.6 Others
- 1.3 Global Clay Coated Kraft Rlease Liner Segment by Application
- 1.3.1 Clay Coated Kraft Rlease Liner Consumption (Sales) Comparison by Application (2013-2025)
  - 1.3.2 Composites
  - 1.3.3 Graphic arts
  - 1.3.4 Hygiene
  - 1.3.5 Labels
  - 1.3.6 Tapes
  - 1.3.7 Industry
  - 1.3.8 Medical
  - 1.3.9 Envelopes
- 1.4 Global Clay Coated Kraft Rlease Liner Market by Region (2013-2025)
- 1.4.1 Global Clay Coated Kraft Rlease Liner Market Size (Value) and CAGR (%) Comparison by Region (2013-2025)
  - 1.4.2 North America Status and Prospect (2013-2025)
  - 1.4.3 Europe Status and Prospect (2013-2025)
  - 1.4.4 China Status and Prospect (2013-2025)
  - 1.4.5 Japan Status and Prospect (2013-2025)
  - 1.4.6 Southeast Asia Status and Prospect (2013-2025)
  - 1.4.7 India Status and Prospect (2013-2025)
- 1.5 Global Market Size (Value) of Clay Coated Kraft Rlease Liner (2013-2025)
- 1.5.1 Global Clay Coated Kraft Rlease Liner Revenue Status and Outlook (2013-2025)
- 1.5.2 Global Clay Coated Kraft Rlease Liner Capacity, Production Status and Outlook



(2013-2025)

### 2 GLOBAL CLAY COATED KRAFT RLEASE LINER MARKET COMPETITION BY MANUFACTURERS

- 2.1 Global Clay Coated Kraft Rlease Liner Capacity, Production and Share by Manufacturers (2013-2018)
- 2.1.1 Global Clay Coated Kraft Rlease Liner Capacity and Share by Manufacturers (2013-2018)
- 2.1.2 Global Clay Coated Kraft Rlease Liner Production and Share by Manufacturers (2013-2018)
- 2.2 Global Clay Coated Kraft Rlease Liner Revenue and Share by Manufacturers (2013-2018)
- 2.3 Global Clay Coated Kraft Rlease Liner Average Price by Manufacturers (2013-2018)
- 2.4 Manufacturers Clay Coated Kraft Rlease Liner Manufacturing Base Distribution, Sales Area and Product Type
- 2.5 Clay Coated Kraft Rlease Liner Market Competitive Situation and Trends
  - 2.5.1 Clay Coated Kraft Rlease Liner Market Concentration Rate
  - 2.5.2 Clay Coated Kraft Rlease Liner Market Share of Top 3 and Top 5 Manufacturers
  - 2.5.3 Mergers & Acquisitions, Expansion

# 3 GLOBAL CLAY COATED KRAFT RLEASE LINER CAPACITY, PRODUCTION, REVENUE (VALUE) BY REGION (2013-2018)

- 3.1 Global Clay Coated Kraft Rlease Liner Capacity and Market Share by Region (2013-2018)
- 3.2 Global Clay Coated Kraft Rlease Liner Production and Market Share by Region (2013-2018)
- 3.3 Global Clay Coated Kraft Rlease Liner Revenue (Value) and Market Share by Region (2013-2018)
- 3.4 Global Clay Coated Kraft Rlease Liner Capacity, Production, Revenue, Price and Gross Margin (2013-2018)
- 3.5 North America Clay Coated Kraft Rlease Liner Capacity, Production, Revenue, Price and Gross Margin (2013-2018)
- 3.6 Europe Clay Coated Kraft Rlease Liner Capacity, Production, Revenue, Price and Gross Margin (2013-2018)
- 3.7 China Clay Coated Kraft Rlease Liner Capacity, Production, Revenue, Price and Gross Margin (2013-2018)
- 3.8 Japan Clay Coated Kraft Rlease Liner Capacity, Production, Revenue, Price and



Gross Margin (2013-2018)

- 3.9 Southeast Asia Clay Coated Kraft Rlease Liner Capacity, Production, Revenue, Price and Gross Margin (2013-2018)
- 3.10 India Clay Coated Kraft Rlease Liner Capacity, Production, Revenue, Price and Gross Margin (2013-2018)

### 4 GLOBAL CLAY COATED KRAFT RLEASE LINER SUPPLY (PRODUCTION), CONSUMPTION, EXPORT, IMPORT BY REGION (2013-2018)

- 4.1 Global Clay Coated Kraft Rlease Liner Consumption by Region (2013-2018)
- 4.2 North America Clay Coated Kraft Rlease Liner Production, Consumption, Export, Import (2013-2018)
- 4.3 Europe Clay Coated Kraft Rlease Liner Production, Consumption, Export, Import (2013-2018)
- 4.4 China Clay Coated Kraft Rlease Liner Production, Consumption, Export, Import (2013-2018)
- 4.5 Japan Clay Coated Kraft Rlease Liner Production, Consumption, Export, Import (2013-2018)
- 4.6 Southeast Asia Clay Coated Kraft Rlease Liner Production, Consumption, Export, Import (2013-2018)
- 4.7 India Clay Coated Kraft Rlease Liner Production, Consumption, Export, Import (2013-2018)

# 5 GLOBAL CLAY COATED KRAFT RLEASE LINER PRODUCTION, REVENUE (VALUE), PRICE TREND BY TYPE

- 5.1 Global Clay Coated Kraft Rlease Liner Production and Market Share by Type (2013-2018)
- 5.2 Global Clay Coated Kraft Rlease Liner Revenue and Market Share by Type (2013-2018)
- 5.3 Global Clay Coated Kraft Rlease Liner Price by Type (2013-2018)
- 5.4 Global Clay Coated Kraft Rlease Liner Production Growth by Type (2013-2018)

### 6 GLOBAL CLAY COATED KRAFT RLEASE LINER MARKET ANALYSIS BY APPLICATION

- 6.1 Global Clay Coated Kraft Rlease Liner Consumption and Market Share by Application (2013-2018)
- 6.2 Global Clay Coated Kraft Rlease Liner Consumption Growth Rate by Application



(2013-2018)

- 6.3 Market Drivers and Opportunities
  - 6.3.1 Potential Applications
  - 6.3.2 Emerging Markets/Countries

### 7 GLOBAL CLAY COATED KRAFT RLEASE LINER MANUFACTURERS PROFILES/ANALYSIS

- 7.1 Munksj?
- 7.1.1 Company Basic Information, Manufacturing Base, Sales Area and Its Competitors
  - 7.1.2 Clay Coated Kraft Rlease Liner Product Category, Application and Specification
    - 7.1.2.1 Product A
    - 7.1.2.2 Product B
- 7.1.3 Munksj? Clay Coated Kraft Rlease Liner Capacity, Production, Revenue, Price and Gross Margin (2013-2018)
  - 7.1.4 Main Business/Business Overview
- 7.2 Loparex
- 7.2.1 Company Basic Information, Manufacturing Base, Sales Area and Its Competitors
  - 7.2.2 Clay Coated Kraft Rlease Liner Product Category, Application and Specification
    - 7.2.2.1 Product A
    - 7.2.2.2 Product B
- 7.2.3 Loparex Clay Coated Kraft Rlease Liner Capacity, Production, Revenue, Price and Gross Margin (2013-2018)
  - 7.2.4 Main Business/Business Overview
- 7.3 Expera Specialty Solutions
- 7.3.1 Company Basic Information, Manufacturing Base, Sales Area and Its Competitors
  - 7.3.2 Clay Coated Kraft Rlease Liner Product Category, Application and Specification
    - 7.3.2.1 Product A
    - 7.3.2.2 Product B
- 7.3.3 Expera Specialty Solutions Clay Coated Kraft Rlease Liner Capacity, Production, Revenue, Price and Gross Margin (2013-2018)
- 7.3.4 Main Business/Business Overview
- **7.4 UPM**
- 7.4.1 Company Basic Information, Manufacturing Base, Sales Area and Its Competitors
  - 7.4.2 Clay Coated Kraft Rlease Liner Product Category, Application and Specification



- 7.4.2.1 Product A
- 7.4.2.2 Product B
- 7.4.3 UPM Clay Coated Kraft Rlease Liner Capacity, Production, Revenue, Price and Gross Margin (2013-2018)
  - 7.4.4 Main Business/Business Overview
- 7.5 Mondi
- 7.5.1 Company Basic Information, Manufacturing Base, Sales Area and Its Competitors
  - 7.5.2 Clay Coated Kraft Rlease Liner Product Category, Application and Specification
    - 7.5.2.1 Product A
    - 7.5.2.2 Product B
- 7.5.3 Mondi Clay Coated Kraft Rlease Liner Capacity, Production, Revenue, Price and Gross Margin (2013-2018)
  - 7.5.4 Main Business/Business Overview
- 7.6 LINTEC
- 7.6.1 Company Basic Information, Manufacturing Base, Sales Area and Its Competitors
  - 7.6.2 Clay Coated Kraft Rlease Liner Product Category, Application and Specification
    - 7.6.2.1 Product A
    - 7.6.2.2 Product B
- 7.6.3 LINTEC Clay Coated Kraft Rlease Liner Capacity, Production, Revenue, Price and Gross Margin (2013-2018)
  - 7.6.4 Main Business/Business Overview
- 7.7 Nordic Paper
- 7.7.1 Company Basic Information, Manufacturing Base, Sales Area and Its Competitors
  - 7.7.2 Clay Coated Kraft Rlease Liner Product Category, Application and Specification
    - 7.7.2.1 Product A
    - 7.7.2.2 Product B
- 7.7.3 Nordic Paper Clay Coated Kraft Rlease Liner Capacity, Production, Revenue, Price and Gross Margin (2013-2018)
  - 7.7.4 Main Business/Business Overview
- 7.8 Delfortgroup
- 7.8.1 Company Basic Information, Manufacturing Base, Sales Area and Its Competitors
  - 7.8.2 Clay Coated Kraft Rlease Liner Product Category, Application and Specification
    - 7.8.2.1 Product A
    - 7.8.2.2 Product B
  - 7.8.3 Delfortgroup Clay Coated Kraft Rlease Liner Capacity, Production, Revenue,



Price and Gross Margin (2013-2018)

- 7.8.4 Main Business/Business Overview
- 7.9 Xinfeng Group
- 7.9.1 Company Basic Information, Manufacturing Base, Sales Area and Its Competitors
  - 7.9.2 Clay Coated Kraft Rlease Liner Product Category, Application and Specification
    - 7.9.2.1 Product A
    - 7.9.2.2 Product B
- 7.9.3 Xinfeng Group Clay Coated Kraft Rlease Liner Capacity, Production, Revenue, Price and Gross Margin (2013-2018)
  - 7.9.4 Main Business/Business Overview
- 7.10 Siliconature
- 7.10.1 Company Basic Information, Manufacturing Base, Sales Area and Its Competitors
  - 7.10.2 Clay Coated Kraft Rlease Liner Product Category, Application and Specification
  - 7.10.2.1 Product A
  - 7.10.2.2 Product B
- 7.10.3 Siliconature Clay Coated Kraft Rlease Liner Capacity, Production, Revenue, Price and Gross Margin (2013-2018)
  - 7.10.4 Main Business/Business Overview
- 7.11 Laufenberg
- 7.12 Polyplex
- 7.13 Itasa
- 7.14 Dupont
- 7.15 Cham

#### **8 CLAY COATED KRAFT RLEASE LINER MANUFACTURING COST ANALYSIS**

- 8.1 Clay Coated Kraft Rlease Liner Key Raw Materials Analysis
  - 8.1.1 Key Raw Materials
  - 8.1.2 Price Trend of Key Raw Materials
  - 8.1.3 Key Suppliers of Raw Materials
  - 8.1.4 Market Concentration Rate of Raw Materials
- 8.2 Proportion of Manufacturing Cost Structure
  - 8.2.1 Raw Materials
  - 8.2.2 Labor Cost
  - 8.2.3 Manufacturing Expenses
- 8.3 Manufacturing Process Analysis of Clay Coated Kraft Rlease Liner



#### 9 INDUSTRIAL CHAIN, SOURCING STRATEGY AND DOWNSTREAM BUYERS

- 9.1 Clay Coated Kraft Rlease Liner Industrial Chain Analysis
- 9.2 Upstream Raw Materials Sourcing
- 9.3 Raw Materials Sources of Clay Coated Kraft Rlease Liner Major Manufacturers in 2017
- 9.4 Downstream Buyers

#### 10 MARKETING STRATEGY ANALYSIS, DISTRIBUTORS/TRADERS

- 10.1 Marketing Channel
  - 10.1.1 Direct Marketing
  - 10.1.2 Indirect Marketing
- 10.1.3 Marketing Channel Development Trend
- 10.2 Market Positioning
  - 10.2.1 Pricing Strategy
  - 10.2.2 Brand Strategy
  - 10.2.3 Target Client
- 10.3 Distributors/Traders List

#### 11 MARKET EFFECT FACTORS ANALYSIS

- 11.1 Technology Progress/Risk
  - 11.1.1 Substitutes Threat
- 11.1.2 Technology Progress in Related Industry
- 11.2 Consumer Needs/Customer Preference Change
- 11.3 Economic/Political Environmental Change

# 12 GLOBAL CLAY COATED KRAFT RLEASE LINER MARKET FORECAST (2018-2025)

- 12.1 Global Clay Coated Kraft Rlease Liner Capacity, Production, Revenue Forecast (2018-2025)
- 12.1.1 Global Clay Coated Kraft Rlease Liner Capacity, Production and Growth Rate Forecast (2018-2025)
- 12.1.2 Global Clay Coated Kraft Rlease Liner Revenue and Growth Rate Forecast (2018-2025)
- 12.1.3 Global Clay Coated Kraft Rlease Liner Price and Trend Forecast (2018-2025)
- 12.2 Global Clay Coated Kraft Rlease Liner Production, Consumption, Import and



Export Forecast by Region (2018-2025)

- 12.2.1 North America Clay Coated Kraft Rlease Liner Production, Revenue, Consumption, Export and Import Forecast (2018-2025)
- 12.2.2 Europe Clay Coated Kraft Rlease Liner Production, Revenue, Consumption, Export and Import Forecast (2018-2025)
- 12.2.3 China Clay Coated Kraft Rlease Liner Production, Revenue, Consumption, Export and Import Forecast (2018-2025)
- 12.2.4 Japan Clay Coated Kraft Rlease Liner Production, Revenue, Consumption, Export and Import Forecast (2018-2025)
- 12.2.5 Southeast Asia Clay Coated Kraft Rlease Liner Production, Revenue, Consumption, Export and Import Forecast (2018-2025)
- 12.2.6 India Clay Coated Kraft Rlease Liner Production, Revenue, Consumption, Export and Import Forecast (2018-2025)
- 12.3 Global Clay Coated Kraft Rlease Liner Production, Revenue and Price Forecast by Type (2018-2025)
- 12.4 Global Clay Coated Kraft Rlease Liner Consumption Forecast by Application (2018-2025)

#### 13 RESEARCH FINDINGS AND CONCLUSION

#### **14 APPENDIX**

- 14.1 Methodology/Research Approach
  - 14.1.1 Research Programs/Design
  - 14.1.2 Market Size Estimation
  - 14.1.3 Market Breakdown and Data Triangulation
- 14.2 Data Source
  - 14.2.1 Secondary Sources
  - 14.2.2 Primary Sources
- 14.3 Disclaimer

The report requires updating with new data and is sent in 2-3 business days after order is placed.



#### **List Of Tables**

#### LIST OF TABLES AND FIGURES

Figure Picture of Clay Coated Kraft Rlease Liner

Figure Global Clay Coated Kraft Rlease Liner Production (K Units) and CAGR (%)

Comparison by Types (Product Category) (2013-2025)

Figure Global Clay Coated Kraft Rlease Liner Production Market Share by Types

(Product Category) in 2017

Figure Product Picture of 60g/?

Table Major Manufacturers of 60g/?

Figure Product Picture of 70g/?

Table Major Manufacturers of 70g/?

Figure Product Picture of 80g/?

Table Major Manufacturers of 80g/?

Figure Product Picture of Others

Table Major Manufacturers of Others

Figure Global Clay Coated Kraft Rlease Liner Consumption (K Units) by Applications (2013-2025)

Figure Global Clay Coated Kraft Rlease Liner Consumption Market Share by

Applications in 2017

Figure Composites Examples

Table Key Downstream Customer in Composites

Figure Graphic arts Examples

Table Key Downstream Customer in Graphic arts

Figure Hygiene Examples

Table Key Downstream Customer in Hygiene

Figure Labels Examples

Table Key Downstream Customer in Labels

Figure Tapes Examples

Table Key Downstream Customer in Tapes

Figure Industry Examples

Table Key Downstream Customer in Industry

Figure Medical Examples

Table Key Downstream Customer in Medical

Figure Envelopes Examples

Table Key Downstream Customer in Envelopes

Figure Global Clay Coated Kraft Rlease Liner Market Size (Million USD), Comparison (K Units) and CAGR (%) by Regions (2013-2025)



Figure North America Clay Coated Kraft Rlease Liner Revenue (Million USD) and Growth Rate (2013-2025)

Figure Europe Clay Coated Kraft Rlease Liner Revenue (Million USD) and Growth Rate (2013-2025)

Figure China Clay Coated Kraft Rlease Liner Revenue (Million USD) and Growth Rate (2013-2025)

Figure Japan Clay Coated Kraft Rlease Liner Revenue (Million USD) and Growth Rate (2013-2025)

Figure Southeast Asia Clay Coated Kraft Rlease Liner Revenue (Million USD) and Growth Rate (2013-2025)

Figure India Clay Coated Kraft Rlease Liner Revenue (Million USD) and Growth Rate (2013-2025)

Figure Global Clay Coated Kraft Rlease Liner Revenue (Million USD) Status and Outlook (2013-2025)

Figure Global Clay Coated Kraft Rlease Liner Capacity, Production (K Units) Status and Outlook (2013-2025)

Figure Global Clay Coated Kraft Rlease Liner Major Players Product Capacity (K Units) (2013-2018)

Table Global Clay Coated Kraft Rlease Liner Capacity (K Units) of Key Manufacturers (2013-2018)

Table Global Clay Coated Kraft Rlease Liner Capacity Market Share of Key Manufacturers (2013-2018)

Figure Global Clay Coated Kraft Rlease Liner Capacity (K Units) of Key Manufacturers in 2017

Figure Global Clay Coated Kraft Rlease Liner Capacity (K Units) of Key Manufacturers in 2018

Figure Global Clay Coated Kraft Rlease Liner Major Players Product Production (K Units) (2013-2018)

Table Global Clay Coated Kraft Rlease Liner Production (K Units) of Key Manufacturers (2013-2018)

Table Global Clay Coated Kraft Rlease Liner Production Share by Manufacturers (2013-2018)

Figure 2017 Clay Coated Kraft Rlease Liner Production Share by Manufacturers
Figure 2017 Clay Coated Kraft Rlease Liner Production Share by Manufacturers
Figure Global Clay Coated Kraft Rlease Liner Major Players Product Revenue (Million USD) (2013-2018)

Table Global Clay Coated Kraft Rlease Liner Revenue (Million USD) by Manufacturers (2013-2018)

Table Global Clay Coated Kraft Rlease Liner Revenue Share by Manufacturers



(2013-2018)

Table 2017 Global Clay Coated Kraft Rlease Liner Revenue Share by Manufacturers Table 2018 Global Clay Coated Kraft Rlease Liner Revenue Share by Manufacturers Table Global Market Clay Coated Kraft Rlease Liner Average Price (USD/Unit) of Key Manufacturers (2013-2018)

Figure Global Market Clay Coated Kraft Rlease Liner Average Price (USD/Unit) of Key Manufacturers in 2017

Table Manufacturers Clay Coated Kraft Rlease Liner Manufacturing Base Distribution and Sales Area

Table Manufacturers Clay Coated Kraft Rlease Liner Product Category
Figure Clay Coated Kraft Rlease Liner Market Share of Top 3 Manufacturers
Figure Clay Coated Kraft Rlease Liner Market Share of Top 5 Manufacturers
Table Global Clay Coated Kraft Rlease Liner Capacity (K Units) by Region (2013-2018)

Figure Global Clay Coated Kraft Rlease Liner Capacity Market Share by Region (2013-2018)

Figure Global Clay Coated Kraft Rlease Liner Capacity Market Share by Region (2013-2018)

Figure 2017 Global Clay Coated Kraft Rlease Liner Capacity Market Share by Region Table Global Clay Coated Kraft Rlease Liner Production by Region (2013-2018) Figure Global Clay Coated Kraft Rlease Liner Production (K Units) by Region (2013-2018)

Figure Global Clay Coated Kraft Rlease Liner Production Market Share by Region (2013-2018)

Figure 2017 Global Clay Coated Kraft Rlease Liner Production Market Share by Region Table Global Clay Coated Kraft Rlease Liner Revenue (Million USD) by Region (2013-2018)

Table Global Clay Coated Kraft Rlease Liner Revenue Market Share by Region (2013-2018)

Figure Global Clay Coated Kraft Rlease Liner Revenue Market Share by Region (2013-2018)

Table 2017 Global Clay Coated Kraft Rlease Liner Revenue Market Share by Region Figure Global Clay Coated Kraft Rlease Liner Capacity, Production (K Units) and Growth Rate (2013-2018)

Table Global Clay Coated Kraft Rlease Liner Capacity, Production (K Units), Revenue (Million USD), Price (USD/Unit) and Gross Margin (2013-2018)

Table North America Clay Coated Kraft Rlease Liner Capacity, Production (K Units), Revenue (Million USD), Price (USD/Unit) and Gross Margin (2013-2018)

Table Europe Clay Coated Kraft Rlease Liner Capacity, Production (K Units), Revenue (Million USD), Price (USD/Unit) and Gross Margin (2013-2018)



Table China Clay Coated Kraft Rlease Liner Capacity, Production (K Units), Revenue (Million USD), Price (USD/Unit) and Gross Margin (2013-2018)

Table Japan Clay Coated Kraft Rlease Liner Capacity, Production (K Units), Revenue (Million USD), Price (USD/Unit) and Gross Margin (2013-2018)

Table Southeast Asia Clay Coated Kraft Rlease Liner Capacity, Production (K Units), Revenue (Million USD), Price (USD/Unit) and Gross Margin (2013-2018)

Table India Clay Coated Kraft Rlease Liner Capacity, Production (K Units), Revenue (Million USD), Price (USD/Unit) and Gross Margin (2013-2018)

Table Global Clay Coated Kraft Rlease Liner Consumption (K Units) Market by Region (2013-2018)

Table Global Clay Coated Kraft Rlease Liner Consumption Market Share by Region (2013-2018)

Figure Global Clay Coated Kraft Rlease Liner Consumption Market Share by Region (2013-2018)

Figure 2017 Global Clay Coated Kraft Rlease Liner Consumption (K Units) Market Share by Region

Table North America Clay Coated Kraft Rlease Liner Production, Consumption, Import & Export (K Units) (2013-2018)

Table Europe Clay Coated Kraft Rlease Liner Production, Consumption, Import & Export (K Units) (2013-2018)

Table China Clay Coated Kraft Rlease Liner Production, Consumption, Import & Export (K Units) (2013-2018)

Table Japan Clay Coated Kraft Rlease Liner Production, Consumption, Import & Export (K Units) (2013-2018)

Table Southeast Asia Clay Coated Kraft Rlease Liner Production, Consumption, Import & Export (K Units) (2013-2018)

Table India Clay Coated Kraft Rlease Liner Production, Consumption, Import & Export (K Units) (2013-2018)

Table Global Clay Coated Kraft Rlease Liner Production (K Units) by Type (2013-2018)

Table Global Clay Coated Kraft Rlease Liner Production Share by Type (2013-2018)

Figure Production Market Share of Clay Coated Kraft Rlease Liner by Type (2013-2018)

Figure 2017 Production Market Share of Clay Coated Kraft Rlease Liner by Type

Table Global Clay Coated Kraft Rlease Liner Revenue (Million USD) by Type (2013-2018)

Table Global Clay Coated Kraft Rlease Liner Revenue Share by Type (2013-2018) Figure Production Revenue Share of Clay Coated Kraft Rlease Liner by Type (2013-2018)

Figure 2017 Revenue Market Share of Clay Coated Kraft Rlease Liner by Type Table Global Clay Coated Kraft Rlease Liner Price (USD/Unit) by Type (2013-2018)



Figure Global Clay Coated Kraft Rlease Liner Production Growth by Type (2013-2018) Table Global Clay Coated Kraft Rlease Liner Consumption (K Units) by Application (2013-2018)

Table Global Clay Coated Kraft Rlease Liner Consumption Market Share by Application (2013-2018)

Figure Global Clay Coated Kraft Rlease Liner Consumption Market Share by Applications (2013-2018)

Figure Global Clay Coated Kraft Rlease Liner Consumption Market Share by Application in 2017

Table Global Clay Coated Kraft Rlease Liner Consumption Growth Rate by Application (2013-2018)

Figure Global Clay Coated Kraft Rlease Liner Consumption Growth Rate by Application (2013-2018)

Table Munksj? Basic Information, Manufacturing Base, Sales Area and Its Competitors Table Munksj? Clay Coated Kraft Rlease Liner Capacity, Production (K Units), Revenue (Million USD), Price (USD/Unit) and Gross Margin (2013-2018)

Figure Munksj? Clay Coated Kraft Rlease Liner Production Growth Rate (2013-2018)

Figure Munksj? Clay Coated Kraft Rlease Liner Production Market Share (2013-2018)

Figure Munksj? Clay Coated Kraft Rlease Liner Revenue Market Share (2013-2018)

Table Loparex Basic Information, Manufacturing Base, Sales Area and Its Competitors Table Loparex Clay Coated Kraft Rlease Liner Capacity, Production (K Units), Revenue (Million USD), Price (USD/Unit) and Gross Margin (2013-2018)

Figure Loparex Clay Coated Kraft Rlease Liner Production Growth Rate (2013-2018)

Figure Loparex Clay Coated Kraft Rlease Liner Production Market Share (2013-2018)

Figure Loparex Clay Coated Kraft Rlease Liner Revenue Market Share (2013-2018)

Table Expera Specialty Solutions Basic Information, Manufacturing Base, Sales Area and Its Competitors

Table Expera Specialty Solutions Clay Coated Kraft Rlease Liner Capacity, Production (K Units), Revenue (Million USD), Price (USD/Unit) and Gross Margin (2013-2018) Figure Expera Specialty Solutions Clay Coated Kraft Rlease Liner Production Growth Rate (2013-2018)

Figure Expera Specialty Solutions Clay Coated Kraft Rlease Liner Production Market Share (2013-2018)

Figure Expera Specialty Solutions Clay Coated Kraft Rlease Liner Revenue Market Share (2013-2018)

Table UPM Basic Information, Manufacturing Base, Sales Area and Its Competitors Table UPM Clay Coated Kraft Rlease Liner Capacity, Production (K Units), Revenue (Million USD), Price (USD/Unit) and Gross Margin (2013-2018)

Figure UPM Clay Coated Kraft Rlease Liner Production Growth Rate (2013-2018)



Figure UPM Clay Coated Kraft Rlease Liner Production Market Share (2013-2018)

Figure UPM Clay Coated Kraft Rlease Liner Revenue Market Share (2013-2018)

Table Mondi Basic Information, Manufacturing Base, Sales Area and Its Competitors

Table Mondi Clay Coated Kraft Rlease Liner Capacity, Production (K Units), Revenue (Million USD), Price (USD/Unit) and Gross Margin (2013-2018)

Figure Mondi Clay Coated Kraft Rlease Liner Production Growth Rate (2013-2018)

Figure Mondi Clay Coated Kraft Rlease Liner Production Market Share (2013-2018)

Figure Mondi Clay Coated Kraft Rlease Liner Revenue Market Share (2013-2018)

Table LINTEC Basic Information, Manufacturing Base, Sales Area and Its Competitors

Table LINTEC Clay Coated Kraft Rlease Liner Capacity, Production (K Units), Revenue (Million USD), Price (USD/Unit) and Gross Margin (2013-2018)

Figure LINTEC Clay Coated Kraft Rlease Liner Production Growth Rate (2013-2018)

Figure LINTEC Clay Coated Kraft Rlease Liner Production Market Share (2013-2018)

Figure LINTEC Clay Coated Kraft Rlease Liner Revenue Market Share (2013-2018)

Table Nordic Paper Basic Information, Manufacturing Base, Sales Area and Its Competitors

Table Nordic Paper Clay Coated Kraft Rlease Liner Capacity, Production (K Units),

Revenue (Million USD), Price (USD/Unit) and Gross Margin (2013-2018)

Figure Nordic Paper Clay Coated Kraft Rlease Liner Production Growth Rate (2013-2018)

Figure Nordic Paper Clay Coated Kraft Rlease Liner Production Market Share (2013-2018)

Figure Nordic Paper Clay Coated Kraft Rlease Liner Revenue Market Share (2013-2018)

Table Delfortgroup Basic Information, Manufacturing Base, Sales Area and Its Competitors

Table Delfortgroup Clay Coated Kraft Rlease Liner Capacity, Production (K Units),

Revenue (Million USD), Price (USD/Unit) and Gross Margin (2013-2018)

Figure Delfortgroup Clay Coated Kraft Rlease Liner Production Growth Rate (2013-2018)

Figure Delfortgroup Clay Coated Kraft Rlease Liner Production Market Share (2013-2018)

Figure Delfortgroup Clay Coated Kraft Rlease Liner Revenue Market Share (2013-2018) Table Xinfeng Group Basic Information, Manufacturing Base, Sales Area and Its Competitors

Table Xinfeng Group Clay Coated Kraft Rlease Liner Capacity, Production (K Units), Revenue (Million USD), Price (USD/Unit) and Gross Margin (2013-2018) Figure Xinfeng Group Clay Coated Kraft Rlease Liner Production Growth Rate (2013-2018)



Figure Xinfeng Group Clay Coated Kraft Rlease Liner Production Market Share (2013-2018)

Figure Xinfeng Group Clay Coated Kraft Rlease Liner Revenue Market Share (2013-2018)

Table Siliconature Basic Information, Manufacturing Base, Sales Area and Its Competitors

Table Siliconature Clay Coated Kraft Rlease Liner Capacity, Production (K Units),

Revenue (Million USD), Price (USD/Unit) and Gross Margin (2013-2018)

Figure Siliconature Clay Coated Kraft Rlease Liner Production Growth Rate (2013-2018)

Figure Siliconature Clay Coated Kraft Rlease Liner Production Market Share (2013-2018)

Figure Siliconature Clay Coated Kraft Rlease Liner Revenue Market Share (2013-2018)

Table Production Base and Market Concentration Rate of Raw Material

Figure Price Trend of Key Raw Materials

Table Key Suppliers of Raw Materials

Figure Manufacturing Cost Structure of Clay Coated Kraft Rlease Liner

Figure Manufacturing Process Analysis of Clay Coated Kraft Rlease Liner

Figure Clay Coated Kraft Rlease Liner Industrial Chain Analysis

Table Raw Materials Sources of Clay Coated Kraft Rlease Liner Major Manufacturers in 2017

Table Major Buyers of Clay Coated Kraft Rlease Liner

Table Distributors/Traders List

Figure Global Clay Coated Kraft Rlease Liner Capacity, Production (K Units) and Growth Rate Forecast (2018-2025)

Figure Global Clay Coated Kraft Rlease Liner Revenue (Million USD) and Growth Rate Forecast (2018-2025)

Figure Global Clay Coated Kraft Rlease Liner Price (Million USD) and Trend Forecast (2018-2025)

Table Global Clay Coated Kraft Rlease Liner Production (K Units) Forecast by Region (2018-2025)

Figure Global Clay Coated Kraft Rlease Liner Production Market Share Forecast by Region (2018-2025)

Table Global Clay Coated Kraft Rlease Liner Consumption (K Units) Forecast by Region (2018-2025)

Figure Global Clay Coated Kraft Rlease Liner Consumption Market Share Forecast by Region (2018-2025)

Figure North America Clay Coated Kraft Rlease Liner Production (K Units) and Growth Rate Forecast (2018-2025)



Figure North America Clay Coated Kraft Rlease Liner Revenue (Million USD) and Growth Rate Forecast (2018-2025)

Table North America Clay Coated Kraft Rlease Liner Production, Consumption, Export and Import (K Units) Forecast (2018-2025)

Figure Europe Clay Coated Kraft Rlease Liner Production (K Units) and Growth Rate Forecast (2018-2025)

Figure Europe Clay Coated Kraft Rlease Liner Revenue (Million USD) and Growth Rate Forecast (2018-2025)

Table Europe Clay Coated Kraft Rlease Liner Production, Consumption, Export and Import (K Units) Forecast (2018-2025)

Figure China Clay Coated Kraft Rlease Liner Production (K Units) and Growth Rate Forecast (2018-2025)

Figure China Clay Coated Kraft Rlease Liner Revenue (Million USD) and Growth Rate Forecast (2018-2025)

Table China Clay Coated Kraft Rlease Liner Production, Consumption, Export and Import (K Units) Forecast (2018-2025)

Figure Japan Clay Coated Kraft Rlease Liner Production (K Units) and Growth Rate Forecast (2018-2025)

Figure Japan Clay Coated Kraft Rlease Liner Revenue (Million USD) and Growth Rate Forecast (2018-2025)

Table Japan Clay Coated Kraft Rlease Liner Production, Consumption, Export and Import (K Units) Forecast (2018-2025)

Figure Southeast Asia Clay Coated Kraft Rlease Liner Production (K Units) and Growth Rate Forecast (2018-2025)

Figure Southeast Asia Clay Coated Kraft Rlease Liner Revenue (Million USD) and Growth Rate Forecast (2018-2025)

Table Southeast Asia Clay Coated Kraft Rlease Liner Production, Consumption, Export and Import (K Units) Forecast (2018-2025)

Figure India Clay Coated Kraft Rlease Liner Production (K Units) and Growth Rate Forecast (2018-2025)

Figure India Clay Coated Kraft Rlease Liner Revenue (Million USD) and Growth Rate Forecast (2018-2025)

Table India Clay Coated Kraft Rlease Liner Production, Consumption, Export and Import (K Units) Forecast (2018-2025)

Table Global Clay Coated Kraft Rlease Liner Production (K Units) Forecast by Type (2018-2025)

Figure Global Clay Coated Kraft Rlease Liner Production (K Units) Forecast by Type (2018-2025)

Table Global Clay Coated Kraft Rlease Liner Revenue (Million USD) Forecast by Type



(2018-2025)

Figure Global Clay Coated Kraft Rlease Liner Revenue Market Share Forecast by Type (2018-2025)

Table Global Clay Coated Kraft Rlease Liner Price Forecast by Type (2018-2025)

Table Global Clay Coated Kraft Rlease Liner Consumption (K Units) Forecast by Application (2018-2025)

Figure Global Clay Coated Kraft Rlease Liner Consumption (K Units) Forecast by Application (2018-2025)

Table Research Programs/Design for This Report

Figure Bottom-up and Top-down Approaches for This Report

Figure Data Triangulation

Table Key Data Information from Secondary Sources

Table Key Data Information from Primary Source



#### I would like to order

Product name: Global Clay Coated Kraft Rlease Liner Market Research Report 2018

Product link: https://marketpublishers.com/r/G6D67FD181EQEN.html

Price: US\$ 2,900.00 (Single User License / Electronic Delivery)

If you want to order Corporate License or Hard Copy, please, contact our Customer

Service:

info@marketpublishers.com

#### **Payment**

First name: Last name:

To pay by Credit Card (Visa, MasterCard, American Express, PayPal), please, click button on product page <a href="https://marketpublishers.com/r/G6D67FD181EQEN.html">https://marketpublishers.com/r/G6D67FD181EQEN.html</a>

To pay by Wire Transfer, please, fill in your contact details in the form below:

Email:	
Company:	
Address:	
City:	
Zip code:	
Country:	
Tel:	
Fax:	
Your message:	
	**All fields are required
	Custumer signature

Please, note that by ordering from marketpublishers.com you are agreeing to our Terms & Conditions at <a href="https://marketpublishers.com/docs/terms.html">https://marketpublishers.com/docs/terms.html</a>

To place an order via fax simply print this form, fill in the information below and fax the completed form to +44 20 7900 3970