

Global Circular Saw Blades Sales Market Report 2018

https://marketpublishers.com/r/G7DB1668B79EN.html

Date: June 2018

Pages: 123

Price: US\$ 4,000.00 (Single User License)

ID: G7DB1668B79EN

Abstracts

This report studies the global Circular Saw Blades market status and forecast, categorizes the global Circular Saw Blades market size (value & volume) by key players, type, application, and region.

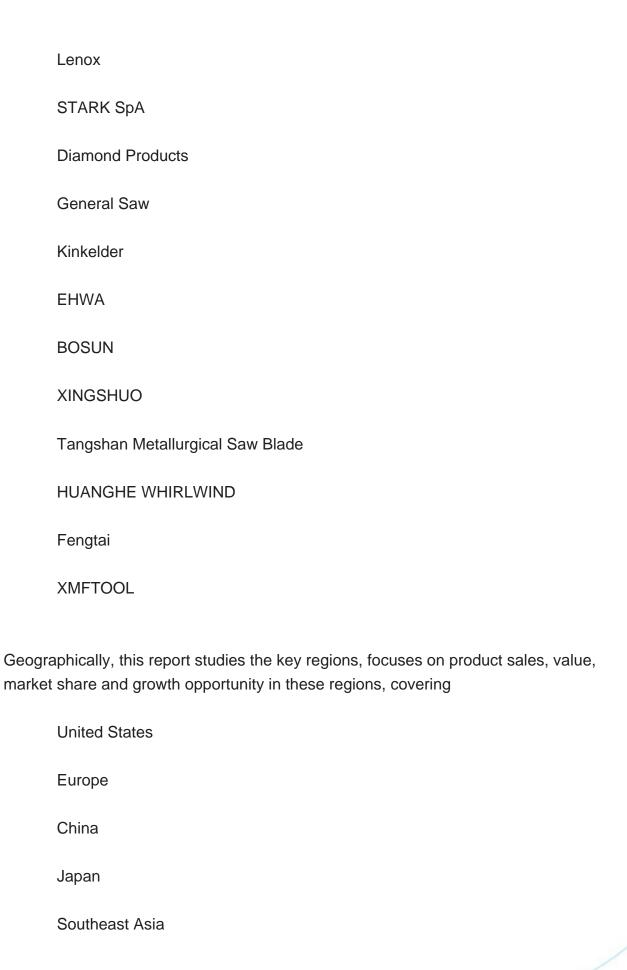
This report focuses on the top players in North America, Europe, China, Japan, Southeast Asia India and Other regions (Middle East & Africa, Central & South America).

The global Circular Saw Blades market is valued at million US\$ in 2017 and will reach million US\$ by the end of 2025, growing at a CAGR of during 2018-2025.

The major players covered in this report

Freud
AKE
PILANA
Leuco
Dimar
Wagen(Ferrotec)
KANEFUSA
LEITZ
Skiltools(Bosch)

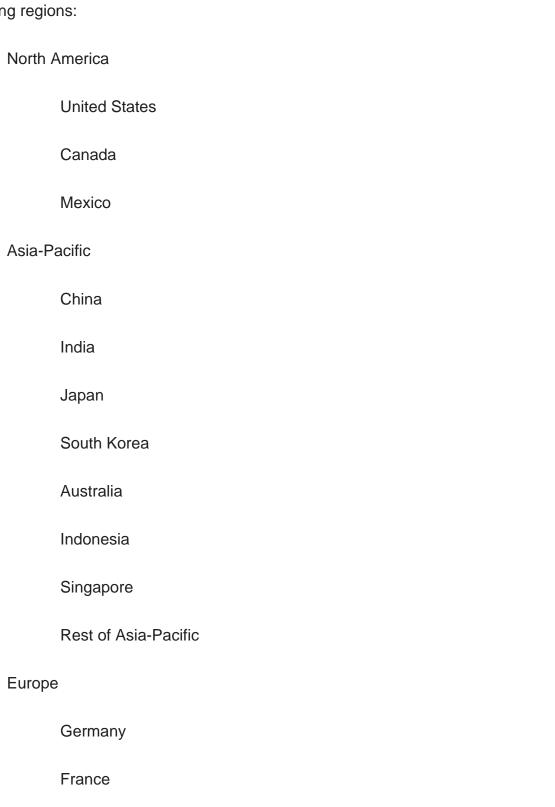






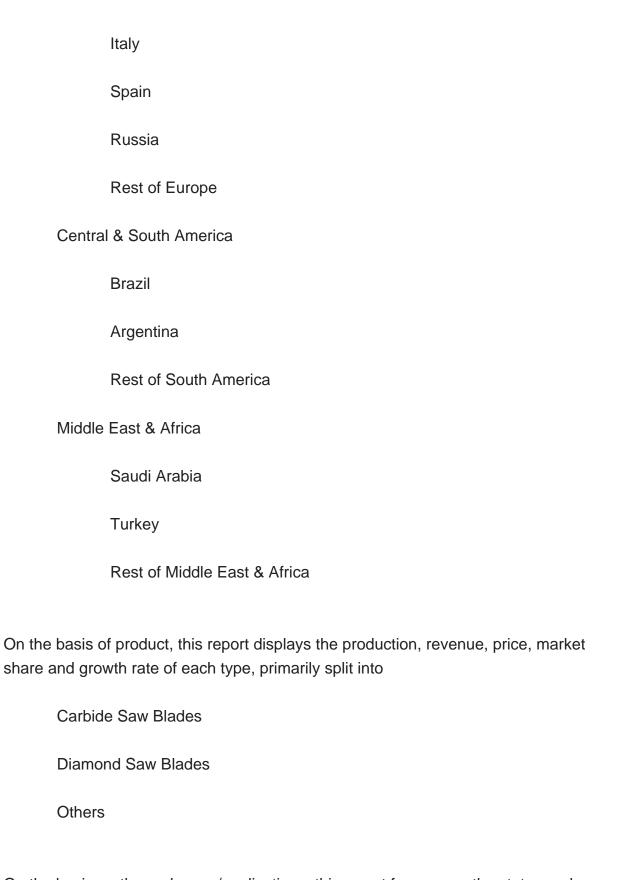
India

We can also provide the customized separate regional or country-level reports, for the following regions:



UK





On the basis on the end users/applications, this report focuses on the status and outlook for major applications/end users, sales volume, market share and growth rate for each application, including



Wood and Wood-based Materials Cutting

Metal Materials Cutting

Stone Cutting

Others

The study objectives of this report are:

To analyze and study the global Circular Saw Blades sales, value, status (2013-2017) and forecast (2018-2025);

To analyze the top players in North America, Europe, China, Japan, Southeast Asia and India, to study the sales, value and market share of top players in these regions.

Focuses on the key Circular Saw Blades players, to study the sales, value, market share and development plans in future.

Focuses on the global key manufacturers, to define, describe and analyze the market competition landscape, SWOT analysis.

To define, describe and forecast the market by type, application and region.

To analyze the global and key regions market potential and advantage, opportunity and challenge, restraints and risks.

To identify significant trends and factors driving or inhibiting the market growth.

To analyze the opportunities in the market for stakeholders by identifying the high growth segments.

To strategically analyze each submarket with respect to individual growth trend and their contribution to the market

To analyze competitive developments such as expansions, agreements, new product launches, and acquisitions in the market



To strategically profile the key players and comprehensively analyze their growth strategies.

In this study, the years considered to estimate the market size of Circular Saw Blades are as follows:

History Year: 2013-2017

Base Year: 2017

cai. 2017

Estimated Year: 2018

Forecast Year 2018 to 2025

For the data information by region, company, type and application, 2017 is considered as the base year. Whenever data information was unavailable for the base year, the prior year has been considered.

Key Stakeholders

Circular Saw Blades Manufacturers

Circular Saw Blades Distributors/Traders/Wholesalers

Circular Saw Blades Subcomponent Manufacturers

Industry Association

Downstream Vendors

Available Customizations

With the given market data, QYResearch offers customizations according to the company's specific needs. The following customization options are available for the report:

Regional and country-level analysis of the Circular Saw Blades market, by end-use. Detailed analysis and profiles of additional market players.



Contents

Global Circular Saw Blades Sales Market Report 2018

1 CIRCULAR SAW BLADES MARKET OVERVIEW

- 1.1 Product Overview and Scope of Circular Saw Blades
- 1.2 Classification of Circular Saw Blades by Product Category
- 1.2.1 Global Circular Saw Blades Market Size (Sales) Comparison by Type (2013-2025)
- 1.2.2 Global Circular Saw Blades Market Size (Sales) Market Share by Type (Product Category) in 2017
 - 1.2.3 Carbide Saw Blades
 - 1.2.4 Diamond Saw Blades
 - 1.2.5 Others
- 1.3 Global Circular Saw Blades Market by Application/End Users
- 1.3.1 Global Circular Saw Blades Sales (Volume) and Market Share Comparison by Application (2013-2025)
 - 1.3.1 Wood and Wood-based Materials Cutting
 - 1.3.2 Metal Materials Cutting
 - 1.3.3 Stone Cutting
 - 1.3.4 Others
- 1.4 Global Circular Saw Blades Market by Region
- 1.4.1 Global Circular Saw Blades Market Size (Value) Comparison by Region (2013-2025)
 - 1.4.2 United States Circular Saw Blades Status and Prospect (2013-2025)
 - 1.4.3 Europe Circular Saw Blades Status and Prospect (2013-2025)
 - 1.4.4 China Circular Saw Blades Status and Prospect (2013-2025)
 - 1.4.5 Japan Circular Saw Blades Status and Prospect (2013-2025)
- 1.4.6 Southeast Asia Circular Saw Blades Status and Prospect (2013-2025)
- 1.4.7 India Circular Saw Blades Status and Prospect (2013-2025)
- 1.5 Global Market Size (Value and Volume) of Circular Saw Blades (2013-2025)
 - 1.5.1 Global Circular Saw Blades Sales and Growth Rate (2013-2025)
 - 1.5.2 Global Circular Saw Blades Revenue and Growth Rate (2013-2025)

2 GLOBAL CIRCULAR SAW BLADES COMPETITION BY PLAYERS/SUPPLIERS, TYPE AND APPLICATION

2.1 Global Circular Saw Blades Market Competition by Players/Suppliers



- 2.1.1 Global Circular Saw Blades Sales and Market Share of Key Players/Suppliers (2013-2018)
- 2.1.2 Global Circular Saw Blades Revenue and Share by Players/Suppliers (2013-2018)
- 2.2 Global Circular Saw Blades (Volume and Value) by Type
- 2.2.1 Global Circular Saw Blades Sales and Market Share by Type (2013-2018)
- 2.2.2 Global Circular Saw Blades Revenue and Market Share by Type (2013-2018)
- 2.3 Global Circular Saw Blades (Volume and Value) by Region
 - 2.3.1 Global Circular Saw Blades Sales and Market Share by Region (2013-2018)
 - 2.3.2 Global Circular Saw Blades Revenue and Market Share by Region (2013-2018)
- 2.4 Global Circular Saw Blades (Volume) by Application

3 UNITED STATES CIRCULAR SAW BLADES (VOLUME, VALUE AND SALES PRICE)

- 3.1 United States Circular Saw Blades Sales and Value (2013-2018)
 - 3.1.1 United States Circular Saw Blades Sales and Growth Rate (2013-2018)
 - 3.1.2 United States Circular Saw Blades Revenue and Growth Rate (2013-2018)
 - 3.1.3 United States Circular Saw Blades Sales Price Trend (2013-2018)
- 3.2 United States Circular Saw Blades Sales Volume and Market Share by Players (2013-2018)
- 3.3 United States Circular Saw Blades Sales Volume and Market Share by Type (2013-2018)
- 3.4 United States Circular Saw Blades Sales Volume and Market Share by Application (2013-2018)

4 EUROPE CIRCULAR SAW BLADES (VOLUME, VALUE AND SALES PRICE)

- 4.1 Europe Circular Saw Blades Sales and Value (2013-2018)
 - 4.1.1 Europe Circular Saw Blades Sales and Growth Rate (2013-2018)
- 4.1.2 Europe Circular Saw Blades Revenue and Growth Rate (2013-2018)
- 4.1.3 Europe Circular Saw Blades Sales Price Trend (2013-2018)
- 4.2 Europe Circular Saw Blades Sales Volume and Market Share by Players (2013-2018)
- 4.3 Europe Circular Saw Blades Sales Volume and Market Share by Type (2013-2018)
- 4.4 Europe Circular Saw Blades Sales Volume and Market Share by Application (2013-2018)

5 CHINA CIRCULAR SAW BLADES (VOLUME, VALUE AND SALES PRICE)



- 5.1 China Circular Saw Blades Sales and Value (2013-2018)
 - 5.1.1 China Circular Saw Blades Sales and Growth Rate (2013-2018)
 - 5.1.2 China Circular Saw Blades Revenue and Growth Rate (2013-2018)
 - 5.1.3 China Circular Saw Blades Sales Price Trend (2013-2018)
- 5.2 China Circular Saw Blades Sales Volume and Market Share by Players (2013-2018)
- 5.3 China Circular Saw Blades Sales Volume and Market Share by Type (2013-2018)
- 5.4 China Circular Saw Blades Sales Volume and Market Share by Application (2013-2018)

6 JAPAN CIRCULAR SAW BLADES (VOLUME, VALUE AND SALES PRICE)

- 6.1 Japan Circular Saw Blades Sales and Value (2013-2018)
 - 6.1.1 Japan Circular Saw Blades Sales and Growth Rate (2013-2018)
 - 6.1.2 Japan Circular Saw Blades Revenue and Growth Rate (2013-2018)
 - 6.1.3 Japan Circular Saw Blades Sales Price Trend (2013-2018)
- 6.2 Japan Circular Saw Blades Sales Volume and Market Share by Players (2013-2018)
- 6.3 Japan Circular Saw Blades Sales Volume and Market Share by Type (2013-2018)
- 6.4 Japan Circular Saw Blades Sales Volume and Market Share by Application (2013-2018)

7 SOUTHEAST ASIA CIRCULAR SAW BLADES (VOLUME, VALUE AND SALES PRICE)

- 7.1 Southeast Asia Circular Saw Blades Sales and Value (2013-2018)
 - 7.1.1 Southeast Asia Circular Saw Blades Sales and Growth Rate (2013-2018)
 - 7.1.2 Southeast Asia Circular Saw Blades Revenue and Growth Rate (2013-2018)
 - 7.1.3 Southeast Asia Circular Saw Blades Sales Price Trend (2013-2018)
- 7.2 Southeast Asia Circular Saw Blades Sales Volume and Market Share by Players (2013-2018)
- 7.3 Southeast Asia Circular Saw Blades Sales Volume and Market Share by Type (2013-2018)
- 7.4 Southeast Asia Circular Saw Blades Sales Volume and Market Share by Application (2013-2018)

8 INDIA CIRCULAR SAW BLADES (VOLUME, VALUE AND SALES PRICE)

8.1 India Circular Saw Blades Sales and Value (2013-2018)



- 8.1.1 India Circular Saw Blades Sales and Growth Rate (2013-2018)
- 8.1.2 India Circular Saw Blades Revenue and Growth Rate (2013-2018)
- 8.1.3 India Circular Saw Blades Sales Price Trend (2013-2018)
- 8.2 India Circular Saw Blades Sales Volume and Market Share by Players (2013-2018)
- 8.3 India Circular Saw Blades Sales Volume and Market Share by Type (2013-2018)
- 8.4 India Circular Saw Blades Sales Volume and Market Share by Application (2013-2018)

9 GLOBAL CIRCULAR SAW BLADES PLAYERS/SUPPLIERS PROFILES AND SALES DATA

- 9.1 Freud
 - 9.1.1 Company Basic Information, Manufacturing Base and Competitors
 - 9.1.2 Circular Saw Blades Product Category, Application and Specification
 - 9.1.2.1 Product A
 - 9.1.2.2 Product B
- 9.1.3 Freud Circular Saw Blades Sales, Revenue, Price and Gross Margin (2013-2018)
 - 9.1.4 Main Business/Business Overview
- 9.2 AKE
 - 9.2.1 Company Basic Information, Manufacturing Base and Competitors
 - 9.2.2 Circular Saw Blades Product Category, Application and Specification
 - 9.2.2.1 Product A
 - 9.2.2.2 Product B
 - 9.2.3 AKE Circular Saw Blades Sales, Revenue, Price and Gross Margin (2013-2018)
 - 9.2.4 Main Business/Business Overview
- 9.3 PILANA
 - 9.3.1 Company Basic Information, Manufacturing Base and Competitors
 - 9.3.2 Circular Saw Blades Product Category, Application and Specification
 - 9.3.2.1 Product A
 - 9.3.2.2 Product B
- 9.3.3 PILANA Circular Saw Blades Sales, Revenue, Price and Gross Margin (2013-2018)
 - 9.3.4 Main Business/Business Overview
- 9.4 Leuco
 - 9.4.1 Company Basic Information, Manufacturing Base and Competitors
 - 9.4.2 Circular Saw Blades Product Category, Application and Specification
 - 9.4.2.1 Product A
 - 9.4.2.2 Product B



- 9.4.3 Leuco Circular Saw Blades Sales, Revenue, Price and Gross Margin (2013-2018)
- 9.4.4 Main Business/Business Overview
- 9.5 Dimar
 - 9.5.1 Company Basic Information, Manufacturing Base and Competitors
 - 9.5.2 Circular Saw Blades Product Category, Application and Specification
 - 9.5.2.1 Product A
 - 9.5.2.2 Product B
- 9.5.3 Dimar Circular Saw Blades Sales, Revenue, Price and Gross Margin (2013-2018)
- 9.5.4 Main Business/Business Overview
- 9.6 Wagen(Ferrotec)
 - 9.6.1 Company Basic Information, Manufacturing Base and Competitors
 - 9.6.2 Circular Saw Blades Product Category, Application and Specification
 - 9.6.2.1 Product A
 - 9.6.2.2 Product B
- 9.6.3 Wagen(Ferrotec) Circular Saw Blades Sales, Revenue, Price and Gross Margin (2013-2018)
 - 9.6.4 Main Business/Business Overview
- 9.7 KANEFUSA
 - 9.7.1 Company Basic Information, Manufacturing Base and Competitors
 - 9.7.2 Circular Saw Blades Product Category, Application and Specification
 - 9.7.2.1 Product A
 - 9.7.2.2 Product B
- 9.7.3 KANEFUSA Circular Saw Blades Sales, Revenue, Price and Gross Margin (2013-2018)
 - 9.7.4 Main Business/Business Overview
- 9.8 LEITZ
 - 9.8.1 Company Basic Information, Manufacturing Base and Competitors
 - 9.8.2 Circular Saw Blades Product Category, Application and Specification
 - 9.8.2.1 Product A
 - 9.8.2.2 Product B
- 9.8.3 LEITZ Circular Saw Blades Sales, Revenue, Price and Gross Margin (2013-2018)
 - 9.8.4 Main Business/Business Overview
- 9.9 Skiltools(Bosch)
 - 9.9.1 Company Basic Information, Manufacturing Base and Competitors
 - 9.9.2 Circular Saw Blades Product Category, Application and Specification
 - 9.9.2.1 Product A



- 9.9.2.2 Product B
- 9.9.3 Skiltools(Bosch) Circular Saw Blades Sales, Revenue, Price and Gross Margin (2013-2018)
 - 9.9.4 Main Business/Business Overview
- 9.10 Lenox
 - 9.10.1 Company Basic Information, Manufacturing Base and Competitors
 - 9.10.2 Circular Saw Blades Product Category, Application and Specification
 - 9.10.2.1 Product A
 - 9.10.2.2 Product B
- 9.10.3 Lenox Circular Saw Blades Sales, Revenue, Price and Gross Margin (2013-2018)
 - 9.10.4 Main Business/Business Overview
- 9.11 STARK SpA
- 9.12 Diamond Products
- 9.13 General Saw
- 9.14 Kinkelder
- 9.15 EHWA
- **9.16 BOSUN**
- 9.17 XINGSHUO
- 9.18 Tangshan Metallurgical Saw Blade
- 9.19 HUANGHE WHIRLWIND
- 9.20 Fengtai
- 9.21 XMFTOOL

10 CIRCULAR SAW BLADES MAUFACTURING COST ANALYSIS

- 10.1 Circular Saw Blades Key Raw Materials Analysis
 - 10.1.1 Key Raw Materials
 - 10.1.2 Price Trend of Key Raw Materials
 - 10.1.3 Key Suppliers of Raw Materials
 - 10.1.4 Market Concentration Rate of Raw Materials
- 10.2 Proportion of Manufacturing Cost Structure
 - 10.2.1 Raw Materials
 - 10.2.2 Labor Cost
 - 10.2.3 Manufacturing Process Analysis of Circular Saw Blades
- 10.3 Manufacturing Process Analysis of Circular Saw Blades

11 INDUSTRIAL CHAIN, SOURCING STRATEGY AND DOWNSTREAM BUYERS



- 11.1 Circular Saw Blades Industrial Chain Analysis
- 11.2 Upstream Raw Materials Sourcing
- 11.3 Raw Materials Sources of Circular Saw Blades Major Manufacturers in 2017
- 11.4 Downstream Buyers

12 MARKETING STRATEGY ANALYSIS, DISTRIBUTORS/TRADERS

- 12.1 Marketing Channel
 - 12.1.1 Direct Marketing
 - 12.1.2 Indirect Marketing
 - 12.1.3 Marketing Channel Development Trend
- 12.2 Market Positioning
 - 12.2.1 Pricing Strategy
 - 12.2.2 Brand Strategy
 - 12.2.3 Target Client
- 12.3 Distributors/Traders List

13 MARKET EFFECT FACTORS ANALYSIS

- 13.1 Technology Progress/Risk
 - 13.1.1 Substitutes Threat
 - 13.1.2 Technology Progress in Related Industry
- 13.2 Consumer Needs/Customer Preference Change
- 13.3 Economic/Political Environmental Change

14 GLOBAL CIRCULAR SAW BLADES MARKET FORECAST (2018-2025)

- 14.1 Global Circular Saw Blades Sales Volume, Revenue and Price Forecast (2018-2025)
- 14.1.1 Global Circular Saw Blades Sales Volume and Growth Rate Forecast (2018-2025)
 - 14.1.2 Global Circular Saw Blades Revenue and Growth Rate Forecast (2018-2025)
 - 14.1.3 Global Circular Saw Blades Price and Trend Forecast (2018-2025)
- 14.2 Global Circular Saw Blades Sales Volume, Revenue and Growth Rate Forecast by Region (2018-2025)
- 14.2.1 Global Circular Saw Blades Sales Volume and Growth Rate Forecast by Regions (2018-2025)
- 14.2.2 Global Circular Saw Blades Revenue and Growth Rate Forecast by Regions (2018-2025)



- 14.2.3 United States Circular Saw Blades Sales Volume, Revenue and Growth Rate Forecast (2018-2025)
- 14.2.4 Europe Circular Saw Blades Sales Volume, Revenue and Growth Rate Forecast (2018-2025)
- 14.2.5 China Circular Saw Blades Sales Volume, Revenue and Growth Rate Forecast (2018-2025)
- 14.2.6 Japan Circular Saw Blades Sales Volume, Revenue and Growth Rate Forecast (2018-2025)
- 14.2.7 Southeast Asia Circular Saw Blades Sales Volume, Revenue and Growth Rate Forecast (2018-2025)
- 14.2.8 India Circular Saw Blades Sales Volume, Revenue and Growth Rate Forecast (2018-2025)
- 14.3 Global Circular Saw Blades Sales Volume, Revenue and Price Forecast by Type (2018-2025)
 - 14.3.1 Global Circular Saw Blades Sales Forecast by Type (2018-2025)
 - 14.3.2 Global Circular Saw Blades Revenue Forecast by Type (2018-2025)
 - 14.3.3 Global Circular Saw Blades Price Forecast by Type (2018-2025)
- 14.4 Global Circular Saw Blades Sales Volume Forecast by Application (2018-2025)

15 RESEARCH FINDINGS AND CONCLUSION

16 APPENDIX

- 16.1 Methodology/Research Approach
 - 16.1.1 Research Programs/Design
 - 16.1.2 Market Size Estimation
 - 16.1.3 Market Breakdown and Data Triangulation
- 16.2 Data Source
 - 16.2.1 Secondary Sources
 - 16.2.2 Primary Sources
- 16.3 Disclaimer

The report requires updating with new data and is sent in 2-3 business days after order is placed.



List Of Tables

LIST OF TABLES AND FIGURES

Figure Product Picture of Circular Saw Blades

Figure Global Circular Saw Blades Sales Volume Comparison (10 Pcs) by Type (2013-2025)

Figure Global Circular Saw Blades Sales Volume Market Share by Type (Product Category) in 2017

Figure Carbide Saw Blades Product Picture

Figure Diamond Saw Blades Product Picture

Figure Others Product Picture

Figure Global Circular Saw Blades Sales Comparison (10 Pcs) by Application (2013-2025)

Figure Global Sales Market Share of Circular Saw Blades by Application in 2017

Figure Wood and Wood-based Materials Cutting Examples

Table Key Downstream Customer in Wood and Wood-based Materials Cutting

Figure Metal Materials Cutting Examples

Table Key Downstream Customer in Metal Materials Cutting

Figure Stone Cutting Examples

Table Key Downstream Customer in Stone Cutting

Figure Others Examples

Table Key Downstream Customer in Others

Figure Global Circular Saw Blades Market Size (Million USD) by Regions (2013-2025)

Figure United States Circular Saw Blades Revenue (Million USD) and Growth Rate (2013-2025)

Figure Europe Circular Saw Blades Revenue (Million USD) and Growth Rate (2013-2025)

Figure China Circular Saw Blades Revenue (Million USD) and Growth Rate (2013-2025)

Figure Japan Circular Saw Blades Revenue (Million USD) and Growth Rate (2013-2025)

Figure Southeast Asia Circular Saw Blades Revenue (Million USD) and Growth Rate (2013-2025)

Figure India Circular Saw Blades Revenue (Million USD) and Growth Rate (2013-2025) Figure Global Circular Saw Blades Sales Volume (10 Pcs) and Growth Rate

(2013-2025)

Figure Global Circular Saw Blades Revenue (Million USD) and Growth Rate (2013-2025)



Figure Global Market Major Players Circular Saw Blades Sales Volume (10 Pcs) (2013-2018)

Table Global Circular Saw Blades Sales (10 Pcs) of Key Players/Suppliers (2013-2018)

Table Global Circular Saw Blades Sales Share by Players/Suppliers (2013-2018)

Figure 2017 Circular Saw Blades Sales Share by Players/Suppliers

Figure 2017 Circular Saw Blades Sales Share by Players/Suppliers

Figure Global Circular Saw Blades Revenue (Million USD) by Players/Suppliers (2013-2018)

Table Global Circular Saw Blades Revenue (Million USD) by Players/Suppliers (2013-2018)

Table Global Circular Saw Blades Revenue Share by Players/Suppliers (2013-2018)

Table 2017 Global Circular Saw Blades Revenue Share by Players

Table 2017 Global Circular Saw Blades Revenue Share by Players

Table Global Circular Saw Blades Sales (10 Pcs) and Market Share by Type (2013-2018)

Table Global Circular Saw Blades Sales Share (10 Pcs) by Type (2013-2018)

Figure Sales Market Share of Circular Saw Blades by Type (2013-2018)

Figure Global Circular Saw Blades Sales Growth Rate by Type (2013-2018)

Table Global Circular Saw Blades Revenue (Million USD) and Market Share by Type (2013-2018)

Table Global Circular Saw Blades Revenue Share by Type (2013-2018)

Figure Revenue Market Share of Circular Saw Blades by Type (2013-2018)

Figure Global Circular Saw Blades Revenue Growth Rate by Type (2013-2018)

Table Global Circular Saw Blades Sales Volume (10 Pcs) and Market Share by Region (2013-2018)

Table Global Circular Saw Blades Sales Share by Region (2013-2018)

Figure Sales Market Share of Circular Saw Blades by Region (2013-2018)

Figure Global Circular Saw Blades Sales Growth Rate by Region in 2017

Table Global Circular Saw Blades Revenue (Million USD) and Market Share by Region (2013-2018)

Table Global Circular Saw Blades Revenue Share (%) by Region (2013-2018)

Figure Revenue Market Share of Circular Saw Blades by Region (2013-2018)

Figure Global Circular Saw Blades Revenue Growth Rate by Region in 2017

Table Global Circular Saw Blades Revenue (Million USD) and Market Share by Region (2013-2018)

Table Global Circular Saw Blades Revenue Share (%) by Region (2013-2018)

Figure Revenue Market Share of Circular Saw Blades by Region (2013-2018)

Figure Global Circular Saw Blades Revenue Market Share by Region in 2017

Table Global Circular Saw Blades Sales Volume (10 Pcs) and Market Share by



Application (2013-2018)

Table Global Circular Saw Blades Sales Share (%) by Application (2013-2018)

Figure Sales Market Share of Circular Saw Blades by Application (2013-2018)

Figure Global Circular Saw Blades Sales Market Share by Application (2013-2018)

Figure United States Circular Saw Blades Sales (10 Pcs) and Growth Rate (2013-2018)

Figure United States Circular Saw Blades Revenue (Million USD) and Growth Rate (2013-2018)

Figure United States Circular Saw Blades Sales Price (USD/Pcs) Trend (2013-2018)

Table United States Circular Saw Blades Sales Volume (10 Pcs) by Players (2013-2018)

Table United States Circular Saw Blades Sales Volume Market Share by Players (2013-2018)

Figure United States Circular Saw Blades Sales Volume Market Share by Players in 2017

Table United States Circular Saw Blades Sales Volume (10 Pcs) by Type (2013-2018) Table United States Circular Saw Blades Sales Volume Market Share by Type (2013-2018)

Figure United States Circular Saw Blades Sales Volume Market Share by Type in 2017 Table United States Circular Saw Blades Sales Volume (10 Pcs) by Application (2013-2018)

Table United States Circular Saw Blades Sales Volume Market Share by Application (2013-2018)

Figure United States Circular Saw Blades Sales Volume Market Share by Application in 2017

Figure Europe Circular Saw Blades Sales (10 Pcs) and Growth Rate (2013-2018) Figure Europe Circular Saw Blades Revenue (Million USD) and Growth Rate (2013-2018)

Figure Europe Circular Saw Blades Sales Price (USD/Pcs) Trend (2013-2018)

Table Europe Circular Saw Blades Sales Volume (10 Pcs) by Players (2013-2018)

Table Europe Circular Saw Blades Sales Volume Market Share by Players (2013-2018)

Figure Europe Circular Saw Blades Sales Volume Market Share by Players in 2017

Table Europe Circular Saw Blades Sales Volume (10 Pcs) by Type (2013-2018)

Table Europe Circular Saw Blades Sales Volume Market Share by Type (2013-2018)

Figure Europe Circular Saw Blades Sales Volume Market Share by Type in 2017

Table Europe Circular Saw Blades Sales Volume (10 Pcs) by Application (2013-2018)

Table Europe Circular Saw Blades Sales Volume Market Share by Application (2013-2018)

Figure Europe Circular Saw Blades Sales Volume Market Share by Application in 2017 Figure China Circular Saw Blades Sales (10 Pcs) and Growth Rate (2013-2018)



Figure China Circular Saw Blades Revenue (Million USD) and Growth Rate (2013-2018)

Figure China Circular Saw Blades Sales Price (USD/Pcs) Trend (2013-2018)
Table China Circular Saw Blades Sales Volume (10 Pcs) by Players (2013-2018)
Table China Circular Saw Blades Sales Volume Market Share by Players (2013-2018)
Figure China Circular Saw Blades Sales Volume Market Share by Players in 2017
Table China Circular Saw Blades Sales Volume (10 Pcs) by Type (2013-2018)
Table China Circular Saw Blades Sales Volume Market Share by Type (2013-2018)
Figure China Circular Saw Blades Sales Volume Market Share by Type in 2017
Table China Circular Saw Blades Sales Volume (10 Pcs) by Application (2013-2018)
Table China Circular Saw Blades Sales Volume Market Share by Application (2013-2018)

Figure China Circular Saw Blades Sales Volume Market Share by Application in 2017 Figure Japan Circular Saw Blades Sales (10 Pcs) and Growth Rate (2013-2018) Figure Japan Circular Saw Blades Revenue (Million USD) and Growth Rate (2013-2018)

Figure Japan Circular Saw Blades Sales Price (USD/Pcs) Trend (2013-2018)
Table Japan Circular Saw Blades Sales Volume (10 Pcs) by Players (2013-2018)
Table Japan Circular Saw Blades Sales Volume Market Share by Players (2013-2018)
Figure Japan Circular Saw Blades Sales Volume Market Share by Players in 2017
Table Japan Circular Saw Blades Sales Volume (10 Pcs) by Type (2013-2018)
Table Japan Circular Saw Blades Sales Volume Market Share by Type (2013-2018)
Figure Japan Circular Saw Blades Sales Volume Market Share by Type in 2017
Table Japan Circular Saw Blades Sales Volume (10 Pcs) by Application (2013-2018)
Table Japan Circular Saw Blades Sales Volume Market Share by Application (2013-2018)

Figure Japan Circular Saw Blades Sales Volume Market Share by Application in 2017 Figure Southeast Asia Circular Saw Blades Sales (10 Pcs) and Growth Rate (2013-2018)

Figure Southeast Asia Circular Saw Blades Revenue (Million USD) and Growth Rate (2013-2018)

Figure Southeast Asia Circular Saw Blades Sales Price (USD/Pcs) Trend (2013-2018) Table Southeast Asia Circular Saw Blades Sales Volume (10 Pcs) by Players (2013-2018)

Table Southeast Asia Circular Saw Blades Sales Volume Market Share by Players (2013-2018)

Figure Southeast Asia Circular Saw Blades Sales Volume Market Share by Players in 2017

Table Southeast Asia Circular Saw Blades Sales Volume (10 Pcs) by Type (2013-2018)



Table Southeast Asia Circular Saw Blades Sales Volume Market Share by Type (2013-2018)

Figure Southeast Asia Circular Saw Blades Sales Volume Market Share by Type in 2017

Table Southeast Asia Circular Saw Blades Sales Volume (10 Pcs) by Application (2013-2018)

Table Southeast Asia Circular Saw Blades Sales Volume Market Share by Application (2013-2018)

Figure Southeast Asia Circular Saw Blades Sales Volume Market Share by Application in 2017

Figure India Circular Saw Blades Sales (10 Pcs) and Growth Rate (2013-2018)

Figure India Circular Saw Blades Revenue (Million USD) and Growth Rate (2013-2018)

Figure India Circular Saw Blades Sales Price (USD/Pcs) Trend (2013-2018)

Table India Circular Saw Blades Sales Volume (10 Pcs) by Players (2013-2018)

Table India Circular Saw Blades Sales Volume Market Share by Players (2013-2018)

Figure India Circular Saw Blades Sales Volume Market Share by Players in 2017

Table India Circular Saw Blades Sales Volume (10 Pcs) by Type (2013-2018)

Table India Circular Saw Blades Sales Volume Market Share by Type (2013-2018)

Figure India Circular Saw Blades Sales Volume Market Share by Type in 2017

Table India Circular Saw Blades Sales Volume (10 Pcs) by Application (2013-2018)

Table India Circular Saw Blades Sales Volume Market Share by Application (2013-2018)

Figure India Circular Saw Blades Sales Volume Market Share by Application in 2017 Table Freud Basic Information List

Table Freud Circular Saw Blades Sales (10 Pcs), Revenue (Million USD), Price (USD/Pcs) and Gross Margin (2013-2018)

Figure Freud Circular Saw Blades Sales Growth Rate (2013-2018)

Figure Freud Circular Saw Blades Sales Global Market Share (2013-2018)

Figure Freud Circular Saw Blades Revenue Global Market Share (2013-2018)

Table AKE Basic Information List

Table AKE Circular Saw Blades Sales (10 Pcs), Revenue (Million USD), Price (USD/Pcs) and Gross Margin (2013-2018)

Figure AKE Circular Saw Blades Sales Growth Rate (2013-2018)

Figure AKE Circular Saw Blades Sales Global Market Share (2013-2018)

Figure AKE Circular Saw Blades Revenue Global Market Share (2013-2018)

Table PILANA Basic Information List

Table PILANA Circular Saw Blades Sales (10 Pcs), Revenue (Million USD), Price (USD/Pcs) and Gross Margin (2013-2018)

Figure PILANA Circular Saw Blades Sales Growth Rate (2013-2018)



Figure PILANA Circular Saw Blades Sales Global Market Share (2013-2018

Figure PILANA Circular Saw Blades Revenue Global Market Share (2013-2018)

Table Leuco Basic Information List

Table Leuco Circular Saw Blades Sales (10 Pcs), Revenue (Million USD), Price (USD/Pcs) and Gross Margin (2013-2018)

Figure Leuco Circular Saw Blades Sales Growth Rate (2013-2018)

Figure Leuco Circular Saw Blades Sales Global Market Share (2013-2018)

Figure Leuco Circular Saw Blades Revenue Global Market Share (2013-2018)

Table Dimar Basic Information List

Table Dimar Circular Saw Blades Sales (10 Pcs), Revenue (Million USD), Price (USD/Pcs) and Gross Margin (2013-2018)

Figure Dimar Circular Saw Blades Sales Growth Rate (2013-2018)

Figure Dimar Circular Saw Blades Sales Global Market Share (2013-2018)

Figure Dimar Circular Saw Blades Revenue Global Market Share (2013-2018)

Table Wagen(Ferrotec) Basic Information List

Table Wagen(Ferrotec) Circular Saw Blades Sales (10 Pcs), Revenue (Million USD),

Price (USD/Pcs) and Gross Margin (2013-2018)

Figure Wagen(Ferrotec) Circular Saw Blades Sales Growth Rate (2013-2018)

Figure Wagen(Ferrotec) Circular Saw Blades Sales Global Market Share (2013-2018

Figure Wagen(Ferrotec) Circular Saw Blades Revenue Global Market Share (2013-2018)

Table KANEFUSA Basic Information List

Table KANEFUSA Circular Saw Blades Sales (10 Pcs), Revenue (Million USD), Price (USD/Pcs) and Gross Margin (2013-2018)

Figure KANEFUSA Circular Saw Blades Sales Growth Rate (2013-2018)

Figure KANEFUSA Circular Saw Blades Sales Global Market Share (2013-2018)

Figure KANEFUSA Circular Saw Blades Revenue Global Market Share (2013-2018)

Table LEITZ Basic Information List

Table LEITZ Circular Saw Blades Sales (10 Pcs), Revenue (Million USD), Price (USD/Pcs) and Gross Margin (2013-2018)

Figure LEITZ Circular Saw Blades Sales Growth Rate (2013-2018)

Figure LEITZ Circular Saw Blades Sales Global Market Share (2013-2018

Figure LEITZ Circular Saw Blades Revenue Global Market Share (2013-2018)

Table Skiltools(Bosch) Basic Information List

Table Skiltools(Bosch) Circular Saw Blades Sales (10 Pcs), Revenue (Million USD),

Price (USD/Pcs) and Gross Margin (2013-2018)

Figure Skiltools(Bosch) Circular Saw Blades Sales Growth Rate (2013-2018)

Figure Skiltools(Bosch) Circular Saw Blades Sales Global Market Share (2013-2018)

Figure Skiltools(Bosch) Circular Saw Blades Revenue Global Market Share



(2013-2018)

Table Lenox Basic Information List

Table Lenox Circular Saw Blades Sales (10 Pcs), Revenue (Million USD), Price (USD/Pcs) and Gross Margin (2013-2018)

Figure Lenox Circular Saw Blades Sales Growth Rate (2013-2018)

Figure Lenox Circular Saw Blades Sales Global Market Share (2013-2018)

Figure Lenox Circular Saw Blades Revenue Global Market Share (2013-2018)

Table STARK SpA Basic Information List

Table Diamond Products Basic Information List

Table General Saw Basic Information List

Table Kinkelder Basic Information List

Table EHWA Basic Information List

Table BOSUN Basic Information List

Table XINGSHUO Basic Information List

Table Tangshan Metallurgical Saw Blade Basic Information List

Table HUANGHE WHIRLWIND Basic Information List

Table Fengtai Basic Information List

Table XMFTOOL Basic Information List

Table Production Base and Market Concentration Rate of Raw Material

Figure Price Trend of Key Raw Materials

Table Key Suppliers of Raw Materials

Figure Manufacturing Cost Structure of Circular Saw Blades

Figure Manufacturing Process Analysis of Circular Saw Blades

Figure Circular Saw Blades Industrial Chain Analysis

Table Raw Materials Sources of Circular Saw Blades Major Players in 2017

Table Major Buyers of Circular Saw Blades

Table Distributors/Traders List

Figure Global Circular Saw Blades Sales Volume (10 Pcs) and Growth Rate Forecast (2018-2025)

Figure Global Circular Saw Blades Revenue (Million USD) and Growth Rate Forecast (2018-2025)

Figure Global Circular Saw Blades Price (USD/Pcs) and Trend Forecast (2018-2025)

Table Global Circular Saw Blades Sales Volume (10 Pcs) Forecast by Regions (2018-2025)

Figure Global Circular Saw Blades Sales Volume Market Share Forecast by Regions (2018-2025)

Figure Global Circular Saw Blades Sales Volume Market Share Forecast by Regions in 2025

Table Global Circular Saw Blades Revenue (Million USD) Forecast by Regions



(2018-2025)

Figure Global Circular Saw Blades Revenue Market Share Forecast by Regions (2018-2025)

Figure Global Circular Saw Blades Revenue Market Share Forecast by Regions in 2025 Figure United States Circular Saw Blades Sales Volume (10 Pcs) and Growth Rate Forecast (2018-2025)

Figure United States Circular Saw Blades Revenue (Million USD) and Growth Rate Forecast (2018-2025)

Figure Europe Circular Saw Blades Sales Volume (10 Pcs) and Growth Rate Forecast (2018-2025)

Figure Europe Circular Saw Blades Revenue and Growth Rate Forecast (2018-2025) Figure China Circular Saw Blades Sales Volume (10 Pcs) and Growth Rate Forecast (2018-2025)

Figure China Circular Saw Blades Revenue (Million USD) and Growth Rate Forecast (2018-2025)

Figure Japan Circular Saw Blades Sales Volume (10 Pcs) and Growth Rate Forecast (2018-2025)

Figure Japan Circular Saw Blades Revenue (Million USD) and Growth Rate Forecast (2018-2025)

Figure Southeast Asia Circular Saw Blades Sales Volume (10 Pcs) and Growth Rate Forecast (2018-2025)

Figure Southeast Asia Circular Saw Blades Revenue (Million USD) and Growth Rate Forecast (2018-2025)

Figure India Circular Saw Blades Sales Volume (10 Pcs) and Growth Rate Forecast (2018-2025)

Figure India Circular Saw Blades Revenue (Million USD) and Growth Rate Forecast (2018-2025)

Table Global Circular Saw Blades Sales (10 Pcs) Forecast by Type (2018-2025) Figure Global Circular Saw Blades Sales Volume Market Share Forecast by Type (2018-2025)

Table Global Circular Saw Blades Revenue (Million USD) Forecast by Type (2018-2025)

Figure Global Circular Saw Blades Revenue Market Share Forecast by Type (2018-2025)

Table Global Circular Saw Blades Price (USD/Pcs) Forecast by Type (2018-2025)
Table Global Circular Saw Blades Sales (10 Pcs) Forecast by Application (2018-2025)
Figure Global Circular Saw Blades Sales Market Share Forecast by Application (2018-2025)

Table Research Programs/Design for This Report



Figure Bottom-up and Top-down Approaches for This Report Figure Data Triangulation Table Key Data Information from Secondary Sources Table Key Data Information from Primary Sources



I would like to order

Product name: Global Circular Saw Blades Sales Market Report 2018

Product link: https://marketpublishers.com/r/G7DB1668B79EN.html

Price: US\$ 4,000.00 (Single User License / Electronic Delivery)

If you want to order Corporate License or Hard Copy, please, contact our Customer

Service:

info@marketpublishers.com

Payment

To pay by Credit Card (Visa, MasterCard, American Express, PayPal), please, click button on product page https://marketpublishers.com/r/G7DB1668B79EN.html

To pay by Wire Transfer, please, fill in your contact details in the form below:

First name:		
Last name:		
Email:		
Company:		
Address:		
City:		
Zip code:		
Country:		
Tel:		
Fax:		
Your message:		
	**All fields are required	
	Custumer signature	

Please, note that by ordering from marketpublishers.com you are agreeing to our Terms & Conditions at https://marketpublishers.com/docs/terms.html

To place an order via fax simply print this form, fill in the information below and fax the completed form to +44 20 7900 3970