

Global Cardiovascular and Soft Tissue Repair Patches Market Professional Survey Report 2018

https://marketpublishers.com/r/G12A3EB0588EN.html

Date: June 2018

Pages: 124

Price: US\$ 3,500.00 (Single User License)

ID: G12A3EB0588EN

Abstracts

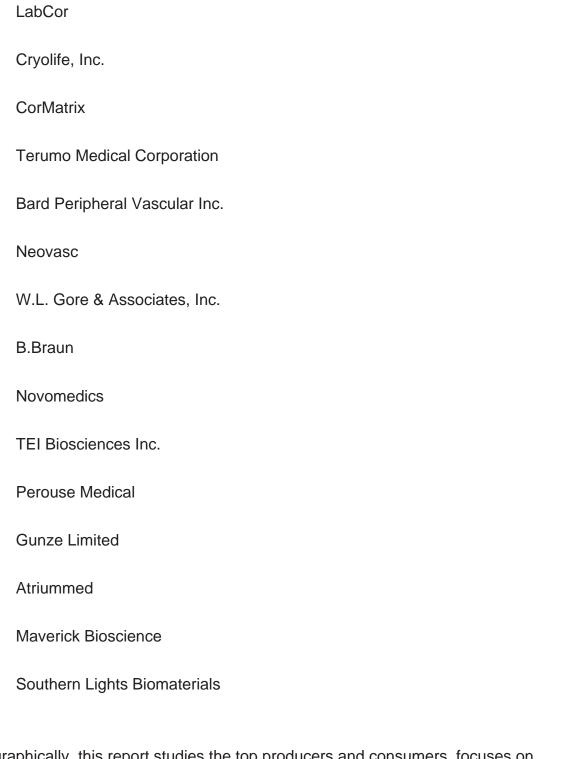
This report studies the global Cardiovascular and Soft Tissue Repair Patches market status and forecast, categorizes the global Cardiovascular and Soft Tissue Repair Patches market size (value & volume) by manufacturers, type, application, and region. This report focuses on the top manufacturers in North America, Europe, Japan, China, India, Southeast Asia and other regions (Central & South America, and Middle East & Africa).

The global Cardiovascular and Soft Tissue Repair Patches market is valued at xx million US\$ in 2017 and is expected to reach xx million US\$ by the end of 2025, growing at a CAGR of xx.x % between 2018 and 2025.

The major manufacturers covered in this report

Baxter
Admedus
St Jude Medical
LeMaitre Vascular Inc.
Biointegral Surgical, Inc.
Edwards Life Sciences Corporation
Glycar SA Pty Ltd.



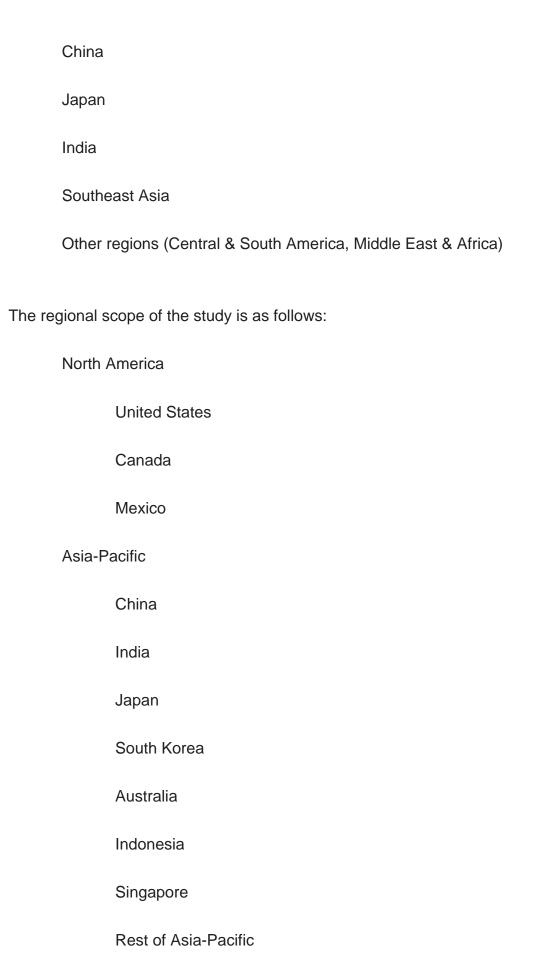


Geographically, this report studies the top producers and consumers, focuses on product capacity, production, value, consumption, market share and growth opportunity in these key regions, covering

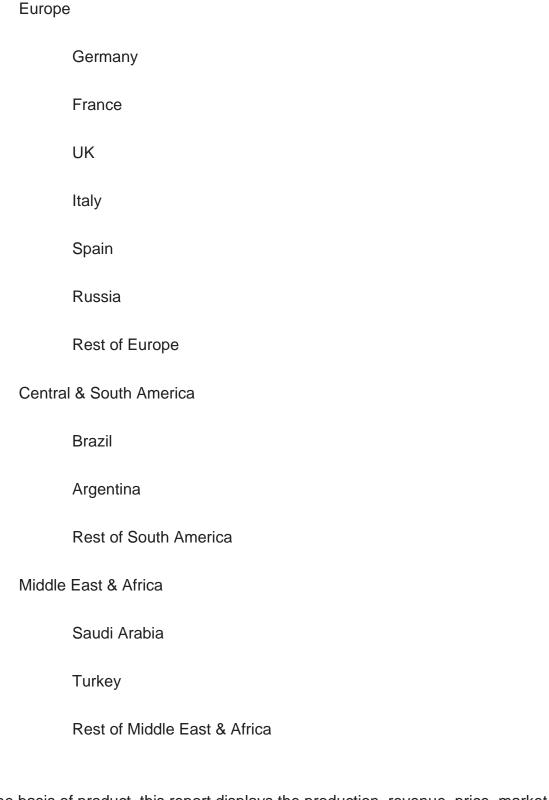
North America

Europe









On the basis of product, this report displays the production, revenue, price, market share and growth rate of each type, primarily split into

ePTFE



Tiggue	Engineered	Material
113345	LIIGIIIEEIEG	ivialtiiai

Other

By Application, the market can be split into

Vascular Repair

Pericardial Repair

Dural Repair

Soft Tissue Repair

The study objectives of this report are:

To analyze and study the global Cardiovascular and Soft Tissue Repair Patches capacity, production, value, consumption, status (2013-2017) and forecast (2018-2025);

Focuses on the key Cardiovascular and Soft Tissue Repair Patches manufacturers, to study the capacity, production, value, market share and development plans in future.

Focuses on the global key manufacturers, to define, describe and analyze the market competition landscape, SWOT analysis.

To define, describe and forecast the market by type, application and region.

To analyze the global and key regions market potential and advantage, opportunity and challenge, restraints and risks.

To identify significant trends and factors driving or inhibiting the market growth.

To analyze the opportunities in the market for stakeholders by identifying the high growth segments.



To strategically analyze each submarket with respect to individual growth trend and their contribution to the market.

To analyze competitive developments such as expansions, agreements, new product launches, and acquisitions in the market.

To strategically profile the key players and comprehensively analyze their growth strategies.

In this study, the years considered to estimate the market size of Cardiovascular and Soft Tissue Repair Patches are as follows:

History Year: 2013-2017

Base Year: 2017

Estimated Year: 2018

Forecast Year 2018 to 2025

For the data information by region, company, type and application, 2017 is considered as the base year. Whenever data information was unavailable for the base year, the prior year has been considered.

Key Stakeholders

Cardiovascular and Soft Tissue Repair Patches Manufacturers

Cardiovascular and Soft Tissue Repair Patches Distributors/Traders/Wholesalers Cardiovascular and Soft Tissue Repair Patches Subcomponent Manufacturers Industry Association

Downstream Vendors

Available Customizations

With the given market data, QYResearch offers customizations according to the company's specific needs. The following customization options are available for the report:

Regional and country-level analysis of the Cardiovascular and Soft Tissue Repair Patches market, by end-use.

Detailed analysis and profiles of additional market players.



Contents

Global Cardiovascular and Soft Tissue Repair Patches Market Professional Survey Report 2018

1 INDUSTRY OVERVIEW OF CARDIOVASCULAR AND SOFT TISSUE REPAIR PATCHES

- 1.1 Definition and Specifications of Cardiovascular and Soft Tissue Repair Patches
 - 1.1.1 Definition of Cardiovascular and Soft Tissue Repair Patches
 - 1.1.2 Specifications of Cardiovascular and Soft Tissue Repair Patches
- 1.2 Classification of Cardiovascular and Soft Tissue Repair Patches
 - 1.2.1 ePTFE
 - 1.2.2 Tissue Engineered Material
 - 1.2.3 Other
- 1.3 Applications of Cardiovascular and Soft Tissue Repair Patches
 - 1.3.1 Vascular Repair
 - 1.3.2 Pericardial Repair
 - 1.3.3 Dural Repair
 - 1.3.4 Soft Tissue Repair
- 1.4 Market Segment by Regions
 - 1.4.1 North America
 - 1.4.2 Europe
 - 1.4.3 China
 - 1.4.4 Japan
 - 1.4.5 Southeast Asia
 - 1.4.6 India

2 MANUFACTURING COST STRUCTURE ANALYSIS OF CARDIOVASCULAR AND SOFT TISSUE REPAIR PATCHES

- 2.1 Raw Material and Suppliers
- 2.2 Manufacturing Cost Structure Analysis of Cardiovascular and Soft Tissue Repair Patches
- 2.3 Manufacturing Process Analysis of Cardiovascular and Soft Tissue Repair Patches
- 2.4 Industry Chain Structure of Cardiovascular and Soft Tissue Repair Patches

3 TECHNICAL DATA AND MANUFACTURING PLANTS ANALYSIS OF CARDIOVASCULAR AND SOFT TISSUE REPAIR PATCHES



- 3.1 Capacity and Commercial Production Date of Global Cardiovascular and Soft Tissue Repair Patches Major Manufacturers in 2017
- 3.2 Manufacturing Plants Distribution of Global Cardiovascular and Soft Tissue Repair Patches Major Manufacturers in 2017
- 3.3 R&D Status and Technology Source of Global Cardiovascular and Soft Tissue Repair Patches Major Manufacturers in 2017
- 3.4 Raw Materials Sources Analysis of Global Cardiovascular and Soft Tissue Repair Patches Major Manufacturers in 2017

4 GLOBAL CARDIOVASCULAR AND SOFT TISSUE REPAIR PATCHES OVERALL MARKET OVERVIEW

- 4.1 2013-2018E Overall Market Analysis
- 4.2 Capacity Analysis
- 4.2.1 2013-2018E Global Cardiovascular and Soft Tissue Repair Patches Capacity and Growth Rate Analysis
- 4.2.2 2017 Cardiovascular and Soft Tissue Repair Patches Capacity Analysis (Company Segment)
- 4.3 Sales Analysis
- 4.3.1 2013-2018E Global Cardiovascular and Soft Tissue Repair Patches Sales and Growth Rate Analysis
- 4.3.2 2017 Cardiovascular and Soft Tissue Repair Patches Sales Analysis (Company Segment)
- 4.4 Sales Price Analysis
- 4.4.1 2013-2018E Global Cardiovascular and Soft Tissue Repair Patches Sales Price
- 4.4.2 2017 Cardiovascular and Soft Tissue Repair Patches Sales Price Analysis (Company Segment)

5 CARDIOVASCULAR AND SOFT TISSUE REPAIR PATCHES REGIONAL MARKET ANALYSIS

- 5.1 North America Cardiovascular and Soft Tissue Repair Patches Market Analysis
 - 5.1.1 North America Cardiovascular and Soft Tissue Repair Patches Market Overview
- 5.1.2 North America 2013-2018E Cardiovascular and Soft Tissue Repair Patches Local Supply, Import, Export, Local Consumption Analysis
- 5.1.3 North America 2013-2018E Cardiovascular and Soft Tissue Repair Patches Sales Price Analysis
 - 5.1.4 North America 2017 Cardiovascular and Soft Tissue Repair Patches Market



Share Analysis

- 5.2 Europe Cardiovascular and Soft Tissue Repair Patches Market Analysis
 - 5.2.1 Europe Cardiovascular and Soft Tissue Repair Patches Market Overview
- 5.2.2 Europe 2013-2018E Cardiovascular and Soft Tissue Repair Patches Local Supply, Import, Export, Local Consumption Analysis
- 5.2.3 Europe 2013-2018E Cardiovascular and Soft Tissue Repair Patches Sales Price Analysis
- 5.2.4 Europe 2017 Cardiovascular and Soft Tissue Repair Patches Market Share Analysis
- 5.3 China Cardiovascular and Soft Tissue Repair Patches Market Analysis
 - 5.3.1 China Cardiovascular and Soft Tissue Repair Patches Market Overview
- 5.3.2 China 2013-2018E Cardiovascular and Soft Tissue Repair Patches Local Supply, Import, Export, Local Consumption Analysis
- 5.3.3 China 2013-2018E Cardiovascular and Soft Tissue Repair Patches Sales Price Analysis
- 5.3.4 China 2017 Cardiovascular and Soft Tissue Repair Patches Market Share Analysis
- 5.4 Japan Cardiovascular and Soft Tissue Repair Patches Market Analysis
 - 5.4.1 Japan Cardiovascular and Soft Tissue Repair Patches Market Overview
- 5.4.2 Japan 2013-2018E Cardiovascular and Soft Tissue Repair Patches Local Supply, Import, Export, Local Consumption Analysis
- 5.4.3 Japan 2013-2018E Cardiovascular and Soft Tissue Repair Patches Sales Price Analysis
- 5.4.4 Japan 2017 Cardiovascular and Soft Tissue Repair Patches Market Share Analysis
- 5.5 Southeast Asia Cardiovascular and Soft Tissue Repair Patches Market Analysis
- 5.5.1 Southeast Asia Cardiovascular and Soft Tissue Repair Patches Market Overview
- 5.5.2 Southeast Asia 2013-2018E Cardiovascular and Soft Tissue Repair Patches Local Supply, Import, Export, Local Consumption Analysis
- 5.5.3 Southeast Asia 2013-2018E Cardiovascular and Soft Tissue Repair Patches Sales Price Analysis
- 5.5.4 Southeast Asia 2017 Cardiovascular and Soft Tissue Repair Patches Market Share Analysis
- 5.6 India Cardiovascular and Soft Tissue Repair Patches Market Analysis
- 5.6.1 India Cardiovascular and Soft Tissue Repair Patches Market Overview
- 5.6.2 India 2013-2018E Cardiovascular and Soft Tissue Repair Patches Local Supply, Import, Export, Local Consumption Analysis
- 5.6.3 India 2013-2018E Cardiovascular and Soft Tissue Repair Patches Sales Price Analysis



5.6.4 India 2017 Cardiovascular and Soft Tissue Repair Patches Market Share Analysis

6 GLOBAL 2013-2018E CARDIOVASCULAR AND SOFT TISSUE REPAIR PATCHES SEGMENT MARKET ANALYSIS (BY TYPE)

- 6.1 Global 2013-2018E Cardiovascular and Soft Tissue Repair Patches Sales by Type
- 6.2 Different Types of Cardiovascular and Soft Tissue Repair Patches Product Interview Price Analysis
- 6.3 Different Types of Cardiovascular and Soft Tissue Repair Patches Product Driving Factors Analysis
- 6.3.1 ePTFE of Cardiovascular and Soft Tissue Repair Patches Growth Driving Factor Analysis
- 6.3.2 Tissue Engineered Material of Cardiovascular and Soft Tissue Repair Patches Growth Driving Factor Analysis
- 6.3.3 Other of Cardiovascular and Soft Tissue Repair Patches Growth Driving Factor Analysis

7 GLOBAL 2013-2018E CARDIOVASCULAR AND SOFT TISSUE REPAIR PATCHES SEGMENT MARKET ANALYSIS (BY APPLICATION)

- 7.1 Global 2013-2018E Cardiovascular and Soft Tissue Repair Patches Consumption by Application
- 7.2 Different Application of Cardiovascular and Soft Tissue Repair Patches Product Interview Price Analysis
- 7.3 Different Application of Cardiovascular and Soft Tissue Repair Patches Product Driving Factors Analysis
- 7.3.1 Vascular Repair of Cardiovascular and Soft Tissue Repair Patches Growth Driving Factor Analysis
- 7.3.2 Pericardial Repair of Cardiovascular and Soft Tissue Repair Patches Growth Driving Factor Analysis
- 7.3.3 Dural Repair of Cardiovascular and Soft Tissue Repair Patches Growth Driving Factor Analysis
- 7.3.4 Soft Tissue Repair of Cardiovascular and Soft Tissue Repair Patches Growth Driving Factor Analysis

8 MAJOR MANUFACTURERS ANALYSIS OF CARDIOVASCULAR AND SOFT TISSUE REPAIR PATCHES



- 8.1 Baxter
 - 8.1.1 Company Profile
 - 8.1.2 Product Picture and Specifications
 - 8.1.2.1 Product A
 - 8.1.2.2 Product B
- 8.1.3 Baxter 2017 Cardiovascular and Soft Tissue Repair Patches Sales, Ex-factory Price, Revenue, Gross Margin Analysis
- 8.1.4 Baxter 2017 Cardiovascular and Soft Tissue Repair Patches Business Region Distribution Analysis
- 8.2 Admedus
 - 8.2.1 Company Profile
 - 8.2.2 Product Picture and Specifications
 - 8.2.2.1 Product A
 - 8.2.2.2 Product B
- 8.2.3 Admedus 2017 Cardiovascular and Soft Tissue Repair Patches Sales, Ex-factory Price, Revenue, Gross Margin Analysis
- 8.2.4 Admedus 2017 Cardiovascular and Soft Tissue Repair Patches Business Region Distribution Analysis
- 8.3 St Jude Medical
 - 8.3.1 Company Profile
 - 8.3.2 Product Picture and Specifications
 - 8.3.2.1 Product A
 - 8.3.2.2 Product B
- 8.3.3 St Jude Medical 2017 Cardiovascular and Soft Tissue Repair Patches Sales, Exfactory Price, Revenue, Gross Margin Analysis
- 8.3.4 St Jude Medical 2017 Cardiovascular and Soft Tissue Repair Patches Business Region Distribution Analysis
- 8.4 LeMaitre Vascular Inc.
 - 8.4.1 Company Profile
 - 8.4.2 Product Picture and Specifications
 - 8.4.2.1 Product A
 - 8.4.2.2 Product B
- 8.4.3 LeMaitre Vascular Inc. 2017 Cardiovascular and Soft Tissue Repair Patches Sales, Ex-factory Price, Revenue, Gross Margin Analysis
- 8.4.4 LeMaitre Vascular Inc. 2017 Cardiovascular and Soft Tissue Repair Patches Business Region Distribution Analysis
- 8.5 Biointegral Surgical, Inc.
 - 8.5.1 Company Profile
 - 8.5.2 Product Picture and Specifications



- 8.5.2.1 Product A
- 8.5.2.2 Product B
- 8.5.3 Biointegral Surgical, Inc. 2017 Cardiovascular and Soft Tissue Repair Patches Sales, Ex-factory Price, Revenue, Gross Margin Analysis
- 8.5.4 Biointegral Surgical, Inc. 2017 Cardiovascular and Soft Tissue Repair Patches Business Region Distribution Analysis
- 8.6 Edwards Life Sciences Corporation
 - 8.6.1 Company Profile
 - 8.6.2 Product Picture and Specifications
 - 8.6.2.1 Product A
 - 8.6.2.2 Product B
- 8.6.3 Edwards Life Sciences Corporation 2017 Cardiovascular and Soft Tissue Repair Patches Sales, Ex-factory Price, Revenue, Gross Margin Analysis
- 8.6.4 Edwards Life Sciences Corporation 2017 Cardiovascular and Soft Tissue Repair Patches Business Region Distribution Analysis
- 8.7 Glycar SA Pty Ltd.
 - 8.7.1 Company Profile
 - 8.7.2 Product Picture and Specifications
 - 8.7.2.1 Product A
 - 8.7.2.2 Product B
- 8.7.3 Glycar SA Pty Ltd. 2017 Cardiovascular and Soft Tissue Repair Patches Sales, Ex-factory Price, Revenue, Gross Margin Analysis
- 8.7.4 Glycar SA Pty Ltd. 2017 Cardiovascular and Soft Tissue Repair Patches Business Region Distribution Analysis
- 8.8 LabCor
 - 8.8.1 Company Profile
 - 8.8.2 Product Picture and Specifications
 - 8.8.2.1 Product A
 - 8.8.2.2 Product B
- 8.8.3 LabCor 2017 Cardiovascular and Soft Tissue Repair Patches Sales, Ex-factory Price, Revenue, Gross Margin Analysis
- 8.8.4 LabCor 2017 Cardiovascular and Soft Tissue Repair Patches Business Region Distribution Analysis
- 8.9 Cryolife, Inc.
 - 8.9.1 Company Profile
 - 8.9.2 Product Picture and Specifications
 - 8.9.2.1 Product A
 - 8.9.2.2 Product B
 - 8.9.3 Cryolife, Inc. 2017 Cardiovascular and Soft Tissue Repair Patches Sales, Ex-



factory Price, Revenue, Gross Margin Analysis

- 8.9.4 Cryolife, Inc. 2017 Cardiovascular and Soft Tissue Repair Patches Business Region Distribution Analysis
- 8.10 CorMatrix
 - 8.10.1 Company Profile
 - 8.10.2 Product Picture and Specifications
 - 8.10.2.1 Product A
 - 8.10.2.2 Product B
- 8.10.3 CorMatrix 2017 Cardiovascular and Soft Tissue Repair Patches Sales, Exfactory Price, Revenue, Gross Margin Analysis
- 8.10.4 CorMatrix 2017 Cardiovascular and Soft Tissue Repair Patches Business Region Distribution Analysis
- 8.11 Terumo Medical Corporation
- 8.12 Bard Peripheral Vascular Inc.
- 8.13 Neovasc
- 8.14 W.L. Gore & Associates, Inc.
- 8.15 B.Braun
- 8.16 Novomedics
- 8.17 TEI Biosciences Inc.
- 8.18 Perouse Medical
- 8.19 Gunze Limited
- 8.20 Atriummed
- 8.21 Mayerick Bioscience
- 8.22 Southern Lights Biomaterials

9 DEVELOPMENT TREND OF ANALYSIS OF CARDIOVASCULAR AND SOFT TISSUE REPAIR PATCHES MARKET

- 9.1 Global Cardiovascular and Soft Tissue Repair Patches Market Trend Analysis
- 9.1.1 Global 2018-2025 Cardiovascular and Soft Tissue Repair Patches Market Size (Volume and Value) Forecast
- 9.1.2 Global 2018-2025 Cardiovascular and Soft Tissue Repair Patches Sales Price Forecast
- 9.2 Cardiovascular and Soft Tissue Repair Patches Regional Market Trend
- 9.2.1 North America 2018-2025 Cardiovascular and Soft Tissue Repair Patches Consumption Forecast
- 9.2.2 Europe 2018-2025 Cardiovascular and Soft Tissue Repair Patches Consumption Forecast
 - 9.2.3 China 2018-2025 Cardiovascular and Soft Tissue Repair Patches Consumption



Forecast

- 9.2.4 Japan 2018-2025 Cardiovascular and Soft Tissue Repair Patches Consumption Forecast
- 9.2.5 Southeast Asia 2018-2025 Cardiovascular and Soft Tissue Repair Patches Consumption Forecast
- 9.2.6 India 2018-2025 Cardiovascular and Soft Tissue Repair Patches Consumption Forecast
- 9.3 Cardiovascular and Soft Tissue Repair Patches Market Trend (Product Type)
- 9.4 Cardiovascular and Soft Tissue Repair Patches Market Trend (Application)

10 CARDIOVASCULAR AND SOFT TISSUE REPAIR PATCHES MARKETING TYPE ANALYSIS

- 10.1 Cardiovascular and Soft Tissue Repair Patches Regional Marketing Type Analysis
- 10.2 Cardiovascular and Soft Tissue Repair Patches International Trade Type Analysis
- 10.3 Traders or Distributors with Contact Information of Cardiovascular and Soft Tissue Repair Patches by Region
- 10.4 Cardiovascular and Soft Tissue Repair Patches Supply Chain Analysis

11 CONSUMERS ANALYSIS OF CARDIOVASCULAR AND SOFT TISSUE REPAIR PATCHES

- 11.1 Consumer 1 Analysis
- 11.2 Consumer 2 Analysis
- 11.3 Consumer 3 Analysis
- 11.4 Consumer 4 Analysis

12 CONCLUSION OF THE GLOBAL CARDIOVASCULAR AND SOFT TISSUE REPAIR PATCHES MARKET PROFESSIONAL SURVEY REPORT 2017

Methodology Analyst Introduction Data Source

The report requires updating with new data and is sent in 2-3 business days after order is placed.



List Of Tables

LIST OF TABLES AND FIGURES

Figure Picture of Cardiovascular and Soft Tissue Repair Patches

Table Product Specifications of Cardiovascular and Soft Tissue Repair Patches

Table Classification of Cardiovascular and Soft Tissue Repair Patches

Figure Global Production Market Share of Cardiovascular and Soft Tissue Repair

Patches by Type in 2017

Figure ePTFE Picture

Table Major Manufacturers of ePTFE

Figure Tissue Engineered Material Picture

Table Major Manufacturers of Tissue Engineered Material

Figure Other Picture

Table Major Manufacturers of Other

Table Applications of Cardiovascular and Soft Tissue Repair Patches

Figure Global Consumption Volume Market Share of Cardiovascular and Soft Tissue

Repair Patches by Application in 2017

Figure Vascular Repair Examples

Table Major Consumers in Vascular Repair

Figure Pericardial Repair Examples

Table Major Consumers in Pericardial Repair

Figure Dural Repair Examples

Table Major Consumers in Dural Repair

Figure Soft Tissue Repair Examples

Table Major Consumers in Soft Tissue Repair

Figure Market Share of Cardiovascular and Soft Tissue Repair Patches by Regions

Figure North America Cardiovascular and Soft Tissue Repair Patches Market Size (Million USD) (2013-2025)

Figure Europe Cardiovascular and Soft Tissue Repair Patches Market Size (Million USD) (2013-2025)

Figure China Cardiovascular and Soft Tissue Repair Patches Market Size (Million USD) (2013-2025)

Figure Japan Cardiovascular and Soft Tissue Repair Patches Market Size (Million USD) (2013-2025)

Figure Southeast Asia Cardiovascular and Soft Tissue Repair Patches Market Size (Million USD) (2013-2025)

Figure India Cardiovascular and Soft Tissue Repair Patches Market Size (Million USD) (2013-2025)

Table Cardiovascular and Soft Tissue Repair Patches Raw Material and Suppliers



Table Manufacturing Cost Structure Analysis of Cardiovascular and Soft Tissue Repair Patches in 2017

Figure Manufacturing Process Analysis of Cardiovascular and Soft Tissue Repair Patches

Figure Industry Chain Structure of Cardiovascular and Soft Tissue Repair Patches
Table Capacity and Commercial Production Date of Global Cardiovascular and Soft
Tissue Repair Patches Major Manufacturers in 2017

Table Manufacturing Plants Distribution of Global Cardiovascular and Soft Tissue Repair Patches Major Manufacturers in 2017

Table R&D Status and Technology Source of Global Cardiovascular and Soft Tissue Repair Patches Major Manufacturers in 2017

Table Raw Materials Sources Analysis of Global Cardiovascular and Soft Tissue Repair Patches Major Manufacturers in 2017

Table Global Capacity, Sales, Price, Cost, Sales Revenue (M USD) and Gross Margin of Cardiovascular and Soft Tissue Repair Patches 2013-2018E

Figure Global 2013-2018E Cardiovascular and Soft Tissue Repair Patches Market Size (Volume) and Growth Rate

Figure Global 2013-2018E Cardiovascular and Soft Tissue Repair Patches Market Size (Value) and Growth Rate

Table 2013-2018E Global Cardiovascular and Soft Tissue Repair Patches Capacity and Growth Rate

Table 2017 Global Cardiovascular and Soft Tissue Repair Patches Capacity (K Units) List (Company Segment)

Table 2013-2018E Global Cardiovascular and Soft Tissue Repair Patches Sales (K Units) and Growth Rate

Table 2017 Global Cardiovascular and Soft Tissue Repair Patches Sales (K Units) List (Company Segment)

Table 2013-2018E Global Cardiovascular and Soft Tissue Repair Patches Sales Price (USD/Unit)

Table 2017 Global Cardiovascular and Soft Tissue Repair Patches Sales Price (USD/Unit) List (Company Segment)

Figure North America Capacity Overview

Table North America Supply, Import, Export and Consumption (K Units) of Cardiovascular and Soft Tissue Repair Patches 2013-2018E

Figure North America 2013-2018E Cardiovascular and Soft Tissue Repair Patches Sales Price (USD/Unit)

Figure North America 2017 Cardiovascular and Soft Tissue Repair Patches Sales Market Share

Figure Europe Capacity Overview



Table Europe Supply, Import, Export and Consumption (K Units) of Cardiovascular and Soft Tissue Repair Patches 2013-2018E

Figure Europe 2013-2018E Cardiovascular and Soft Tissue Repair Patches Sales Price (USD/Unit)

Figure Europe 2017 Cardiovascular and Soft Tissue Repair Patches Sales Market Share

Figure China Capacity Overview

Table China Supply, Import, Export and Consumption (K Units) of Cardiovascular and Soft Tissue Repair Patches 2013-2018E

Figure China 2013-2018E Cardiovascular and Soft Tissue Repair Patches Sales Price (USD/Unit)

Figure China 2017 Cardiovascular and Soft Tissue Repair Patches Sales Market Share Figure Japan Capacity Overview

Table Japan Supply, Import, Export and Consumption (K Units) of Cardiovascular and Soft Tissue Repair Patches 2013-2018E

Figure Japan 2013-2018E Cardiovascular and Soft Tissue Repair Patches Sales Price (USD/Unit)

Figure Japan 2017 Cardiovascular and Soft Tissue Repair Patches Sales Market Share Figure Southeast Asia Capacity Overview

Table Southeast Asia Supply, Import, Export and Consumption (K Units) of Cardiovascular and Soft Tissue Repair Patches 2013-2018E

Figure Southeast Asia 2013-2018E Cardiovascular and Soft Tissue Repair Patches Sales Price (USD/Unit)

Figure Southeast Asia 2017 Cardiovascular and Soft Tissue Repair Patches Sales Market Share

Figure India Capacity Overview

Table India Supply, Import, Export and Consumption (K Units) of Cardiovascular and Soft Tissue Repair Patches 2013-2018E

Figure India 2013-2018E Cardiovascular and Soft Tissue Repair Patches Sales Price (USD/Unit)

Figure India 2017 Cardiovascular and Soft Tissue Repair Patches Sales Market Share Table Global 2013-2018E Cardiovascular and Soft Tissue Repair Patches Sales (K Units) by Type

Table Different Types Cardiovascular and Soft Tissue Repair Patches Product Interview Price

Table Global 2013-2018E Cardiovascular and Soft Tissue Repair Patches Sales (K Units) by Application

Table Different Application Cardiovascular and Soft Tissue Repair Patches Product Interview Price



Table Baxter Information List

Table Product A Overview

Table Product B Overview

Table 2017 Baxter Cardiovascular and Soft Tissue Repair Patches Revenue (Million

USD), Sales (K Units), Ex-factory Price (USD/Unit)

Figure 2017 Baxter Cardiovascular and Soft Tissue Repair Patches Business Region Distribution

Table Admedus Information List

Table Product A Overview

Table Product B Overview

Table 2017 Admedus Cardiovascular and Soft Tissue Repair Patches Revenue (Million

USD), Sales (K Units), Ex-factory Price (USD/Unit)

Figure 2017 Admedus Cardiovascular and Soft Tissue Repair Patches Business Region Distribution

Table St Jude Medical Information List

Table Product A Overview

Table Product B Overview

Table 2015 St Jude Medical Cardiovascular and Soft Tissue Repair Patches Revenue (Million USD), Sales (K Units), Ex-factory Price (USD/Unit)

Figure 2017 St Jude Medical Cardiovascular and Soft Tissue Repair Patches Business Region Distribution

Table LeMaitre Vascular Inc. Information List

Table Product A Overview

Table Product B Overview

Table 2017 LeMaitre Vascular Inc. Cardiovascular and Soft Tissue Repair Patches

Revenue (Million USD), Sales (K Units), Ex-factory Price (USD/Unit)

Figure 2017 LeMaitre Vascular Inc. Cardiovascular and Soft Tissue Repair Patches

Business Region Distribution

Table Biointegral Surgical, Inc. Information List

Table Product A Overview

Table Product B Overview

Table 2017 Biointegral Surgical, Inc. Cardiovascular and Soft Tissue Repair Patches

Revenue (Million USD), Sales (K Units), Ex-factory Price (USD/Unit)

Figure 2017 Biointegral Surgical, Inc. Cardiovascular and Soft Tissue Repair Patches

Business Region Distribution

Table Edwards Life Sciences Corporation Information List

Table Product A Overview

Table Product B Overview

Table 2017 Edwards Life Sciences Corporation Cardiovascular and Soft Tissue Repair



Patches Revenue (Million USD), Sales (K Units), Ex-factory Price (USD/Unit)

Figure 2017 Edwards Life Sciences Corporation Cardiovascular and Soft Tissue Repair

Patches Business Region Distribution

Table Glycar SA Pty Ltd. Information List

Table Product A Overview

Table Product B Overview

Table 2017 Glycar SA Pty Ltd. Cardiovascular and Soft Tissue Repair Patches

Revenue (Million USD), Sales (K Units), Ex-factory Price (USD/Unit)

Figure 2017 Glycar SA Pty Ltd. Cardiovascular and Soft Tissue Repair Patches

Business Region Distribution

Table LabCor Information List

Table Product A Overview

Table Product B Overview

Table 2017 LabCor Cardiovascular and Soft Tissue Repair Patches Revenue (Million

USD), Sales (K Units), Ex-factory Price (USD/Unit)

Figure 2017 LabCor Cardiovascular and Soft Tissue Repair Patches Business Region

Distribution

Table Cryolife, Inc. Information List

Table Product A Overview

Table Product B Overview

Table 2017 Cryolife, Inc. Cardiovascular and Soft Tissue Repair Patches Revenue

(Million USD), Sales (K Units), Ex-factory Price (USD/Unit)

Figure 2017 Cryolife, Inc. Cardiovascular and Soft Tissue Repair Patches Business

Region Distribution

Table CorMatrix Information List

Table Product A Overview

Table Product B Overview

Table 2017 CorMatrix Cardiovascular and Soft Tissue Repair Patches Revenue (Million

USD), Sales (K Units), Ex-factory Price (USD/Unit)

Figure 2017 CorMatrix Cardiovascular and Soft Tissue Repair Patches Business

Region Distribution

Table Terumo Medical Corporation Information List

Table Bard Peripheral Vascular Inc. Information List

Table Neovasc Information List

Table W.L. Gore & Associates, Inc. Information List

Table B.Braun Information List

Table Novomedics Information List

Table TEI Biosciences Inc. Information List

Table Perouse Medical Information List



Table Gunze Limited Information List

Table Atriummed Information List

Table Maverick Bioscience Information List

Table Southern Lights Biomaterials Information List

Figure Global 2018-2025 Cardiovascular and Soft Tissue Repair Patches Market Size (K Units) and Growth Rate Forecast

Figure Global 2018-2025 Cardiovascular and Soft Tissue Repair Patches Market Size (Million USD) and Growth Rate Forecast

Figure Global 2018-2025 Cardiovascular and Soft Tissue Repair Patches Sales Price (USD/Unit) Forecast

Figure North America 2018-2025 Cardiovascular and Soft Tissue Repair Patches Consumption Volume (K Units) and Growth Rate Forecast

Figure China 2018-2025 Cardiovascular and Soft Tissue Repair Patches Consumption Volume (K Units) and Growth Rate Forecast

Figure Europe 2018-2025 Cardiovascular and Soft Tissue Repair Patches Consumption Volume (K Units) and Growth Rate Forecast

Figure Southeast Asia 2018-2025 Cardiovascular and Soft Tissue Repair Patches Consumption Volume (K Units) and Growth Rate Forecast

Figure Japan 2018-2025 Cardiovascular and Soft Tissue Repair Patches Consumption Volume (K Units) and Growth Rate Forecast

Figure India 2018-2025 Cardiovascular and Soft Tissue Repair Patches Consumption Volume (K Units) and Growth Rate Forecast

Table Global Sales Volume (K Units) of Cardiovascular and Soft Tissue Repair Patches by Type 2018-2025

Table Global Consumption Volume (K Units) of Cardiovascular and Soft Tissue Repair Patches by Application 2018-2025

Table Traders or Distributors with Contact Information of Cardiovascular and Soft Tissue Repair Patches by Region



I would like to order

Product name: Global Cardiovascular and Soft Tissue Repair Patches Market Professional Survey

Report 2018

Product link: https://marketpublishers.com/r/G12A3EB0588EN.html

Price: US\$ 3,500.00 (Single User License / Electronic Delivery)

If you want to order Corporate License or Hard Copy, please, contact our Customer

Service:

info@marketpublishers.com

Payment

First name:

To pay by Credit Card (Visa, MasterCard, American Express, PayPal), please, click button on product page https://marketpublishers.com/r/G12A3EB0588EN.html

To pay by Wire Transfer, please, fill in your contact details in the form below:

Last name:	
Email:	
Company:	
Address:	
City:	
Zip code:	
Country:	
Tel:	
Fax:	
Your message:	
	**All fields are required
	Custumer signature

Please, note that by ordering from marketpublishers.com you are agreeing to our Terms & Conditions at https://marketpublishers.com/docs/terms.html

To place an order via fax simply print this form, fill in the information below and fax the completed form to +44 20 7900 3970



