

## Global Bone Densitometry Scanner Market Professional Survey Report 2018

https://marketpublishers.com/r/GB08A553A86EN.html

Date: June 2018

Pages: 124

Price: US\$ 3,500.00 (Single User License)

ID: GB08A553A86EN

## **Abstracts**

This report studies the global Bone Densitometry Scanner market status and forecast, categorizes the global Bone Densitometry Scanner market size (value & volume) by manufacturers, type, application, and region.

This report focuses on the top manufacturers in North America, Europe, Japan, China, India, Southeast Asia and other regions (Central & South America, and Middle East & Africa).

The global Bone Densitometry Scanner market is valued at xx million US\$ in 2017 and is expected to reach xx million US\$ by the end of 2025, growing at a CAGR of xx.x % between 2018 and 2025.

The major manufacturers covered in this report

PIE Medical Imaging
Agfa Healthcare
Analogic

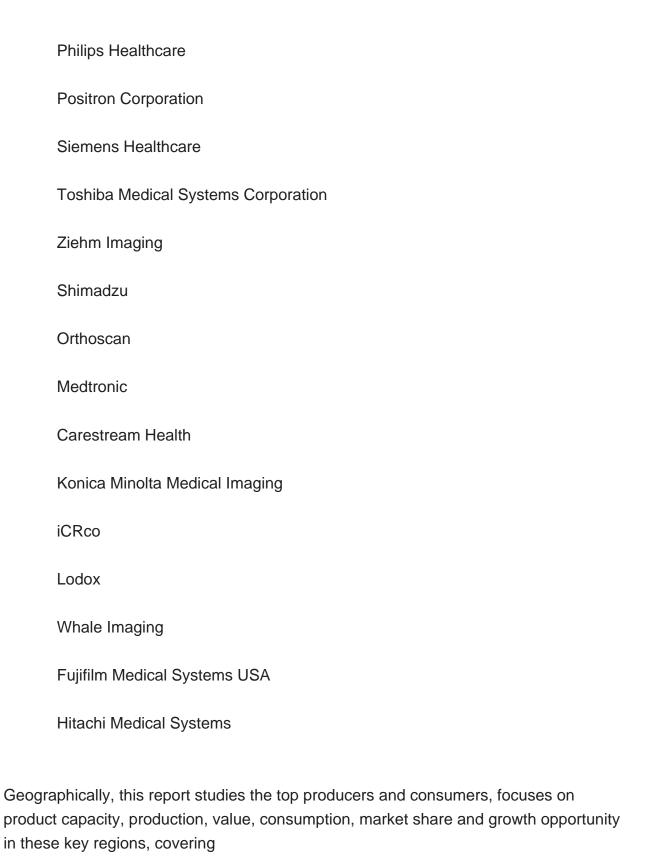
Canon U.S.A., Inc.

Biosound Esaote, Inc.

**GE** Healthcare

Hologic, Inc.

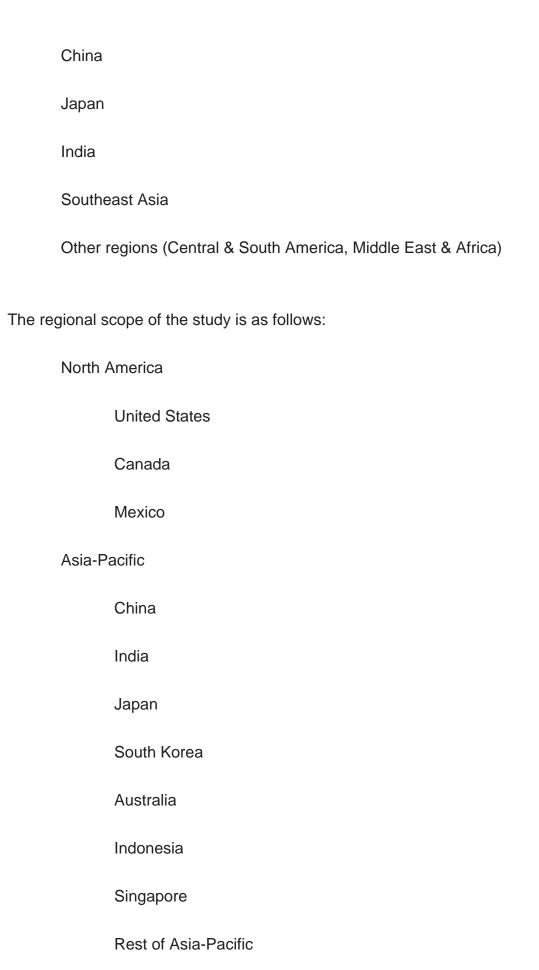




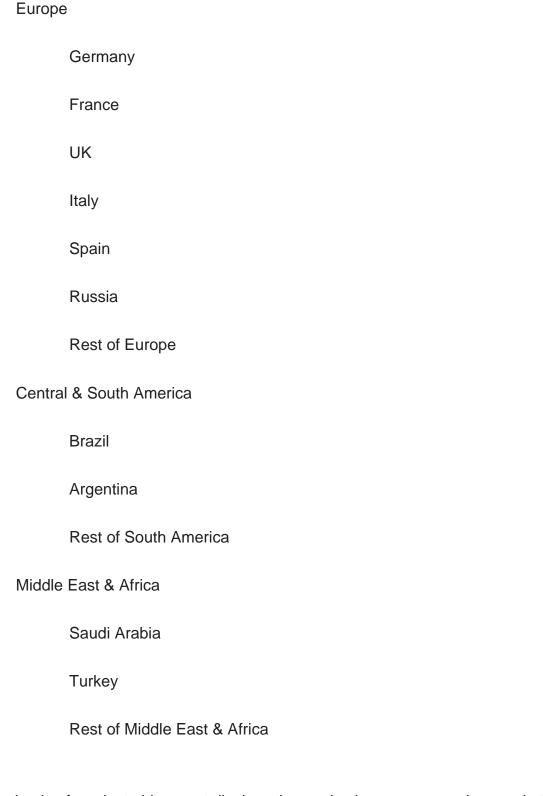
Europe

North America









On the basis of product, this report displays the production, revenue, price, market share and growth rate of each type, primarily split into

X-Ray



Ultrasonic

By Application, the market can be split into

Medical

Scientific Research

The study objectives of this report are:

To analyze and study the global Bone Densitometry Scanner capacity, production, value, consumption, status (2013-2017) and forecast (2018-2025);

Focuses on the key Bone Densitometry Scanner manufacturers, to study the capacity, production, value, market share and development plans in future.

Focuses on the global key manufacturers, to define, describe and analyze the market competition landscape, SWOT analysis.

To define, describe and forecast the market by type, application and region.

To analyze the global and key regions market potential and advantage, opportunity and challenge, restraints and risks.

To identify significant trends and factors driving or inhibiting the market growth.

To analyze the opportunities in the market for stakeholders by identifying the high growth segments.

To strategically analyze each submarket with respect to individual growth trend and their contribution to the market.

To analyze competitive developments such as expansions, agreements, new product launches, and acquisitions in the market.

To strategically profile the key players and comprehensively analyze their growth strategies.



In this study, the years considered to estimate the market size of Bone Densitometry Scanner are as follows:

History Year: 2013-2017

Base Year: 2017

Estimated Year: 2018

Forecast Year 2018 to 2025

For the data information by region, company, type and application, 2017 is considered as the base year. Whenever data information was unavailable for the base year, the prior year has been considered.

Key Stakeholders

Bone Densitometry Scanner Manufacturers

Bone Densitometry Scanner Distributors/Traders/Wholesalers

Bone Densitometry Scanner Subcomponent Manufacturers

**Industry Association** 

**Downstream Vendors** 

**Available Customizations** 

With the given market data, QYResearch offers customizations according to the company's specific needs. The following customization options are available for the report:

Regional and country-level analysis of the Bone Densitometry Scanner market, by enduse.

Detailed analysis and profiles of additional market players.



### **Contents**

Global Bone Densitometry Scanner Market Professional Survey Report 2018

#### 1 INDUSTRY OVERVIEW OF BONE DENSITOMETRY SCANNER

- 1.1 Definition and Specifications of Bone Densitometry Scanner
  - 1.1.1 Definition of Bone Densitometry Scanner
  - 1.1.2 Specifications of Bone Densitometry Scanner
- 1.2 Classification of Bone Densitometry Scanner
  - 1.2.1 X-Ray
  - 1.2.2 Ultrasonic
- 1.3 Applications of Bone Densitometry Scanner
  - 1.3.1 Medical
  - 1.3.2 Scientific Research
  - 1.3.3 Application
- 1.4 Market Segment by Regions
  - 1.4.1 North America
  - 1.4.2 Europe
  - 1.4.3 China
- 1.4.4 Japan
- 1.4.5 Southeast Asia
- 1.4.6 India

## 2 MANUFACTURING COST STRUCTURE ANALYSIS OF BONE DENSITOMETRY SCANNER

- 2.1 Raw Material and Suppliers
- 2.2 Manufacturing Cost Structure Analysis of Bone Densitometry Scanner
- 2.3 Manufacturing Process Analysis of Bone Densitometry Scanner
- 2.4 Industry Chain Structure of Bone Densitometry Scanner

## 3 TECHNICAL DATA AND MANUFACTURING PLANTS ANALYSIS OF BONE DENSITOMETRY SCANNER

- 3.1 Capacity and Commercial Production Date of Global Bone Densitometry Scanner Major Manufacturers in 2017
- 3.2 Manufacturing Plants Distribution of Global Bone Densitometry Scanner Major Manufacturers in 2017



- 3.3 R&D Status and Technology Source of Global Bone Densitometry Scanner Major Manufacturers in 2017
- 3.4 Raw Materials Sources Analysis of Global Bone Densitometry Scanner Major Manufacturers in 2017

#### 4 GLOBAL BONE DENSITOMETRY SCANNER OVERALL MARKET OVERVIEW

- 4.1 2013-2018E Overall Market Analysis
- 4.2 Capacity Analysis
- 4.2.1 2013-2018E Global Bone Densitometry Scanner Capacity and Growth Rate Analysis
- 4.2.2 2017 Bone Densitometry Scanner Capacity Analysis (Company Segment)
- 4.3 Sales Analysis
- 4.3.1 2013-2018E Global Bone Densitometry Scanner Sales and Growth Rate Analysis
- 4.3.2 2017 Bone Densitometry Scanner Sales Analysis (Company Segment)
- 4.4 Sales Price Analysis
- 4.4.1 2013-2018E Global Bone Densitometry Scanner Sales Price
- 4.4.2 2017 Bone Densitometry Scanner Sales Price Analysis (Company Segment)

#### 5 BONE DENSITOMETRY SCANNER REGIONAL MARKET ANALYSIS

- 5.1 North America Bone Densitometry Scanner Market Analysis
- 5.1.1 North America Bone Densitometry Scanner Market Overview
- 5.1.2 North America 2013-2018E Bone Densitometry Scanner Local Supply, Import, Export, Local Consumption Analysis
- 5.1.3 North America 2013-2018E Bone Densitometry Scanner Sales Price Analysis
- 5.1.4 North America 2017 Bone Densitometry Scanner Market Share Analysis
- 5.2 Europe Bone Densitometry Scanner Market Analysis
  - 5.2.1 Europe Bone Densitometry Scanner Market Overview
- 5.2.2 Europe 2013-2018E Bone Densitometry Scanner Local Supply, Import, Export, Local Consumption Analysis
  - 5.2.3 Europe 2013-2018E Bone Densitometry Scanner Sales Price Analysis
  - 5.2.4 Europe 2017 Bone Densitometry Scanner Market Share Analysis
- 5.3 China Bone Densitometry Scanner Market Analysis
  - 5.3.1 China Bone Densitometry Scanner Market Overview
- 5.3.2 China 2013-2018E Bone Densitometry Scanner Local Supply, Import, Export, Local Consumption Analysis
  - 5.3.3 China 2013-2018E Bone Densitometry Scanner Sales Price Analysis



- 5.3.4 China 2017 Bone Densitometry Scanner Market Share Analysis
- 5.4 Japan Bone Densitometry Scanner Market Analysis
  - 5.4.1 Japan Bone Densitometry Scanner Market Overview
- 5.4.2 Japan 2013-2018E Bone Densitometry Scanner Local Supply, Import, Export, Local Consumption Analysis
- 5.4.3 Japan 2013-2018E Bone Densitometry Scanner Sales Price Analysis
- 5.4.4 Japan 2017 Bone Densitometry Scanner Market Share Analysis
- 5.5 Southeast Asia Bone Densitometry Scanner Market Analysis
  - 5.5.1 Southeast Asia Bone Densitometry Scanner Market Overview
- 5.5.2 Southeast Asia 2013-2018E Bone Densitometry Scanner Local Supply, Import, Export, Local Consumption Analysis
- 5.5.3 Southeast Asia 2013-2018E Bone Densitometry Scanner Sales Price Analysis
- 5.5.4 Southeast Asia 2017 Bone Densitometry Scanner Market Share Analysis
- 5.6 India Bone Densitometry Scanner Market Analysis
  - 5.6.1 India Bone Densitometry Scanner Market Overview
- 5.6.2 India 2013-2018E Bone Densitometry Scanner Local Supply, Import, Export, Local Consumption Analysis
  - 5.6.3 India 2013-2018E Bone Densitometry Scanner Sales Price Analysis
- 5.6.4 India 2017 Bone Densitometry Scanner Market Share Analysis

# 6 GLOBAL 2013-2018E BONE DENSITOMETRY SCANNER SEGMENT MARKET ANALYSIS (BY TYPE)

- 6.1 Global 2013-2018E Bone Densitometry Scanner Sales by Type
- 6.2 Different Types of Bone Densitometry Scanner Product Interview Price Analysis
- 6.3 Different Types of Bone Densitometry Scanner Product Driving Factors Analysis
- 6.3.1 X-Ray of Bone Densitometry Scanner Growth Driving Factor Analysis
- 6.3.2 Ultrasonic of Bone Densitometry Scanner Growth Driving Factor Analysis

# 7 GLOBAL 2013-2018E BONE DENSITOMETRY SCANNER SEGMENT MARKET ANALYSIS (BY APPLICATION)

- 7.1 Global 2013-2018E Bone Densitometry Scanner Consumption by Application
- 7.2 Different Application of Bone Densitometry Scanner Product Interview Price Analysis
- 7.3 Different Application of Bone Densitometry Scanner Product Driving Factors Analysis
  - 7.3.1 Medical of Bone Densitometry Scanner Growth Driving Factor Analysis
- 7.3.2 Scientific Research of Bone Densitometry Scanner Growth Driving Factor



### **Analysis**

#### 8 MAJOR MANUFACTURERS ANALYSIS OF BONE DENSITOMETRY SCANNER

- 8.1 PIE Medical Imaging
  - 8.1.1 Company Profile
  - 8.1.2 Product Picture and Specifications
    - 8.1.2.1 Product A
    - 8.1.2.2 Product B
- 8.1.3 PIE Medical Imaging 2017 Bone Densitometry Scanner Sales, Ex-factory Price, Revenue, Gross Margin Analysis
- 8.1.4 PIE Medical Imaging 2017 Bone Densitometry Scanner Business Region Distribution Analysis
- 8.2 Agfa Healthcare
  - 8.2.1 Company Profile
  - 8.2.2 Product Picture and Specifications
    - 8.2.2.1 Product A
    - 8.2.2.2 Product B
- 8.2.3 Agfa Healthcare 2017 Bone Densitometry Scanner Sales, Ex-factory Price, Revenue, Gross Margin Analysis
- 8.2.4 Agfa Healthcare 2017 Bone Densitometry Scanner Business Region Distribution Analysis
- 8.3 Analogic
  - 8.3.1 Company Profile
  - 8.3.2 Product Picture and Specifications
    - 8.3.2.1 Product A
    - 8.3.2.2 Product B
- 8.3.3 Analogic 2017 Bone Densitometry Scanner Sales, Ex-factory Price, Revenue, Gross Margin Analysis
- 8.3.4 Analogic 2017 Bone Densitometry Scanner Business Region Distribution Analysis
- 8.4 Canon U.S.A., Inc.
  - 8.4.1 Company Profile
  - 8.4.2 Product Picture and Specifications
    - 8.4.2.1 Product A
    - 8.4.2.2 Product B
- 8.4.3 Canon U.S.A., Inc. 2017 Bone Densitometry Scanner Sales, Ex-factory Price, Revenue, Gross Margin Analysis
- 8.4.4 Canon U.S.A., Inc. 2017 Bone Densitometry Scanner Business Region



### Distribution Analysis

- 8.5 Biosound Esaote, Inc.
  - 8.5.1 Company Profile
  - 8.5.2 Product Picture and Specifications
    - 8.5.2.1 Product A
    - 8.5.2.2 Product B
- 8.5.3 Biosound Esaote, Inc. 2017 Bone Densitometry Scanner Sales, Ex-factory Price, Revenue, Gross Margin Analysis
- 8.5.4 Biosound Esaote, Inc. 2017 Bone Densitometry Scanner Business Region Distribution Analysis
- 8.6 GE Healthcare
  - 8.6.1 Company Profile
  - 8.6.2 Product Picture and Specifications
    - 8.6.2.1 Product A
    - 8.6.2.2 Product B
  - 8.6.3 GE Healthcare 2017 Bone Densitometry Scanner Sales, Ex-factory Price,

### Revenue, Gross Margin Analysis

- 8.6.4 GE Healthcare 2017 Bone Densitometry Scanner Business Region Distribution Analysis
- 8.7 Hologic, Inc.
  - 8.7.1 Company Profile
  - 8.7.2 Product Picture and Specifications
    - 8.7.2.1 Product A
    - 8.7.2.2 Product B
- 8.7.3 Hologic, Inc. 2017 Bone Densitometry Scanner Sales, Ex-factory Price,

### Revenue, Gross Margin Analysis

- 8.7.4 Hologic, Inc. 2017 Bone Densitometry Scanner Business Region Distribution Analysis
- 8.8 Philips Healthcare
  - 8.8.1 Company Profile
  - 8.8.2 Product Picture and Specifications
    - 8.8.2.1 Product A
    - 8.8.2.2 Product B
- 8.8.3 Philips Healthcare 2017 Bone Densitometry Scanner Sales, Ex-factory Price, Revenue, Gross Margin Analysis
- 8.8.4 Philips Healthcare 2017 Bone Densitometry Scanner Business Region

#### **Distribution Analysis**

- 8.9 Positron Corporation
- 8.9.1 Company Profile



- 8.9.2 Product Picture and Specifications
  - 8.9.2.1 Product A
  - 8.9.2.2 Product B
- 8.9.3 Positron Corporation 2017 Bone Densitometry Scanner Sales, Ex-factory Price, Revenue, Gross Margin Analysis
- 8.9.4 Positron Corporation 2017 Bone Densitometry Scanner Business Region Distribution Analysis
- 8.10 Siemens Healthcare
  - 8.10.1 Company Profile
  - 8.10.2 Product Picture and Specifications
    - 8.10.2.1 Product A
    - 8.10.2.2 Product B
- 8.10.3 Siemens Healthcare 2017 Bone Densitometry Scanner Sales, Ex-factory Price, Revenue, Gross Margin Analysis
- 8.10.4 Siemens Healthcare 2017 Bone Densitometry Scanner Business Region Distribution Analysis
- 8.11 Toshiba Medical Systems Corporation
- 8.12 Ziehm Imaging
- 8.13 Shimadzu
- 8.14 Orthoscan
- 8.15 Medtronic
- 8.16 Carestream Health
- 8.17 Konica Minolta Medical Imaging
- 8.18 iCRco
- 8.19 Lodox
- 8.20 Whale Imaging
- 8.21 Fujifilm Medical Systems USA
- 8.22 Hitachi Medical Systems

## 9 DEVELOPMENT TREND OF ANALYSIS OF BONE DENSITOMETRY SCANNER MARKET

- 9.1 Global Bone Densitometry Scanner Market Trend Analysis
- 9.1.1 Global 2018-2025 Bone Densitometry Scanner Market Size (Volume and Value) Forecast
- 9.1.2 Global 2018-2025 Bone Densitometry Scanner Sales Price Forecast
- 9.2 Bone Densitometry Scanner Regional Market Trend
- 9.2.1 North America 2018-2025 Bone Densitometry Scanner Consumption Forecast
- 9.2.2 Europe 2018-2025 Bone Densitometry Scanner Consumption Forecast



- 9.2.3 China 2018-2025 Bone Densitometry Scanner Consumption Forecast
- 9.2.4 Japan 2018-2025 Bone Densitometry Scanner Consumption Forecast
- 9.2.5 Southeast Asia 2018-2025 Bone Densitometry Scanner Consumption Forecast
- 9.2.6 India 2018-2025 Bone Densitometry Scanner Consumption Forecast
- 9.3 Bone Densitometry Scanner Market Trend (Product Type)
- 9.4 Bone Densitometry Scanner Market Trend (Application)

#### 10 BONE DENSITOMETRY SCANNER MARKETING TYPE ANALYSIS

- 10.1 Bone Densitometry Scanner Regional Marketing Type Analysis
- 10.2 Bone Densitometry Scanner International Trade Type Analysis
- 10.3 Traders or Distributors with Contact Information of Bone Densitometry Scanner by Region
- 10.4 Bone Densitometry Scanner Supply Chain Analysis

#### 11 CONSUMERS ANALYSIS OF BONE DENSITOMETRY SCANNER

- 11.1 Consumer 1 Analysis
- 11.2 Consumer 2 Analysis
- 11.3 Consumer 3 Analysis
- 11.4 Consumer 4 Analysis

## 12 CONCLUSION OF THE GLOBAL BONE DENSITOMETRY SCANNER MARKET PROFESSIONAL SURVEY REPORT 2017

Methodology Analyst Introduction Data Source

The report requires updating with new data and is sent in 2-3 business days after order is placed.



### **List Of Tables**

#### LIST OF TABLES AND FIGURES

Figure Picture of Bone Densitometry Scanner

Table Product Specifications of Bone Densitometry Scanner

Table Classification of Bone Densitometry Scanner

Figure Global Production Market Share of Bone Densitometry Scanner by Type in 2017

Figure X-Ray Picture

Table Major Manufacturers of X-Ray

Figure Ultrasonic Picture

Table Major Manufacturers of Ultrasonic

Table Applications of Bone Densitometry Scanner

Figure Global Consumption Volume Market Share of Bone Densitometry Scanner by

Application in 2017

Figure Medical Examples

Table Major Consumers in Medical

Figure Scientific Research Examples

Table Major Consumers in Scientific Research

Figure Market Share of Bone Densitometry Scanner by Regions

Figure North America Bone Densitometry Scanner Market Size (Million USD)

(2013-2025)

Figure Europe Bone Densitometry Scanner Market Size (Million USD) (2013-2025)

Figure China Bone Densitometry Scanner Market Size (Million USD) (2013-2025)

Figure Japan Bone Densitometry Scanner Market Size (Million USD) (2013-2025)

Figure Southeast Asia Bone Densitometry Scanner Market Size (Million USD) (2013-2025)

Figure India Bone Densitometry Scanner Market Size (Million USD) (2013-2025)

Table Bone Densitometry Scanner Raw Material and Suppliers

Table Manufacturing Cost Structure Analysis of Bone Densitometry Scanner in 2017

Figure Manufacturing Process Analysis of Bone Densitometry Scanner

Figure Industry Chain Structure of Bone Densitometry Scanner

Table Capacity and Commercial Production Date of Global Bone Densitometry Scanner Major Manufacturers in 2017

Table Manufacturing Plants Distribution of Global Bone Densitometry Scanner Major Manufacturers in 2017

Table R&D Status and Technology Source of Global Bone Densitometry Scanner Major Manufacturers in 2017

Table Raw Materials Sources Analysis of Global Bone Densitometry Scanner Major Manufacturers in 2017



Table Global Capacity, Sales, Price, Cost, Sales Revenue (M USD) and Gross Margin of Bone Densitometry Scanner 2013-2018E

Figure Global 2013-2018E Bone Densitometry Scanner Market Size (Volume) and Growth Rate

Figure Global 2013-2018E Bone Densitometry Scanner Market Size (Value) and Growth Rate

Table 2013-2018E Global Bone Densitometry Scanner Capacity and Growth Rate Table 2017 Global Bone Densitometry Scanner Capacity (K Units) List (Company Segment)

Table 2013-2018E Global Bone Densitometry Scanner Sales (K Units) and Growth Rate Table 2017 Global Bone Densitometry Scanner Sales (K Units) List (Company Segment)

Table 2013-2018E Global Bone Densitometry Scanner Sales Price (USD/Unit)
Table 2017 Global Bone Densitometry Scanner Sales Price (USD/Unit) List (Company Segment)

Figure North America Capacity Overview

Table North America Supply, Import, Export and Consumption (K Units) of Bone Densitometry Scanner 2013-2018E

Figure North America 2013-2018E Bone Densitometry Scanner Sales Price (USD/Unit) Figure North America 2017 Bone Densitometry Scanner Sales Market Share Figure Europe Capacity Overview

Table Europe Supply, Import, Export and Consumption (K Units) of Bone Densitometry Scanner 2013-2018E

Figure Europe 2013-2018E Bone Densitometry Scanner Sales Price (USD/Unit)

Figure Europe 2017 Bone Densitometry Scanner Sales Market Share

Figure China Capacity Overview

Table China Supply, Import, Export and Consumption (K Units) of Bone Densitometry Scanner 2013-2018E

Figure China 2013-2018E Bone Densitometry Scanner Sales Price (USD/Unit)

Figure China 2017 Bone Densitometry Scanner Sales Market Share

Figure Japan Capacity Overview

Table Japan Supply, Import, Export and Consumption (K Units) of Bone Densitometry Scanner 2013-2018E

Figure Japan 2013-2018E Bone Densitometry Scanner Sales Price (USD/Unit)

Figure Japan 2017 Bone Densitometry Scanner Sales Market Share

Figure Southeast Asia Capacity Overview

Table Southeast Asia Supply, Import, Export and Consumption (K Units) of Bone Densitometry Scanner 2013-2018E

Figure Southeast Asia 2013-2018E Bone Densitometry Scanner Sales Price (USD/Unit)



Figure Southeast Asia 2017 Bone Densitometry Scanner Sales Market Share Figure India Capacity Overview

Table India Supply, Import, Export and Consumption (K Units) of Bone Densitometry Scanner 2013-2018E

Figure India 2013-2018E Bone Densitometry Scanner Sales Price (USD/Unit)

Figure India 2017 Bone Densitometry Scanner Sales Market Share

Table Global 2013-2018E Bone Densitometry Scanner Sales (K Units) by Type

Table Different Types Bone Densitometry Scanner Product Interview Price

Table Global 2013-2018E Bone Densitometry Scanner Sales (K Units) by Application

Table Different Application Bone Densitometry Scanner Product Interview Price

Table PIE Medical Imaging Information List

Table Product A Overview

Table Product B Overview

Table 2017 PIE Medical Imaging Bone Densitometry Scanner Revenue (Million USD),

Sales (K Units), Ex-factory Price (USD/Unit)

Figure 2017 PIE Medical Imaging Bone Densitometry Scanner Business Region Distribution

Table Agfa Healthcare Information List

Table Product A Overview

Table Product B Overview

Table 2017 Agfa Healthcare Bone Densitometry Scanner Revenue (Million USD), Sales (K Units), Ex-factory Price (USD/Unit)

Figure 2017 Agfa Healthcare Bone Densitometry Scanner Business Region Distribution

Table Analogic Information List

**Table Product A Overview** 

Table Product B Overview

Table 2015 Analogic Bone Densitometry Scanner Revenue (Million USD), Sales (K Units), Ex-factory Price (USD/Unit)

Figure 2017 Analogic Bone Densitometry Scanner Business Region Distribution

Table Canon U.S.A., Inc. Information List

**Table Product A Overview** 

Table Product B Overview

Table 2017 Canon U.S.A., Inc. Bone Densitometry Scanner Revenue (Million USD),

Sales (K Units), Ex-factory Price (USD/Unit)

Figure 2017 Canon U.S.A., Inc. Bone Densitometry Scanner Business Region

Distribution

Table Biosound Esaote, Inc. Information List

**Table Product A Overview** 

Table Product B Overview



Table 2017 Biosound Esaote, Inc. Bone Densitometry Scanner Revenue (Million USD), Sales (K Units), Ex-factory Price (USD/Unit)

Figure 2017 Biosound Esaote, Inc. Bone Densitometry Scanner Business Region Distribution

Table GE Healthcare Information List

Table Product A Overview

**Table Product B Overview** 

Table 2017 GE Healthcare Bone Densitometry Scanner Revenue (Million USD), Sales (K Units), Ex-factory Price (USD/Unit)

Figure 2017 GE Healthcare Bone Densitometry Scanner Business Region Distribution Table Hologic, Inc. Information List

**Table Product A Overview** 

**Table Product B Overview** 

Table 2017 Hologic, Inc. Bone Densitometry Scanner Revenue (Million USD), Sales (K Units), Ex-factory Price (USD/Unit)

Figure 2017 Hologic, Inc. Bone Densitometry Scanner Business Region Distribution

Table Philips Healthcare Information List

**Table Product A Overview** 

Table Product B Overview

Table 2017 Philips Healthcare Bone Densitometry Scanner Revenue (Million USD),

Sales (K Units), Ex-factory Price (USD/Unit)

Figure 2017 Philips Healthcare Bone Densitometry Scanner Business Region Distribution

**Table Positron Corporation Information List** 

Table Product A Overview

**Table Product B Overview** 

Table 2017 Positron Corporation Bone Densitometry Scanner Revenue (Million USD),

Sales (K Units), Ex-factory Price (USD/Unit)

Figure 2017 Positron Corporation Bone Densitometry Scanner Business Region Distribution

Table Siemens Healthcare Information List

**Table Product A Overview** 

Table Product B Overview

Table 2017 Siemens Healthcare Bone Densitometry Scanner Revenue (Million USD),

Sales (K Units), Ex-factory Price (USD/Unit)

Figure 2017 Siemens Healthcare Bone Densitometry Scanner Business Region

Distribution

Table Toshiba Medical Systems Corporation Information List

Table Ziehm Imaging Information List



Table Shimadzu Information List

Table Orthoscan Information List

**Table Medtronic Information List** 

Table Carestream Health Information List

Table Konica Minolta Medical Imaging Information List

Table iCRco Information List

**Table Lodox Information List** 

Table Whale Imaging Information List

Table Fujifilm Medical Systems USA Information List

Table Hitachi Medical Systems Information List

Figure Global 2018-2025 Bone Densitometry Scanner Market Size (K Units) and Growth Rate Forecast

Figure Global 2018-2025 Bone Densitometry Scanner Market Size (Million USD) and Growth Rate Forecast

Figure Global 2018-2025 Bone Densitometry Scanner Sales Price (USD/Unit) Forecast Figure North America 2018-2025 Bone Densitometry Scanner Consumption Volume (K Units) and Growth Rate Forecast

Figure China 2018-2025 Bone Densitometry Scanner Consumption Volume (K Units) and Growth Rate Forecast

Figure Europe 2018-2025 Bone Densitometry Scanner Consumption Volume (K Units) and Growth Rate Forecast

Figure Southeast Asia 2018-2025 Bone Densitometry Scanner Consumption Volume (K Units) and Growth Rate Forecast

Figure Japan 2018-2025 Bone Densitometry Scanner Consumption Volume (K Units) and Growth Rate Forecast

Figure India 2018-2025 Bone Densitometry Scanner Consumption Volume (K Units) and Growth Rate Forecast

Table Global Sales Volume (K Units) of Bone Densitometry Scanner by Type 2018-2025

Table Global Consumption Volume (K Units) of Bone Densitometry Scanner by Application 2018-2025

Table Traders or Distributors with Contact Information of Bone Densitometry Scanner by Region



#### I would like to order

Product name: Global Bone Densitometry Scanner Market Professional Survey Report 2018

Product link: <a href="https://marketpublishers.com/r/GB08A553A86EN.html">https://marketpublishers.com/r/GB08A553A86EN.html</a>

Price: US\$ 3,500.00 (Single User License / Electronic Delivery)

If you want to order Corporate License or Hard Copy, please, contact our Customer

Service:

info@marketpublishers.com

## **Payment**

To pay by Credit Card (Visa, MasterCard, American Express, PayPal), please, click button on product page <a href="https://marketpublishers.com/r/GB08A553A86EN.html">https://marketpublishers.com/r/GB08A553A86EN.html</a>

To pay by Wire Transfer, please, fill in your contact details in the form below:

First name:	
Last name:	
Email:	
Company:	
Address:	
City:	
Zip code:	
Country:	
Tel:	
Fax:	
Your message:	
	**All fields are required
	Custumer signature

Please, note that by ordering from marketpublishers.com you are agreeing to our Terms & Conditions at <a href="https://marketpublishers.com/docs/terms.html">https://marketpublishers.com/docs/terms.html</a>

To place an order via fax simply print this form, fill in the information below and fax the completed form to +44 20 7900 3970