

Global Bone Densitometer Market Professional Survey Report 2018

https://marketpublishers.com/r/GE29D2F9009EN.html

Date: June 2018

Pages: 117

Price: US\$ 3,500.00 (Single User License)

ID: GE29D2F9009EN

Abstracts

This report studies the global Bone Densitometer market status and forecast, categorizes the global Bone Densitometer market size (value & volume) by manufacturers, type, application, and region. This report focuses on the top manufacturers in North America, Europe, Japan, China, India, Southeast Asia and other regions (Central & South America, and Middle East & Africa).

Bone Densitometer is the medical device used to test the density of the bone, Ultrasound bone densitometer and X-ray bone densitometer are most widely used Bone Densitometer products.

Bone Densitometer product demand market there is also a certain space, but basically showing the scarcity of high-end products, there is a large market demand for high-end products to seize market share of imports acts. Despite the presence of competition problems, due to the global recovery trend is clear, investors are still optimistic about this area; the future will still have more new investment enter the field. As large demand of high-end products at abroad, many companies began to enter the field of high-end. Currently, The Chinese market is flooded with foreign brands. The Chinese Bone Densitometer industry still has a long way to go.

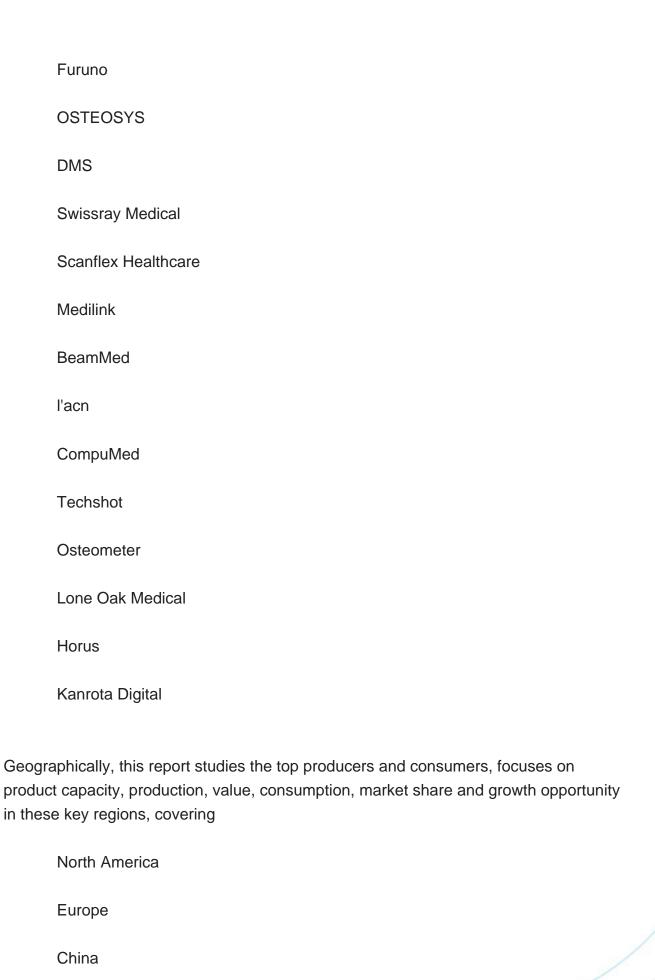
The global Bone Densitometer market is valued at 380 million US\$ in 2017 and will reach 500 million US\$ by the end of 2025, growing at a CAGR of 4.2% during 2018-2025.

The major manufacturers covered in this report

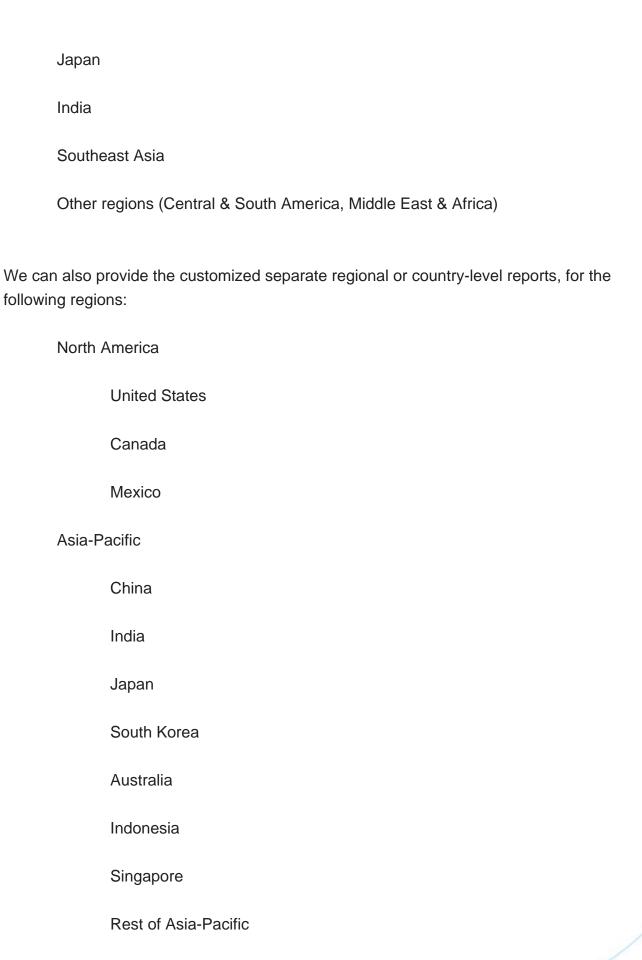
GE Healthcare

Hologic

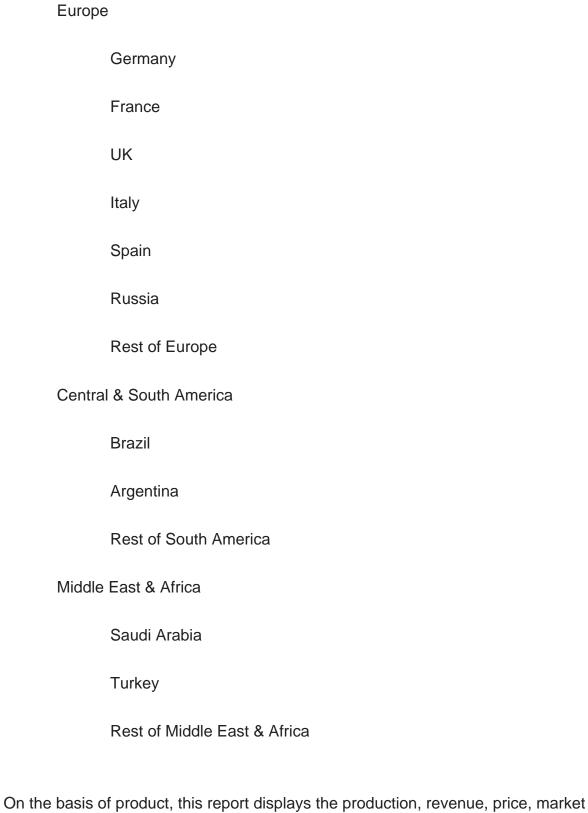












On the basis of product, this report displays the production, revenue, price, market share and growth rate of each type, primarily split into

DEXA

Ultrasound



QCT

Others

By Application, the market can be split into

Hospitals and Clinics

Universites and Research Institutions

Others

The study objectives of this report are:

To analyze and study the global Bone Densitometer capacity, production, value, consumption, status (2013-2017) and forecast (2018-2025);

Focuses on the key Bone Densitometer manufacturers, to study the capacity, production, value, market share and development plans in future.

Focuses on the global key manufacturers, to define, describe and analyze the market competition landscape, SWOT analysis.

To define, describe and forecast the market by type, application and region.

To analyze the global and key regions market potential and advantage, opportunity and challenge, restraints and risks.

To identify significant trends and factors driving or inhibiting the market growth.

To analyze the opportunities in the market for stakeholders by identifying the high growth segments.

To strategically analyze each submarket with respect to individual growth trend and their contribution to the market.



To analyze competitive developments such as expansions, agreements, new product launches, and acquisitions in the market.

To strategically profile the key players and comprehensively analyze their growth strategies.

In this study, the years considered to estimate the market size of Bone Densitometer are as follows:

History Year: 2013-2017

Base Year: 2017

Estimated Year: 2018

Forecast Year 2018 to 2025

For the data information by region, company, type and application, 2017 is considered as the base year. Whenever data information was unavailable for the base year, the prior year has been considered.

Key Stakeholders
Bone Densitometer Manufacturers
Bone Densitometer Distributors/Traders/Wholesalers
Bone Densitometer Subcomponent Manufacturers
Industry Association
Downstream Vendors

Available Customizations

With the given market data, QYResearch offers customizations according to the company's specific needs. The following customization options are available for the report:

Regional and country-level analysis of the Bone Densitometer market, by enduse.



Detailed analysis and profiles of additional market players.



Contents

Global Bone Densitometer Market Professional Survey Report 2018

1 INDUSTRY OVERVIEW OF BONE DENSITOMETER

- 1.1 Definition and Specifications of Bone Densitometer
 - 1.1.1 Definition of Bone Densitometer
 - 1.1.2 Specifications of Bone Densitometer
- 1.2 Classification of Bone Densitometer
 - 1.2.1 DEXA
 - 1.2.2 Ultrasound
 - 1.2.3 QCT
 - 1.2.4 Others
- 1.3 Applications of Bone Densitometer
 - 1.3.1 Hospitals and Clinics
 - 1.3.2 Universites and Research Institutions
 - 1.3.3 Others
- 1.4 Market Segment by Regions
 - 1.4.1 North America
 - 1.4.2 Europe
 - 1.4.3 China
 - 1.4.4 Japan
 - 1.4.5 Southeast Asia
 - 1.4.6 India

2 MANUFACTURING COST STRUCTURE ANALYSIS OF BONE DENSITOMETER

- 2.1 Raw Material and Suppliers
- 2.2 Manufacturing Cost Structure Analysis of Bone Densitometer
- 2.3 Manufacturing Process Analysis of Bone Densitometer
- 2.4 Industry Chain Structure of Bone Densitometer

3 TECHNICAL DATA AND MANUFACTURING PLANTS ANALYSIS OF BONE DENSITOMETER

- 3.1 Capacity and Commercial Production Date of Global Bone Densitometer Major Manufacturers in 2017
- 3.2 Manufacturing Plants Distribution of Global Bone Densitometer Major Manufacturers



in 2017

- 3.3 R&D Status and Technology Source of Global Bone Densitometer Major Manufacturers in 2017
- 3.4 Raw Materials Sources Analysis of Global Bone Densitometer Major Manufacturers in 2017

4 GLOBAL BONE DENSITOMETER OVERALL MARKET OVERVIEW

- 4.1 2013-2018E Overall Market Analysis
- 4.2 Capacity Analysis
 - 4.2.1 2013-2018E Global Bone Densitometer Capacity and Growth Rate Analysis
- 4.2.2 2017 Bone Densitometer Capacity Analysis (Company Segment)
- 4.3 Sales Analysis
 - 4.3.1 2013-2018E Global Bone Densitometer Sales and Growth Rate Analysis
- 4.3.2 2017 Bone Densitometer Sales Analysis (Company Segment)
- 4.4 Sales Price Analysis
 - 4.4.1 2013-2018E Global Bone Densitometer Sales Price
 - 4.4.2 2017 Bone Densitometer Sales Price Analysis (Company Segment)

5 BONE DENSITOMETER REGIONAL MARKET ANALYSIS

- 5.1 North America Bone Densitometer Market Analysis
 - 5.1.1 North America Bone Densitometer Market Overview
- 5.1.2 North America 2013-2018E Bone Densitometer Local Supply, Import, Export, Local Consumption Analysis
 - 5.1.3 North America 2013-2018E Bone Densitometer Sales Price Analysis
 - 5.1.4 North America 2017 Bone Densitometer Market Share Analysis
- 5.2 Europe Bone Densitometer Market Analysis
 - 5.2.1 Europe Bone Densitometer Market Overview
- 5.2.2 Europe 2013-2018E Bone Densitometer Local Supply, Import, Export, Local Consumption Analysis
- 5.2.3 Europe 2013-2018E Bone Densitometer Sales Price Analysis
- 5.2.4 Europe 2017 Bone Densitometer Market Share Analysis
- 5.3 China Bone Densitometer Market Analysis
 - 5.3.1 China Bone Densitometer Market Overview
- 5.3.2 China 2013-2018E Bone Densitometer Local Supply, Import, Export, Local Consumption Analysis
- 5.3.3 China 2013-2018E Bone Densitometer Sales Price Analysis
- 5.3.4 China 2017 Bone Densitometer Market Share Analysis



- 5.4 Japan Bone Densitometer Market Analysis
 - 5.4.1 Japan Bone Densitometer Market Overview
- 5.4.2 Japan 2013-2018E Bone Densitometer Local Supply, Import, Export, Local Consumption Analysis
- 5.4.3 Japan 2013-2018E Bone Densitometer Sales Price Analysis
- 5.4.4 Japan 2017 Bone Densitometer Market Share Analysis
- 5.5 Southeast Asia Bone Densitometer Market Analysis
- 5.5.1 Southeast Asia Bone Densitometer Market Overview
- 5.5.2 Southeast Asia 2013-2018E Bone Densitometer Local Supply, Import, Export, Local Consumption Analysis
 - 5.5.3 Southeast Asia 2013-2018E Bone Densitometer Sales Price Analysis
 - 5.5.4 Southeast Asia 2017 Bone Densitometer Market Share Analysis
- 5.6 India Bone Densitometer Market Analysis
 - 5.6.1 India Bone Densitometer Market Overview
- 5.6.2 India 2013-2018E Bone Densitometer Local Supply, Import, Export, Local Consumption Analysis
 - 5.6.3 India 2013-2018E Bone Densitometer Sales Price Analysis
- 5.6.4 India 2017 Bone Densitometer Market Share Analysis

6 GLOBAL 2013-2018E BONE DENSITOMETER SEGMENT MARKET ANALYSIS (BY TYPE)

- 6.1 Global 2013-2018E Bone Densitometer Sales by Type
- 6.2 Different Types of Bone Densitometer Product Interview Price Analysis
- 6.3 Different Types of Bone Densitometer Product Driving Factors Analysis
 - 6.3.1 DEXA Growth Driving Factor Analysis
 - 6.3.2 Ultrasound Growth Driving Factor Analysis
 - 6.3.3 QCT Growth Driving Factor Analysis
 - 6.3.4 Others Growth Driving Factor Analysis

7 GLOBAL 2013-2018E BONE DENSITOMETER SEGMENT MARKET ANALYSIS (BY APPLICATION)

- 7.1 Global 2013-2018E Bone Densitometer Consumption by Application
- 7.2 Different Application of Bone Densitometer Product Interview Price Analysis
- 7.3 Different Application of Bone Densitometer Product Driving Factors Analysis
 - 7.3.1 Hospitals and Clinics of Bone Densitometer Growth Driving Factor Analysis
- 7.3.2 Universites and Research Institutions of Bone Densitometer Growth Driving Factor Analysis



7.3.3 Others of Bone Densitometer Growth Driving Factor Analysis

8 MAJOR MANUFACTURERS ANALYSIS OF BONE DENSITOMETER

- 8.1 GE Healthcare
 - 8.1.1 Company Profile
 - 8.1.2 Product Picture and Specifications
 - 8.1.2.1 Product A
 - 8.1.2.2 Product B
- 8.1.3 GE Healthcare 2017 Bone Densitometer Sales, Ex-factory Price, Revenue,

Gross Margin Analysis

- 8.1.4 GE Healthcare 2017 Bone Densitometer Business Region Distribution Analysis
- 8.2 Hologic
 - 8.2.1 Company Profile
 - 8.2.2 Product Picture and Specifications
 - 8.2.2.1 Product A
 - 8.2.2.2 Product B
- 8.2.3 Hologic 2017 Bone Densitometer Sales, Ex-factory Price, Revenue, Gross Margin Analysis
 - 8.2.4 Hologic 2017 Bone Densitometer Business Region Distribution Analysis
- 8.3 Furuno
 - 8.3.1 Company Profile
 - 8.3.2 Product Picture and Specifications
 - 8.3.2.1 Product A
 - 8.3.2.2 Product B
- 8.3.3 Furuno 2017 Bone Densitometer Sales, Ex-factory Price, Revenue, Gross Margin Analysis
 - 8.3.4 Furuno 2017 Bone Densitometer Business Region Distribution Analysis
- 8.4 OSTEOSYS
 - 8.4.1 Company Profile
 - 8.4.2 Product Picture and Specifications
 - 8.4.2.1 Product A
 - 8.4.2.2 Product B
- 8.4.3 OSTEOSYS 2017 Bone Densitometer Sales, Ex-factory Price, Revenue, Gross Margin Analysis
- 8.4.4 OSTEOSYS 2017 Bone Densitometer Business Region Distribution Analysis 8.5 DMS
 - 8.5.1 Company Profile
 - 8.5.2 Product Picture and Specifications



- 8.5.2.1 Product A
- 8.5.2.2 Product B
- 8.5.3 DMS 2017 Bone Densitometer Sales, Ex-factory Price, Revenue, Gross Margin Analysis
- 8.5.4 DMS 2017 Bone Densitometer Business Region Distribution Analysis
- 8.6 Swissray Medical
 - 8.6.1 Company Profile
 - 8.6.2 Product Picture and Specifications
 - 8.6.2.1 Product A
 - 8.6.2.2 Product B
- 8.6.3 Swissray Medical 2017 Bone Densitometer Sales, Ex-factory Price, Revenue, Gross Margin Analysis
- 8.6.4 Swissray Medical 2017 Bone Densitometer Business Region Distribution Analysis
- 8.7 Scanflex Healthcare
 - 8.7.1 Company Profile
 - 8.7.2 Product Picture and Specifications
 - 8.7.2.1 Product A
 - 8.7.2.2 Product B
- 8.7.3 Scanflex Healthcare 2017 Bone Densitometer Sales, Ex-factory Price, Revenue, Gross Margin Analysis
- 8.7.4 Scanflex Healthcare 2017 Bone Densitometer Business Region Distribution Analysis
- 8.8 Medilink
 - 8.8.1 Company Profile
 - 8.8.2 Product Picture and Specifications
 - 8.8.2.1 Product A
 - 8.8.2.2 Product B
- 8.8.3 Medilink 2017 Bone Densitometer Sales, Ex-factory Price, Revenue, Gross Margin Analysis
- 8.8.4 Medilink 2017 Bone Densitometer Business Region Distribution Analysis
- 8.9 BeamMed
 - 8.9.1 Company Profile
 - 8.9.2 Product Picture and Specifications
 - 8.9.2.1 Product A
 - 8.9.2.2 Product B
- 8.9.3 BeamMed 2017 Bone Densitometer Sales, Ex-factory Price, Revenue, Gross Margin Analysis
- 8.9.4 BeamMed 2017 Bone Densitometer Business Region Distribution Analysis



- 8.10 l'acn
 - 8.10.1 Company Profile
 - 8.10.2 Product Picture and Specifications
 - 8.10.2.1 Product A
 - 8.10.2.2 Product B
- 8.10.3 l'acn 2017 Bone Densitometer Sales, Ex-factory Price, Revenue, Gross Margin Analysis
 - 8.10.4 l'acn 2017 Bone Densitometer Business Region Distribution Analysis
- 8.11 CompuMed
- 8.12 Techshot
- 8.13 Osteometer
- 8.14 Lone Oak Medical
- 8.15 Horus
- 8.16 Kanrota Digital

9 DEVELOPMENT TREND OF ANALYSIS OF BONE DENSITOMETER MARKET

- 9.1 Global Bone Densitometer Market Trend Analysis
 - 9.1.1 Global 2018-2025 Bone Densitometer Market Size (Volume and Value) Forecast
 - 9.1.2 Global 2018-2025 Bone Densitometer Sales Price Forecast
- 9.2 Bone Densitometer Regional Market Trend
 - 9.2.1 North America 2018-2025 Bone Densitometer Consumption Forecast
 - 9.2.2 Europe 2018-2025 Bone Densitometer Consumption Forecast
- 9.2.3 China 2018-2025 Bone Densitometer Consumption Forecast
- 9.2.4 Japan 2018-2025 Bone Densitometer Consumption Forecast
- 9.2.5 Southeast Asia 2018-2025 Bone Densitometer Consumption Forecast
- 9.2.6 India 2018-2025 Bone Densitometer Consumption Forecast
- 9.3 Bone Densitometer Market Trend (Product Type)
- 9.4 Bone Densitometer Market Trend (Application)

10 BONE DENSITOMETER MARKETING TYPE ANALYSIS

- 10.1 Bone Densitometer Regional Marketing Type Analysis
- 10.2 Bone Densitometer International Trade Type Analysis
- 10.3 Traders or Distributors with Contact Information of Bone Densitometer by Region
- 10.4 Bone Densitometer Supply Chain Analysis

11 CONSUMERS ANALYSIS OF BONE DENSITOMETER



- 11.1 Consumer 1 Analysis
- 11.2 Consumer 2 Analysis
- 11.3 Consumer 3 Analysis
- 11.4 Consumer 4 Analysis

12 CONCLUSION OF THE GLOBAL BONE DENSITOMETER MARKET PROFESSIONAL SURVEY REPORT 2017

Methodology Analyst Introduction Data Source

The report requires updating with new data and is sent in 2-3 business days after order is placed.



List Of Tables

LIST OF TABLES AND FIGURES

Figure Picture of Bone Densitometer

Table Product Specifications of Bone Densitometer

Table Classification of Bone Densitometer

Figure Global Production Market Share of Bone Densitometer by Type in 2017

Figure DEXA Picture

Table Major Manufacturers of DEXA

Figure Ultrasound Picture

Table Major Manufacturers of Ultrasound

Figure QCT Picture

Table Major Manufacturers of QCT

Figure Others Picture

Table Major Manufacturers of Others

Table Applications of Bone Densitometer

Figure Global Consumption Volume Market Share of Bone Densitometer by Application in 2017

Figure Hospitals and Clinics Examples

Table Major Consumers in Hospitals and Clinics

Figure Universites and Research Institutions Examples

Table Major Consumers in Universites and Research Institutions

Figure Others Examples

Table Major Consumers in Others

Figure Market Share of Bone Densitometer by Regions

Figure North America Bone Densitometer Market Size (Million USD) (2013-2025)

Figure Europe Bone Densitometer Market Size (Million USD) (2013-2025)

Figure China Bone Densitometer Market Size (Million USD) (2013-2025)

Figure Japan Bone Densitometer Market Size (Million USD) (2013-2025)

Figure Southeast Asia Bone Densitometer Market Size (Million USD) (2013-2025)

Figure India Bone Densitometer Market Size (Million USD) (2013-2025)

Table Bone Densitometer Raw Material and Suppliers

Table Manufacturing Cost Structure Analysis of Bone Densitometer in 2017

Figure Manufacturing Process Analysis of Bone Densitometer

Figure Industry Chain Structure of Bone Densitometer

Table Capacity and Commercial Production Date of Global Bone Densitometer Major Manufacturers in 2017

Table Manufacturing Plants Distribution of Global Bone Densitometer Major



Manufacturers in 2017

Table R&D Status and Technology Source of Global Bone Densitometer Major Manufacturers in 2017

Table Raw Materials Sources Analysis of Global Bone Densitometer Major Manufacturers in 2017

Table Global Capacity, Sales, Price, Cost, Sales Revenue (M USD) and Gross Margin of Bone Densitometer 2013-2018E

Figure Global 2013-2018E Bone Densitometer Market Size (Volume) and Growth Rate

Figure Global 2013-2018E Bone Densitometer Market Size (Value) and Growth Rate

Table 2013-2018E Global Bone Densitometer Capacity and Growth Rate

Table 2017 Global Bone Densitometer Capacity (K Units) List (Company Segment)

Table 2013-2018E Global Bone Densitometer Sales (K Units) and Growth Rate

Table 2017 Global Bone Densitometer Sales (K Units) List (Company Segment)

Table 2013-2018E Global Bone Densitometer Sales Price (USD/Unit)

Table 2017 Global Bone Densitometer Sales Price (USD/Unit) List (Company Segment)

Figure North America Capacity Overview

Table North America Supply, Import, Export and Consumption (K Units) of Bone Densitometer 2013-2018E

Figure North America 2013-2018E Bone Densitometer Sales Price (USD/Unit)

Figure North America 2017 Bone Densitometer Sales Market Share

Figure Europe Capacity Overview

Table Europe Supply, Import, Export and Consumption (K Units) of Bone Densitometer 2013-2018E

Figure Europe 2013-2018E Bone Densitometer Sales Price (USD/Unit)

Figure Europe 2017 Bone Densitometer Sales Market Share

Figure China Capacity Overview

Table China Supply, Import, Export and Consumption (K Units) of Bone Densitometer 2013-2018E

Figure China 2013-2018E Bone Densitometer Sales Price (USD/Unit)

Figure China 2017 Bone Densitometer Sales Market Share

Figure Japan Capacity Overview

Table Japan Supply, Import, Export and Consumption (K Units) of Bone Densitometer 2013-2018E

Figure Japan 2013-2018E Bone Densitometer Sales Price (USD/Unit)

Figure Japan 2017 Bone Densitometer Sales Market Share

Figure Southeast Asia Capacity Overview

Table Southeast Asia Supply, Import, Export and Consumption (K Units) of Bone Densitometer 2013-2018E

Figure Southeast Asia 2013-2018E Bone Densitometer Sales Price (USD/Unit)



Figure Southeast Asia 2017 Bone Densitometer Sales Market Share

Figure India Capacity Overview

Table India Supply, Import, Export and Consumption (K Units) of Bone Densitometer 2013-2018E

Figure India 2013-2018E Bone Densitometer Sales Price (USD/Unit)

Figure India 2017 Bone Densitometer Sales Market Share

Table Global 2013-2018E Bone Densitometer Sales (K Units) by Type

Table Different Types Bone Densitometer Product Interview Price

Table Global 2013-2018E Bone Densitometer Sales (K Units) by Application

Table Different Application Bone Densitometer Product Interview Price

Table GE Healthcare Information List

Table Product Overview

Table 2017 GE Healthcare Bone Densitometer Revenue (Million USD), Sales (K Units),

Ex-factory Price (USD/Unit)

Figure 2017 GE Healthcare Bone Densitometer Business Region Distribution

Table Hologic Information List

Table Product Overview

Table 2017 Hologic Bone Densitometer Revenue (Million USD), Sales (K Units), Exfactory Price (USD/Unit)

Figure 2017 Hologic Bone Densitometer Business Region Distribution

Table Furuno Information List

Table Product Overview

Table 2017 Furuno Bone Densitometer Revenue (Million USD), Sales (K Units), Exfactory Price (USD/Unit)

Figure 2017 Furuno Bone Densitometer Business Region Distribution

Table OSTEOSYS Information List

Table Product Overview

Table 2017 OSTEOSYS Bone Densitometer Revenue (Million USD), Sales (K Units),

Ex-factory Price (USD/Unit)

Figure 2017 OSTEOSYS Bone Densitometer Business Region Distribution

Table DMS Information List

Table Product Overview

Table 2017 DMS Bone Densitometer Revenue (Million USD), Sales (K Units), Exfactory Price (USD/Unit)

Figure 2017 DMS Bone Densitometer Business Region Distribution

Table Swissray Medical Information List

Table Product Overview

Table 2017 Swissray Medical Bone Densitometer Revenue (Million USD), Sales (K Units), Ex-factory Price (USD/Unit)



Figure 2017 Swissray Medical Bone Densitometer Business Region Distribution

Table Scanflex Healthcare Information List

Table Product Overview

Table 2017 Scanflex Healthcare Bone Densitometer Revenue (Million USD), Sales (K

Units), Ex-factory Price (USD/Unit)

Figure 2017 Scanflex Healthcare Bone Densitometer Business Region Distribution

Table Medilink Information List

Table Product Overview

Table 2017 Medilink Bone Densitometer Revenue (Million USD), Sales (K Units), Exfactory Price (USD/Unit)

Figure 2017 Medilink Bone Densitometer Business Region Distribution

Table BeamMed Information List

Table Product Overview

Table 2017 BeamMed Bone Densitometer Revenue (Million USD), Sales (K Units), Exfactory Price (USD/Unit)

Figure 2017 BeamMed Bone Densitometer Business Region Distribution

Table l'acn Information List

Table Product Overview

Table 2017 l'acn Bone Densitometer Revenue (Million USD), Sales (K Units), Ex-factory Price (USD/Unit)

Figure 2017 l'acn Bone Densitometer Business Region Distribution

Table CompuMed Information List

Table Techshot Information List

Table Osteometer Information List

Table Lone Oak Medical Information List

Table Horus Information List

Table Kanrota Digital Information List

Figure Global 2018-2025 Bone Densitometer Market Size (K Units) and Growth Rate Forecast

Figure Global 2018-2025 Bone Densitometer Market Size (Million USD) and Growth Rate Forecast

Figure Global 2018-2025 Bone Densitometer Sales Price (USD/Unit) Forecast

Figure North America 2018-2025 Bone Densitometer Consumption Volume (K Units) and Growth Rate Forecast

Figure China 2018-2025 Bone Densitometer Consumption Volume (K Units) and Growth Rate Forecast

Figure Europe 2018-2025 Bone Densitometer Consumption Volume (K Units) and Growth Rate Forecast

Figure Southeast Asia 2018-2025 Bone Densitometer Consumption Volume (K Units)



and Growth Rate Forecast

Figure Japan 2018-2025 Bone Densitometer Consumption Volume (K Units) and Growth Rate Forecast

Figure India 2018-2025 Bone Densitometer Consumption Volume (K Units) and Growth Rate Forecast

Table Global Sales Volume (K Units) of Bone Densitometer by Type 2018-2025
Table Global Consumption Volume (K Units) of Bone Densitometer by Application 2018-2025

Table Traders or Distributors with Contact Information of Bone Densitometer by Region



I would like to order

Product name: Global Bone Densitometer Market Professional Survey Report 2018

Product link: https://marketpublishers.com/r/GE29D2F9009EN.html

Price: US\$ 3,500.00 (Single User License / Electronic Delivery)

If you want to order Corporate License or Hard Copy, please, contact our Customer

Service:

info@marketpublishers.com

Payment

First name:

To pay by Credit Card (Visa, MasterCard, American Express, PayPal), please, click button on product page https://marketpublishers.com/r/GE29D2F9009EN.html

To pay by Wire Transfer, please, fill in your contact details in the form below:

Last name:	
Email:	
Company:	
Address:	
City:	
Zip code:	
Country:	
Tel:	
Fax:	
Your message:	
	**All fields are required
	Custumer signature

To place an order via fax simply print this form, fill in the information below and fax the completed form to +44 20 7900 3970

& Conditions at https://marketpublishers.com/docs/terms.html

Please, note that by ordering from marketpublishers.com you are agreeing to our Terms