

Global Blow Moulding Machine Market Professional Survey Report 2018

https://marketpublishers.com/r/G37AB8CE7CCEN.html

Date: June 2018

Pages: 121

Price: US\$ 3,500.00 (Single User License)

ID: G37AB8CE7CCEN

Abstracts

This report studies the global Blow Moulding Machine market status and forecast, categorizes the global Blow Moulding Machine market size (value & volume) by manufacturers, type, application, and region.

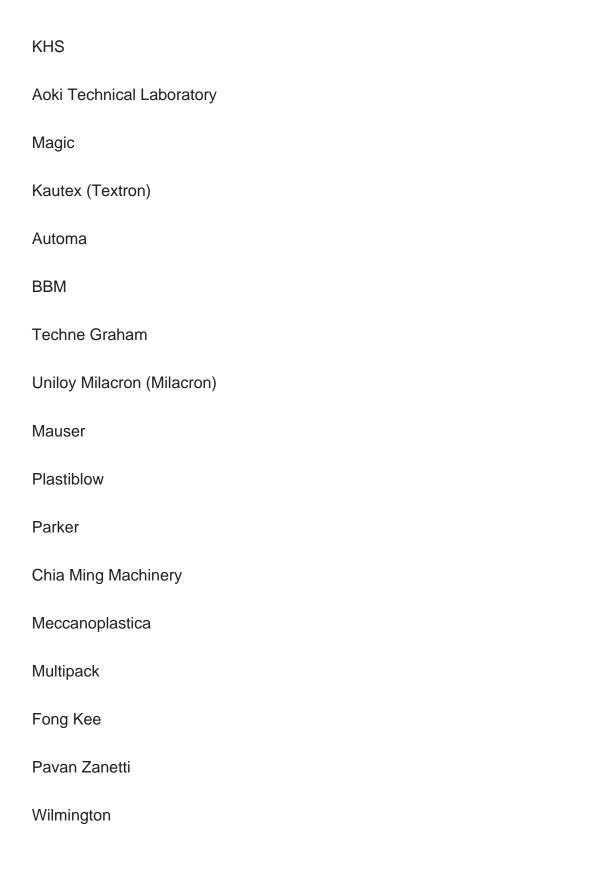
This report focuses on the top manufacturers in North America, Europe, Japan, China, India, Southeast Asia and other regions (Central & South America, and Middle East & Africa).

The global Blow Moulding Machine market is valued at xx million US\$ in 2017 and is expected to reach xx million US\$ by the end of 2025, growing at a CAGR of xx.x % between 2018 and 2025.

The major manufacturers covered in this report

Sidel (Tetra Laval)
Sipa
Jomar
SMF
Krones
Bekum
Graham Engineering



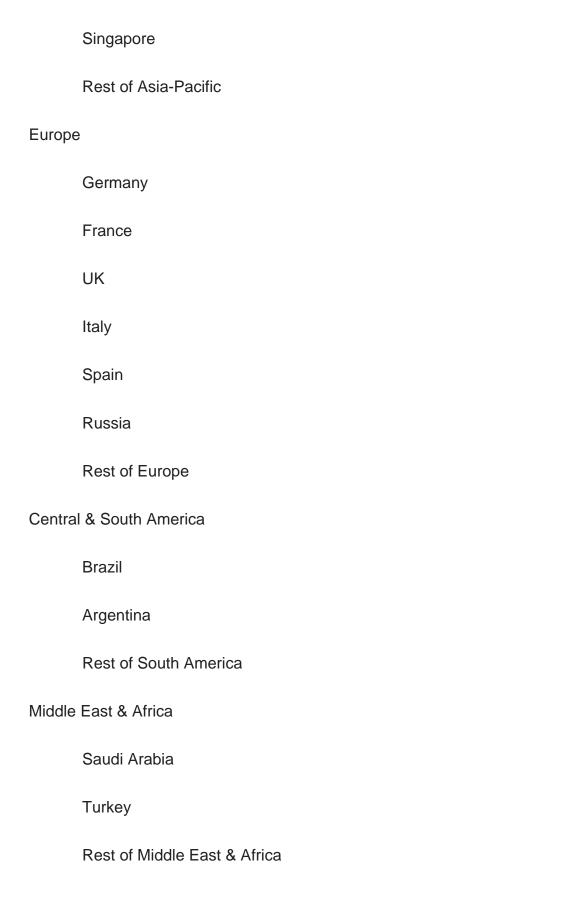


Geographically, this report studies the top producers and consumers, focuses on product capacity, production, value, consumption, market share and growth opportunity in these key regions, covering



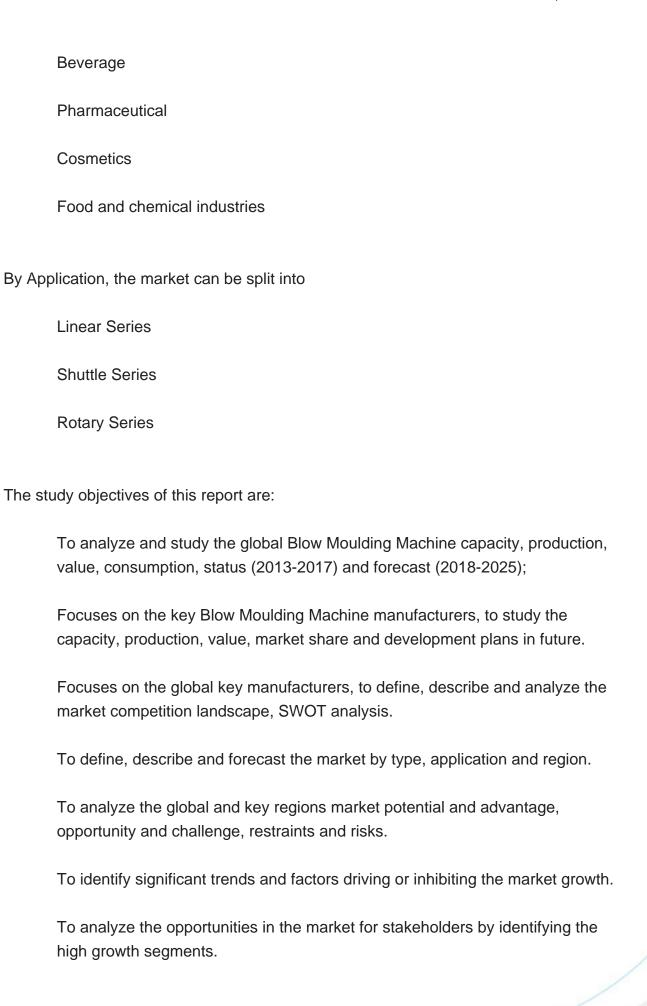
North America
Europe
China
Japan
India
Southeast Asia
Other regions (Central & South America, Middle East & Africa)
The regional scope of the study is as follows:
North America
United States
Canada
Mexico
Asia-Pacific
China
India
Japan
South Korea
Australia
Indonesia





On the basis of product, this report displays the production, revenue, price, market share and growth rate of each type, primarily split into







To strategically analyze each submarket with respect to individual growth trend and their contribution to the market.

To analyze competitive developments such as expansions, agreements, new product launches, and acquisitions in the market.

To strategically profile the key players and comprehensively analyze their growth strategies.

In this study, the years considered to estimate the market size of Blow Moulding Machine are as follows:

History Year: 2013-2017

Base Year: 2017

Estimated Year: 2018

Forecast Year 2018 to 2025

For the data information by region, company, type and application, 2017 is considered as the base year. Whenever data information was unavailable for the base year, the prior year has been considered.

Key Stakeholders

Blow Moulding Machine Manufacturers

Blow Moulding Machine Distributors/Traders/Wholesalers

Blow Moulding Machine Subcomponent Manufacturers

Industry Association

Downstream Vendors

Available Customizations

With the given market data, QYResearch offers customizations according to the company's specific needs. The following customization options are available for the report:

Regional and country-level analysis of the Blow Moulding Machine market, by end-use. Detailed analysis and profiles of additional market players.



Contents

Global Blow Moulding Machine Market Professional Survey Report 2018

1 INDUSTRY OVERVIEW OF BLOW MOULDING MACHINE

- 1.1 Definition and Specifications of Blow Moulding Machine
 - 1.1.1 Definition of Blow Moulding Machine
 - 1.1.2 Specifications of Blow Moulding Machine
- 1.2 Classification of Blow Moulding Machine
 - 1.2.1 Beverage
 - 1.2.2 Pharmaceutical
 - 1.2.3 Cosmetics
- 1.2.4 Food and chemical industries
- 1.3 Applications of Blow Moulding Machine
 - 1.3.1 Linear Series
 - 1.3.2 Shuttle Series
 - 1.3.3 Rotary Series
- 1.4 Market Segment by Regions
 - 1.4.1 North America
 - 1.4.2 Europe
 - 1.4.3 China
 - 1.4.4 Japan
 - 1.4.5 Southeast Asia
 - 1.4.6 India

2 MANUFACTURING COST STRUCTURE ANALYSIS OF BLOW MOULDING MACHINE

- 2.1 Raw Material and Suppliers
- 2.2 Manufacturing Cost Structure Analysis of Blow Moulding Machine
- 2.3 Manufacturing Process Analysis of Blow Moulding Machine
- 2.4 Industry Chain Structure of Blow Moulding Machine

3 TECHNICAL DATA AND MANUFACTURING PLANTS ANALYSIS OF BLOW MOULDING MACHINE

3.1 Capacity and Commercial Production Date of Global Blow Moulding Machine Major Manufacturers in 2017



- 3.2 Manufacturing Plants Distribution of Global Blow Moulding Machine Major Manufacturers in 2017
- 3.3 R&D Status and Technology Source of Global Blow Moulding Machine Major Manufacturers in 2017
- 3.4 Raw Materials Sources Analysis of Global Blow Moulding Machine Major Manufacturers in 2017

4 GLOBAL BLOW MOULDING MACHINE OVERALL MARKET OVERVIEW

- 4.1 2013-2018E Overall Market Analysis
- 4.2 Capacity Analysis
- 4.2.1 2013-2018E Global Blow Moulding Machine Capacity and Growth Rate Analysis
- 4.2.2 2017 Blow Moulding Machine Capacity Analysis (Company Segment)
- 4.3 Sales Analysis
 - 4.3.1 2013-2018E Global Blow Moulding Machine Sales and Growth Rate Analysis
 - 4.3.2 2017 Blow Moulding Machine Sales Analysis (Company Segment)
- 4.4 Sales Price Analysis
- 4.4.1 2013-2018E Global Blow Moulding Machine Sales Price
- 4.4.2 2017 Blow Moulding Machine Sales Price Analysis (Company Segment)

5 BLOW MOULDING MACHINE REGIONAL MARKET ANALYSIS

- 5.1 North America Blow Moulding Machine Market Analysis
 - 5.1.1 North America Blow Moulding Machine Market Overview
- 5.1.2 North America 2013-2018E Blow Moulding Machine Local Supply, Import, Export, Local Consumption Analysis
- 5.1.3 North America 2013-2018E Blow Moulding Machine Sales Price Analysis
- 5.1.4 North America 2017 Blow Moulding Machine Market Share Analysis
- 5.2 Europe Blow Moulding Machine Market Analysis
 - 5.2.1 Europe Blow Moulding Machine Market Overview
- 5.2.2 Europe 2013-2018E Blow Moulding Machine Local Supply, Import, Export, Local Consumption Analysis
 - 5.2.3 Europe 2013-2018E Blow Moulding Machine Sales Price Analysis
 - 5.2.4 Europe 2017 Blow Moulding Machine Market Share Analysis
- 5.3 China Blow Moulding Machine Market Analysis
 - 5.3.1 China Blow Moulding Machine Market Overview
- 5.3.2 China 2013-2018E Blow Moulding Machine Local Supply, Import, Export, Local Consumption Analysis
 - 5.3.3 China 2013-2018E Blow Moulding Machine Sales Price Analysis



- 5.3.4 China 2017 Blow Moulding Machine Market Share Analysis
- 5.4 Japan Blow Moulding Machine Market Analysis
 - 5.4.1 Japan Blow Moulding Machine Market Overview
- 5.4.2 Japan 2013-2018E Blow Moulding Machine Local Supply, Import, Export, Local Consumption Analysis
- 5.4.3 Japan 2013-2018E Blow Moulding Machine Sales Price Analysis
- 5.4.4 Japan 2017 Blow Moulding Machine Market Share Analysis
- 5.5 Southeast Asia Blow Moulding Machine Market Analysis
 - 5.5.1 Southeast Asia Blow Moulding Machine Market Overview
- 5.5.2 Southeast Asia 2013-2018E Blow Moulding Machine Local Supply, Import, Export, Local Consumption Analysis
- 5.5.3 Southeast Asia 2013-2018E Blow Moulding Machine Sales Price Analysis
- 5.5.4 Southeast Asia 2017 Blow Moulding Machine Market Share Analysis
- 5.6 India Blow Moulding Machine Market Analysis
 - 5.6.1 India Blow Moulding Machine Market Overview
- 5.6.2 India 2013-2018E Blow Moulding Machine Local Supply, Import, Export, Local Consumption Analysis
 - 5.6.3 India 2013-2018E Blow Moulding Machine Sales Price Analysis
- 5.6.4 India 2017 Blow Moulding Machine Market Share Analysis

6 GLOBAL 2013-2018E BLOW MOULDING MACHINE SEGMENT MARKET ANALYSIS (BY TYPE)

- 6.1 Global 2013-2018E Blow Moulding Machine Sales by Type
- 6.2 Different Types of Blow Moulding Machine Product Interview Price Analysis
- 6.3 Different Types of Blow Moulding Machine Product Driving Factors Analysis
- 6.3.1 Beverage of Blow Moulding Machine Growth Driving Factor Analysis
- 6.3.2 Pharmaceutical of Blow Moulding Machine Growth Driving Factor Analysis
- 6.3.3 Cosmetics of Blow Moulding Machine Growth Driving Factor Analysis
- 6.3.4 Food and chemical industries of Blow Moulding Machine Growth Driving Factor Analysis

7 GLOBAL 2013-2018E BLOW MOULDING MACHINE SEGMENT MARKET ANALYSIS (BY APPLICATION)

- 7.1 Global 2013-2018E Blow Moulding Machine Consumption by Application
- 7.2 Different Application of Blow Moulding Machine Product Interview Price Analysis
- 7.3 Different Application of Blow Moulding Machine Product Driving Factors Analysis
- 7.3.1 Linear Series of Blow Moulding Machine Growth Driving Factor Analysis



- 7.3.2 Shuttle Series of Blow Moulding Machine Growth Driving Factor Analysis
- 7.3.3 Rotary Series of Blow Moulding Machine Growth Driving Factor Analysis

8 MAJOR MANUFACTURERS ANALYSIS OF BLOW MOULDING MACHINE

- 8.1 Sidel (Tetra Laval)
 - 8.1.1 Company Profile
 - 8.1.2 Product Picture and Specifications
 - 8.1.2.1 Product A
 - 8.1.2.2 Product B
- 8.1.3 Sidel (Tetra Laval) 2017 Blow Moulding Machine Sales, Ex-factory Price, Revenue, Gross Margin Analysis
- 8.1.4 Sidel (Tetra Laval) 2017 Blow Moulding Machine Business Region Distribution Analysis
- 8.2 Sipa
 - 8.2.1 Company Profile
 - 8.2.2 Product Picture and Specifications
 - 8.2.2.1 Product A
 - 8.2.2.2 Product B
- 8.2.3 Sipa 2017 Blow Moulding Machine Sales, Ex-factory Price, Revenue, Gross Margin Analysis
- 8.2.4 Sipa 2017 Blow Moulding Machine Business Region Distribution Analysis
- 8.3 Jomar
 - 8.3.1 Company Profile
 - 8.3.2 Product Picture and Specifications
 - 8.3.2.1 Product A
 - 8.3.2.2 Product B
- 8.3.3 Jomar 2017 Blow Moulding Machine Sales, Ex-factory Price, Revenue, Gross Margin Analysis
- 8.3.4 Jomar 2017 Blow Moulding Machine Business Region Distribution Analysis 8.4 SMF
 - 8.4.1 Company Profile
 - 8.4.2 Product Picture and Specifications
 - 8.4.2.1 Product A
 - 8.4.2.2 Product B
- 8.4.3 SMF 2017 Blow Moulding Machine Sales, Ex-factory Price, Revenue, Gross Margin Analysis
- 8.4.4 SMF 2017 Blow Moulding Machine Business Region Distribution Analysis8.5 Krones



- 8.5.1 Company Profile
- 8.5.2 Product Picture and Specifications
 - 8.5.2.1 Product A
 - 8.5.2.2 Product B
- 8.5.3 Krones 2017 Blow Moulding Machine Sales, Ex-factory Price, Revenue, Gross Margin Analysis
- 8.5.4 Krones 2017 Blow Moulding Machine Business Region Distribution Analysis 8.6 Bekum
 - 8.6.1 Company Profile
 - 8.6.2 Product Picture and Specifications
 - 8.6.2.1 Product A
 - 8.6.2.2 Product B
- 8.6.3 Bekum 2017 Blow Moulding Machine Sales, Ex-factory Price, Revenue, Gross Margin Analysis
- 8.6.4 Bekum 2017 Blow Moulding Machine Business Region Distribution Analysis
- 8.7 Graham Engineering
 - 8.7.1 Company Profile
 - 8.7.2 Product Picture and Specifications
 - 8.7.2.1 Product A
 - 8.7.2.2 Product B
- 8.7.3 Graham Engineering 2017 Blow Moulding Machine Sales, Ex-factory Price, Revenue, Gross Margin Analysis
- 8.7.4 Graham Engineering 2017 Blow Moulding Machine Business Region Distribution Analysis
- 8.8 KHS
 - 8.8.1 Company Profile
 - 8.8.2 Product Picture and Specifications
 - 8.8.2.1 Product A
 - 8.8.2.2 Product B
- 8.8.3 KHS 2017 Blow Moulding Machine Sales, Ex-factory Price, Revenue, Gross Margin Analysis
- 8.8.4 KHS 2017 Blow Moulding Machine Business Region Distribution Analysis
- 8.9 Aoki Technical Laboratory
 - 8.9.1 Company Profile
 - 8.9.2 Product Picture and Specifications
 - 8.9.2.1 Product A
 - 8.9.2.2 Product B
- 8.9.3 Aoki Technical Laboratory 2017 Blow Moulding Machine Sales, Ex-factory Price, Revenue, Gross Margin Analysis



- 8.9.4 Aoki Technical Laboratory 2017 Blow Moulding Machine Business Region Distribution Analysis
- 8.10 Magic
 - 8.10.1 Company Profile
 - 8.10.2 Product Picture and Specifications
 - 8.10.2.1 Product A
 - 8.10.2.2 Product B
- 8.10.3 Magic 2017 Blow Moulding Machine Sales, Ex-factory Price, Revenue, Gross Margin Analysis
 - 8.10.4 Magic 2017 Blow Moulding Machine Business Region Distribution Analysis
- 8.11 Kautex (Textron)
- 8.12 Automa
- 8.13 BBM
- 8.14 Techne Graham
- 8.15 Uniloy Milacron (Milacron)
- 8.16 Mauser
- 8.17 Plastiblow
- 8.18 Parker
- 8.19 Chia Ming Machinery
- 8.20 Meccanoplastica
- 8.21 Multipack
- 8.22 Fong Kee
- 8.23 Pavan Zanetti
- 8.24 Wilmington

9 DEVELOPMENT TREND OF ANALYSIS OF BLOW MOULDING MACHINE MARKET

- 9.1 Global Blow Moulding Machine Market Trend Analysis
- 9.1.1 Global 2018-2025 Blow Moulding Machine Market Size (Volume and Value) Forecast
- 9.1.2 Global 2018-2025 Blow Moulding Machine Sales Price Forecast
- 9.2 Blow Moulding Machine Regional Market Trend
 - 9.2.1 North America 2018-2025 Blow Moulding Machine Consumption Forecast
 - 9.2.2 Europe 2018-2025 Blow Moulding Machine Consumption Forecast
 - 9.2.3 China 2018-2025 Blow Moulding Machine Consumption Forecast
 - 9.2.4 Japan 2018-2025 Blow Moulding Machine Consumption Forecast
- 9.2.5 Southeast Asia 2018-2025 Blow Moulding Machine Consumption Forecast
- 9.2.6 India 2018-2025 Blow Moulding Machine Consumption Forecast



- 9.3 Blow Moulding Machine Market Trend (Product Type)
- 9.4 Blow Moulding Machine Market Trend (Application)

10 BLOW MOULDING MACHINE MARKETING TYPE ANALYSIS

- 10.1 Blow Moulding Machine Regional Marketing Type Analysis
- 10.2 Blow Moulding Machine International Trade Type Analysis
- 10.3 Traders or Distributors with Contact Information of Blow Moulding Machine by Region
- 10.4 Blow Moulding Machine Supply Chain Analysis

11 CONSUMERS ANALYSIS OF BLOW MOULDING MACHINE

- 11.1 Consumer 1 Analysis
- 11.2 Consumer 2 Analysis
- 11.3 Consumer 3 Analysis
- 11.4 Consumer 4 Analysis

12 CONCLUSION OF THE GLOBAL BLOW MOULDING MACHINE MARKET PROFESSIONAL SURVEY REPORT 2017

Methodology
Analyst Introduction
Data Source

The report requires updating with new data and is sent in 2-3 business days after order is placed.



List Of Tables

LIST OF TABLES AND FIGURES

Figure Picture of Blow Moulding Machine

Table Product Specifications of Blow Moulding Machine

Table Classification of Blow Moulding Machine

Figure Global Production Market Share of Blow Moulding Machine by Type in 2017

Figure Beverage Picture

Table Major Manufacturers of Beverage

Figure Pharmaceutical Picture

Table Major Manufacturers of Pharmaceutical

Figure Cosmetics Picture

Table Major Manufacturers of Cosmetics

Figure Food and chemical industries Picture

Table Major Manufacturers of Food and chemical industries

Table Applications of Blow Moulding Machine

Figure Global Consumption Volume Market Share of Blow Moulding Machine by

Application in 2017

Figure Linear Series Examples

Table Major Consumers in Linear Series

Figure Shuttle Series Examples

Table Major Consumers in Shuttle Series

Figure Rotary Series Examples

Table Major Consumers in Rotary Series

Figure Market Share of Blow Moulding Machine by Regions

Figure North America Blow Moulding Machine Market Size (Million USD) (2013-2025)

Figure Europe Blow Moulding Machine Market Size (Million USD) (2013-2025)

Figure China Blow Moulding Machine Market Size (Million USD) (2013-2025)

Figure Japan Blow Moulding Machine Market Size (Million USD) (2013-2025)

Figure Southeast Asia Blow Moulding Machine Market Size (Million USD) (2013-2025)

Figure India Blow Moulding Machine Market Size (Million USD) (2013-2025)

Table Blow Moulding Machine Raw Material and Suppliers

Table Manufacturing Cost Structure Analysis of Blow Moulding Machine in 2017

Figure Manufacturing Process Analysis of Blow Moulding Machine

Figure Industry Chain Structure of Blow Moulding Machine

Table Capacity and Commercial Production Date of Global Blow Moulding Machine

Major Manufacturers in 2017

Table Manufacturing Plants Distribution of Global Blow Moulding Machine Major



Manufacturers in 2017

Table R&D Status and Technology Source of Global Blow Moulding Machine Major Manufacturers in 2017

Table Raw Materials Sources Analysis of Global Blow Moulding Machine Major Manufacturers in 2017

Table Global Capacity, Sales, Price, Cost, Sales Revenue (M USD) and Gross Margin of Blow Moulding Machine 2013-2018E

Figure Global 2013-2018E Blow Moulding Machine Market Size (Volume) and Growth Rate

Figure Global 2013-2018E Blow Moulding Machine Market Size (Value) and Growth Rate

Table 2013-2018E Global Blow Moulding Machine Capacity and Growth Rate

Table 2017 Global Blow Moulding Machine Capacity (K Units) List (Company Segment)

Table 2013-2018E Global Blow Moulding Machine Sales (K Units) and Growth Rate

Table 2017 Global Blow Moulding Machine Sales (K Units) List (Company Segment)

Table 2013-2018E Global Blow Moulding Machine Sales Price (USD/Unit)

Table 2017 Global Blow Moulding Machine Sales Price (USD/Unit) List (Company Segment)

Figure North America Capacity Overview

Table North America Supply, Import, Export and Consumption (K Units) of Blow Moulding Machine 2013-2018E

Figure North America 2013-2018E Blow Moulding Machine Sales Price (USD/Unit)

Figure North America 2017 Blow Moulding Machine Sales Market Share

Figure Europe Capacity Overview

Table Europe Supply, Import, Export and Consumption (K Units) of Blow Moulding Machine 2013-2018E

Figure Europe 2013-2018E Blow Moulding Machine Sales Price (USD/Unit)

Figure Europe 2017 Blow Moulding Machine Sales Market Share

Figure China Capacity Overview

Table China Supply, Import, Export and Consumption (K Units) of Blow Moulding Machine 2013-2018E

Figure China 2013-2018E Blow Moulding Machine Sales Price (USD/Unit)

Figure China 2017 Blow Moulding Machine Sales Market Share

Figure Japan Capacity Overview

Table Japan Supply, Import, Export and Consumption (K Units) of Blow Moulding Machine 2013-2018E

Figure Japan 2013-2018E Blow Moulding Machine Sales Price (USD/Unit)

Figure Japan 2017 Blow Moulding Machine Sales Market Share

Figure Southeast Asia Capacity Overview



Table Southeast Asia Supply, Import, Export and Consumption (K Units) of Blow Moulding Machine 2013-2018E

Figure Southeast Asia 2013-2018E Blow Moulding Machine Sales Price (USD/Unit)

Figure Southeast Asia 2017 Blow Moulding Machine Sales Market Share

Figure India Capacity Overview

Table India Supply, Import, Export and Consumption (K Units) of Blow Moulding Machine 2013-2018E

Figure India 2013-2018E Blow Moulding Machine Sales Price (USD/Unit)

Figure India 2017 Blow Moulding Machine Sales Market Share

Table Global 2013-2018E Blow Moulding Machine Sales (K Units) by Type

Table Different Types Blow Moulding Machine Product Interview Price

Table Global 2013-2018E Blow Moulding Machine Sales (K Units) by Application

Table Different Application Blow Moulding Machine Product Interview Price

Table Sidel (Tetra Laval) Information List

Table Product A Overview

Table Product B Overview

Table 2017 Sidel (Tetra Laval) Blow Moulding Machine Revenue (Million USD), Sales (K Units), Ex-factory Price (USD/Unit)

Figure 2017 Sidel (Tetra Laval) Blow Moulding Machine Business Region Distribution Table Sipa Information List

Table Product A Overview

Table Product B Overview

Table 2017 Sipa Blow Moulding Machine Revenue (Million USD), Sales (K Units), Exfactory Price (USD/Unit)

Figure 2017 Sipa Blow Moulding Machine Business Region Distribution

Table Jomar Information List

Table Product A Overview

Table Product B Overview

Table 2015 Jomar Blow Moulding Machine Revenue (Million USD), Sales (K Units), Exfactory Price (USD/Unit)

Figure 2017 Jomar Blow Moulding Machine Business Region Distribution

Table SMF Information List

Table Product A Overview

Table Product B Overview

Table 2017 SMF Blow Moulding Machine Revenue (Million USD), Sales (K Units), Exfactory Price (USD/Unit)

Figure 2017 SMF Blow Moulding Machine Business Region Distribution

Table Krones Information List

Table Product A Overview



Table Product B Overview

Table 2017 Krones Blow Moulding Machine Revenue (Million USD), Sales (K Units), Exfactory Price (USD/Unit)

Figure 2017 Krones Blow Moulding Machine Business Region Distribution

Table Bekum Information List

Table Product A Overview

Table Product B Overview

Table 2017 Bekum Blow Moulding Machine Revenue (Million USD), Sales (K Units), Exfactory Price (USD/Unit)

Figure 2017 Bekum Blow Moulding Machine Business Region Distribution

Table Graham Engineering Information List

Table Product A Overview

Table Product B Overview

Table 2017 Graham Engineering Blow Moulding Machine Revenue (Million USD), Sales (K Units), Ex-factory Price (USD/Unit)

Figure 2017 Graham Engineering Blow Moulding Machine Business Region Distribution

Table KHS Information List

Table Product A Overview

Table Product B Overview

Table 2017 KHS Blow Moulding Machine Revenue (Million USD), Sales (K Units), Exfactory Price (USD/Unit)

Figure 2017 KHS Blow Moulding Machine Business Region Distribution

Table Aoki Technical Laboratory Information List

Table Product A Overview

Table Product B Overview

Table 2017 Aoki Technical Laboratory Blow Moulding Machine Revenue (Million USD),

Sales (K Units), Ex-factory Price (USD/Unit)

Figure 2017 Aoki Technical Laboratory Blow Moulding Machine Business Region

Distribution

Table Magic Information List

Table Product A Overview

Table Product B Overview

Table 2017 Magic Blow Moulding Machine Revenue (Million USD), Sales (K Units), Exfactory Price (USD/Unit)

Figure 2017 Magic Blow Moulding Machine Business Region Distribution

Table Kautex (Textron) Information List

Table Automa Information List

Table BBM Information List

Table Techne Graham Information List



Table Uniloy Milacron (Milacron) Information List

Table Mauser Information List

Table Plastiblow Information List

Table Parker Information List

Table Chia Ming Machinery Information List

Table Meccanoplastica Information List

Table Multipack Information List

Table Fong Kee Information List

Table Pavan Zanetti Information List

Table Wilmington Information List

Figure Global 2018-2025 Blow Moulding Machine Market Size (K Units) and Growth Rate Forecast

Figure Global 2018-2025 Blow Moulding Machine Market Size (Million USD) and Growth Rate Forecast

Figure Global 2018-2025 Blow Moulding Machine Sales Price (USD/Unit) Forecast Figure North America 2018-2025 Blow Moulding Machine Consumption Volume (K Units) and Growth Rate Forecast

Figure China 2018-2025 Blow Moulding Machine Consumption Volume (K Units) and Growth Rate Forecast

Figure Europe 2018-2025 Blow Moulding Machine Consumption Volume (K Units) and Growth Rate Forecast

Figure Southeast Asia 2018-2025 Blow Moulding Machine Consumption Volume (K Units) and Growth Rate Forecast

Figure Japan 2018-2025 Blow Moulding Machine Consumption Volume (K Units) and Growth Rate Forecast

Figure India 2018-2025 Blow Moulding Machine Consumption Volume (K Units) and Growth Rate Forecast

Table Global Sales Volume (K Units) of Blow Moulding Machine by Type 2018-2025
Table Global Consumption Volume (K Units) of Blow Moulding Machine by Application 2018-2025

Table Traders or Distributors with Contact Information of Blow Moulding Machine by Region



I would like to order

Product name: Global Blow Moulding Machine Market Professional Survey Report 2018

Product link: https://marketpublishers.com/r/G37AB8CE7CCEN.html

Price: US\$ 3,500.00 (Single User License / Electronic Delivery)

If you want to order Corporate License or Hard Copy, please, contact our Customer

Service:

info@marketpublishers.com

Payment

To pay by Credit Card (Visa, MasterCard, American Express, PayPal), please, click button on product page https://marketpublishers.com/r/G37AB8CE7CCEN.html

To pay by Wire Transfer, please, fill in your contact details in the form below:

First name:	
Last name:	
Email:	
Company:	
Address:	
City:	
Zip code:	
Country:	
Tel:	
Fax:	
Your message:	
	**All fields are required
	Custumer signature

Please, note that by ordering from marketpublishers.com you are agreeing to our Terms & Conditions at https://marketpublishers.com/docs/terms.html

To place an order via fax simply print this form, fill in the information below and fax the completed form to +44 20 7900 3970