

# Global Balloon Dilatation Catheters Market Research Report 2018

https://marketpublishers.com/r/GBA35789745EN.html

Date: June 2018

Pages: 102

Price: US\$ 2,900.00 (Single User License)

ID: GBA35789745EN

#### **Abstracts**

This report studies the global Balloon Dilatation Catheters market status and forecast, categorizes the global Balloon Dilatation Catheters market size (value & volume) by key players, type, application, and region.

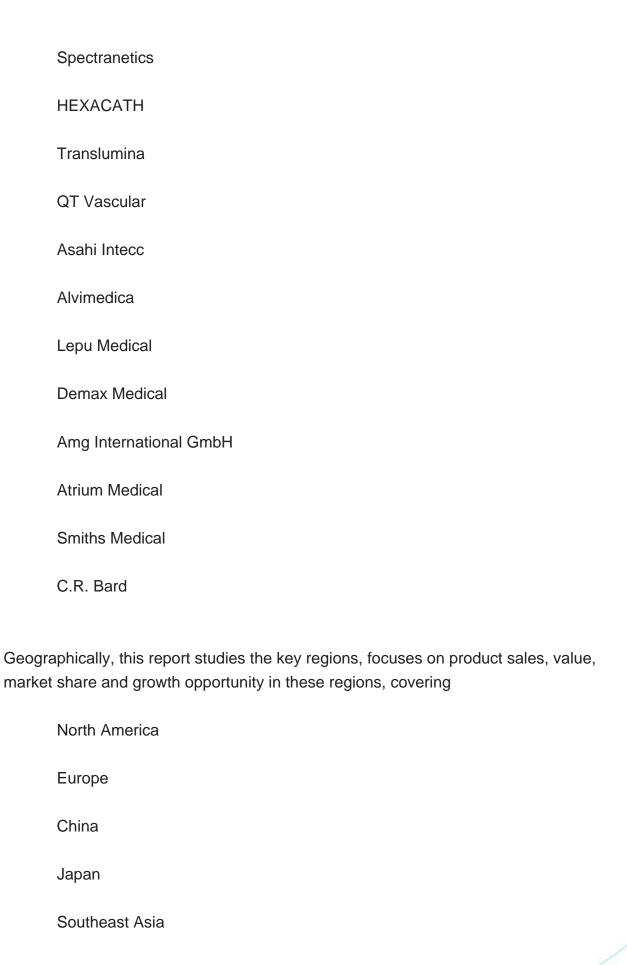
This report focuses on the top players in North America, Europe, Asia-Pacific, South America, and Middle East & Africa.

The global Balloon Dilatation Catheters market is valued at million US\$ in 2017 and will reach million US\$ by the end of 2025, growing at a CAGR of during 2018-2025.

The major manufacturers covered in this report

| Boston Scientific    |
|----------------------|
| Abbott               |
| Terumo Europe        |
| MicroPort Scientific |
| Medtronic            |
| Cordis               |
| B. Braun Melsungen   |
| Natec Medical        |

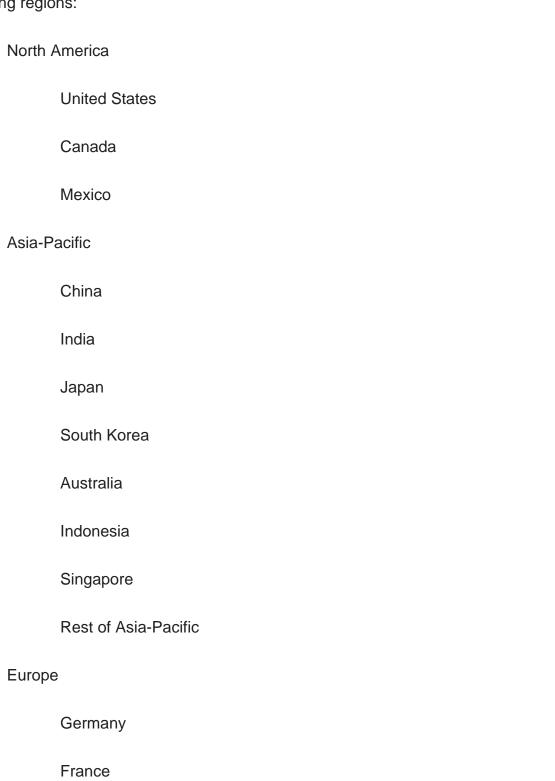






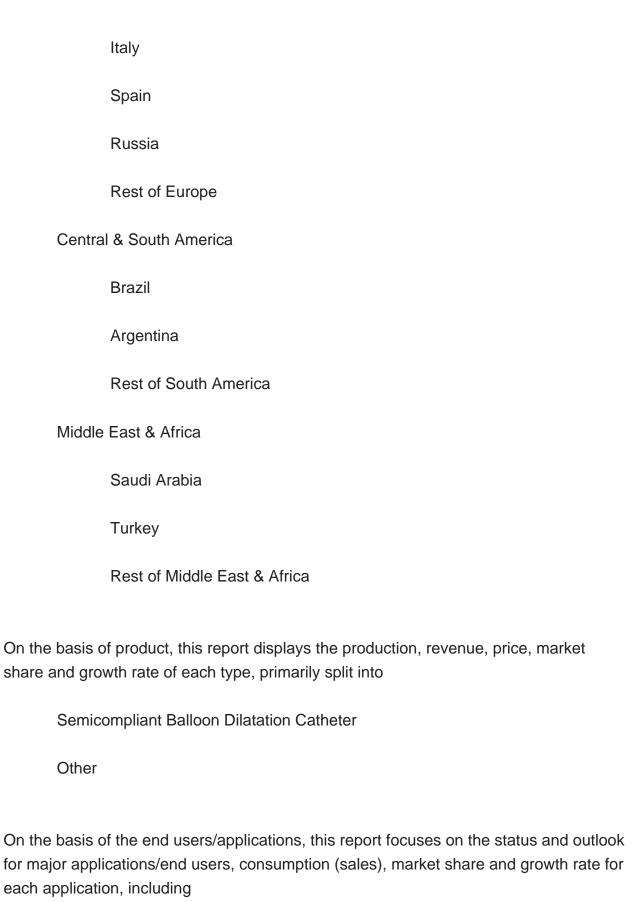
India

We can also provide the customized separate regional or country-level reports, for the following regions:



UK





Interventional Cardiology



Interventional Oncology

Peripheral Intervention

Cardiovascular Surgery

The study objectives of this report are:

To analyze and study the global Balloon Dilatation Catheters sales, value, status (2013-2017) and forecast (2018-2025).

Focuses on the key Balloon Dilatation Catheters manufacturers, to study the sales, value, market share and development plans in future.

Focuses on the global key manufacturers, to define, describe and analyze the market competition landscape, SWOT analysis.

To define, describe and forecast the market by type, application and region.

To analyze the global and key regions market potential and advantage, opportunity and challenge, restraints and risks.

To identify significant trends and factors driving or inhibiting the market growth.

To analyze the opportunities in the market for stakeholders by identifying the high growth segments.

To strategically analyze each submarket with respect to individual growth trend and their contribution to the market

To analyze competitive developments such as expansions, agreements, new product launches, and acquisitions in the market

To strategically profile the key players and comprehensively analyze their growth strategies.



In this study, the years considered to estimate the market size of Balloon Dilatation Catheters are as follows:

History Year: 2013-2017

Base Year: 2017

Estimated Year: 2018

Forecast Year 2018 to 2025

For the data information by region, company, type and application, 2017 is considered as the base year. Whenever data information was unavailable for the base year, the prior year has been considered.

Key Stakeholders

Balloon Dilatation Catheters Manufacturers

Balloon Dilatation Catheters Distributors/Traders/Wholesalers

Balloon Dilatation Catheters Subcomponent Manufacturers

**Industry Association** 

**Downstream Vendors** 

**Available Customizations** 

With the given market data, QYResearch offers customizations according to the company's specific needs. The following customization options are available for the report:

Regional and country-level analysis of the Balloon Dilatation Catheters market, by enduse.

Detailed analysis and profiles of additional market players.



#### **Contents**

Global Balloon Dilatation Catheters Market Research Report 2018

#### 1 BALLOON DILATATION CATHETERS MARKET OVERVIEW

- 1.1 Product Overview and Scope of Balloon Dilatation Catheters
- 1.2 Balloon Dilatation Catheters Segment by Type (Product Category)
- 1.2.1 Global Balloon Dilatation Catheters Production and CAGR (%) Comparison by Type (Product Category)(2013-2025)
- 1.2.2 Global Balloon Dilatation Catheters Production Market Share by Type (Product Category) in 2017
  - 1.2.3 Semicompliant Balloon Dilatation Catheter
  - 1.2.4 Other
- 1.3 Global Balloon Dilatation Catheters Segment by Application
- 1.3.1 Balloon Dilatation Catheters Consumption (Sales) Comparison by Application (2013-2025)
  - 1.3.2 Interventional Cardiology
  - 1.3.3 Interventional Oncology
  - 1.3.4 Peripheral Intervention
  - 1.3.5 Cardiovascular Surgery
- 1.4 Global Balloon Dilatation Catheters Market by Region (2013-2025)
- 1.4.1 Global Balloon Dilatation Catheters Market Size (Value) and CAGR (%)

#### Comparison by Region (2013-2025)

- 1.4.2 North America Status and Prospect (2013-2025)
- 1.4.3 Europe Status and Prospect (2013-2025)
- 1.4.4 China Status and Prospect (2013-2025)
- 1.4.5 Japan Status and Prospect (2013-2025)
- 1.4.6 Southeast Asia Status and Prospect (2013-2025)
- 1.4.7 India Status and Prospect (2013-2025)
- 1.5 Global Market Size (Value) of Balloon Dilatation Catheters (2013-2025)
  - 1.5.1 Global Balloon Dilatation Catheters Revenue Status and Outlook (2013-2025)
- 1.5.2 Global Balloon Dilatation Catheters Capacity, Production Status and Outlook (2013-2025)

### 2 GLOBAL BALLOON DILATATION CATHETERS MARKET COMPETITION BY MANUFACTURERS

2.1 Global Balloon Dilatation Catheters Capacity, Production and Share by



#### Manufacturers (2013-2018)

- 2.1.1 Global Balloon Dilatation Catheters Capacity and Share by Manufacturers (2013-2018)
- 2.1.2 Global Balloon Dilatation Catheters Production and Share by Manufacturers (2013-2018)
- 2.2 Global Balloon Dilatation Catheters Revenue and Share by Manufacturers (2013-2018)
- 2.3 Global Balloon Dilatation Catheters Average Price by Manufacturers (2013-2018)
- 2.4 Manufacturers Balloon Dilatation Catheters Manufacturing Base Distribution, Sales Area and Product Type
- 2.5 Balloon Dilatation Catheters Market Competitive Situation and Trends
  - 2.5.1 Balloon Dilatation Catheters Market Concentration Rate
  - 2.5.2 Balloon Dilatation Catheters Market Share of Top 3 and Top 5 Manufacturers
  - 2.5.3 Mergers & Acquisitions, Expansion

### 3 GLOBAL BALLOON DILATATION CATHETERS CAPACITY, PRODUCTION, REVENUE (VALUE) BY REGION (2013-2018)

- 3.1 Global Balloon Dilatation Catheters Capacity and Market Share by Region (2013-2018)
- 3.2 Global Balloon Dilatation Catheters Production and Market Share by Region (2013-2018)
- 3.3 Global Balloon Dilatation Catheters Revenue (Value) and Market Share by Region (2013-2018)
- 3.4 Global Balloon Dilatation Catheters Capacity, Production, Revenue, Price and Gross Margin (2013-2018)
- 3.5 North America Balloon Dilatation Catheters Capacity, Production, Revenue, Price and Gross Margin (2013-2018)
- 3.6 Europe Balloon Dilatation Catheters Capacity, Production, Revenue, Price and Gross Margin (2013-2018)
- 3.7 China Balloon Dilatation Catheters Capacity, Production, Revenue, Price and Gross Margin (2013-2018)
- 3.8 Japan Balloon Dilatation Catheters Capacity, Production, Revenue, Price and Gross Margin (2013-2018)
- 3.9 Southeast Asia Balloon Dilatation Catheters Capacity, Production, Revenue, Price and Gross Margin (2013-2018)
- 3.10 India Balloon Dilatation Catheters Capacity, Production, Revenue, Price and Gross Margin (2013-2018)



## 4 GLOBAL BALLOON DILATATION CATHETERS SUPPLY (PRODUCTION), CONSUMPTION, EXPORT, IMPORT BY REGION (2013-2018)

- 4.1 Global Balloon Dilatation Catheters Consumption by Region (2013-2018)
- 4.2 North America Balloon Dilatation Catheters Production, Consumption, Export, Import (2013-2018)
- 4.3 Europe Balloon Dilatation Catheters Production, Consumption, Export, Import (2013-2018)
- 4.4 China Balloon Dilatation Catheters Production, Consumption, Export, Import (2013-2018)
- 4.5 Japan Balloon Dilatation Catheters Production, Consumption, Export, Import (2013-2018)
- 4.6 Southeast Asia Balloon Dilatation Catheters Production, Consumption, Export, Import (2013-2018)
- 4.7 India Balloon Dilatation Catheters Production, Consumption, Export, Import (2013-2018)

### 5 GLOBAL BALLOON DILATATION CATHETERS PRODUCTION, REVENUE (VALUE), PRICE TREND BY TYPE

- 5.1 Global Balloon Dilatation Catheters Production and Market Share by Type (2013-2018)
- 5.2 Global Balloon Dilatation Catheters Revenue and Market Share by Type (2013-2018)
- 5.3 Global Balloon Dilatation Catheters Price by Type (2013-2018)
- 5.4 Global Balloon Dilatation Catheters Production Growth by Type (2013-2018)

### 6 GLOBAL BALLOON DILATATION CATHETERS MARKET ANALYSIS BY APPLICATION

- 6.1 Global Balloon Dilatation Catheters Consumption and Market Share by Application (2013-2018)
- 6.2 Global Balloon Dilatation Catheters Consumption Growth Rate by Application (2013-2018)
- 6.3 Market Drivers and Opportunities
  - 6.3.1 Potential Applications
  - 6.3.2 Emerging Markets/Countries

#### 7 GLOBAL BALLOON DILATATION CATHETERS MANUFACTURERS



#### PROFILES/ANALYSIS

- 7.1 Boston Scientific
- 7.1.1 Company Basic Information, Manufacturing Base, Sales Area and Its Competitors
  - 7.1.2 Balloon Dilatation Catheters Product Category, Application and Specification
    - 7.1.2.1 Product A
    - 7.1.2.2 Product B
- 7.1.3 Boston Scientific Balloon Dilatation Catheters Capacity, Production, Revenue, Price and Gross Margin (2013-2018)
  - 7.1.4 Main Business/Business Overview
- 7.2 Abbott
- 7.2.1 Company Basic Information, Manufacturing Base, Sales Area and Its Competitors
  - 7.2.2 Balloon Dilatation Catheters Product Category, Application and Specification
    - 7.2.2.1 Product A
    - 7.2.2.2 Product B
- 7.2.3 Abbott Balloon Dilatation Catheters Capacity, Production, Revenue, Price and Gross Margin (2013-2018)
  - 7.2.4 Main Business/Business Overview
- 7.3 Terumo Europe
- 7.3.1 Company Basic Information, Manufacturing Base, Sales Area and Its Competitors
- 7.3.2 Balloon Dilatation Catheters Product Category, Application and Specification
  - 7.3.2.1 Product A
  - 7.3.2.2 Product B
- 7.3.3 Terumo Europe Balloon Dilatation Catheters Capacity, Production, Revenue, Price and Gross Margin (2013-2018)
  - 7.3.4 Main Business/Business Overview
- 7.4 MicroPort Scientific
- 7.4.1 Company Basic Information, Manufacturing Base, Sales Area and Its Competitors
  - 7.4.2 Balloon Dilatation Catheters Product Category, Application and Specification
    - 7.4.2.1 Product A
    - 7.4.2.2 Product B
- 7.4.3 MicroPort Scientific Balloon Dilatation Catheters Capacity, Production, Revenue, Price and Gross Margin (2013-2018)
  - 7.4.4 Main Business/Business Overview
- 7.5 Medtronic



- 7.5.1 Company Basic Information, Manufacturing Base, Sales Area and Its Competitors
- 7.5.2 Balloon Dilatation Catheters Product Category, Application and Specification
  - 7.5.2.1 Product A
  - 7.5.2.2 Product B
- 7.5.3 Medtronic Balloon Dilatation Catheters Capacity, Production, Revenue, Price and Gross Margin (2015-2018)
  - 7.5.4 Main Business/Business Overview
- 7.6 Cordis
- 7.6.1 Company Basic Information, Manufacturing Base, Sales Area and Its Competitors
  - 7.6.2 Balloon Dilatation Catheters Product Category, Application and Specification
    - 7.6.2.1 Product A
    - 7.6.2.2 Product B
- 7.6.3 Cordis Balloon Dilatation Catheters Capacity, Production, Revenue, Price and Gross Margin (2013-2018)
  - 7.6.4 Main Business/Business Overview
- 7.7 B. Braun Melsungen
- 7.7.1 Company Basic Information, Manufacturing Base, Sales Area and Its Competitors
  - 7.7.2 Balloon Dilatation Catheters Product Category, Application and Specification
    - 7.7.2.1 Product A
    - 7.7.2.2 Product B
- 7.7.3 B. Braun Melsungen Balloon Dilatation Catheters Capacity, Production,

Revenue, Price and Gross Margin (2013-2018)

- 7.7.4 Main Business/Business Overview
- 7.8 Natec Medical
- 7.8.1 Company Basic Information, Manufacturing Base, Sales Area and Its Competitors
  - 7.8.2 Balloon Dilatation Catheters Product Category, Application and Specification
    - 7.8.2.1 Product A
    - 7.8.2.2 Product B
- 7.8.3 Natec Medical Balloon Dilatation Catheters Capacity, Production, Revenue, Price and Gross Margin (2013-2018)
- 7.8.4 Main Business/Business Overview
- 7.9 Spectranetics
- 7.9.1 Company Basic Information, Manufacturing Base, Sales Area and Its Competitors
  - 7.9.2 Balloon Dilatation Catheters Product Category, Application and Specification



- 7.9.2.1 Product A
- 7.9.2.2 Product B
- 7.9.3 Spectranetics Balloon Dilatation Catheters Capacity, Production, Revenue, Price and Gross Margin (2013-2018)
  - 7.9.4 Main Business/Business Overview
- 7.10 HEXACATH
- 7.10.1 Company Basic Information, Manufacturing Base, Sales Area and Its Competitors
  - 7.10.2 Balloon Dilatation Catheters Product Category, Application and Specification
    - 7.10.2.1 Product A
    - 7.10.2.2 Product B
- 7.10.3 HEXACATH Balloon Dilatation Catheters Capacity, Production, Revenue, Price and Gross Margin (2013-2020)
  - 7.10.4 Main Business/Business Overview
- 7.11 Translumina
- 7.12 QT Vascular
- 7.13 Asahi Intecc
- 7.14 Alvimedica
- 7.15 Lepu Medical
- 7.16 Demax Medical
- 7.17 Amg International GmbH
- 7.18 Atrium Medical
- 7.19 Smiths Medical
- 7.20 C.R. Bard

#### 8 BALLOON DILATATION CATHETERS MANUFACTURING COST ANALYSIS

- 8.1 Balloon Dilatation Catheters Key Raw Materials Analysis
  - 8.1.1 Key Raw Materials
  - 8.1.2 Price Trend of Key Raw Materials
  - 8.1.3 Key Suppliers of Raw Materials
  - 8.1.4 Market Concentration Rate of Raw Materials
- 8.2 Proportion of Manufacturing Cost Structure
  - 8.2.1 Raw Materials
  - 8.2.2 Labor Cost
  - 8.2.3 Manufacturing Expenses
- 8.3 Manufacturing Process Analysis of Balloon Dilatation Catheters

#### 9 INDUSTRIAL CHAIN, SOURCING STRATEGY AND DOWNSTREAM BUYERS



- 9.1 Balloon Dilatation Catheters Industrial Chain Analysis
- 9.2 Upstream Raw Materials Sourcing
- 9.3 Raw Materials Sources of Balloon Dilatation Catheters Major Manufacturers in 2017
- 9.4 Downstream Buyers

#### 10 MARKETING STRATEGY ANALYSIS, DISTRIBUTORS/TRADERS

- 10.1 Marketing Channel
  - 10.1.1 Direct Marketing
  - 10.1.2 Indirect Marketing
  - 10.1.3 Marketing Channel Development Trend
- 10.2 Market Positioning
  - 10.2.1 Pricing Strategy
  - 10.2.2 Brand Strategy
  - 10.2.3 Target Client
- 10.3 Distributors/Traders List

#### 11 MARKET EFFECT FACTORS ANALYSIS

- 11.1 Technology Progress/Risk
  - 11.1.1 Substitutes Threat
  - 11.1.2 Technology Progress in Related Industry
- 11.2 Consumer Needs/Customer Preference Change
- 11.3 Economic/Political Environmental Change

## 12 GLOBAL BALLOON DILATATION CATHETERS MARKET FORECAST (2018-2025)

- 12.1 Global Balloon Dilatation Catheters Capacity, Production, Revenue Forecast (2018-2025)
- 12.1.1 Global Balloon Dilatation Catheters Capacity, Production and Growth Rate Forecast (2018-2025)
- 12.1.2 Global Balloon Dilatation Catheters Revenue and Growth Rate Forecast (2018-2025)
  - 12.1.3 Global Balloon Dilatation Catheters Price and Trend Forecast (2018-2025)
- 12.2 Global Balloon Dilatation Catheters Production, Consumption, Import and Export Forecast by Region (2018-2025)
  - 12.2.1 North America Balloon Dilatation Catheters Production, Revenue,



Consumption, Export and Import Forecast (2018-2025)

- 12.2.2 Europe Balloon Dilatation Catheters Production, Revenue, Consumption, Export and Import Forecast (2018-2025)
- 12.2.3 China Balloon Dilatation Catheters Production, Revenue, Consumption, Export and Import Forecast (2018-2025)
- 12.2.4 Japan Balloon Dilatation Catheters Production, Revenue, Consumption, Export and Import Forecast (2018-2025)
  - 12.2.5 Southeast Asia Balloon Dilatation Catheters Production, Revenue,

Consumption, Export and Import Forecast (2018-2025)

- 12.2.6 India Balloon Dilatation Catheters Production, Revenue, Consumption, Export and Import Forecast (2018-2025)
- 12.3 Global Balloon Dilatation Catheters Production, Revenue and Price Forecast by Type (2018-2025)
- 12.4 Global Balloon Dilatation Catheters Consumption Forecast by Application (2018-2025)

#### 13 RESEARCH FINDINGS AND CONCLUSION

#### 14 APPENDIX

- 14.1 Methodology/Research Approach
  - 14.1.1 Research Programs/Design
  - 14.1.2 Market Size Estimation
- 14.1.3 Market Breakdown and Data Triangulation
- 14.2 Data Source
  - 14.2.1 Secondary Sources
  - 14.2.2 Primary Sources
- 14.3 Disclaimer

The report requires updating with new data and is sent in 2-3 business days after order is placed.



#### **List Of Tables**

#### LIST OF TABLES AND FIGURES

Figure Picture of Balloon Dilatation Catheters

Figure Global Balloon Dilatation Catheters Production () and CAGR (%) Comparison by Types (Product Category) (2013-2025)

Figure Global Balloon Dilatation Catheters Production Market Share by Types (Product Category) in 2017

Figure Product Picture of Semicompliant Balloon Dilatation Catheter

Table Major Manufacturers of Semicompliant Balloon Dilatation Catheter

Figure Product Picture of Other

Table Major Manufacturers of Other

Figure Global Balloon Dilatation Catheters Consumption (K Units) by Applications (2013-2025)

Figure Global Balloon Dilatation Catheters Consumption Market Share by Applications in 2017

Figure Interventional Cardiology Examples

Table Key Downstream Customer in Interventional Cardiology

Figure Interventional Oncology Examples

Table Key Downstream Customer in Interventional Oncology

Figure Peripheral Intervention Examples

Table Key Downstream Customer in Peripheral Intervention

Figure Cardiovascular Surgery Examples

Table Key Downstream Customer in Cardiovascular Surgery

Figure Global Balloon Dilatation Catheters Market Size (Million USD), Comparison (K Units) and CAGR (%) by Regions (2013-2025)

Figure North America Balloon Dilatation Catheters Revenue (Million USD) and Growth Rate (2013-2025)

Figure Europe Balloon Dilatation Catheters Revenue (Million USD) and Growth Rate (2013-2025)

Figure China Balloon Dilatation Catheters Revenue (Million USD) and Growth Rate (2013-2025)

Figure Japan Balloon Dilatation Catheters Revenue (Million USD) and Growth Rate (2013-2025)

Figure Southeast Asia Balloon Dilatation Catheters Revenue (Million USD) and Growth Rate (2013-2025)

Figure India Balloon Dilatation Catheters Revenue (Million USD) and Growth Rate (2013-2025)



Figure Global Balloon Dilatation Catheters Revenue (Million USD) Status and Outlook (2013-2025)

Figure Global Balloon Dilatation Catheters Capacity, Production (K Units) Status and Outlook (2013-2025)

Figure Global Balloon Dilatation Catheters Major Players Product Capacity (K Units) (2013-2018)

Table Global Balloon Dilatation Catheters Capacity (K Units) of Key Manufacturers (2013-2018)

Table Global Balloon Dilatation Catheters Capacity Market Share of Key Manufacturers (2013-2018)

Figure Global Balloon Dilatation Catheters Capacity (K Units) of Key Manufacturers in 2017

Figure Global Balloon Dilatation Catheters Capacity (K Units) of Key Manufacturers in 2018

Figure Global Balloon Dilatation Catheters Major Players Product Production (K Units) (2013-2018)

Table Global Balloon Dilatation Catheters Production (K Units) of Key Manufacturers (2013-2018)

Table Global Balloon Dilatation Catheters Production Share by Manufacturers (2013-2018)

Figure 2017 Balloon Dilatation Catheters Production Share by Manufacturers

Figure 2017 Balloon Dilatation Catheters Production Share by Manufacturers

Figure Global Balloon Dilatation Catheters Major Players Product Revenue (Million USD) (2013-2018)

Table Global Balloon Dilatation Catheters Revenue (Million USD) by Manufacturers (2013-2018)

Table Global Balloon Dilatation Catheters Revenue Share by Manufacturers (2013-2018)

Table 2017 Global Balloon Dilatation Catheters Revenue Share by Manufacturers Table 2018 Global Balloon Dilatation Catheters Revenue Share by Manufacturers Table Global Market Balloon Dilatation Catheters Average Price (USD/Unit) of Key Manufacturers (2013-2018)

Figure Global Market Balloon Dilatation Catheters Average Price (USD/Unit) of Key Manufacturers in 2017

Table Manufacturers Balloon Dilatation Catheters Manufacturing Base Distribution and Sales Area

Table Manufacturers Balloon Dilatation Catheters Product Category

Figure Balloon Dilatation Catheters Market Share of Top 3 Manufacturers

Figure Balloon Dilatation Catheters Market Share of Top 5 Manufacturers



Table Global Balloon Dilatation Catheters Capacity (K Units) by Region (2013-2018) Figure Global Balloon Dilatation Catheters Capacity Market Share by Region (2013-2018)

Figure Global Balloon Dilatation Catheters Capacity Market Share by Region (2013-2018)

Figure 2017 Global Balloon Dilatation Catheters Capacity Market Share by Region Table Global Balloon Dilatation Catheters Production by Region (2013-2018)

Figure Global Balloon Dilatation Catheters Production (K Units) by Region (2013-2018) Figure Global Balloon Dilatation Catheters Production Market Share by Region (2013-2018)

Figure 2017 Global Balloon Dilatation Catheters Production Market Share by Region Table Global Balloon Dilatation Catheters Revenue (Million USD) by Region (2013-2018)

Table Global Balloon Dilatation Catheters Revenue Market Share by Region (2013-2018)

Figure Global Balloon Dilatation Catheters Revenue Market Share by Region (2013-2018)

Table 2017 Global Balloon Dilatation Catheters Revenue Market Share by Region Figure Global Balloon Dilatation Catheters Capacity, Production (K Units) and Growth Rate (2013-2018)

Table Global Balloon Dilatation Catheters Capacity, Production (K Units), Revenue (Million USD), Price (USD/Unit) and Gross Margin (2013-2018)

Table North America Balloon Dilatation Catheters Capacity, Production (K Units), Revenue (Million USD), Price (USD/Unit) and Gross Margin (2013-2018)

Table Europe Balloon Dilatation Catheters Capacity, Production (K Units), Revenue (Million USD), Price (USD/Unit) and Gross Margin (2013-2018)

Table China Balloon Dilatation Catheters Capacity, Production (K Units), Revenue (Million USD), Price (USD/Unit) and Gross Margin (2013-2018)

Table Japan Balloon Dilatation Catheters Capacity, Production (K Units), Revenue (Million USD), Price (USD/Unit) and Gross Margin (2013-2018)

Table China Balloon Dilatation Catheters Capacity, Production (K Units), Revenue (Million USD), Price (USD/Unit) and Gross Margin (2013-2018)

Table Japan Balloon Dilatation Catheters Capacity, Production (K Units), Revenue (Million USD), Price (USD/Unit) and Gross Margin (2013-2018)

Table Global Balloon Dilatation Catheters Consumption (K Units) Market by Region (2013-2018)

Table Global Balloon Dilatation Catheters Consumption Market Share by Region (2013-2018)

Figure Global Balloon Dilatation Catheters Consumption Market Share by Region



(2013-2018)

Figure 2017 Global Balloon Dilatation Catheters Consumption (K Units) Market Share by Region

Table North America Balloon Dilatation Catheters Production, Consumption, Import & Export (K Units) (2013-2018)

Table Europe Balloon Dilatation Catheters Production, Consumption, Import & Export (K Units) (2013-2018)

Table China Balloon Dilatation Catheters Production, Consumption, Import & Export (K Units) (2013-2018)

Table Japan Balloon Dilatation Catheters Production, Consumption, Import & Export (K Units) (2013-2018)

Table Southeast Asia Balloon Dilatation Catheters Production, Consumption, Import & Export (K Units) (2013-2018)

Table India Balloon Dilatation Catheters Production, Consumption, Import & Export (K Units) (2013-2018)

Table Global Balloon Dilatation Catheters Production (K Units) by Type (2013-2018)

Table Global Balloon Dilatation Catheters Production Share by Type (2013-2018)

Figure Production Market Share of Balloon Dilatation Catheters by Type (2013-2018)

Figure 2017 Production Market Share of Balloon Dilatation Catheters by Type

Table Global Balloon Dilatation Catheters Revenue (Million USD) by Type (2013-2018)

Table Global Balloon Dilatation Catheters Revenue Share by Type (2013-2018)

Figure Production Revenue Share of Balloon Dilatation Catheters by Type (2013-2018)

Figure 2017 Revenue Market Share of Balloon Dilatation Catheters by Type

Table Global Balloon Dilatation Catheters Price (USD/Unit) by Type (2013-2018)

Figure Global Balloon Dilatation Catheters Production Growth by Type (2013-2018)

Table Global Balloon Dilatation Catheters Consumption (K Units) by Application (2013-2018)

Table Global Balloon Dilatation Catheters Consumption Market Share by Application (2013-2018)

Figure Global Balloon Dilatation Catheters Consumption Market Share by Applications (2013-2018)

Figure Global Balloon Dilatation Catheters Consumption Market Share by Application in 2017

Table Global Balloon Dilatation Catheters Consumption Growth Rate by Application (2013-2018)

Figure Global Balloon Dilatation Catheters Consumption Growth Rate by Application (2013-2018)

Table Boston Scientific Basic Information, Manufacturing Base, Sales Area and Its Competitors



Table Boston Scientific Balloon Dilatation Catheters Capacity, Production (K Units), Revenue (Million USD), Price (Boston Scientific) and Gross Margin (2013-2018) Figure Boston Scientific Balloon Dilatation Catheters Production Growth Rate (2013-2018)

Figure Boston Scientific Balloon Dilatation Catheters Production Market Share (2013-2018)

Figure Boston Scientific Balloon Dilatation Catheters Revenue Market Share (2013-2018)

Table Abbott Basic Information, Manufacturing Base, Sales Area and Its Competitors Table Abbott Balloon Dilatation Catheters Capacity, Production (K Units), Revenue (Million USD), Price (USD/Unit) and Gross Margin (2013-2018)

Figure Abbott Balloon Dilatation Catheters Production Growth Rate (2013-2018)
Figure Abbott Balloon Dilatation Catheters Production Market Share (2013-2018)

Figure Abbott Balloon Dilatation Catheters Revenue Market Share (2013-2018)

Table Terumo Europe Basic Information, Manufacturing Base, Sales Area and Its Competitors

Table Terumo Europe Balloon Dilatation Catheters Capacity, Production (K Units), Revenue (Million USD), Price (USD/Unit) and Gross Margin (2013-2018) Figure Terumo Europe Balloon Dilatation Catheters Production Growth Rate (2013-2018)

Figure Terumo Europe Balloon Dilatation Catheters Production Market Share (2013-2018)

Figure Terumo Europe Balloon Dilatation Catheters Revenue Market Share (2013-2018)

Table MicroPort Scientific Basic Information, Manufacturing Base, Sales Area and Its Competitors

Table MicroPort Scientific Balloon Dilatation Catheters Capacity, Production (K Units), Revenue (Million USD), Price (USD/Unit) and Gross Margin (2013-2018)

Figure MicroPort Scientific Balloon Dilatation Catheters Production Growth Rate (2013-2018)

Figure MicroPort Scientific Balloon Dilatation Catheters Production Market Share (2013-2018)

Figure MicroPort Scientific Balloon Dilatation Catheters Revenue Market Share (2013-2018)

Table Medtronic Basic Information, Manufacturing Base, Sales Area and Its Competitors

Table Medtronic Balloon Dilatation Catheters Capacity, Production (K Units), Revenue (Million USD), Price (USD/Unit) and Gross Margin (2013-2018)

Figure Medtronic Balloon Dilatation Catheters Production Growth Rate (2013-2018)



Figure Medtronic Balloon Dilatation Catheters Production Market Share (2013-2018) Figure Medtronic Balloon Dilatation Catheters Revenue Market Share (2013-2018) Table Cordis Basic Information, Manufacturing Base, Sales Area and Its Competitors Table Cordis Balloon Dilatation Catheters Capacity, Production (K Units), Revenue (Million USD), Price (USD/Unit) and Gross Margin (2013-2018)

Figure Cordis Balloon Dilatation Catheters Production Growth Rate (2013-2018)

Figure Cordis Balloon Dilatation Catheters Production Market Share (2013-2018)

Figure Cordis Balloon Dilatation Catheters Revenue Market Share (2013-2018)

Table B. Braun Melsungen Basic Information, Manufacturing Base, Sales Area and Its Competitors

Table B. Braun Melsungen Balloon Dilatation Catheters Capacity, Production (K Units), Revenue (Million USD), Price (USD/Unit) and Gross Margin (2013-2018)

Figure B. Braun Melsungen Balloon Dilatation Catheters Production Growth Rate (2013-2018)

Figure B. Braun Melsungen Balloon Dilatation Catheters Production Market Share (2013-2018)

Figure B. Braun Melsungen Balloon Dilatation Catheters Revenue Market Share (2013-2018)

Table Natec Medical Basic Information, Manufacturing Base, Sales Area and Its Competitors

Table Natec Medical Balloon Dilatation Catheters Capacity, Production (K Units), Revenue (Million USD), Price (USD/Unit) and Gross Margin (2013-2018)

Figure Natec Medical Balloon Dilatation Catheters Production Growth Rate (2013-2018) Figure Natec Medical Balloon Dilatation Catheters Production Market Share (2013-2018)

Figure Natec Medical Balloon Dilatation Catheters Revenue Market Share (2013-2018) Table Spectranetics Basic Information, Manufacturing Base, Sales Area and Its Competitors

Table Spectranetics Balloon Dilatation Catheters Capacity, Production (K Units), Revenue (Million USD), Price (USD/Unit) and Gross Margin (2013-2018)

Figure Spectranetics Balloon Dilatation Catheters Production Growth Rate (2013-2018) Figure Spectranetics Balloon Dilatation Catheters Production Market Share (2013-2018)

Figure Spectranetics Balloon Dilatation Catheters Revenue Market Share (2013-2018)

Table HEXACATH Basic Information, Manufacturing Base, Sales Area and Its Competitors

Table HEXACATH Balloon Dilatation Catheters Capacity, Production (K Units),
Revenue (Million USD), Price (USD/Unit) and Gross Margin (2013-2018)
Figure HEXACATH Balloon Dilatation Catheters Production Growth Rate (2013-2018)
Figure HEXACATH Balloon Dilatation Catheters Production Market Share (2013-2018)



Figure HEXACATH Balloon Dilatation Catheters Revenue Market Share (2013-2018)

Table Production Base and Market Concentration Rate of Raw Material

Figure Price Trend of Key Raw Materials

Table Key Suppliers of Raw Materials

Figure Manufacturing Cost Structure of Balloon Dilatation Catheters

Figure Manufacturing Process Analysis of Balloon Dilatation Catheters

Figure Balloon Dilatation Catheters Industrial Chain Analysis

Table Raw Materials Sources of Balloon Dilatation Catheters Major Manufacturers in 2017

Table Major Buyers of Balloon Dilatation Catheters

Table Distributors/Traders List

Figure Global Balloon Dilatation Catheters Capacity, Production (K Units) and Growth Rate Forecast (2018-2025)

Figure Global Balloon Dilatation Catheters Revenue (Million USD) and Growth Rate Forecast (2018-2025)

Figure Global Balloon Dilatation Catheters Price (Million USD) and Trend Forecast (2018-2025)

Table Global Balloon Dilatation Catheters Production (K Units) Forecast by Region (2018-2025)

Figure Global Balloon Dilatation Catheters Production Market Share Forecast by Region (2018-2025)

Table Global Balloon Dilatation Catheters Consumption (K Units) Forecast by Region (2018-2025)

Figure Global Balloon Dilatation Catheters Consumption Market Share Forecast by Region (2018-2025)

Figure North America Balloon Dilatation Catheters Production (K Units) and Growth Rate Forecast (2018-2025)

Figure North America Balloon Dilatation Catheters Revenue (Million USD) and Growth Rate Forecast (2018-2025)

Table North America Balloon Dilatation Catheters Production, Consumption, Export and Import (K Units) Forecast (2018-2025)

Figure Europe Balloon Dilatation Catheters Production (K Units) and Growth Rate Forecast (2018-2025)

Figure Europe Balloon Dilatation Catheters Revenue (Million USD) and Growth Rate Forecast (2018-2025)

Table Europe Balloon Dilatation Catheters Production, Consumption, Export and Import (K Units) Forecast (2018-2025)

Figure China Balloon Dilatation Catheters Production (K Units) and Growth Rate Forecast (2018-2025)



Figure China Balloon Dilatation Catheters Revenue (Million USD) and Growth Rate Forecast (2018-2025)

Table China Balloon Dilatation Catheters Production, Consumption, Export and Import (K Units) Forecast (2018-2025)

Figure Japan Balloon Dilatation Catheters Production (K Units) and Growth Rate Forecast (2018-2025)

Figure Japan Balloon Dilatation Catheters Revenue (Million USD) and Growth Rate Forecast (2018-2025)

Table Japan Balloon Dilatation Catheters Production, Consumption, Export and Import (K Units) Forecast (2018-2025)

Figure Southeast Asia Balloon Dilatation Catheters Production (K Units) and Growth Rate Forecast (2018-2025)

Figure Southeast Asia Balloon Dilatation Catheters Revenue (Million USD) and Growth Rate Forecast (2018-2025)

Table Southeast Asia Balloon Dilatation Catheters Production, Consumption, Export and Import (K Units) Forecast (2018-2025)

Figure India Balloon Dilatation Catheters Production (K Units) and Growth Rate Forecast (2018-2025)

Figure India Balloon Dilatation Catheters Revenue (Million USD) and Growth Rate Forecast (2018-2025)

Table India Balloon Dilatation Catheters Production, Consumption, Export and Import (K Units) Forecast (2018-2025)

Table Global Balloon Dilatation Catheters Production (K Units) Forecast by Type (2018-2025)

Figure Global Balloon Dilatation Catheters Production (K Units) Forecast by Type (2018-2025)

Table Global Balloon Dilatation Catheters Revenue (Million USD) Forecast by Type (2018-2025)

Figure Global Balloon Dilatation Catheters Revenue Market Share Forecast by Type (2018-2025)

Table Global Balloon Dilatation Catheters Price Forecast by Type (2018-2025)

Table Global Balloon Dilatation Catheters Consumption (K Units) Forecast by Application (2018-2025)

Figure Global Balloon Dilatation Catheters Consumption (K Units) Forecast by Application (2018-2025)

Table Research Programs/Design for This Report

Figure Bottom-up and Top-down Approaches for This Report

Figure Data Triangulation

Table Key Data Information from Secondary Sources



Table Key Data Information from Primary Source



#### I would like to order

Product name: Global Balloon Dilatation Catheters Market Research Report 2018

Product link: https://marketpublishers.com/r/GBA35789745EN.html

Price: US\$ 2,900.00 (Single User License / Electronic Delivery)

If you want to order Corporate License or Hard Copy, please, contact our Customer

Service:

info@marketpublishers.com

### **Payment**

To pay by Credit Card (Visa, MasterCard, American Express, PayPal), please, click button on product page <a href="https://marketpublishers.com/r/GBA35789745EN.html">https://marketpublishers.com/r/GBA35789745EN.html</a>

To pay by Wire Transfer, please, fill in your contact details in the form below:

| First name:   |                           |
|---------------|---------------------------|
| Last name:    |                           |
| Email:        |                           |
| Company:      |                           |
| Address:      |                           |
| City:         |                           |
| Zip code:     |                           |
| Country:      |                           |
| Tel:          |                           |
| Fax:          |                           |
| Your message: |                           |
|               |                           |
|               |                           |
|               |                           |
|               | **All fields are required |
|               | Custumer signature        |
|               |                           |
|               |                           |

Please, note that by ordering from marketpublishers.com you are agreeing to our Terms & Conditions at <a href="https://marketpublishers.com/docs/terms.html">https://marketpublishers.com/docs/terms.html</a>

To place an order via fax simply print this form, fill in the information below and fax the completed form to +44 20 7900 3970