

### Global Bakery Confectionary Machinery Market Professional Survey Report 2018

https://marketpublishers.com/r/GFCC1423949EN.html

Date: July 2018

Pages: 111

Price: US\$ 3,500.00 (Single User License)

ID: GFCC1423949EN

### **Abstracts**

This report studies the global Bakery Confectionary Machinery market status and forecast, categorizes the global Bakery Confectionary Machinery market size (value & volume) by manufacturers, type, application, and region. This report focuses on the top manufacturers in North America, Europe, Japan, China, India, Southeast Asia and other regions (Central & South America, and Middle East & Africa).

Bakery Confectionary Machinery market covered Machinery of Bread lines, Biscuits lines, Croissant lines, Pastry make up lines, Flatbread lines, Pizza lines and Pie / quiche lines, which are mainly used for the forming and making up of bread and confectionary. For industry structure analysis, the bakery confectionary machinery industry is concentrate. The top five producers account for about 52% of the revenue market in 2016. Regionally, Europe is the largest production area of bakery confectionary machinery, with revenue share of 63% in 2016.

We tend to believe that this industry still has a bright future, considering the current demand of bakery confectionary machinery. As for product prices, the slow downward trend in recent years will continue in the next few years, as competition intensifies. Similarly, there will be fluctuations in gross margin.

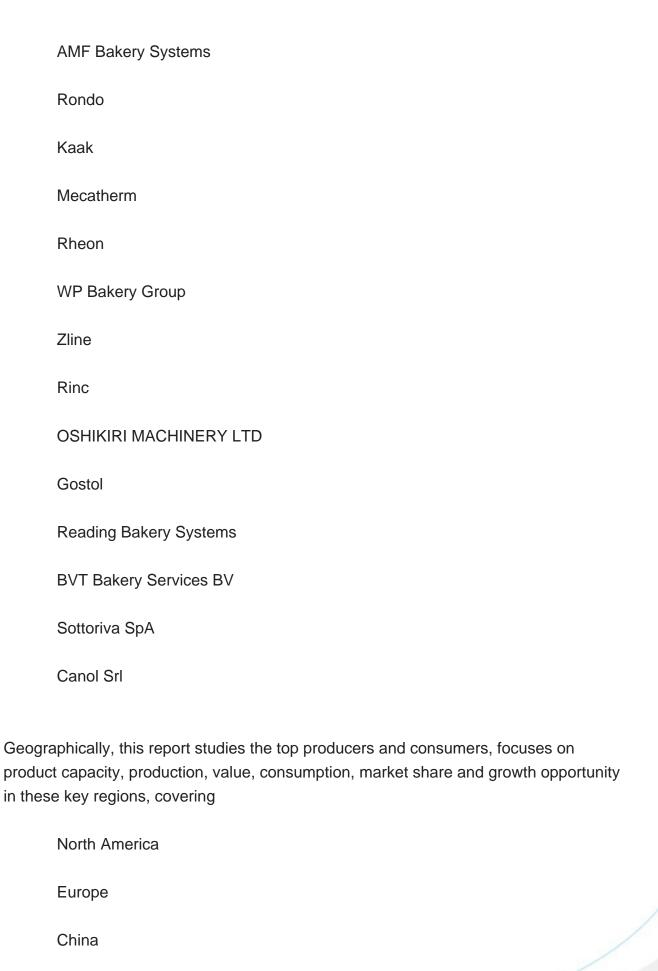
The global Bakery Confectionary Machinery market is valued at 760 million US\$ in 2017 and will reach 1070 million US\$ by the end of 2025, growing at a CAGR of 4.4% during 2018-2025.

The major manufacturers covered in this report

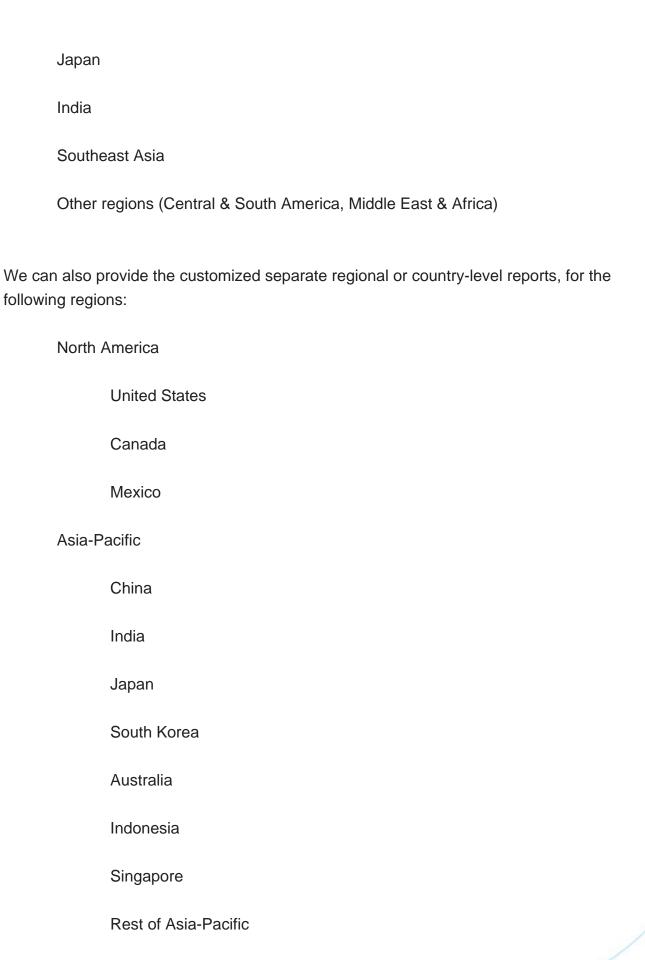
Fritsch

Rademaker

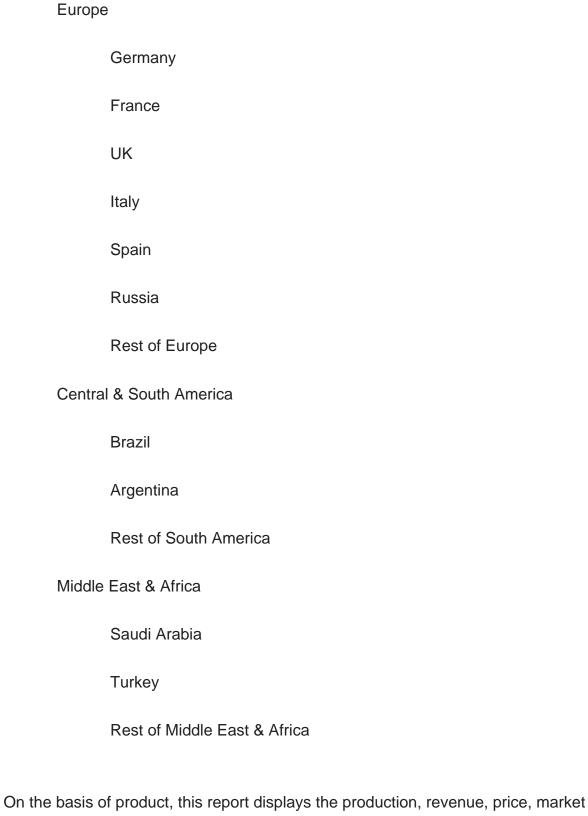












on the basis of product, this report displays the production, revenue, price, market share and growth rate of each type, primarily split into

**Bread lines** 

**Biscuits lines** 







To strategically analyze each submarket with respect to individual growth trend and their contribution to the market.

To analyze competitive developments such as expansions, agreements, new product launches, and acquisitions in the market.

To strategically profile the key players and comprehensively analyze their growth strategies.

In this study, the years considered to estimate the market size of Bakery Confectionary Machinery are as follows:

History Year: 2013-2017

Base Year: 2017

Estimated Year: 2018

Forecast Year 2018 to 2025

For the data information by region, company, type and application, 2017 is considered as the base year. Whenever data information was unavailable for the base year, the prior year has been considered.

Key Stakeholders
Bakery Confectionary Machinery Manufacturers
Bakery Confectionary Machinery Distributors/Traders/Wholesalers
Bakery Confectionary Machinery Subcomponent Manufacturers
Industry Association
Downstream Vendors

#### **Available Customizations**

With the given market data, QYResearch offers customizations according to the company's specific needs. The following customization options are available for the report:



Regional and country-level analysis of the Bakery Confectionary Machinery market, by end-use.

Detailed analysis and profiles of additional market players.



### **Contents**

Global Bakery Confectionary Machinery Market Professional Survey Report 2018

#### 1 INDUSTRY OVERVIEW OF BAKERY CONFECTIONARY MACHINERY

- 1.1 Definition and Specifications of Bakery Confectionary Machinery
  - 1.1.1 Definition of Bakery Confectionary Machinery
  - 1.1.2 Specifications of Bakery Confectionary Machinery
- 1.2 Classification of Bakery Confectionary Machinery
  - 1.2.1 Bread lines
  - 1.2.2 Biscuits lines
  - 1.2.3 Croissant lines
- 1.2.4 Pastry make up lines
- 1.2.5 Flatbread lines
- 1.2.6 Pizza lines
- 1.2.7 Pie / quiche lines
- 1.3 Applications of Bakery Confectionary Machinery
  - 1.3.1 Industrial Use
  - 1.3.2 Commercial Use
- 1.4 Market Segment by Regions
  - 1.4.1 North America
  - 1.4.2 Europe
  - 1.4.3 China
  - 1.4.4 Japan
  - 1.4.5 Southeast Asia
  - 1.4.6 India

## 2 MANUFACTURING COST STRUCTURE ANALYSIS OF BAKERY CONFECTIONARY MACHINERY

- 2.1 Raw Material and Suppliers
- 2.2 Manufacturing Cost Structure Analysis of Bakery Confectionary Machinery
- 2.3 Manufacturing Process Analysis of Bakery Confectionary Machinery
- 2.4 Industry Chain Structure of Bakery Confectionary Machinery

## 3 TECHNICAL DATA AND MANUFACTURING PLANTS ANALYSIS OF BAKERY CONFECTIONARY MACHINERY



- 3.1 Capacity and Commercial Production Date of Global Bakery Confectionary Machinery Major Manufacturers in 2017
- 3.2 Manufacturing Plants Distribution of Global Bakery Confectionary Machinery Major Manufacturers in 2017
- 3.3 R&D Status and Technology Source of Global Bakery Confectionary Machinery Major Manufacturers in 2017
- 3.4 Raw Materials Sources Analysis of Global Bakery Confectionary Machinery Major Manufacturers in 2017

## 4 GLOBAL BAKERY CONFECTIONARY MACHINERY OVERALL MARKET OVERVIEW

- 4.1 2013-2018E Overall Market Analysis
- 4.2 Capacity Analysis
- 4.2.1 2013-2018E Global Bakery Confectionary Machinery Capacity and Growth Rate Analysis
- 4.2.2 2017 Bakery Confectionary Machinery Capacity Analysis (Company Segment)
- 4.3 Sales Analysis
- 4.3.1 2013-2018E Global Bakery Confectionary Machinery Sales and Growth Rate Analysis
- 4.3.2 2017 Bakery Confectionary Machinery Sales Analysis (Company Segment)
- 4.4 Sales Price Analysis
  - 4.4.1 2013-2018E Global Bakery Confectionary Machinery Sales Price
- 4.4.2 2017 Bakery Confectionary Machinery Sales Price Analysis (Company Segment)

#### **5 BAKERY CONFECTIONARY MACHINERY REGIONAL MARKET ANALYSIS**

- 5.1 North America Bakery Confectionary Machinery Market Analysis
  - 5.1.1 North America Bakery Confectionary Machinery Market Overview
- 5.1.2 North America 2013-2018E Bakery Confectionary Machinery Local Supply, Import, Export, Local Consumption Analysis
- 5.1.3 North America 2013-2018E Bakery Confectionary Machinery Sales Price Analysis
- 5.1.4 North America 2017 Bakery Confectionary Machinery Market Share Analysis
- 5.2 Europe Bakery Confectionary Machinery Market Analysis
  - 5.2.1 Europe Bakery Confectionary Machinery Market Overview
- 5.2.2 Europe 2013-2018E Bakery Confectionary Machinery Local Supply, Import, Export, Local Consumption Analysis
- 5.2.3 Europe 2013-2018E Bakery Confectionary Machinery Sales Price Analysis



- 5.2.4 Europe 2017 Bakery Confectionary Machinery Market Share Analysis
- 5.3 China Bakery Confectionary Machinery Market Analysis
  - 5.3.1 China Bakery Confectionary Machinery Market Overview
- 5.3.2 China 2013-2018E Bakery Confectionary Machinery Local Supply, Import, Export, Local Consumption Analysis
- 5.3.3 China 2013-2018E Bakery Confectionary Machinery Sales Price Analysis
- 5.3.4 China 2017 Bakery Confectionary Machinery Market Share Analysis
- 5.4 Japan Bakery Confectionary Machinery Market Analysis
  - 5.4.1 Japan Bakery Confectionary Machinery Market Overview
- 5.4.2 Japan 2013-2018E Bakery Confectionary Machinery Local Supply, Import, Export, Local Consumption Analysis
  - 5.4.3 Japan 2013-2018E Bakery Confectionary Machinery Sales Price Analysis
- 5.4.4 Japan 2017 Bakery Confectionary Machinery Market Share Analysis
- 5.5 Southeast Asia Bakery Confectionary Machinery Market Analysis
  - 5.5.1 Southeast Asia Bakery Confectionary Machinery Market Overview
- 5.5.2 Southeast Asia 2013-2018E Bakery Confectionary Machinery Local Supply, Import, Export, Local Consumption Analysis
- 5.5.3 Southeast Asia 2013-2018E Bakery Confectionary Machinery Sales Price Analysis
- 5.5.4 Southeast Asia 2017 Bakery Confectionary Machinery Market Share Analysis
- 5.6 India Bakery Confectionary Machinery Market Analysis
  - 5.6.1 India Bakery Confectionary Machinery Market Overview
- 5.6.2 India 2013-2018E Bakery Confectionary Machinery Local Supply, Import, Export, Local Consumption Analysis
- 5.6.3 India 2013-2018E Bakery Confectionary Machinery Sales Price Analysis
- 5.6.4 India 2017 Bakery Confectionary Machinery Market Share Analysis

# 6 GLOBAL 2013-2018E BAKERY CONFECTIONARY MACHINERY SEGMENT MARKET ANALYSIS (BY TYPE)

- 6.1 Global 2013-2018E Bakery Confectionary Machinery Sales by Type
- 6.2 Different Types of Bakery Confectionary Machinery Product Interview Price Analysis
- 6.3 Different Types of Bakery Confectionary Machinery Product Driving Factors Analysis
  - 6.3.1 Bread lines Growth Driving Factor Analysis
  - 6.3.2 Biscuits lines Growth Driving Factor Analysis
  - 6.3.3 Croissant lines Growth Driving Factor Analysis
  - 6.3.4 Pastry make up lines Growth Driving Factor Analysis
  - 6.3.5 Flatbread lines Growth Driving Factor Analysis



- 6.3.6 Pizza lines Growth Driving Factor Analysis
- 6.3.7 Pie / quiche lines Growth Driving Factor Analysis

# 7 GLOBAL 2013-2018E BAKERY CONFECTIONARY MACHINERY SEGMENT MARKET ANALYSIS (BY APPLICATION)

- 7.1 Global 2013-2018E Bakery Confectionary Machinery Consumption by Application
- 7.2 Different Application of Bakery Confectionary Machinery Product Interview Price Analysis
- 7.3 Different Application of Bakery Confectionary Machinery Product Driving Factors Analysis
- 7.3.1 Industrial Use of Bakery Confectionary Machinery Growth Driving Factor Analysis
- 7.3.2 Commercial Use of Bakery Confectionary Machinery Growth Driving Factor Analysis

## 8 MAJOR MANUFACTURERS ANALYSIS OF BAKERY CONFECTIONARY MACHINERY

- 8.1 Fritsch
  - 8.1.1 Company Profile
  - 8.1.2 Product Picture and Specifications
    - 8.1.2.1 Product A
    - 8.1.2.2 Product B
- 8.1.3 Fritsch 2017 Bakery Confectionary Machinery Sales, Ex-factory Price, Revenue, Gross Margin Analysis
- 8.1.4 Fritsch 2017 Bakery Confectionary Machinery Business Region Distribution Analysis
- 8.2 Rademaker
  - 8.2.1 Company Profile
  - 8.2.2 Product Picture and Specifications
    - 8.2.2.1 Product A
    - 8.2.2.2 Product B
- 8.2.3 Rademaker 2017 Bakery Confectionary Machinery Sales, Ex-factory Price, Revenue, Gross Margin Analysis
- 8.2.4 Rademaker 2017 Bakery Confectionary Machinery Business Region Distribution Analysis
- 8.3 AMF Bakery Systems
  - 8.3.1 Company Profile



- 8.3.2 Product Picture and Specifications
  - 8.3.2.1 Product A
  - 8.3.2.2 Product B
- 8.3.3 AMF Bakery Systems 2017 Bakery Confectionary Machinery Sales, Ex-factory Price, Revenue, Gross Margin Analysis
- 8.3.4 AMF Bakery Systems 2017 Bakery Confectionary Machinery Business Region Distribution Analysis
- 8.4 Rondo
  - 8.4.1 Company Profile
  - 8.4.2 Product Picture and Specifications
    - 8.4.2.1 Product A
    - 8.4.2.2 Product B
- 8.4.3 Rondo 2017 Bakery Confectionary Machinery Sales, Ex-factory Price, Revenue, Gross Margin Analysis
- 8.4.4 Rondo 2017 Bakery Confectionary Machinery Business Region Distribution Analysis
- 8.5 Kaak
  - 8.5.1 Company Profile
  - 8.5.2 Product Picture and Specifications
    - 8.5.2.1 Product A
    - 8.5.2.2 Product B
- 8.5.3 Kaak 2017 Bakery Confectionary Machinery Sales, Ex-factory Price, Revenue, Gross Margin Analysis
- 8.5.4 Kaak 2017 Bakery Confectionary Machinery Business Region Distribution Analysis
- 8.6 Mecatherm
  - 8.6.1 Company Profile
  - 8.6.2 Product Picture and Specifications
    - 8.6.2.1 Product A
    - 8.6.2.2 Product B
- 8.6.3 Mecatherm 2017 Bakery Confectionary Machinery Sales, Ex-factory Price, Revenue, Gross Margin Analysis
- 8.6.4 Mecatherm 2017 Bakery Confectionary Machinery Business Region Distribution Analysis
- 8.7 Rheon
- 8.7.1 Company Profile
- 8.7.2 Product Picture and Specifications
  - 8.7.2.1 Product A
  - 8.7.2.2 Product B



- 8.7.3 Rheon 2017 Bakery Confectionary Machinery Sales, Ex-factory Price, Revenue, Gross Margin Analysis
- 8.7.4 Rheon 2017 Bakery Confectionary Machinery Business Region Distribution Analysis
- 8.8 WP Bakery Group
  - 8.8.1 Company Profile
  - 8.8.2 Product Picture and Specifications
    - 8.8.2.1 Product A
    - 8.8.2.2 Product B
- 8.8.3 WP Bakery Group 2017 Bakery Confectionary Machinery Sales, Ex-factory Price, Revenue, Gross Margin Analysis
- 8.8.4 WP Bakery Group 2017 Bakery Confectionary Machinery Business Region Distribution Analysis
- 8.9 Zline
  - 8.9.1 Company Profile
  - 8.9.2 Product Picture and Specifications
    - 8.9.2.1 Product A
    - 8.9.2.2 Product B
- 8.9.3 Zline 2017 Bakery Confectionary Machinery Sales, Ex-factory Price, Revenue, Gross Margin Analysis
- 8.9.4 Zline 2017 Bakery Confectionary Machinery Business Region Distribution Analysis
- 8.10 Rinc
  - 8.10.1 Company Profile
  - 8.10.2 Product Picture and Specifications
    - 8.10.2.1 Product A
    - 8.10.2.2 Product B
- 8.10.3 Rinc 2017 Bakery Confectionary Machinery Sales, Ex-factory Price, Revenue, Gross Margin Analysis
- 8.10.4 Rinc 2017 Bakery Confectionary Machinery Business Region Distribution Analysis
- 8.11 OSHIKIRI MACHINERY LTD
- 8.12 Gostol
- 8.13 Reading Bakery Systems
- 8.14 BVT Bakery Services BV
- 8.15 Sottoriva SpA
- 8.16 Canol Srl

### 9 DEVELOPMENT TREND OF ANALYSIS OF BAKERY CONFECTIONARY



#### **MACHINERY MARKET**

- 9.1 Global Bakery Confectionary Machinery Market Trend Analysis
- 9.1.1 Global 2018-2025 Bakery Confectionary Machinery Market Size (Volume and Value) Forecast
- 9.1.2 Global 2018-2025 Bakery Confectionary Machinery Sales Price Forecast
- 9.2 Bakery Confectionary Machinery Regional Market Trend
- 9.2.1 North America 2018-2025 Bakery Confectionary Machinery Consumption Forecast
- 9.2.2 Europe 2018-2025 Bakery Confectionary Machinery Consumption Forecast
- 9.2.3 China 2018-2025 Bakery Confectionary Machinery Consumption Forecast
- 9.2.4 Japan 2018-2025 Bakery Confectionary Machinery Consumption Forecast
- 9.2.5 Southeast Asia 2018-2025 Bakery Confectionary Machinery Consumption Forecast
- 9.2.6 India 2018-2025 Bakery Confectionary Machinery Consumption Forecast
- 9.3 Bakery Confectionary Machinery Market Trend (Product Type)
- 9.4 Bakery Confectionary Machinery Market Trend (Application)

#### 10 BAKERY CONFECTIONARY MACHINERY MARKETING TYPE ANALYSIS

- 10.1 Bakery Confectionary Machinery Regional Marketing Type Analysis
- 10.2 Bakery Confectionary Machinery International Trade Type Analysis
- 10.3 Traders or Distributors with Contact Information of Bakery Confectionary Machinery by Region
- 10.4 Bakery Confectionary Machinery Supply Chain Analysis

#### 11 CONSUMERS ANALYSIS OF BAKERY CONFECTIONARY MACHINERY

- 11.1 Consumer 1 Analysis
- 11.2 Consumer 2 Analysis
- 11.3 Consumer 3 Analysis
- 11.4 Consumer 4 Analysis

## 12 CONCLUSION OF THE GLOBAL BAKERY CONFECTIONARY MACHINERY MARKET PROFESSIONAL SURVEY REPORT 2017

Methodology Analyst Introduction Data Source



The report requires updating with new data and is sent in 2-3 business days after order is placed.



### **List Of Tables**

#### LIST OF TABLES AND FIGURES

Figure Picture of Bakery Confectionary Machinery

Table Product Specifications of Bakery Confectionary Machinery

Table Classification of Bakery Confectionary Machinery

Figure Global Production Market Share of Bakery Confectionary Machinery by Type in 2017

Figure Bread lines Picture

Table Major Manufacturers of Bread lines

Figure Biscuits lines Picture

Table Major Manufacturers of Biscuits lines

Figure Croissant lines Picture

Table Major Manufacturers of Croissant lines

Figure Pastry make up lines Picture

Table Major Manufacturers of Pastry make up lines

Figure Flatbread lines Picture

Table Major Manufacturers of Flatbread lines

Figure Pizza lines Picture

Table Major Manufacturers of Pizza lines

Figure Pie / quiche lines Picture

Table Major Manufacturers of Pie / quiche lines

Table Applications of Bakery Confectionary Machinery

Figure Global Consumption Volume Market Share of Bakery Confectionary Machinery

by Application in 2017

Figure Industrial Use Examples

Table Major Consumers in Industrial Use

Figure Commercial Use Examples

Table Major Consumers in Commercial Use

Figure Market Share of Bakery Confectionary Machinery by Regions

Figure North America Bakery Confectionary Machinery Market Size (Million USD) (2013-2025)

Figure Europe Bakery Confectionary Machinery Market Size (Million USD) (2013-2025)

Figure China Bakery Confectionary Machinery Market Size (Million USD) (2013-2025)

Figure Japan Bakery Confectionary Machinery Market Size (Million USD) (2013-2025)

Figure Southeast Asia Bakery Confectionary Machinery Market Size (Million USD) (2013-2025)

Figure India Bakery Confectionary Machinery Market Size (Million USD) (2013-2025)



Table Bakery Confectionary Machinery Raw Material and Suppliers

Table Manufacturing Cost Structure Analysis of Bakery Confectionary Machinery in

2017

Figure Manufacturing Process Analysis of Bakery Confectionary Machinery
Figure Industry Chain Structure of Bakery Confectionary Machinery
Table Capacity and Commercial Production Date of Global Bakery Confectionary

Machinery Major Manufacturers in 2017

Table Manufacturing Plants Distribution of Global Bakery Confectionary Machinery Major Manufacturers in 2017

Table R&D Status and Technology Source of Global Bakery Confectionary Machinery Major Manufacturers in 2017

Table Raw Materials Sources Analysis of Global Bakery Confectionary Machinery Major Manufacturers in 2017

Table Global Capacity, Sales, Price, Cost, Sales Revenue (M USD) and Gross Margin of Bakery Confectionary Machinery 2013-2018E

Figure Global 2013-2018E Bakery Confectionary Machinery Market Size (Volume) and Growth Rate

Figure Global 2013-2018E Bakery Confectionary Machinery Market Size (Value) and Growth Rate

Table 2013-2018E Global Bakery Confectionary Machinery Capacity and Growth Rate Table 2017 Global Bakery Confectionary Machinery Capacity (Unit) List (Company Segment)

Table 2013-2018E Global Bakery Confectionary Machinery Sales (Unit) and Growth Rate

Table 2017 Global Bakery Confectionary Machinery Sales (Unit) List (Company Segment)

Table 2013-2018E Global Bakery Confectionary Machinery Sales Price (K USD/Unit) Table 2017 Global Bakery Confectionary Machinery Sales Price (K USD/Unit) List (Company Segment)

Figure North America Capacity Overview

Table North America Supply, Import, Export and Consumption (Unit) of Bakery Confectionary Machinery 2013-2018E

Figure North America 2013-2018E Bakery Confectionary Machinery Sales Price (K USD/Unit)

Figure North America 2017 Bakery Confectionary Machinery Sales Market Share Figure Europe Capacity Overview

Table Europe Supply, Import, Export and Consumption (Unit) of Bakery Confectionary Machinery 2013-2018E

Figure Europe 2013-2018E Bakery Confectionary Machinery Sales Price (K USD/Unit)



Figure Europe 2017 Bakery Confectionary Machinery Sales Market Share Figure China Capacity Overview

Table China Supply, Import, Export and Consumption (Unit) of Bakery Confectionary Machinery 2013-2018E

Figure China 2013-2018E Bakery Confectionary Machinery Sales Price (K USD/Unit)

Figure China 2017 Bakery Confectionary Machinery Sales Market Share

Figure Japan Capacity Overview

Table Japan Supply, Import, Export and Consumption (Unit) of Bakery Confectionary Machinery 2013-2018E

Figure Japan 2013-2018E Bakery Confectionary Machinery Sales Price (K USD/Unit)

Figure Japan 2017 Bakery Confectionary Machinery Sales Market Share

Figure Southeast Asia Capacity Overview

Table Southeast Asia Supply, Import, Export and Consumption (Unit) of Bakery Confectionary Machinery 2013-2018E

Figure Southeast Asia 2013-2018E Bakery Confectionary Machinery Sales Price (K USD/Unit)

Figure Southeast Asia 2017 Bakery Confectionary Machinery Sales Market Share Figure India Capacity Overview

Table India Supply, Import, Export and Consumption (Unit) of Bakery Confectionary Machinery 2013-2018E

Figure India 2013-2018E Bakery Confectionary Machinery Sales Price (K USD/Unit)

Figure India 2017 Bakery Confectionary Machinery Sales Market Share

Table Global 2013-2018E Bakery Confectionary Machinery Sales (Unit) by Type

Table Different Types Bakery Confectionary Machinery Product Interview Price

Table Global 2013-2018E Bakery Confectionary Machinery Sales (Unit) by Application

Table Different Application Bakery Confectionary Machinery Product Interview Price

Table Fritsch Information List

**Table Product Overview** 

Table 2017 Fritsch Bakery Confectionary Machinery Revenue (Million USD), Sales (Unit), Ex-factory Price (K USD/Unit)

Figure 2017 Fritsch Bakery Confectionary Machinery Business Region Distribution Table Rademaker Information List

**Table Product Overview** 

Table 2017 Rademaker Bakery Confectionary Machinery Revenue (Million USD), Sales (Unit), Ex-factory Price (K USD/Unit)

Figure 2017 Rademaker Bakery Confectionary Machinery Business Region Distribution Table AMF Bakery Systems Information List

**Table Product Overview** 

Table 2017 AMF Bakery Systems Bakery Confectionary Machinery Revenue (Million



USD), Sales (Unit), Ex-factory Price (K USD/Unit)

Figure 2017 AMF Bakery Systems Bakery Confectionary Machinery Business Region Distribution

**Table Rondo Information List** 

**Table Product Overview** 

Table 2017 Rondo Bakery Confectionary Machinery Revenue (Million USD), Sales (Unit), Ex-factory Price (K USD/Unit)

Figure 2017 Rondo Bakery Confectionary Machinery Business Region Distribution Table Kaak Information List

**Table Product Overview** 

Table 2017 Kaak Bakery Confectionary Machinery Revenue (Million USD), Sales (Unit), Ex-factory Price (K USD/Unit)

Figure 2017 Kaak Bakery Confectionary Machinery Business Region Distribution Table Mecatherm Information List

**Table Product Overview** 

Table 2017 Mecatherm Bakery Confectionary Machinery Revenue (Million USD), Sales (Unit), Ex-factory Price (K USD/Unit)

Figure 2017 Mecatherm Bakery Confectionary Machinery Business Region Distribution Table Rheon Information List

**Table Product Overview** 

Table 2017 Rheon Bakery Confectionary Machinery Revenue (Million USD), Sales (Unit), Ex-factory Price (K USD/Unit)

Figure 2017 Rheon Bakery Confectionary Machinery Business Region Distribution Table WP Bakery Group Information List

**Table Product Overview** 

Table 2017 WP Bakery Group Bakery Confectionary Machinery Revenue (Million USD), Sales (Unit), Ex-factory Price (K USD/Unit)

Figure 2017 WP Bakery Group Bakery Confectionary Machinery Business Region Distribution

**Table Zline Information List** 

**Table Product Overview** 

Table 2017 Zline Bakery Confectionary Machinery Revenue (Million USD), Sales (Unit), Ex-factory Price (K USD/Unit)

Figure 2017 Zline Bakery Confectionary Machinery Business Region Distribution

**Table Rinc Information List** 

**Table Product Overview** 

Table 2017 Rinc Bakery Confectionary Machinery Revenue (Million USD), Sales (Unit), Ex-factory Price (K USD/Unit)

Figure 2017 Rinc Bakery Confectionary Machinery Business Region Distribution



Table OSHIKIRI MACHINERY LTD Information List

Table Gostol Information List

Table Reading Bakery Systems Information List

Table BVT Bakery Services BV Information List

Table Sottoriva SpA Information List

Table Canol Srl Information List

Figure Global 2018-2025 Bakery Confectionary Machinery Market Size (Unit) and Growth Rate Forecast

Figure Global 2018-2025 Bakery Confectionary Machinery Market Size (Million USD) and Growth Rate Forecast

Figure Global 2018-2025 Bakery Confectionary Machinery Sales Price (K USD/Unit) Forecast

Figure North America 2018-2025 Bakery Confectionary Machinery Consumption Volume (Unit) and Growth Rate Forecast

Figure China 2018-2025 Bakery Confectionary Machinery Consumption Volume (Unit) and Growth Rate Forecast

Figure Europe 2018-2025 Bakery Confectionary Machinery Consumption Volume (Unit) and Growth Rate Forecast

Figure Southeast Asia 2018-2025 Bakery Confectionary Machinery Consumption Volume (Unit) and Growth Rate Forecast

Figure Japan 2018-2025 Bakery Confectionary Machinery Consumption Volume (Unit) and Growth Rate Forecast

Figure India 2018-2025 Bakery Confectionary Machinery Consumption Volume (Unit) and Growth Rate Forecast

Table Global Sales Volume (Unit) of Bakery Confectionary Machinery by Type 2018-2025

Table Global Consumption Volume (Unit) of Bakery Confectionary Machinery by Application 2018-2025

Table Traders or Distributors with Contact Information of Bakery Confectionary Machinery by Region



### I would like to order

Product name: Global Bakery Confectionary Machinery Market Professional Survey Report 2018

Product link: https://marketpublishers.com/r/GFCC1423949EN.html

Price: US\$ 3,500.00 (Single User License / Electronic Delivery)

If you want to order Corporate License or Hard Copy, please, contact our Customer

Service:

info@marketpublishers.com

### **Payment**

To pay by Credit Card (Visa, MasterCard, American Express, PayPal), please, click button on product page <a href="https://marketpublishers.com/r/GFCC1423949EN.html">https://marketpublishers.com/r/GFCC1423949EN.html</a>

To pay by Wire Transfer, please, fill in your contact details in the form below:

First name:	
Last name:	
Email:	
Company:	
Address:	
City:	
Zip code:	
Country:	
Tel:	
Fax:	
Your message:	
	**All fields are required
	Custumer signature

Please, note that by ordering from marketpublishers.com you are agreeing to our Terms & Conditions at <a href="https://marketpublishers.com/docs/terms.html">https://marketpublishers.com/docs/terms.html</a>

To place an order via fax simply print this form, fill in the information below and fax the completed form to +44 20 7900 3970