

Global Baby Nipples Market Professional Survey Report 2018

https://marketpublishers.com/r/GD3AF46918AEN.html

Date: July 2018

Pages: 122

Price: US\$ 3,500.00 (Single User License)

ID: GD3AF46918AEN

Abstracts

This report studies the global Baby Nipples market status and forecast, categorizes the global Baby Nipples market size (value & volume) by manufacturers, type, application, and region. This report focuses on the top manufacturers in North America, Europe, Japan, China, India, Southeast Asia and other regions (Central & South America, and Middle East & Africa).

Baby Nipples is a small projection near the center of the mammary gland containing the outlets of the milk ducts through which young mammals obtain milk from the adult female; It is typically used by infants and young children when a mother does not breastfeed, or if someone cannot (as conveniently) drink from a cup, for feeding oneself or being fed.

At present, in the foreign industrial developed countries the Baby Nipples industry is generally at a more advanced level, the world's large enterprises are mainly concentrated in the United States, Europe, Japan, etc. Meanwhile, foreign companies have more advanced equipment, strong R & D capability, the technical level is in a leading position. But foreign companies' manufacturing cost is relatively high, compared with Chinese companies, the manufacturing cost is competitive disadvantage, as the Chinese Baby Nipples production enterprise technology continues to improve, their share in the international market is increasing, competitiveness in the international market gradually increase.

Chinese Baby Nipples industry has developed into a national industry with certain research and production capacity, industry product mix has gradually improved, currently China has become international Baby Nipples large manufacture country, in addition to middle and low Baby Nipples products, some leading companies have been able to provide some high-end Baby Nipples products, has already had a competitive edge in the international arena.

With the rapid growth of the national economy as well as the rapid development of



downstream industries, Chinese Baby Nipples market demand is exuberant; provide a good opportunity for the development of Baby Nipples market and technology. Despite the presence of competition problems, due to the global recovery trend is clear, investors are still optimistic about this area; the future will still have more new investment enter the field.

Along with the development of Chinese domestic equipment, Chinese domestic equipment has been very mature and advanced, and the performance distance has been shortening compared with the imported equipment.

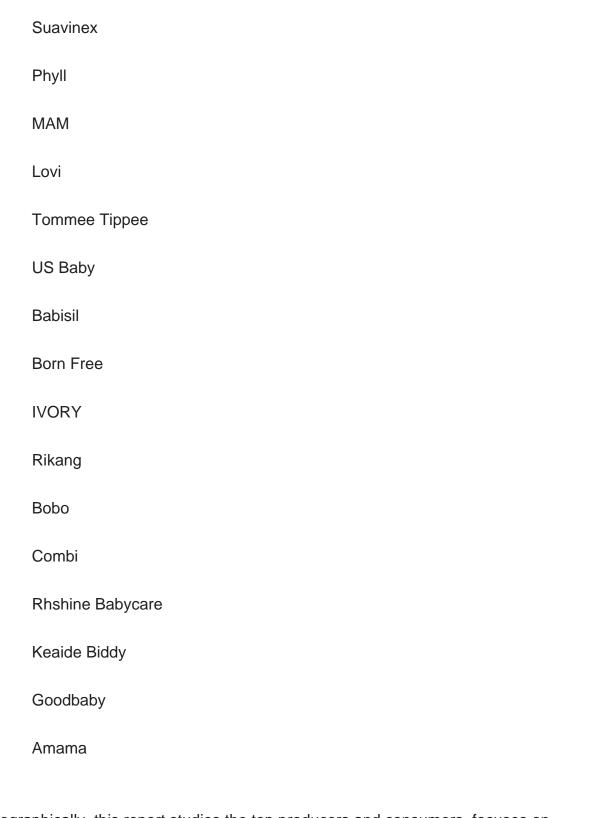
Although Baby Nipples brings a lot of opportunities, the study group recommends the new entrants just having money but without technical advantage and upstream and downstream support do not to enter into this field.

The global Baby Nipples market is valued at xx million US\$ in 2017 and will reach xx million US\$ by the end of 2025, growing at a CAGR of xx% during 2018-2025.

The major manufacturers covered in this report

Pigeon
AVENT
NUK
Nuby
Evenflo
Chicco
Playtex
Dr Brown's Natural Flow
Lansinoh Laboratorie
NIP
Medela

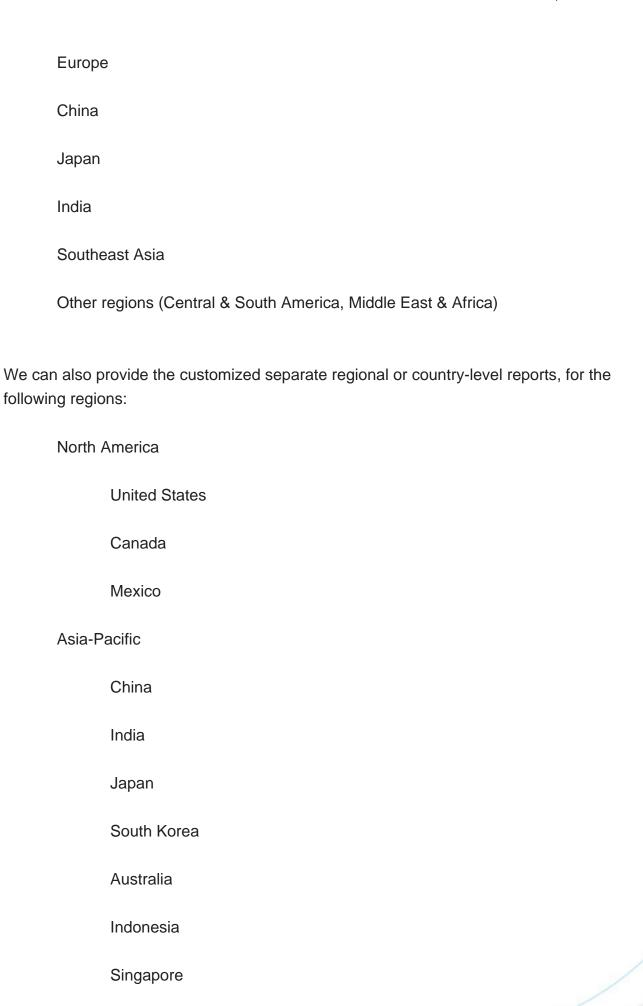




Geographically, this report studies the top producers and consumers, focuses on product capacity, production, value, consumption, market share and growth opportunity in these key regions, covering

North America



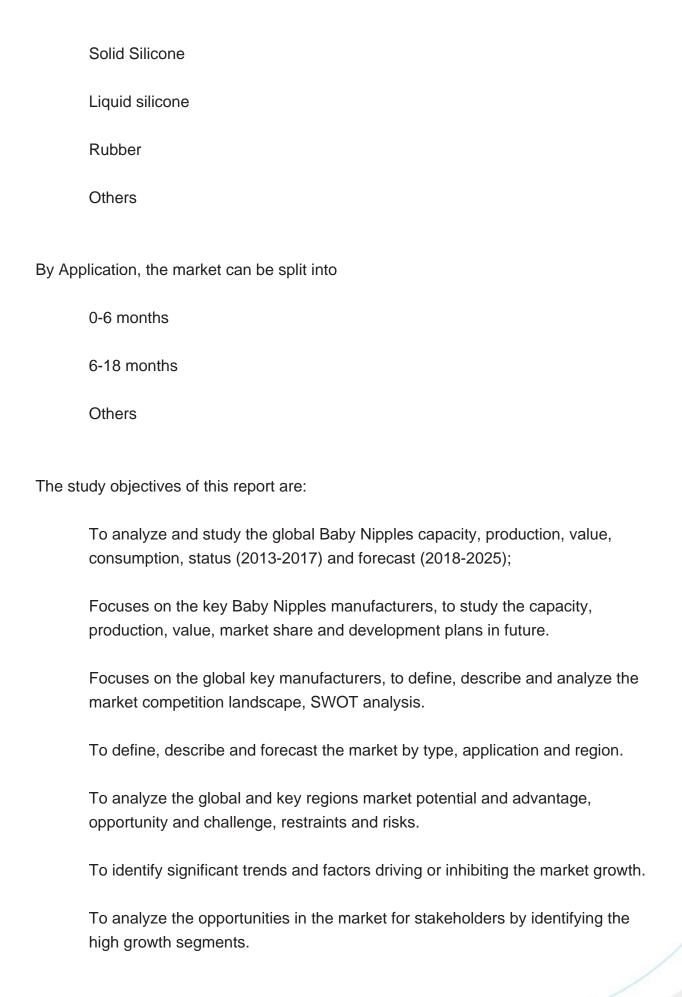




Rest of Asia-Pacific Europe Germany France UK Italy Spain Russia Rest of Europe Central & South America Brazil Argentina Rest of South America Middle East & Africa Saudi Arabia Turkey Rest of Middle East & Africa

On the basis of product, this report displays the production, revenue, price, market share and growth rate of each type, primarily split into







To strategically analyze each submarket with respect to individual growth trend and their contribution to the market.

To analyze competitive developments such as expansions, agreements, new product launches, and acquisitions in the market.

To strategically profile the key players and comprehensively analyze their growth strategies.

In this study, the years considered to estimate the market size of Baby Nipples are as follows:

History Year: 2013-2017

Base Year: 2017

Estimated Year: 2018

Forecast Year 2018 to 2025

For the data information by region, company, type and application, 2017 is considered as the base year. Whenever data information was unavailable for the base year, the prior year has been considered.

Key Stakeholders
Baby Nipples Manufacturers
Baby Nipples Distributors/Traders/Wholesalers
Baby Nipples Subcomponent Manufacturers
Industry Association
Downstream Vendors

Available Customizations

With the given market data, QYResearch offers customizations according to the company's specific needs. The following customization options are available for the report:



Regional and country-level analysis of the Baby Nipples market, by end-use.

Detailed analysis and profiles of additional market players.



Contents

Global Baby Nipples Market Professional Survey Report 2018

1 INDUSTRY OVERVIEW OF BABY NIPPLES

- 1.1 Definition and Specifications of Baby Nipples
 - 1.1.1 Definition of Baby Nipples
 - 1.1.2 Specifications of Baby Nipples
- 1.2 Classification of Baby Nipples
 - 1.2.1 Solid Silicone
 - 1.2.2 Liquid silicone
 - 1.2.3 Rubber
 - 1.2.4 Others
- 1.3 Applications of Baby Nipples
 - 1.3.1 0-6 months
 - 1.3.2 6-18 months
 - 1.3.3 Others
- 1.4 Market Segment by Regions
 - 1.4.1 North America
 - 1.4.2 Europe
 - 1.4.3 China
 - 1.4.4 Japan
 - 1.4.5 Southeast Asia
 - 1.4.6 India

2 MANUFACTURING COST STRUCTURE ANALYSIS OF BABY NIPPLES

- 2.1 Raw Material and Suppliers
- 2.2 Manufacturing Cost Structure Analysis of Baby Nipples
- 2.3 Manufacturing Process Analysis of Baby Nipples
- 2.4 Industry Chain Structure of Baby Nipples

3 TECHNICAL DATA AND MANUFACTURING PLANTS ANALYSIS OF BABY NIPPLES

- 3.1 Capacity and Commercial Production Date of Global Baby Nipples Major Manufacturers in 2017
- 3.2 Manufacturing Plants Distribution of Global Baby Nipples Major Manufacturers in



2017

- 3.3 R&D Status and Technology Source of Global Baby Nipples Major Manufacturers in 2017
- 3.4 Raw Materials Sources Analysis of Global Baby Nipples Major Manufacturers in 2017

4 GLOBAL BABY NIPPLES OVERALL MARKET OVERVIEW

- 4.1 2013-2018E Overall Market Analysis
- 4.2 Capacity Analysis
- 4.2.1 2013-2018E Global Baby Nipples Capacity and Growth Rate Analysis
- 4.2.2 2017 Baby Nipples Capacity Analysis (Company Segment)
- 4.3 Sales Analysis
 - 4.3.1 2013-2018E Global Baby Nipples Sales and Growth Rate Analysis
- 4.3.2 2017 Baby Nipples Sales Analysis (Company Segment)
- 4.4 Sales Price Analysis
 - 4.4.1 2013-2018E Global Baby Nipples Sales Price
 - 4.4.2 2017 Baby Nipples Sales Price Analysis (Company Segment)

5 BABY NIPPLES REGIONAL MARKET ANALYSIS

- 5.1 North America Baby Nipples Market Analysis
 - 5.1.1 North America Baby Nipples Market Overview
- 5.1.2 North America 2013-2018E Baby Nipples Local Supply, Import, Export, Local Consumption Analysis
 - 5.1.3 North America 2013-2018E Baby Nipples Sales Price Analysis
 - 5.1.4 North America 2017 Baby Nipples Market Share Analysis
- 5.2 Europe Baby Nipples Market Analysis
 - 5.2.1 Europe Baby Nipples Market Overview
- 5.2.2 Europe 2013-2018E Baby Nipples Local Supply, Import, Export, Local Consumption Analysis
- 5.2.3 Europe 2013-2018E Baby Nipples Sales Price Analysis
- 5.2.4 Europe 2017 Baby Nipples Market Share Analysis
- 5.3 China Baby Nipples Market Analysis
 - 5.3.1 China Baby Nipples Market Overview
 - 5.3.2 China 2013-2018E Baby Nipples Local Supply, Import, Export, Local

Consumption Analysis

- 5.3.3 China 2013-2018E Baby Nipples Sales Price Analysis
- 5.3.4 China 2017 Baby Nipples Market Share Analysis



- 5.4 Japan Baby Nipples Market Analysis
 - 5.4.1 Japan Baby Nipples Market Overview
 - 5.4.2 Japan 2013-2018E Baby Nipples Local Supply, Import, Export, Local

Consumption Analysis

- 5.4.3 Japan 2013-2018E Baby Nipples Sales Price Analysis
- 5.4.4 Japan 2017 Baby Nipples Market Share Analysis
- 5.5 Southeast Asia Baby Nipples Market Analysis
 - 5.5.1 Southeast Asia Baby Nipples Market Overview
- 5.5.2 Southeast Asia 2013-2018E Baby Nipples Local Supply, Import, Export, Local Consumption Analysis
 - 5.5.3 Southeast Asia 2013-2018E Baby Nipples Sales Price Analysis
 - 5.5.4 Southeast Asia 2017 Baby Nipples Market Share Analysis
- 5.6 India Baby Nipples Market Analysis
 - 5.6.1 India Baby Nipples Market Overview
 - 5.6.2 India 2013-2018E Baby Nipples Local Supply, Import, Export, Local

Consumption Analysis

- 5.6.3 India 2013-2018E Baby Nipples Sales Price Analysis
- 5.6.4 India 2017 Baby Nipples Market Share Analysis

6 GLOBAL 2013-2018E BABY NIPPLES SEGMENT MARKET ANALYSIS (BY TYPE)

- 6.1 Global 2013-2018E Baby Nipples Sales by Type
- 6.2 Different Types of Baby Nipples Product Interview Price Analysis
- 6.3 Different Types of Baby Nipples Product Driving Factors Analysis
 - 6.3.1 Solid Silicone Growth Driving Factor Analysis
 - 6.3.2 Liquid silicone Growth Driving Factor Analysis
 - 6.3.3 Rubber Growth Driving Factor Analysis
 - 6.3.4 Others Growth Driving Factor Analysis

7 GLOBAL 2013-2018E BABY NIPPLES SEGMENT MARKET ANALYSIS (BY APPLICATION)

- 7.1 Global 2013-2018E Baby Nipples Consumption by Application
- 7.2 Different Application of Baby Nipples Product Interview Price Analysis
- 7.3 Different Application of Baby Nipples Product Driving Factors Analysis
 - 7.3.1 0-6 months of Baby Nipples Growth Driving Factor Analysis
 - 7.3.2 6-18 months of Baby Nipples Growth Driving Factor Analysis
 - 7.3.3 Others of Baby Nipples Growth Driving Factor Analysis



8 MAJOR MANUFACTURERS ANALYSIS OF BABY NIPPLES

8.	1	Ρi	q	е	0	n

- 8.1.1 Company Profile
- 8.1.2 Product Picture and Specifications
- 8.1.2.1 Product A
- 8.1.2.2 Product B
- 8.1.3 Pigeon 2017 Baby Nipples Sales, Ex-factory Price, Revenue, Gross Margin Analysis
 - 8.1.4 Pigeon 2017 Baby Nipples Business Region Distribution Analysis

8.2 AVENT

- 8.2.1 Company Profile
- 8.2.2 Product Picture and Specifications
 - 8.2.2.1 Product A
 - 8.2.2.2 Product B
- 8.2.3 AVENT 2017 Baby Nipples Sales, Ex-factory Price, Revenue, Gross Margin Analysis
- 8.2.4 AVENT 2017 Baby Nipples Business Region Distribution Analysis

8.3 NUK

- 8.3.1 Company Profile
- 8.3.2 Product Picture and Specifications
 - 8.3.2.1 Product A
 - 8.3.2.2 Product B
- 8.3.3 NUK 2017 Baby Nipples Sales, Ex-factory Price, Revenue, Gross Margin Analysis
- 8.3.4 NUK 2017 Baby Nipples Business Region Distribution Analysis

8.4 Nuby

- 8.4.1 Company Profile
- 8.4.2 Product Picture and Specifications
 - 8.4.2.1 Product A
 - 8.4.2.2 Product B
- 8.4.3 Nuby 2017 Baby Nipples Sales, Ex-factory Price, Revenue, Gross Margin Analysis
 - 8.4.4 Nuby 2017 Baby Nipples Business Region Distribution Analysis

8.5 Evenflo

- 8.5.1 Company Profile
- 8.5.2 Product Picture and Specifications
 - 8.5.2.1 Product A
 - 8.5.2.2 Product B



- 8.5.3 Evenflo 2017 Baby Nipples Sales, Ex-factory Price, Revenue, Gross Margin Analysis
- 8.5.4 Evenflo 2017 Baby Nipples Business Region Distribution Analysis
- 8.6 Chicco
 - 8.6.1 Company Profile
 - 8.6.2 Product Picture and Specifications
 - 8.6.2.1 Product A
 - 8.6.2.2 Product B
- 8.6.3 Chicco 2017 Baby Nipples Sales, Ex-factory Price, Revenue, Gross Margin Analysis
 - 8.6.4 Chicco 2017 Baby Nipples Business Region Distribution Analysis
- 8.7 Playtex
 - 8.7.1 Company Profile
 - 8.7.2 Product Picture and Specifications
 - 8.7.2.1 Product A
 - 8.7.2.2 Product B
- 8.7.3 Playtex 2017 Baby Nipples Sales, Ex-factory Price, Revenue, Gross Margin Analysis
 - 8.7.4 Playtex 2017 Baby Nipples Business Region Distribution Analysis
- 8.8 Dr Brown's Natural Flow
 - 8.8.1 Company Profile
 - 8.8.2 Product Picture and Specifications
 - 8.8.2.1 Product A
 - 8.8.2.2 Product B
- 8.8.3 Dr Brown's Natural Flow 2017 Baby Nipples Sales, Ex-factory Price, Revenue, Gross Margin Analysis
- 8.8.4 Dr Brown's Natural Flow 2017 Baby Nipples Business Region Distribution Analysis
- 8.9 Lansinoh Laboratorie
 - 8.9.1 Company Profile
 - 8.9.2 Product Picture and Specifications
 - 8.9.2.1 Product A
 - 8.9.2.2 Product B
- 8.9.3 Lansinoh Laboratorie 2017 Baby Nipples Sales, Ex-factory Price, Revenue, Gross Margin Analysis
- 8.9.4 Lansinoh Laboratorie 2017 Baby Nipples Business Region Distribution Analysis 8.10 NIP
 - 8.10.1 Company Profile
 - 8.10.2 Product Picture and Specifications



- 8.10.2.1 Product A
- 8.10.2.2 Product B
- 8.10.3 NIP 2017 Baby Nipples Sales, Ex-factory Price, Revenue, Gross Margin

Analysis

- 8.10.4 NIP 2017 Baby Nipples Business Region Distribution Analysis
- 8.11 Medela
- 8.12 Suavinex
- 8.13 Phyll
- 8.14 MAM
- 8.15 Lovi
- 8.16 Tommee Tippee
- 8.17 US Baby
- 8.18 Babisil
- 8.19 Born Free
- **8.20 IVORY**
- 8.21 Rikang
- 8.22 Bobo
- 8.23 Combi
- 8.24 Rhshine Babycare
- 8.25 Keaide Biddy
- 8.26 Goodbaby
- 8.27 Amama

9 DEVELOPMENT TREND OF ANALYSIS OF BABY NIPPLES MARKET

- 9.1 Global Baby Nipples Market Trend Analysis
 - 9.1.1 Global 2018-2025 Baby Nipples Market Size (Volume and Value) Forecast
 - 9.1.2 Global 2018-2025 Baby Nipples Sales Price Forecast
- 9.2 Baby Nipples Regional Market Trend
 - 9.2.1 North America 2018-2025 Baby Nipples Consumption Forecast
 - 9.2.2 Europe 2018-2025 Baby Nipples Consumption Forecast
 - 9.2.3 China 2018-2025 Baby Nipples Consumption Forecast
 - 9.2.4 Japan 2018-2025 Baby Nipples Consumption Forecast
 - 9.2.5 Southeast Asia 2018-2025 Baby Nipples Consumption Forecast
 - 9.2.6 India 2018-2025 Baby Nipples Consumption Forecast
- 9.3 Baby Nipples Market Trend (Product Type)
- 9.4 Baby Nipples Market Trend (Application)

10 BABY NIPPLES MARKETING TYPE ANALYSIS



- 10.1 Baby Nipples Regional Marketing Type Analysis
- 10.2 Baby Nipples International Trade Type Analysis
- 10.3 Traders or Distributors with Contact Information of Baby Nipples by Region
- 10.4 Baby Nipples Supply Chain Analysis

11 CONSUMERS ANALYSIS OF BABY NIPPLES

- 11.1 Consumer 1 Analysis
- 11.2 Consumer 2 Analysis
- 11.3 Consumer 3 Analysis
- 11.4 Consumer 4 Analysis

12 CONCLUSION OF THE GLOBAL BABY NIPPLES MARKET PROFESSIONAL SURVEY REPORT 2017

Methodology Analyst Introduction Data Source

The report requires updating with new data and is sent in 2-3 business days after order is placed.



List Of Tables

LIST OF TABLES AND FIGURES

Figure Picture of Baby Nipples

Table Product Specifications of Baby Nipples

Table Classification of Baby Nipples

Figure Global Production Market Share of Baby Nipples by Type in 2017

Figure Solid Silicone Picture

Table Major Manufacturers of Solid Silicone

Figure Liquid silicone Picture

Table Major Manufacturers of Liquid silicone

Figure Rubber Picture

Table Major Manufacturers of Rubber

Figure Others Picture

Table Major Manufacturers of Others

Table Applications of Baby Nipples

Figure Global Consumption Volume Market Share of Baby Nipples by Application in 2017

Figure 0-6 months Examples

Table Major Consumers in 0-6 months

Figure 6-18 months Examples

Table Major Consumers in 6-18 months

Figure Others Examples

Table Major Consumers in Others

Figure Market Share of Baby Nipples by Regions

Figure North America Baby Nipples Market Size (Million USD) (2013-2025)

Figure Europe Baby Nipples Market Size (Million USD) (2013-2025)

Figure China Baby Nipples Market Size (Million USD) (2013-2025)

Figure Japan Baby Nipples Market Size (Million USD) (2013-2025)

Figure Southeast Asia Baby Nipples Market Size (Million USD) (2013-2025)

Figure India Baby Nipples Market Size (Million USD) (2013-2025)

Table Baby Nipples Raw Material and Suppliers

Table Manufacturing Cost Structure Analysis of Baby Nipples in 2017

Figure Manufacturing Process Analysis of Baby Nipples

Figure Industry Chain Structure of Baby Nipples

Table Capacity and Commercial Production Date of Global Baby Nipples Major

Manufacturers in 2017

Table Manufacturing Plants Distribution of Global Baby Nipples Major Manufacturers in



2017

Table R&D Status and Technology Source of Global Baby Nipples Major Manufacturers in 2017

Table Raw Materials Sources Analysis of Global Baby Nipples Major Manufacturers in 2017

Table Global Capacity, Sales, Price, Cost, Sales Revenue (M USD) and Gross Margin of Baby Nipples 2013-2018E

Figure Global 2013-2018E Baby Nipples Market Size (Volume) and Growth Rate

Figure Global 2013-2018E Baby Nipples Market Size (Value) and Growth Rate

Table 2013-2018E Global Baby Nipples Capacity and Growth Rate

Table 2017 Global Baby Nipples Capacity (K Units) List (Company Segment)

Table 2013-2018E Global Baby Nipples Sales (K Units) and Growth Rate

Table 2017 Global Baby Nipples Sales (K Units) List (Company Segment)

Table 2013-2018E Global Baby Nipples Sales Price (USD/Unit)

Table 2017 Global Baby Nipples Sales Price (USD/Unit) List (Company Segment)

Figure North America Capacity Overview

Table North America Supply, Import, Export and Consumption (K Units) of Baby Nipples 2013-2018E

Figure North America 2013-2018E Baby Nipples Sales Price (USD/Unit)

Figure North America 2017 Baby Nipples Sales Market Share

Figure Europe Capacity Overview

Table Europe Supply, Import, Export and Consumption (K Units) of Baby Nipples 2013-2018E

Figure Europe 2013-2018E Baby Nipples Sales Price (USD/Unit)

Figure Europe 2017 Baby Nipples Sales Market Share

Figure China Capacity Overview

Table China Supply, Import, Export and Consumption (K Units) of Baby Nipples 2013-2018E

Figure China 2013-2018E Baby Nipples Sales Price (USD/Unit)

Figure China 2017 Baby Nipples Sales Market Share

Figure Japan Capacity Overview

Table Japan Supply, Import, Export and Consumption (K Units) of Baby Nipples 2013-2018E

Figure Japan 2013-2018E Baby Nipples Sales Price (USD/Unit)

Figure Japan 2017 Baby Nipples Sales Market Share

Figure Southeast Asia Capacity Overview

Table Southeast Asia Supply, Import, Export and Consumption (K Units) of Baby Nipples 2013-2018E

Figure Southeast Asia 2013-2018E Baby Nipples Sales Price (USD/Unit)



Figure Southeast Asia 2017 Baby Nipples Sales Market Share

Figure India Capacity Overview

Table India Supply, Import, Export and Consumption (K Units) of Baby Nipples

2013-2018E

Figure India 2013-2018E Baby Nipples Sales Price (USD/Unit)

Figure India 2017 Baby Nipples Sales Market Share

Table Global 2013-2018E Baby Nipples Sales (K Units) by Type

Table Different Types Baby Nipples Product Interview Price

Table Global 2013-2018E Baby Nipples Sales (K Units) by Application

Table Different Application Baby Nipples Product Interview Price

Table Pigeon Information List

Table Product Overview

Table 2017 Pigeon Baby Nipples Revenue (Million USD), Sales (K Units), Ex-factory

Price (USD/Unit)

Figure 2017 Pigeon Baby Nipples Business Region Distribution

Table AVENT Information List

Table Product Overview

Table 2017 AVENT Baby Nipples Revenue (Million USD), Sales (K Units), Ex-factory

Price (USD/Unit)

Figure 2017 AVENT Baby Nipples Business Region Distribution

Table NUK Information List

Table Product Overview

Table 2017 NUK Baby Nipples Revenue (Million USD), Sales (K Units), Ex-factory Price (USD/Unit)

Figure 2017 NUK Baby Nipples Business Region Distribution

Table Nuby Information List

Table Product Overview

Table 2017 Nuby Baby Nipples Revenue (Million USD), Sales (K Units), Ex-factory

Price (USD/Unit)

Figure 2017 Nuby Baby Nipples Business Region Distribution

Table Evenflo Information List

Table Product Overview

Table 2017 Evenflo Baby Nipples Revenue (Million USD), Sales (K Units), Ex-factory

Price (USD/Unit)

Figure 2017 Evenflo Baby Nipples Business Region Distribution

Table Chicco Information List

Table Product Overview

Table 2017 Chicco Baby Nipples Revenue (Million USD), Sales (K Units), Ex-factory

Price (USD/Unit)



Figure 2017 Chicco Baby Nipples Business Region Distribution

Table Playtex Information List

Table Product Overview

Table 2017 Playtex Baby Nipples Revenue (Million USD), Sales (K Units), Ex-factory

Price (USD/Unit)

Figure 2017 Playtex Baby Nipples Business Region Distribution

Table Dr Brown's Natural Flow Information List

Table Product Overview

Table 2017 Dr Brown's Natural Flow Baby Nipples Revenue (Million USD), Sales (K

Units), Ex-factory Price (USD/Unit)

Figure 2017 Dr Brown's Natural Flow Baby Nipples Business Region Distribution

Table Lansinoh Laboratorie Information List

Table Product Overview

Table 2017 Lansinoh Laboratorie Baby Nipples Revenue (Million USD), Sales (K Units),

Ex-factory Price (USD/Unit)

Figure 2017 Lansinoh Laboratorie Baby Nipples Business Region Distribution

Table NIP Information List

Table Product Overview

Table 2017 NIP Baby Nipples Revenue (Million USD), Sales (K Units), Ex-factory Price (USD/Unit)

Figure 2017 NIP Baby Nipples Business Region Distribution

Table Medela Information List

Table Suavinex Information List

Table Phyll Information List

Table MAM Information List

Table Lovi Information List

Table Tommee Tippee Information List

Table US Baby Information List

Table Babisil Information List

Table Born Free Information List

Table IVORY Information List

Table Rikang Information List

Table Bobo Information List

Table Combi Information List

Table Rhshine Babycare Information List

Table Keaide Biddy Information List

Table Goodbaby Information List

Table Amama Information List

Figure Global 2018-2025 Baby Nipples Market Size (K Units) and Growth Rate Forecast



Figure Global 2018-2025 Baby Nipples Market Size (Million USD) and Growth Rate Forecast

Figure Global 2018-2025 Baby Nipples Sales Price (USD/Unit) Forecast Figure North America 2018-2025 Baby Nipples Consumption Volume (K Units) and Growth Rate Forecast

Figure China 2018-2025 Baby Nipples Consumption Volume (K Units) and Growth Rate Forecast

Figure Europe 2018-2025 Baby Nipples Consumption Volume (K Units) and Growth Rate Forecast

Figure Southeast Asia 2018-2025 Baby Nipples Consumption Volume (K Units) and Growth Rate Forecast

Figure Japan 2018-2025 Baby Nipples Consumption Volume (K Units) and Growth Rate Forecast

Figure India 2018-2025 Baby Nipples Consumption Volume (K Units) and Growth Rate Forecast

Table Global Sales Volume (K Units) of Baby Nipples by Type 2018-2025
Table Global Consumption Volume (K Units) of Baby Nipples by Application 2018-2025
Table Traders or Distributors with Contact Information of Baby Nipples by Region



I would like to order

Product name: Global Baby Nipples Market Professional Survey Report 2018

Product link: https://marketpublishers.com/r/GD3AF46918AEN.html

Price: US\$ 3,500.00 (Single User License / Electronic Delivery)

If you want to order Corporate License or Hard Copy, please, contact our Customer

Service:

info@marketpublishers.com

Payment

To pay by Credit Card (Visa, MasterCard, American Express, PayPal), please, click button on product page https://marketpublishers.com/r/GD3AF46918AEN.html

To pay by Wire Transfer, please, fill in your contact details in the form below:

First name:				
Last name:				
Email:				
Company:				
Address:				
City:				
Zip code:				
Country:				
Tel:				
Fax:				
Your message:				
	**All fields are required			
	Custumer signature			

Please, note that by ordering from marketpublishers.com you are agreeing to our Terms & Conditions at https://marketpublishers.com/docs/terms.html

To place an order via fax simply print this form, fill in the information below and fax the completed form to +44 20 7900 3970