

# Global Automotive Selector Lever Sales Market Report 2018

https://marketpublishers.com/r/G55358AA5E2EN.html

Date: June 2018

Pages: 113

Price: US\$ 4,000.00 (Single User License)

ID: G55358AA5E2EN

## **Abstracts**

This report studies the global Automotive Selector Lever market status and forecast, categorizes the global Automotive Selector Lever market size (value & volume) by key players, type, application, and region.

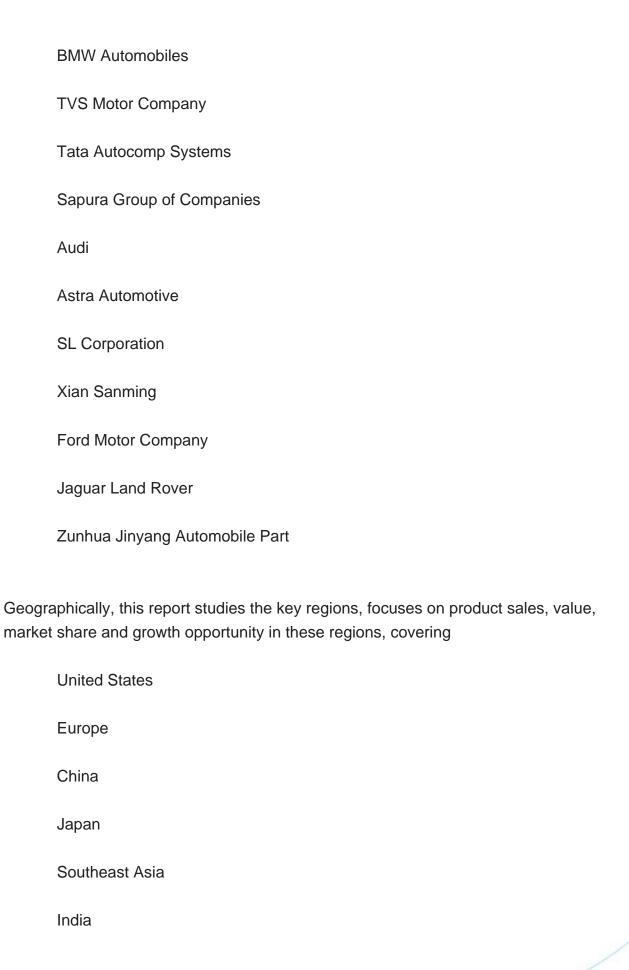
This report focuses on the top players in North America, Europe, China, Japan, Southeast Asia India and Other regions (Middle East & Africa, Central & South America).

The global Automotive Selector Lever market is valued at million US\$ in 2017 and will reach million US\$ by the end of 2025, growing at a CAGR of during 2018-2025. The major players covered in this report

Tokai Rika
Fuji Kiko
Kongsberg Automotive
ZF Steering Gear
Aisin Seiki
Ficosa International
CIE Automotive

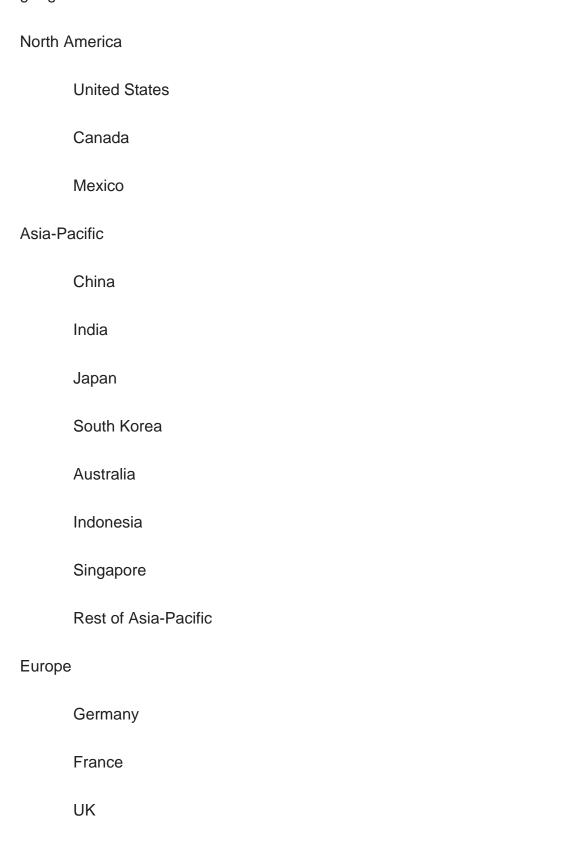
Mahindra Sona





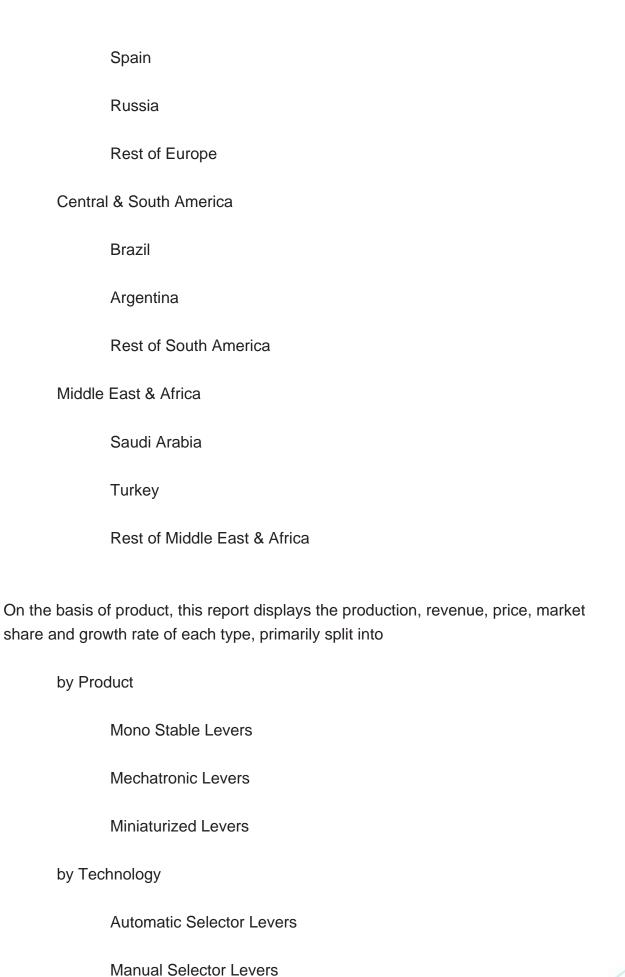


We can also provide the customized separate regional or country-level reports, for the following regions:



Italy







On the basis on the end users/applications, this report focuses on the status and outlook for major applications/end users, sales volume, market share and growth rate for each application, including

Passenger Vehicles

**Commercial Vehicles** 

The study objectives of this report are:

To analyze and study the global Automotive Selector Lever sales, value, status (2013-2017) and forecast (2018-2025);

To analyze the top players in North America, Europe, China, Japan, Southeast Asia and India, to study the sales, value and market share of top players in these regions.

Focuses on the key Automotive Selector Lever players, to study the sales, value, market share and development plans in future.

Focuses on the global key manufacturers, to define, describe and analyze the market competition landscape, SWOT analysis.

To define, describe and forecast the market by type, application and region.

To analyze the global and key regions market potential and advantage, opportunity and challenge, restraints and risks.

To identify significant trends and factors driving or inhibiting the market growth.

To analyze the opportunities in the market for stakeholders by identifying the high growth segments.

To strategically analyze each submarket with respect to individual growth trend and their contribution to the market



To analyze competitive developments such as expansions, agreements, new product launches, and acquisitions in the market

To strategically profile the key players and comprehensively analyze their growth strategies.

In this study, the years considered to estimate the market size of Automotive Selector Lever are as follows:

History Year: 2013-2017

Base Year: 2017

Estimated Year: 2018

Forecast Year 2018 to 2025

For the data information by region, company, type and application, 2017 is considered as the base year. Whenever data information was unavailable for the base year, the prior year has been considered.

**Key Stakeholders** 

**Automotive Selector Lever Manufacturers** 

Automotive Selector Lever Distributors/Traders/Wholesalers

Automotive Selector Lever Subcomponent Manufacturers

**Industry Association** 

**Downstream Vendors** 

**Available Customizations** 

With the given market data, QYResearch offers customizations according to the company's specific needs. The following customization options are available for the report:

Regional and country-level analysis of the Automotive Selector Lever market, by enduse.

Detailed analysis and profiles of additional market players.



### **Contents**

Global Automotive Selector Lever Sales Market Report 2018

### 1 AUTOMOTIVE SELECTOR LEVER MARKET OVERVIEW

- 1.1 Product Overview and Scope of Automotive Selector Lever
- 1.2 Classification of Automotive Selector Lever by Product Category
- 1.2.1 Global Automotive Selector Lever Market Size (Sales) Comparison by Type (2013-2025)
- 1.2.2 Global Automotive Selector Lever Market Size (Sales) Market Share by Type (Product Category) in 2017
  - 1.2.3 Mono Stable Levers
  - 1.2.4 Mechatronic Levers
  - 1.2.5 Miniaturized Levers
- 1.3 Global Automotive Selector Lever Market by Application/End Users
- 1.3.1 Global Automotive Selector Lever Sales (Volume) and Market Share Comparison by Application (2013-2025)
  - 1.3.1 Passenger Vehicles
  - 1.3.2 Commercial Vehicles
- 1.4 Global Automotive Selector Lever Market by Region
- 1.4.1 Global Automotive Selector Lever Market Size (Value) Comparison by Region (2013-2025)
  - 1.4.2 United States Automotive Selector Lever Status and Prospect (2013-2025)
  - 1.4.3 Europe Automotive Selector Lever Status and Prospect (2013-2025)
  - 1.4.4 China Automotive Selector Lever Status and Prospect (2013-2025)
  - 1.4.5 Japan Automotive Selector Lever Status and Prospect (2013-2025)
  - 1.4.6 Southeast Asia Automotive Selector Lever Status and Prospect (2013-2025)
  - 1.4.7 India Automotive Selector Lever Status and Prospect (2013-2025)
- 1.5 Global Market Size (Value and Volume) of Automotive Selector Lever (2013-2025)
  - 1.5.1 Global Automotive Selector Lever Sales and Growth Rate (2013-2025)
  - 1.5.2 Global Automotive Selector Lever Revenue and Growth Rate (2013-2025)

# 2 GLOBAL AUTOMOTIVE SELECTOR LEVER COMPETITION BY PLAYERS/SUPPLIERS, TYPE AND APPLICATION

- 2.1 Global Automotive Selector Lever Market Competition by Players/Suppliers
- 2.1.1 Global Automotive Selector Lever Sales and Market Share of Key Players/Suppliers (2013-2018)



- 2.1.2 Global Automotive Selector Lever Revenue and Share by Players/Suppliers (2013-2018)
- 2.2 Global Automotive Selector Lever (Volume and Value) by Type
- 2.2.1 Global Automotive Selector Lever Sales and Market Share by Type (2013-2018)
- 2.2.2 Global Automotive Selector Lever Revenue and Market Share by Type (2013-2018)
- 2.3 Global Automotive Selector Lever (Volume and Value) by Region
- 2.3.1 Global Automotive Selector Lever Sales and Market Share by Region (2013-2018)
- 2.3.2 Global Automotive Selector Lever Revenue and Market Share by Region (2013-2018)
- 2.4 Global Automotive Selector Lever (Volume) by Application

# 3 UNITED STATES AUTOMOTIVE SELECTOR LEVER (VOLUME, VALUE AND SALES PRICE)

- 3.1 United States Automotive Selector Lever Sales and Value (2013-2018)
  - 3.1.1 United States Automotive Selector Lever Sales and Growth Rate (2013-2018)
  - 3.1.2 United States Automotive Selector Lever Revenue and Growth Rate (2013-2018)
  - 3.1.3 United States Automotive Selector Lever Sales Price Trend (2013-2018)
- 3.2 United States Automotive Selector Lever Sales Volume and Market Share by Players (2013-2018)
- 3.3 United States Automotive Selector Lever Sales Volume and Market Share by Type (2013-2018)
- 3.4 United States Automotive Selector Lever Sales Volume and Market Share by Application (2013-2018)

# 4 EUROPE AUTOMOTIVE SELECTOR LEVER (VOLUME, VALUE AND SALES PRICE)

- 4.1 Europe Automotive Selector Lever Sales and Value (2013-2018)
  - 4.1.1 Europe Automotive Selector Lever Sales and Growth Rate (2013-2018)
  - 4.1.2 Europe Automotive Selector Lever Revenue and Growth Rate (2013-2018)
  - 4.1.3 Europe Automotive Selector Lever Sales Price Trend (2013-2018)
- 4.2 Europe Automotive Selector Lever Sales Volume and Market Share by Players (2013-2018)
- 4.3 Europe Automotive Selector Lever Sales Volume and Market Share by Type (2013-2018)
- 4.4 Europe Automotive Selector Lever Sales Volume and Market Share by Application



(2013-2018)

### 5 CHINA AUTOMOTIVE SELECTOR LEVER (VOLUME, VALUE AND SALES PRICE)

- 5.1 China Automotive Selector Lever Sales and Value (2013-2018)
- 5.1.1 China Automotive Selector Lever Sales and Growth Rate (2013-2018)
- 5.1.2 China Automotive Selector Lever Revenue and Growth Rate (2013-2018)
- 5.1.3 China Automotive Selector Lever Sales Price Trend (2013-2018)
- 5.2 China Automotive Selector Lever Sales Volume and Market Share by Players (2013-2018)
- 5.3 China Automotive Selector Lever Sales Volume and Market Share by Type (2013-2018)
- 5.4 China Automotive Selector Lever Sales Volume and Market Share by Application (2013-2018)

# 6 JAPAN AUTOMOTIVE SELECTOR LEVER (VOLUME, VALUE AND SALES PRICE)

- 6.1 Japan Automotive Selector Lever Sales and Value (2013-2018)
  - 6.1.1 Japan Automotive Selector Lever Sales and Growth Rate (2013-2018)
  - 6.1.2 Japan Automotive Selector Lever Revenue and Growth Rate (2013-2018)
  - 6.1.3 Japan Automotive Selector Lever Sales Price Trend (2013-2018)
- 6.2 Japan Automotive Selector Lever Sales Volume and Market Share by Players (2013-2018)
- 6.3 Japan Automotive Selector Lever Sales Volume and Market Share by Type (2013-2018)
- 6.4 Japan Automotive Selector Lever Sales Volume and Market Share by Application (2013-2018)

# 7 SOUTHEAST ASIA AUTOMOTIVE SELECTOR LEVER (VOLUME, VALUE AND SALES PRICE)

- 7.1 Southeast Asia Automotive Selector Lever Sales and Value (2013-2018)
  - 7.1.1 Southeast Asia Automotive Selector Lever Sales and Growth Rate (2013-2018)
- 7.1.2 Southeast Asia Automotive Selector Lever Revenue and Growth Rate (2013-2018)
  - 7.1.3 Southeast Asia Automotive Selector Lever Sales Price Trend (2013-2018)
- 7.2 Southeast Asia Automotive Selector Lever Sales Volume and Market Share by Players (2013-2018)



- 7.3 Southeast Asia Automotive Selector Lever Sales Volume and Market Share by Type (2013-2018)
- 7.4 Southeast Asia Automotive Selector Lever Sales Volume and Market Share by Application (2013-2018)

### 8 INDIA AUTOMOTIVE SELECTOR LEVER (VOLUME, VALUE AND SALES PRICE)

- 8.1 India Automotive Selector Lever Sales and Value (2013-2018)
  - 8.1.1 India Automotive Selector Lever Sales and Growth Rate (2013-2018)
- 8.1.2 India Automotive Selector Lever Revenue and Growth Rate (2013-2018)
- 8.1.3 India Automotive Selector Lever Sales Price Trend (2013-2018)
- 8.2 India Automotive Selector Lever Sales Volume and Market Share by Players (2013-2018)
- 8.3 India Automotive Selector Lever Sales Volume and Market Share by Type (2013-2018)
- 8.4 India Automotive Selector Lever Sales Volume and Market Share by Application (2013-2018)

# 9 GLOBAL AUTOMOTIVE SELECTOR LEVER PLAYERS/SUPPLIERS PROFILES AND SALES DATA

- 9.1 Tokai Rika
  - 9.1.1 Company Basic Information, Manufacturing Base and Competitors
  - 9.1.2 Automotive Selector Lever Product Category, Application and Specification
    - 9.1.2.1 Product A
    - 9.1.2.2 Product B
- 9.1.3 Tokai Rika Automotive Selector Lever Sales, Revenue, Price and Gross Margin (2013-2018)
  - 9.1.4 Main Business/Business Overview
- 9.2 Fuji Kiko
  - 9.2.1 Company Basic Information, Manufacturing Base and Competitors
  - 9.2.2 Automotive Selector Lever Product Category, Application and Specification
    - 9.2.2.1 Product A
    - 9.2.2.2 Product B
- 9.2.3 Fuji Kiko Automotive Selector Lever Sales, Revenue, Price and Gross Margin (2013-2018)
  - 9.2.4 Main Business/Business Overview
- 9.3 Kongsberg Automotive
  - 9.3.1 Company Basic Information, Manufacturing Base and Competitors



- 9.3.2 Automotive Selector Lever Product Category, Application and Specification
  - 9.3.2.1 Product A
  - 9.3.2.2 Product B
- 9.3.3 Kongsberg Automotive Automotive Selector Lever Sales, Revenue, Price and Gross Margin (2013-2018)
  - 9.3.4 Main Business/Business Overview
- 9.4 ZF Steering Gear
  - 9.4.1 Company Basic Information, Manufacturing Base and Competitors
  - 9.4.2 Automotive Selector Lever Product Category, Application and Specification
    - 9.4.2.1 Product A
    - 9.4.2.2 Product B
- 9.4.3 ZF Steering Gear Automotive Selector Lever Sales, Revenue, Price and Gross Margin (2013-2018)
  - 9.4.4 Main Business/Business Overview
- 9.5 Aisin Seiki
  - 9.5.1 Company Basic Information, Manufacturing Base and Competitors
  - 9.5.2 Automotive Selector Lever Product Category, Application and Specification
    - 9.5.2.1 Product A
    - 9.5.2.2 Product B
- 9.5.3 Aisin Seiki Automotive Selector Lever Sales, Revenue, Price and Gross Margin (2013-2018)
  - 9.5.4 Main Business/Business Overview
- 9.6 Ficosa International
- 9.6.1 Company Basic Information, Manufacturing Base and Competitors
- 9.6.2 Automotive Selector Lever Product Category, Application and Specification
  - 9.6.2.1 Product A
  - 9.6.2.2 Product B
- 9.6.3 Ficosa International Automotive Selector Lever Sales, Revenue, Price and Gross Margin (2013-2018)
  - 9.6.4 Main Business/Business Overview
- 9.7 CIE Automotive
  - 9.7.1 Company Basic Information, Manufacturing Base and Competitors
  - 9.7.2 Automotive Selector Lever Product Category, Application and Specification
    - 9.7.2.1 Product A
    - 9.7.2.2 Product B
- 9.7.3 CIE Automotive Automotive Selector Lever Sales, Revenue, Price and Gross Margin (2013-2018)
  - 9.7.4 Main Business/Business Overview
- 9.8 Mahindra Sona



- 9.8.1 Company Basic Information, Manufacturing Base and Competitors
- 9.8.2 Automotive Selector Lever Product Category, Application and Specification
  - 9.8.2.1 Product A
  - 9.8.2.2 Product B
- 9.8.3 Mahindra Sona Automotive Selector Lever Sales, Revenue, Price and Gross Margin (2013-2018)
  - 9.8.4 Main Business/Business Overview
- 9.9 BMW Automobiles
  - 9.9.1 Company Basic Information, Manufacturing Base and Competitors
  - 9.9.2 Automotive Selector Lever Product Category, Application and Specification
    - 9.9.2.1 Product A
    - 9.9.2.2 Product B
- 9.9.3 BMW Automobiles Automotive Selector Lever Sales, Revenue, Price and Gross Margin (2013-2018)
  - 9.9.4 Main Business/Business Overview
- 9.10 TVS Motor Company
  - 9.10.1 Company Basic Information, Manufacturing Base and Competitors
  - 9.10.2 Automotive Selector Lever Product Category, Application and Specification
    - 9.10.2.1 Product A
    - 9.10.2.2 Product B
- 9.10.3 TVS Motor Company Automotive Selector Lever Sales, Revenue, Price and Gross Margin (2013-2018)
  - 9.10.4 Main Business/Business Overview
- 9.11 Tata Autocomp Systems
- 9.12 Sapura Group of Companies
- 9.13 Audi
- 9.14 Astra Automotive
- 9.15 SL Corporation
- 9.16 Xian Sanming
- 9.17 Ford Motor Company
- 9.18 Jaguar Land Rover
- 9.19 Zunhua Jinyang Automobile Part

#### 10 AUTOMOTIVE SELECTOR LEVER MAUFACTURING COST ANALYSIS

- 10.1 Automotive Selector Lever Key Raw Materials Analysis
  - 10.1.1 Key Raw Materials
  - 10.1.2 Price Trend of Key Raw Materials
  - 10.1.3 Key Suppliers of Raw Materials



- 10.1.4 Market Concentration Rate of Raw Materials
- 10.2 Proportion of Manufacturing Cost Structure
  - 10.2.1 Raw Materials
  - 10.2.2 Labor Cost
- 10.2.3 Manufacturing Process Analysis of Automotive Selector Lever
- 10.3 Manufacturing Process Analysis of Automotive Selector Lever

### 11 INDUSTRIAL CHAIN, SOURCING STRATEGY AND DOWNSTREAM BUYERS

- 11.1 Automotive Selector Lever Industrial Chain Analysis
- 11.2 Upstream Raw Materials Sourcing
- 11.3 Raw Materials Sources of Automotive Selector Lever Major Manufacturers in 2017
- 11.4 Downstream Buyers

#### 12 MARKETING STRATEGY ANALYSIS, DISTRIBUTORS/TRADERS

- 12.1 Marketing Channel
  - 12.1.1 Direct Marketing
  - 12.1.2 Indirect Marketing
  - 12.1.3 Marketing Channel Development Trend
- 12.2 Market Positioning
  - 12.2.1 Pricing Strategy
  - 12.2.2 Brand Strategy
  - 12.2.3 Target Client
- 12.3 Distributors/Traders List

# 13 MARKET EFFECT FACTORS ANALYSIS

- 13.1 Technology Progress/Risk
  - 13.1.1 Substitutes Threat
- 13.1.2 Technology Progress in Related Industry
- 13.2 Consumer Needs/Customer Preference Change
- 13.3 Economic/Political Environmental Change

#### 14 GLOBAL AUTOMOTIVE SELECTOR LEVER MARKET FORECAST (2018-2025)

- 14.1 Global Automotive Selector Lever Sales Volume, Revenue and Price Forecast (2018-2025)
  - 14.1.1 Global Automotive Selector Lever Sales Volume and Growth Rate Forecast



(2018-2025)

- 14.1.2 Global Automotive Selector Lever Revenue and Growth Rate Forecast (2018-2025)
  - 14.1.3 Global Automotive Selector Lever Price and Trend Forecast (2018-2025)
- 14.2 Global Automotive Selector Lever Sales Volume, Revenue and Growth Rate Forecast by Region (2018-2025)
- 14.2.1 Global Automotive Selector Lever Sales Volume and Growth Rate Forecast by Regions (2018-2025)
- 14.2.2 Global Automotive Selector Lever Revenue and Growth Rate Forecast by Regions (2018-2025)
- 14.2.3 United States Automotive Selector Lever Sales Volume, Revenue and Growth Rate Forecast (2018-2025)
- 14.2.4 Europe Automotive Selector Lever Sales Volume, Revenue and Growth Rate Forecast (2018-2025)
- 14.2.5 China Automotive Selector Lever Sales Volume, Revenue and Growth Rate Forecast (2018-2025)
- 14.2.6 Japan Automotive Selector Lever Sales Volume, Revenue and Growth Rate Forecast (2018-2025)
- 14.2.7 Southeast Asia Automotive Selector Lever Sales Volume, Revenue and Growth Rate Forecast (2018-2025)
- 14.2.8 India Automotive Selector Lever Sales Volume, Revenue and Growth Rate Forecast (2018-2025)
- 14.3 Global Automotive Selector Lever Sales Volume, Revenue and Price Forecast by Type (2018-2025)
  - 14.3.1 Global Automotive Selector Lever Sales Forecast by Type (2018-2025)
  - 14.3.2 Global Automotive Selector Lever Revenue Forecast by Type (2018-2025)
  - 14.3.3 Global Automotive Selector Lever Price Forecast by Type (2018-2025)
- 14.4 Global Automotive Selector Lever Sales Volume Forecast by Application (2018-2025)

#### 15 RESEARCH FINDINGS AND CONCLUSION

#### **16 APPENDIX**

- 16.1 Methodology/Research Approach
  - 16.1.1 Research Programs/Design
  - 16.1.2 Market Size Estimation
- 16.1.3 Market Breakdown and Data Triangulation
- 16.2 Data Source



16.2.1 Secondary Sources16.2.2 Primary Sources16.3 Disclaimer

The report requires updating with new data and is sent in 2-3 business days after order is placed.



### **List Of Tables**

#### LIST OF TABLES AND FIGURES

Figure Product Picture of Automotive Selector Lever

Figure Global Automotive Selector Lever Sales Volume Comparison (K Units) by Type (2013-2025)

Figure Global Automotive Selector Lever Sales Volume Market Share by Type (Product Category) in 2017

Figure Mono Stable Levers Product Picture

Figure Mechatronic Levers Product Picture

Figure Miniaturized Levers Product Picture

Figure Global Automotive Selector Lever Sales Comparison (K Units) by Application (2013-2025)

Figure Global Sales Market Share of Automotive Selector Lever by Application in 2017 Figure Passenger Vehicles Examples

Table Key Downstream Customer in Passenger Vehicles

Figure Commercial Vehicles Examples

Table Key Downstream Customer in Commercial Vehicles

Figure Global Automotive Selector Lever Market Size (Million USD) by Regions (2013-2025)

Figure United States Automotive Selector Lever Revenue (Million USD) and Growth Rate (2013-2025)

Figure Europe Automotive Selector Lever Revenue (Million USD) and Growth Rate (2013-2025)

Figure China Automotive Selector Lever Revenue (Million USD) and Growth Rate (2013-2025)

Figure Japan Automotive Selector Lever Revenue (Million USD) and Growth Rate (2013-2025)

Figure Southeast Asia Automotive Selector Lever Revenue (Million USD) and Growth Rate (2013-2025)

Figure India Automotive Selector Lever Revenue (Million USD) and Growth Rate (2013-2025)

Figure Global Automotive Selector Lever Sales Volume (K Units) and Growth Rate (2013-2025)

Figure Global Automotive Selector Lever Revenue (Million USD) and Growth Rate (2013-2025)

Figure Global Market Major Players Automotive Selector Lever Sales Volume (K Units) (2013-2018)



Table Global Automotive Selector Lever Sales (K Units) of Key Players/Suppliers (2013-2018)

Table Global Automotive Selector Lever Sales Share by Players/Suppliers (2013-2018)

Figure 2017 Automotive Selector Lever Sales Share by Players/Suppliers

Figure 2017 Automotive Selector Lever Sales Share by Players/Suppliers

Figure Global Automotive Selector Lever Revenue (Million USD) by Players/Suppliers (2013-2018)

Table Global Automotive Selector Lever Revenue (Million USD) by Players/Suppliers (2013-2018)

Table Global Automotive Selector Lever Revenue Share by Players/Suppliers (2013-2018)

Table 2017 Global Automotive Selector Lever Revenue Share by Players

Table 2017 Global Automotive Selector Lever Revenue Share by Players

Table Global Automotive Selector Lever Sales (K Units) and Market Share by Type (2013-2018)

Table Global Automotive Selector Lever Sales Share (K Units) by Type (2013-2018)

Figure Sales Market Share of Automotive Selector Lever by Type (2013-2018)

Figure Global Automotive Selector Lever Sales Growth Rate by Type (2013-2018)

Table Global Automotive Selector Lever Revenue (Million USD) and Market Share by Type (2013-2018)

Table Global Automotive Selector Lever Revenue Share by Type (2013-2018)

Figure Revenue Market Share of Automotive Selector Lever by Type (2013-2018)

Figure Global Automotive Selector Lever Revenue Growth Rate by Type (2013-2018)

Table Global Automotive Selector Lever Sales Volume (K Units) and Market Share by Region (2013-2018)

Table Global Automotive Selector Lever Sales Share by Region (2013-2018)

Figure Sales Market Share of Automotive Selector Lever by Region (2013-2018)

Figure Global Automotive Selector Lever Sales Growth Rate by Region in 2017

Table Global Automotive Selector Lever Revenue (Million USD) and Market Share by Region (2013-2018)

Table Global Automotive Selector Lever Revenue Share (%) by Region (2013-2018)

Figure Revenue Market Share of Automotive Selector Lever by Region (2013-2018)

Figure Global Automotive Selector Lever Revenue Growth Rate by Region in 2017

Table Global Automotive Selector Lever Revenue (Million USD) and Market Share by Region (2013-2018)

Table Global Automotive Selector Lever Revenue Share (%) by Region (2013-2018)

Figure Revenue Market Share of Automotive Selector Lever by Region (2013-2018)

Figure Global Automotive Selector Lever Revenue Market Share by Region in 2017

Table Global Automotive Selector Lever Sales Volume (K Units) and Market Share by



Application (2013-2018)

Table Global Automotive Selector Lever Sales Share (%) by Application (2013-2018)

Figure Sales Market Share of Automotive Selector Lever by Application (2013-2018)

Figure Global Automotive Selector Lever Sales Market Share by Application (2013-2018)

Figure United States Automotive Selector Lever Sales (K Units) and Growth Rate (2013-2018)

Figure United States Automotive Selector Lever Revenue (Million USD) and Growth Rate (2013-2018)

Figure United States Automotive Selector Lever Sales Price (USD/Unit) Trend (2013-2018)

Table United States Automotive Selector Lever Sales Volume (K Units) by Players (2013-2018)

Table United States Automotive Selector Lever Sales Volume Market Share by Players (2013-2018)

Figure United States Automotive Selector Lever Sales Volume Market Share by Players in 2017

Table United States Automotive Selector Lever Sales Volume (K Units) by Type (2013-2018)

Table United States Automotive Selector Lever Sales Volume Market Share by Type (2013-2018)

Figure United States Automotive Selector Lever Sales Volume Market Share by Type in 2017

Table United States Automotive Selector Lever Sales Volume (K Units) by Application (2013-2018)

Table United States Automotive Selector Lever Sales Volume Market Share by Application (2013-2018)

Figure United States Automotive Selector Lever Sales Volume Market Share by Application in 2017

Figure Europe Automotive Selector Lever Sales (K Units) and Growth Rate (2013-2018) Figure Europe Automotive Selector Lever Revenue (Million USD) and Growth Rate (2013-2018)

Figure Europe Automotive Selector Lever Sales Price (USD/Unit) Trend (2013-2018) Table Europe Automotive Selector Lever Sales Volume (K Units) by Players (2013-2018)

Table Europe Automotive Selector Lever Sales Volume Market Share by Players (2013-2018)

Figure Europe Automotive Selector Lever Sales Volume Market Share by Players in 2017



Table Europe Automotive Selector Lever Sales Volume (K Units) by Type (2013-2018) Table Europe Automotive Selector Lever Sales Volume Market Share by Type (2013-2018)

Figure Europe Automotive Selector Lever Sales Volume Market Share by Type in 2017 Table Europe Automotive Selector Lever Sales Volume (K Units) by Application (2013-2018)

Table Europe Automotive Selector Lever Sales Volume Market Share by Application (2013-2018)

Figure Europe Automotive Selector Lever Sales Volume Market Share by Application in 2017

Figure China Automotive Selector Lever Sales (K Units) and Growth Rate (2013-2018) Figure China Automotive Selector Lever Revenue (Million USD) and Growth Rate (2013-2018)

Figure China Automotive Selector Lever Sales Price (USD/Unit) Trend (2013-2018)
Table China Automotive Selector Lever Sales Volume (K Units) by Players (2013-2018)
Table China Automotive Selector Lever Sales Volume Market Share by Players (2013-2018)

Figure China Automotive Selector Lever Sales Volume Market Share by Players in 2017 Table China Automotive Selector Lever Sales Volume (K Units) by Type (2013-2018) Table China Automotive Selector Lever Sales Volume Market Share by Type (2013-2018)

Figure China Automotive Selector Lever Sales Volume Market Share by Type in 2017 Table China Automotive Selector Lever Sales Volume (K Units) by Application (2013-2018)

Table China Automotive Selector Lever Sales Volume Market Share by Application (2013-2018)

Figure China Automotive Selector Lever Sales Volume Market Share by Application in 2017

Figure Japan Automotive Selector Lever Sales (K Units) and Growth Rate (2013-2018) Figure Japan Automotive Selector Lever Revenue (Million USD) and Growth Rate (2013-2018)

Figure Japan Automotive Selector Lever Sales Price (USD/Unit) Trend (2013-2018)
Table Japan Automotive Selector Lever Sales Volume (K Units) by Players (2013-2018)
Table Japan Automotive Selector Lever Sales Volume Market Share by Players (2013-2018)

Figure Japan Automotive Selector Lever Sales Volume Market Share by Players in 2017

Table Japan Automotive Selector Lever Sales Volume (K Units) by Type (2013-2018) Table Japan Automotive Selector Lever Sales Volume Market Share by Type



(2013-2018)

Figure Japan Automotive Selector Lever Sales Volume Market Share by Type in 2017 Table Japan Automotive Selector Lever Sales Volume (K Units) by Application (2013-2018)

Table Japan Automotive Selector Lever Sales Volume Market Share by Application (2013-2018)

Figure Japan Automotive Selector Lever Sales Volume Market Share by Application in 2017

Figure Southeast Asia Automotive Selector Lever Sales (K Units) and Growth Rate (2013-2018)

Figure Southeast Asia Automotive Selector Lever Revenue (Million USD) and Growth Rate (2013-2018)

Figure Southeast Asia Automotive Selector Lever Sales Price (USD/Unit) Trend (2013-2018)

Table Southeast Asia Automotive Selector Lever Sales Volume (K Units) by Players (2013-2018)

Table Southeast Asia Automotive Selector Lever Sales Volume Market Share by Players (2013-2018)

Figure Southeast Asia Automotive Selector Lever Sales Volume Market Share by Players in 2017

Table Southeast Asia Automotive Selector Lever Sales Volume (K Units) by Type (2013-2018)

Table Southeast Asia Automotive Selector Lever Sales Volume Market Share by Type (2013-2018)

Figure Southeast Asia Automotive Selector Lever Sales Volume Market Share by Type in 2017

Table Southeast Asia Automotive Selector Lever Sales Volume (K Units) by Application (2013-2018)

Table Southeast Asia Automotive Selector Lever Sales Volume Market Share by Application (2013-2018)

Figure Southeast Asia Automotive Selector Lever Sales Volume Market Share by Application in 2017

Figure India Automotive Selector Lever Sales (K Units) and Growth Rate (2013-2018) Figure India Automotive Selector Lever Revenue (Million USD) and Growth Rate (2013-2018)

Figure India Automotive Selector Lever Sales Price (USD/Unit) Trend (2013-2018)
Table India Automotive Selector Lever Sales Volume (K Units) by Players (2013-2018)
Table India Automotive Selector Lever Sales Volume Market Share by Players (2013-2018)



Figure India Automotive Selector Lever Sales Volume Market Share by Players in 2017 Table India Automotive Selector Lever Sales Volume (K Units) by Type (2013-2018) Table India Automotive Selector Lever Sales Volume Market Share by Type (2013-2018)

Figure India Automotive Selector Lever Sales Volume Market Share by Type in 2017 Table India Automotive Selector Lever Sales Volume (K Units) by Application (2013-2018)

Table India Automotive Selector Lever Sales Volume Market Share by Application (2013-2018)

Figure India Automotive Selector Lever Sales Volume Market Share by Application in 2017

Table Tokai Rika Basic Information List

Table Tokai Rika Automotive Selector Lever Sales (K Units), Revenue (Million USD), Price (USD/Unit) and Gross Margin (2013-2018)

Figure Tokai Rika Automotive Selector Lever Sales Growth Rate (2013-2018)

Figure Tokai Rika Automotive Selector Lever Sales Global Market Share (2013-2018)

Figure Tokai Rika Automotive Selector Lever Revenue Global Market Share (2013-2018)

Table Fuji Kiko Basic Information List

Table Fuji Kiko Automotive Selector Lever Sales (K Units), Revenue (Million USD), Price (USD/Unit) and Gross Margin (2013-2018)

Figure Fuji Kiko Automotive Selector Lever Sales Growth Rate (2013-2018)

Figure Fuji Kiko Automotive Selector Lever Sales Global Market Share (2013-2018)

Figure Fuji Kiko Automotive Selector Lever Revenue Global Market Share (2013-2018)

Table Kongsberg Automotive Basic Information List

Table Kongsberg Automotive Automotive Selector Lever Sales (K Units), Revenue (Million USD), Price (USD/Unit) and Gross Margin (2013-2018)

Figure Kongsberg Automotive Automotive Selector Lever Sales Growth Rate (2013-2018)

Figure Kongsberg Automotive Automotive Selector Lever Sales Global Market Share (2013-2018

Figure Kongsberg Automotive Automotive Selector Lever Revenue Global Market Share (2013-2018)

Table ZF Steering Gear Basic Information List

Table ZF Steering Gear Automotive Selector Lever Sales (K Units), Revenue (Million USD), Price (USD/Unit) and Gross Margin (2013-2018)

Figure ZF Steering Gear Automotive Selector Lever Sales Growth Rate (2013-2018)

Figure ZF Steering Gear Automotive Selector Lever Sales Global Market Share (2013-2018)



Figure ZF Steering Gear Automotive Selector Lever Revenue Global Market Share (2013-2018)

Table Aisin Seiki Basic Information List

Table Aisin Seiki Automotive Selector Lever Sales (K Units), Revenue (Million USD), Price (USD/Unit) and Gross Margin (2013-2018)

Figure Aisin Seiki Automotive Selector Lever Sales Growth Rate (2013-2018)

Figure Aisin Seiki Automotive Selector Lever Sales Global Market Share (2013-2018)

Figure Aisin Seiki Automotive Selector Lever Revenue Global Market Share (2013-2018)

Table Ficosa International Basic Information List

Table Ficosa International Automotive Selector Lever Sales (K Units), Revenue (Million USD), Price (USD/Unit) and Gross Margin (2013-2018)

Figure Ficosa International Automotive Selector Lever Sales Growth Rate (2013-2018) Figure Ficosa International Automotive Selector Lever Sales Global Market Share

(2013-2018

Figure Ficosa International Automotive Selector Lever Revenue Global Market Share (2013-2018)

Table CIE Automotive Basic Information List

Table CIE Automotive Automotive Selector Lever Sales (K Units), Revenue (Million USD), Price (USD/Unit) and Gross Margin (2013-2018)

Figure CIE Automotive Automotive Selector Lever Sales Growth Rate (2013-2018)

Figure CIE Automotive Automotive Selector Lever Sales Global Market Share (2013-2018)

Figure CIE Automotive Automotive Selector Lever Revenue Global Market Share (2013-2018)

Table Mahindra Sona Basic Information List

Table Mahindra Sona Automotive Selector Lever Sales (K Units), Revenue (Million USD), Price (USD/Unit) and Gross Margin (2013-2018)

Figure Mahindra Sona Automotive Selector Lever Sales Growth Rate (2013-2018)

Figure Mahindra Sona Automotive Selector Lever Sales Global Market Share (2013-2018

Figure Mahindra Sona Automotive Selector Lever Revenue Global Market Share (2013-2018)

Table BMW Automobiles Basic Information List

Table BMW Automobiles Automotive Selector Lever Sales (K Units), Revenue (Million USD), Price (USD/Unit) and Gross Margin (2013-2018)

Figure BMW Automobiles Automotive Selector Lever Sales Growth Rate (2013-2018) Figure BMW Automobiles Automotive Selector Lever Sales Global Market Share (2013-2018)



Figure BMW Automobiles Automotive Selector Lever Revenue Global Market Share (2013-2018)

Table TVS Motor Company Basic Information List

Table TVS Motor Company Automotive Selector Lever Sales (K Units), Revenue (Million USD), Price (USD/Unit) and Gross Margin (2013-2018)

Figure TVS Motor Company Automotive Selector Lever Sales Growth Rate (2013-2018)

Figure TVS Motor Company Automotive Selector Lever Sales Global Market Share (2013-2018)

Figure TVS Motor Company Automotive Selector Lever Revenue Global Market Share (2013-2018)

Table Tata Autocomp Systems Basic Information List

Table Sapura Group of Companies Basic Information List

Table Audi Basic Information List

Table Astra Automotive Basic Information List

Table SL Corporation Basic Information List

Table Xian Sanming Basic Information List

Table Ford Motor Company Basic Information List

Table Jaguar Land Rover Basic Information List

Table Zunhua Jinyang Automobile Part Basic Information List

Table Production Base and Market Concentration Rate of Raw Material

Figure Price Trend of Key Raw Materials

Table Key Suppliers of Raw Materials

Figure Manufacturing Cost Structure of Automotive Selector Lever

Figure Manufacturing Process Analysis of Automotive Selector Lever

Figure Automotive Selector Lever Industrial Chain Analysis

Table Raw Materials Sources of Automotive Selector Lever Major Players in 2017

Table Major Buyers of Automotive Selector Lever

Table Distributors/Traders List

Figure Global Automotive Selector Lever Sales Volume (K Units) and Growth Rate Forecast (2018-2025)

Figure Global Automotive Selector Lever Revenue (Million USD) and Growth Rate Forecast (2018-2025)

Figure Global Automotive Selector Lever Price (USD/Unit) and Trend Forecast (2018-2025)

Table Global Automotive Selector Lever Sales Volume (K Units) Forecast by Regions (2018-2025)

Figure Global Automotive Selector Lever Sales Volume Market Share Forecast by Regions (2018-2025)

Figure Global Automotive Selector Lever Sales Volume Market Share Forecast by



Regions in 2025

Table Global Automotive Selector Lever Revenue (Million USD) Forecast by Regions (2018-2025)

Figure Global Automotive Selector Lever Revenue Market Share Forecast by Regions (2018-2025)

Figure Global Automotive Selector Lever Revenue Market Share Forecast by Regions in 2025

Figure United States Automotive Selector Lever Sales Volume (K Units) and Growth Rate Forecast (2018-2025)

Figure United States Automotive Selector Lever Revenue (Million USD) and Growth Rate Forecast (2018-2025)

Figure Europe Automotive Selector Lever Sales Volume (K Units) and Growth Rate Forecast (2018-2025)

Figure Europe Automotive Selector Lever Revenue and Growth Rate Forecast (2018-2025)

Figure China Automotive Selector Lever Sales Volume (K Units) and Growth Rate Forecast (2018-2025)

Figure China Automotive Selector Lever Revenue (Million USD) and Growth Rate Forecast (2018-2025)

Figure Japan Automotive Selector Lever Sales Volume (K Units) and Growth Rate Forecast (2018-2025)

Figure Japan Automotive Selector Lever Revenue (Million USD) and Growth Rate Forecast (2018-2025)

Figure Southeast Asia Automotive Selector Lever Sales Volume (K Units) and Growth Rate Forecast (2018-2025)

Figure Southeast Asia Automotive Selector Lever Revenue (Million USD) and Growth Rate Forecast (2018-2025)

Figure India Automotive Selector Lever Sales Volume (K Units) and Growth Rate Forecast (2018-2025)

Figure India Automotive Selector Lever Revenue (Million USD) and Growth Rate Forecast (2018-2025)

Table Global Automotive Selector Lever Sales (K Units) Forecast by Type (2018-2025) Figure Global Automotive Selector Lever Sales Volume Market Share Forecast by Type (2018-2025)

Table Global Automotive Selector Lever Revenue (Million USD) Forecast by Type (2018-2025)

Figure Global Automotive Selector Lever Revenue Market Share Forecast by Type (2018-2025)

Table Global Automotive Selector Lever Price (USD/Unit) Forecast by Type



(2018-2025)

Table Global Automotive Selector Lever Sales (K Units) Forecast by Application (2018-2025)

Figure Global Automotive Selector Lever Sales Market Share Forecast by Application (2018-2025)

Table Research Programs/Design for This Report

Figure Bottom-up and Top-down Approaches for This Report

Figure Data Triangulation

Table Key Data Information from Secondary Sources

Table Key Data Information from Primary Sources



#### I would like to order

Product name: Global Automotive Selector Lever Sales Market Report 2018

Product link: https://marketpublishers.com/r/G55358AA5E2EN.html

Price: US\$ 4,000.00 (Single User License / Electronic Delivery)

If you want to order Corporate License or Hard Copy, please, contact our Customer

Service:

info@marketpublishers.com

# **Payment**

To pay by Credit Card (Visa, MasterCard, American Express, PayPal), please, click button on product page <a href="https://marketpublishers.com/r/G55358AA5E2EN.html">https://marketpublishers.com/r/G55358AA5E2EN.html</a>

To pay by Wire Transfer, please, fill in your contact details in the form below:

First name:	
Last name:	
Email:	
Company:	
Address:	
City:	
Zip code:	
Country:	
Tel:	
Fax:	
Your message:	
	**All fields are required
	Custumer signature

Please, note that by ordering from marketpublishers.com you are agreeing to our Terms & Conditions at <a href="https://marketpublishers.com/docs/terms.html">https://marketpublishers.com/docs/terms.html</a>

To place an order via fax simply print this form, fill in the information below and fax the completed form to +44 20 7900 3970