

Global ATV/UTV Tires Sales Market Report 2018

https://marketpublishers.com/r/GD26855FA7BEN.html

Date: June 2018

Pages: 126

Price: US\$ 4,000.00 (Single User License)

ID: GD26855FA7BEN

Abstracts

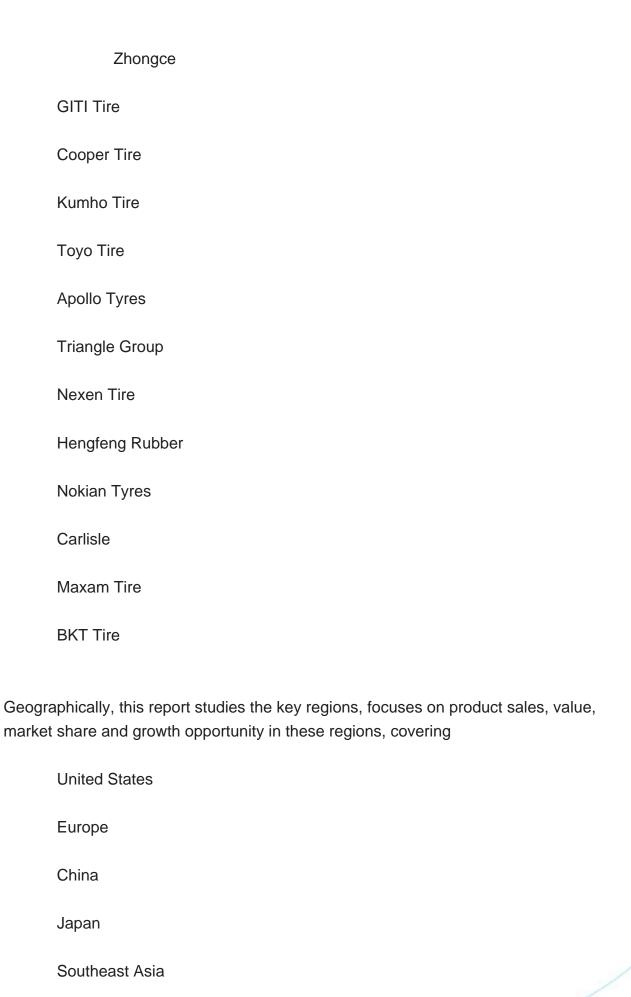
This report studies the global ATV/UTV Tires market status and forecast, categorizes the global ATV/UTV Tires market size (value & volume) by key players, type, application, and region. This report focuses on the top players in North America, Europe, China, Japan, Southeast Asia India and Other regions (Middle East & Africa, Central & South America).

The global ATV/UTV Tires market is valued at million US\$ in 2017 and will reach million US\$ by the end of 2025, growing at a CAGR of during 2018-2025.

The major players covered in this report

Bridgestone		
Michelin		
Goodyear		
Continental		
Pirelli		
Hankook		
Sumitomo		
Yokohama		
Maxxis		








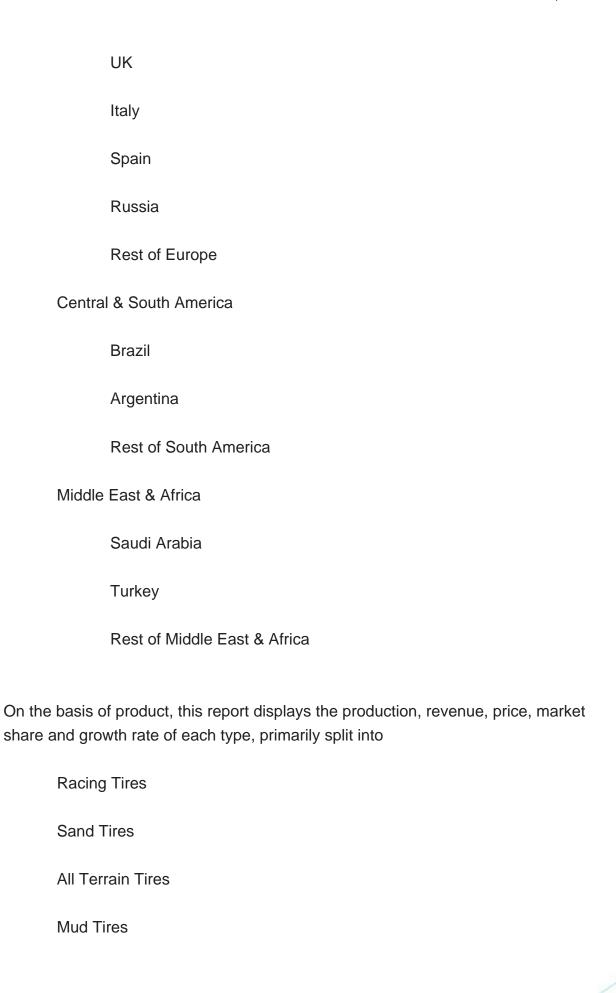
India

We can also provide the customized separate regional or country-level reports, for the following regions:



France







On the basis on the end users/applications, this report focuses on the status and outlook for major applications/end users, sales volume, market share and growth rate for each application, including

ATV

UTV

The study objectives of this report are:

To analyze and study the global ATV/UTV Tires sales, value, status (2013-2017) and forecast (2018-2025);

To analyze the top players in North America, Europe, China, Japan, Southeast Asia and India, to study the sales, value and market share of top players in these regions.

Focuses on the key ATV/UTV Tires players, to study the sales, value, market share and development plans in future.

Focuses on the global key manufacturers, to define, describe and analyze the market competition landscape, SWOT analysis.

To define, describe and forecast the market by type, application and region.

To analyze the global and key regions market potential and advantage, opportunity and challenge, restraints and risks.

To identify significant trends and factors driving or inhibiting the market growth.

To analyze the opportunities in the market for stakeholders by identifying the high growth segments.

To strategically analyze each submarket with respect to individual growth trend and their contribution to the market

To analyze competitive developments such as expansions, agreements, new product launches, and acquisitions in the market



To strategically profile the key players and comprehensively analyze their growth strategies.

In this study, the years considered to estimate the market size of ATV/UTV Tires are as follows:

History Year: 2013-2017

Base Year: 2017

Estimated Year: 2018

Forecast Year 2018 to 2025

For the data information by region, company, type and application, 2017 is considered as the base year. Whenever data information was unavailable for the base year, the prior year has been considered.

Key Stakeholders
ATV/UTV Tires Manufacturers
ATV/UTV Tires Distributors/Traders/Wholesalers
ATV/UTV Tires Subcomponent Manufacturers
Industry Association
Downstream Vendors

Available Customizations

With the given market data, QYResearch offers customizations according to the company's specific needs. The following customization options are available for the report:

Regional and country-level analysis of the ATV/UTV Tires market, by end-use.

Detailed analysis and profiles of additional market players.



Contents

Global ATV/UTV Tires Sales Market Report 2018

1 ATV/UTV TIRES MARKET OVERVIEW

- 1.1 Product Overview and Scope of ATV/UTV Tires
- 1.2 Classification of ATV/UTV Tires by Product Category
- 1.2.1 Global ATV/UTV Tires Market Size (Sales) Comparison by Type (2013-2025)
- 1.2.2 Global ATV/UTV Tires Market Size (Sales) Market Share by Type (Product Category) in 2017
 - 1.2.3 Racing Tires
 - 1.2.4 Sand Tires
 - 1.2.5 All Terrain Tires
 - 1.2.6 Mud Tires
- 1.3 Global ATV/UTV Tires Market by Application/End Users
- 1.3.1 Global ATV/UTV Tires Sales (Volume) and Market Share Comparison by Application (2013-2025)
 - 1.3.1 ATV
 - 1.3.2 UTV
- 1.4 Global ATV/UTV Tires Market by Region
 - 1.4.1 Global ATV/UTV Tires Market Size (Value) Comparison by Region (2013-2025)
 - 1.4.2 United States ATV/UTV Tires Status and Prospect (2013-2025)
 - 1.4.3 Europe ATV/UTV Tires Status and Prospect (2013-2025)
 - 1.4.4 China ATV/UTV Tires Status and Prospect (2013-2025)
 - 1.4.5 Japan ATV/UTV Tires Status and Prospect (2013-2025)
 - 1.4.6 Southeast Asia ATV/UTV Tires Status and Prospect (2013-2025)
 - 1.4.7 India ATV/UTV Tires Status and Prospect (2013-2025)
- 1.5 Global Market Size (Value and Volume) of ATV/UTV Tires (2013-2025)
 - 1.5.1 Global ATV/UTV Tires Sales and Growth Rate (2013-2025)
 - 1.5.2 Global ATV/UTV Tires Revenue and Growth Rate (2013-2025)

2 GLOBAL ATV/UTV TIRES COMPETITION BY PLAYERS/SUPPLIERS, TYPE AND APPLICATION

- 2.1 Global ATV/UTV Tires Market Competition by Players/Suppliers
- 2.1.1 Global ATV/UTV Tires Sales and Market Share of Key Players/Suppliers (2013-2018)
 - 2.1.2 Global ATV/UTV Tires Revenue and Share by Players/Suppliers (2013-2018)



- 2.2 Global ATV/UTV Tires (Volume and Value) by Type
 - 2.2.1 Global ATV/UTV Tires Sales and Market Share by Type (2013-2018)
 - 2.2.2 Global ATV/UTV Tires Revenue and Market Share by Type (2013-2018)
- 2.3 Global ATV/UTV Tires (Volume and Value) by Region
- 2.3.1 Global ATV/UTV Tires Sales and Market Share by Region (2013-2018)
- 2.3.2 Global ATV/UTV Tires Revenue and Market Share by Region (2013-2018)
- 2.4 Global ATV/UTV Tires (Volume) by Application

3 UNITED STATES ATV/UTV TIRES (VOLUME, VALUE AND SALES PRICE)

- 3.1 United States ATV/UTV Tires Sales and Value (2013-2018)
 - 3.1.1 United States ATV/UTV Tires Sales and Growth Rate (2013-2018)
 - 3.1.2 United States ATV/UTV Tires Revenue and Growth Rate (2013-2018)
 - 3.1.3 United States ATV/UTV Tires Sales Price Trend (2013-2018)
- 3.2 United States ATV/UTV Tires Sales Volume and Market Share by Players (2013-2018)
- 3.3 United States ATV/UTV Tires Sales Volume and Market Share by Type (2013-2018)
- 3.4 United States ATV/UTV Tires Sales Volume and Market Share by Application (2013-2018)

4 EUROPE ATV/UTV TIRES (VOLUME, VALUE AND SALES PRICE)

- 4.1 Europe ATV/UTV Tires Sales and Value (2013-2018)
- 4.1.1 Europe ATV/UTV Tires Sales and Growth Rate (2013-2018)
- 4.1.2 Europe ATV/UTV Tires Revenue and Growth Rate (2013-2018)
- 4.1.3 Europe ATV/UTV Tires Sales Price Trend (2013-2018)
- 4.2 Europe ATV/UTV Tires Sales Volume and Market Share by Players (2013-2018)
- 4.3 Europe ATV/UTV Tires Sales Volume and Market Share by Type (2013-2018)
- 4.4 Europe ATV/UTV Tires Sales Volume and Market Share by Application (2013-2018)

5 CHINA ATV/UTV TIRES (VOLUME, VALUE AND SALES PRICE)

- 5.1 China ATV/UTV Tires Sales and Value (2013-2018)
 - 5.1.1 China ATV/UTV Tires Sales and Growth Rate (2013-2018)
 - 5.1.2 China ATV/UTV Tires Revenue and Growth Rate (2013-2018)
 - 5.1.3 China ATV/UTV Tires Sales Price Trend (2013-2018)
- 5.2 China ATV/UTV Tires Sales Volume and Market Share by Players (2013-2018)
- 5.3 China ATV/UTV Tires Sales Volume and Market Share by Type (2013-2018)
- 5.4 China ATV/UTV Tires Sales Volume and Market Share by Application (2013-2018)



6 JAPAN ATV/UTV TIRES (VOLUME, VALUE AND SALES PRICE)

- 6.1 Japan ATV/UTV Tires Sales and Value (2013-2018)
 - 6.1.1 Japan ATV/UTV Tires Sales and Growth Rate (2013-2018)
 - 6.1.2 Japan ATV/UTV Tires Revenue and Growth Rate (2013-2018)
 - 6.1.3 Japan ATV/UTV Tires Sales Price Trend (2013-2018)
- 6.2 Japan ATV/UTV Tires Sales Volume and Market Share by Players (2013-2018)
- 6.3 Japan ATV/UTV Tires Sales Volume and Market Share by Type (2013-2018)
- 6.4 Japan ATV/UTV Tires Sales Volume and Market Share by Application (2013-2018)

7 SOUTHEAST ASIA ATV/UTV TIRES (VOLUME, VALUE AND SALES PRICE)

- 7.1 Southeast Asia ATV/UTV Tires Sales and Value (2013-2018)
 - 7.1.1 Southeast Asia ATV/UTV Tires Sales and Growth Rate (2013-2018)
 - 7.1.2 Southeast Asia ATV/UTV Tires Revenue and Growth Rate (2013-2018)
 - 7.1.3 Southeast Asia ATV/UTV Tires Sales Price Trend (2013-2018)
- 7.2 Southeast Asia ATV/UTV Tires Sales Volume and Market Share by Players (2013-2018)
- 7.3 Southeast Asia ATV/UTV Tires Sales Volume and Market Share by Type (2013-2018)
- 7.4 Southeast Asia ATV/UTV Tires Sales Volume and Market Share by Application (2013-2018)

8 INDIA ATV/UTV TIRES (VOLUME, VALUE AND SALES PRICE)

- 8.1 India ATV/UTV Tires Sales and Value (2013-2018)
 - 8.1.1 India ATV/UTV Tires Sales and Growth Rate (2013-2018)
 - 8.1.2 India ATV/UTV Tires Revenue and Growth Rate (2013-2018)
 - 8.1.3 India ATV/UTV Tires Sales Price Trend (2013-2018)
- 8.2 India ATV/UTV Tires Sales Volume and Market Share by Players (2013-2018)
- 8.3 India ATV/UTV Tires Sales Volume and Market Share by Type (2013-2018)
- 8.4 India ATV/UTV Tires Sales Volume and Market Share by Application (2013-2018)

9 GLOBAL ATV/UTV TIRES PLAYERS/SUPPLIERS PROFILES AND SALES DATA

- 9.1 Bridgestone
 - 9.1.1 Company Basic Information, Manufacturing Base and Competitors
 - 9.1.2 ATV/UTV Tires Product Category, Application and Specification



- 9.1.2.1 Product A
- 9.1.2.2 Product B
- 9.1.3 Bridgestone ATV/UTV Tires Sales, Revenue, Price and Gross Margin (2013-2018)
 - 9.1.4 Main Business/Business Overview
- 9.2 Michelin
- 9.2.1 Company Basic Information, Manufacturing Base and Competitors
- 9.2.2 ATV/UTV Tires Product Category, Application and Specification
 - 9.2.2.1 Product A
 - 9.2.2.2 Product B
- 9.2.3 Michelin ATV/UTV Tires Sales, Revenue, Price and Gross Margin (2013-2018)
- 9.2.4 Main Business/Business Overview
- 9.3 Goodyear
 - 9.3.1 Company Basic Information, Manufacturing Base and Competitors
 - 9.3.2 ATV/UTV Tires Product Category, Application and Specification
 - 9.3.2.1 Product A
 - 9.3.2.2 Product B
 - 9.3.3 Goodyear ATV/UTV Tires Sales, Revenue, Price and Gross Margin (2013-2018)
 - 9.3.4 Main Business/Business Overview
- 9.4 Continental
 - 9.4.1 Company Basic Information, Manufacturing Base and Competitors
 - 9.4.2 ATV/UTV Tires Product Category, Application and Specification
 - 9.4.2.1 Product A
 - 9.4.2.2 Product B
- 9.4.3 Continental ATV/UTV Tires Sales, Revenue, Price and Gross Margin (2013-2018)
 - 9.4.4 Main Business/Business Overview
- 9.5 Pirelli
 - 9.5.1 Company Basic Information, Manufacturing Base and Competitors
 - 9.5.2 ATV/UTV Tires Product Category, Application and Specification
 - 9.5.2.1 Product A
 - 9.5.2.2 Product B
 - 9.5.3 Pirelli ATV/UTV Tires Sales, Revenue, Price and Gross Margin (2013-2018)
 - 9.5.4 Main Business/Business Overview
- 9.6 Hankook
 - 9.6.1 Company Basic Information, Manufacturing Base and Competitors
 - 9.6.2 ATV/UTV Tires Product Category, Application and Specification
 - 9.6.2.1 Product A
 - 9.6.2.2 Product B



- 9.6.3 Hankook ATV/UTV Tires Sales, Revenue, Price and Gross Margin (2013-2018)
- 9.6.4 Main Business/Business Overview
- 9.7 Sumitomo
 - 9.7.1 Company Basic Information, Manufacturing Base and Competitors
 - 9.7.2 ATV/UTV Tires Product Category, Application and Specification
 - 9.7.2.1 Product A
 - 9.7.2.2 Product B
 - 9.7.3 Sumitomo ATV/UTV Tires Sales, Revenue, Price and Gross Margin (2013-2018)
 - 9.7.4 Main Business/Business Overview
- 9.8 Yokohama
 - 9.8.1 Company Basic Information, Manufacturing Base and Competitors
 - 9.8.2 ATV/UTV Tires Product Category, Application and Specification
 - 9.8.2.1 Product A
 - 9.8.2.2 Product B
 - 9.8.3 Yokohama ATV/UTV Tires Sales, Revenue, Price and Gross Margin (2013-2018)
 - 9.8.4 Main Business/Business Overview
- 9.9 Maxxis
 - 9.9.1 Company Basic Information, Manufacturing Base and Competitors
 - 9.9.2 ATV/UTV Tires Product Category, Application and Specification
 - 9.9.2.1 Product A
 - 9.9.2.2 Product B
 - 9.9.3 Maxxis ATV/UTV Tires Sales, Revenue, Price and Gross Margin (2013-2018)
 - 9.9.4 Main Business/Business Overview
- 9.10 Zhongce
 - 9.10.1 Company Basic Information, Manufacturing Base and Competitors
 - 9.10.2 ATV/UTV Tires Product Category, Application and Specification
 - 9.10.2.1 Product A
 - 9.10.2.2 Product B
 - 9.10.3 Zhongce ATV/UTV Tires Sales, Revenue, Price and Gross Margin (2013-2018)
 - 9.10.4 Main Business/Business Overview
- 9.11 GITI Tire
- 9.12 Cooper Tire
- 9.13 Kumho Tire
- 9.14 Toyo Tire
- 9.15 Apollo Tyres
- 9.16 Triangle Group
- 9.17 Nexen Tire
- 9.18 Hengfeng Rubber
- 9.19 Nokian Tyres



- 9.20 Carlisle
- 9.21 Maxam Tire
- 9.22 BKT Tire

10 ATV/UTV TIRES MAUFACTURING COST ANALYSIS

- 10.1 ATV/UTV Tires Key Raw Materials Analysis
 - 10.1.1 Key Raw Materials
 - 10.1.2 Price Trend of Key Raw Materials
 - 10.1.3 Key Suppliers of Raw Materials
 - 10.1.4 Market Concentration Rate of Raw Materials
- 10.2 Proportion of Manufacturing Cost Structure
 - 10.2.1 Raw Materials
 - 10.2.2 Labor Cost
 - 10.2.3 Manufacturing Process Analysis of ATV/UTV Tires
- 10.3 Manufacturing Process Analysis of ATV/UTV Tires

11 INDUSTRIAL CHAIN, SOURCING STRATEGY AND DOWNSTREAM BUYERS

- 11.1 ATV/UTV Tires Industrial Chain Analysis
- 11.2 Upstream Raw Materials Sourcing
- 11.3 Raw Materials Sources of ATV/UTV Tires Major Manufacturers in 2017
- 11.4 Downstream Buyers

12 MARKETING STRATEGY ANALYSIS, DISTRIBUTORS/TRADERS

- 12.1 Marketing Channel
 - 12.1.1 Direct Marketing
 - 12.1.2 Indirect Marketing
 - 12.1.3 Marketing Channel Development Trend
- 12.2 Market Positioning
 - 12.2.1 Pricing Strategy
 - 12.2.2 Brand Strategy
 - 12.2.3 Target Client
- 12.3 Distributors/Traders List

13 MARKET EFFECT FACTORS ANALYSIS

13.1 Technology Progress/Risk



- 13.1.1 Substitutes Threat
- 13.1.2 Technology Progress in Related Industry
- 13.2 Consumer Needs/Customer Preference Change
- 13.3 Economic/Political Environmental Change

14 GLOBAL ATV/UTV TIRES MARKET FORECAST (2018-2025)

- 14.1 Global ATV/UTV Tires Sales Volume, Revenue and Price Forecast (2018-2025)
 - 14.1.1 Global ATV/UTV Tires Sales Volume and Growth Rate Forecast (2018-2025)
 - 14.1.2 Global ATV/UTV Tires Revenue and Growth Rate Forecast (2018-2025)
 - 14.1.3 Global ATV/UTV Tires Price and Trend Forecast (2018-2025)
- 14.2 Global ATV/UTV Tires Sales Volume, Revenue and Growth Rate Forecast by Region (2018-2025)
- 14.2.1 Global ATV/UTV Tires Sales Volume and Growth Rate Forecast by Regions (2018-2025)
- 14.2.2 Global ATV/UTV Tires Revenue and Growth Rate Forecast by Regions (2018-2025)
- 14.2.3 United States ATV/UTV Tires Sales Volume, Revenue and Growth Rate Forecast (2018-2025)
- 14.2.4 Europe ATV/UTV Tires Sales Volume, Revenue and Growth Rate Forecast (2018-2025)
- 14.2.5 China ATV/UTV Tires Sales Volume, Revenue and Growth Rate Forecast (2018-2025)
- 14.2.6 Japan ATV/UTV Tires Sales Volume, Revenue and Growth Rate Forecast (2018-2025)
- 14.2.7 Southeast Asia ATV/UTV Tires Sales Volume, Revenue and Growth Rate Forecast (2018-2025)
- 14.2.8 India ATV/UTV Tires Sales Volume, Revenue and Growth Rate Forecast (2018-2025)
- 14.3 Global ATV/UTV Tires Sales Volume, Revenue and Price Forecast by Type (2018-2025)
 - 14.3.1 Global ATV/UTV Tires Sales Forecast by Type (2018-2025)
 - 14.3.2 Global ATV/UTV Tires Revenue Forecast by Type (2018-2025)
 - 14.3.3 Global ATV/UTV Tires Price Forecast by Type (2018-2025)
- 14.4 Global ATV/UTV Tires Sales Volume Forecast by Application (2018-2025)

15 RESEARCH FINDINGS AND CONCLUSION

16 APPENDIX



- 16.1 Methodology/Research Approach
 - 16.1.1 Research Programs/Design
 - 16.1.2 Market Size Estimation
 - 16.1.3 Market Breakdown and Data Triangulation
- 16.2 Data Source
 - 16.2.1 Secondary Sources
 - 16.2.2 Primary Sources
- 16.3 Disclaimer

The report requires updating with new data and is sent in 2-3 business days after order is placed.



List Of Tables

LIST OF TABLES AND FIGURES

Figure Product Picture of ATV/UTV Tires

Figure Global ATV/UTV Tires Sales Volume Comparison (K Units) by Type (2013-2025)

Figure Global ATV/UTV Tires Sales Volume Market Share by Type (Product Category)

in 2017

Figure Racing Tires Product Picture

Figure Sand Tires Product Picture

Figure All Terrain Tires Product Picture

Figure Mud Tires Product Picture

Figure Global ATV/UTV Tires Sales Comparison (K Units) by Application (2013-2025)

Figure Global Sales Market Share of ATV/UTV Tires by Application in 2017

Figure ATV Examples

Table Key Downstream Customer in ATV

Figure UTV Examples

Table Key Downstream Customer in UTV

Figure Global ATV/UTV Tires Market Size (Million USD) by Regions (2013-2025)

Figure United States ATV/UTV Tires Revenue (Million USD) and Growth Rate (2013-2025)

Figure Europe ATV/UTV Tires Revenue (Million USD) and Growth Rate (2013-2025)

Figure China ATV/UTV Tires Revenue (Million USD) and Growth Rate (2013-2025)

Figure Japan ATV/UTV Tires Revenue (Million USD) and Growth Rate (2013-2025)

Figure Southeast Asia ATV/UTV Tires Revenue (Million USD) and Growth Rate (2013-2025)

Figure India ATV/UTV Tires Revenue (Million USD) and Growth Rate (2013-2025)

Figure Global ATV/UTV Tires Sales Volume (K Units) and Growth Rate (2013-2025)

Figure Global ATV/UTV Tires Revenue (Million USD) and Growth Rate (2013-2025)

Figure Global Market Major Players ATV/UTV Tires Sales Volume (K Units) (2013-2018)

Table Global ATV/UTV Tires Sales (K Units) of Key Players/Suppliers (2013-2018)

Table Global ATV/UTV Tires Sales Share by Players/Suppliers (2013-2018)

Figure 2017 ATV/UTV Tires Sales Share by Players/Suppliers

Figure 2017 ATV/UTV Tires Sales Share by Players/Suppliers

Figure Global ATV/UTV Tires Revenue (Million USD) by Players/Suppliers (2013-2018)

Table Global ATV/UTV Tires Revenue (Million USD) by Players/Suppliers (2013-2018)

Table Global ATV/UTV Tires Revenue Share by Players/Suppliers (2013-2018)

Table 2017 Global ATV/UTV Tires Revenue Share by Players



Table 2017 Global ATV/UTV Tires Revenue Share by Players

Table Global ATV/UTV Tires Sales (K Units) and Market Share by Type (2013-2018)

Table Global ATV/UTV Tires Sales Share (K Units) by Type (2013-2018)

Figure Sales Market Share of ATV/UTV Tires by Type (2013-2018)

Figure Global ATV/UTV Tires Sales Growth Rate by Type (2013-2018)

Table Global ATV/UTV Tires Revenue (Million USD) and Market Share by Type (2013-2018)

Table Global ATV/UTV Tires Revenue Share by Type (2013-2018)

Figure Revenue Market Share of ATV/UTV Tires by Type (2013-2018)

Figure Global ATV/UTV Tires Revenue Growth Rate by Type (2013-2018)

Table Global ATV/UTV Tires Sales Volume (K Units) and Market Share by Region (2013-2018)

Table Global ATV/UTV Tires Sales Share by Region (2013-2018)

Figure Sales Market Share of ATV/UTV Tires by Region (2013-2018)

Figure Global ATV/UTV Tires Sales Growth Rate by Region in 2017

Table Global ATV/UTV Tires Revenue (Million USD) and Market Share by Region (2013-2018)

Table Global ATV/UTV Tires Revenue Share (%) by Region (2013-2018)

Figure Revenue Market Share of ATV/UTV Tires by Region (2013-2018)

Figure Global ATV/UTV Tires Revenue Growth Rate by Region in 2017

Table Global ATV/UTV Tires Revenue (Million USD) and Market Share by Region (2013-2018)

Table Global ATV/UTV Tires Revenue Share (%) by Region (2013-2018)

Figure Revenue Market Share of ATV/UTV Tires by Region (2013-2018)

Figure Global ATV/UTV Tires Revenue Market Share by Region in 2017

Table Global ATV/UTV Tires Sales Volume (K Units) and Market Share by Application (2013-2018)

Table Global ATV/UTV Tires Sales Share (%) by Application (2013-2018)

Figure Sales Market Share of ATV/UTV Tires by Application (2013-2018)

Figure Global ATV/UTV Tires Sales Market Share by Application (2013-2018)

Figure United States ATV/UTV Tires Sales (K Units) and Growth Rate (2013-2018)

Figure United States ATV/UTV Tires Revenue (Million USD) and Growth Rate (2013-2018)

Figure United States ATV/UTV Tires Sales Price (USD/Unit) Trend (2013-2018)

Table United States ATV/UTV Tires Sales Volume (K Units) by Players (2013-2018)

Table United States ATV/UTV Tires Sales Volume Market Share by Players (2013-2018)

Figure United States ATV/UTV Tires Sales Volume Market Share by Players in 2017 Table United States ATV/UTV Tires Sales Volume (K Units) by Type (2013-2018)



Table United States ATV/UTV Tires Sales Volume Market Share by Type (2013-2018) Figure United States ATV/UTV Tires Sales Volume Market Share by Type in 2017 Table United States ATV/UTV Tires Sales Volume (K Units) by Application (2013-2018) Table United States ATV/UTV Tires Sales Volume Market Share by Application (2013-2018)

Figure United States ATV/UTV Tires Sales Volume Market Share by Application in 2017 Figure Europe ATV/UTV Tires Sales (K Units) and Growth Rate (2013-2018) Figure Europe ATV/UTV Tires Revenue (Million USD) and Growth Rate (2013-2018) Figure Europe ATV/UTV Tires Sales Price (USD/Unit) Trend (2013-2018) Table Europe ATV/UTV Tires Sales Volume (K Units) by Players (2013-2018) Table Europe ATV/UTV Tires Sales Volume Market Share by Players (2013-2018) Figure Europe ATV/UTV Tires Sales Volume Market Share by Players in 2017 Table Europe ATV/UTV Tires Sales Volume (K Units) by Type (2013-2018) Table Europe ATV/UTV Tires Sales Volume Market Share by Type (2013-2018) Figure Europe ATV/UTV Tires Sales Volume Market Share by Type in 2017 Table Europe ATV/UTV Tires Sales Volume (K Units) by Application (2013-2018) Table Europe ATV/UTV Tires Sales Volume Market Share by Application (2013-2018) Figure Europe ATV/UTV Tires Sales Volume Market Share by Application in 2017 Figure China ATV/UTV Tires Sales (K Units) and Growth Rate (2013-2018) Figure China ATV/UTV Tires Revenue (Million USD) and Growth Rate (2013-2018) Figure China ATV/UTV Tires Sales Price (USD/Unit) Trend (2013-2018) Table China ATV/UTV Tires Sales Volume (K Units) by Players (2013-2018) Table China ATV/UTV Tires Sales Volume Market Share by Players (2013-2018) Figure China ATV/UTV Tires Sales Volume Market Share by Players in 2017 Table China ATV/UTV Tires Sales Volume (K Units) by Type (2013-2018) Table China ATV/UTV Tires Sales Volume Market Share by Type (2013-2018) Figure China ATV/UTV Tires Sales Volume Market Share by Type in 2017 Table China ATV/UTV Tires Sales Volume (K Units) by Application (2013-2018) Table China ATV/UTV Tires Sales Volume Market Share by Application (2013-2018) Figure China ATV/UTV Tires Sales Volume Market Share by Application in 2017 Figure Japan ATV/UTV Tires Sales (K Units) and Growth Rate (2013-2018) Figure Japan ATV/UTV Tires Revenue (Million USD) and Growth Rate (2013-2018) Figure Japan ATV/UTV Tires Sales Price (USD/Unit) Trend (2013-2018) Table Japan ATV/UTV Tires Sales Volume (K Units) by Players (2013-2018) Table Japan ATV/UTV Tires Sales Volume Market Share by Players (2013-2018) Figure Japan ATV/UTV Tires Sales Volume Market Share by Players in 2017 Table Japan ATV/UTV Tires Sales Volume (K Units) by Type (2013-2018) Table Japan ATV/UTV Tires Sales Volume Market Share by Type (2013-2018) Figure Japan ATV/UTV Tires Sales Volume Market Share by Type in 2017



Table Japan ATV/UTV Tires Sales Volume (K Units) by Application (2013-2018) Table Japan ATV/UTV Tires Sales Volume Market Share by Application (2013-2018) Figure Japan ATV/UTV Tires Sales Volume Market Share by Application in 2017 Figure Southeast Asia ATV/UTV Tires Sales (K Units) and Growth Rate (2013-2018) Figure Southeast Asia ATV/UTV Tires Revenue (Million USD) and Growth Rate (2013-2018)

Figure Southeast Asia ATV/UTV Tires Sales Price (USD/Unit) Trend (2013-2018) Table Southeast Asia ATV/UTV Tires Sales Volume (K Units) by Players (2013-2018) Table Southeast Asia ATV/UTV Tires Sales Volume Market Share by Players (2013-2018)

Figure Southeast Asia ATV/UTV Tires Sales Volume Market Share by Players in 2017 Table Southeast Asia ATV/UTV Tires Sales Volume (K Units) by Type (2013-2018) Table Southeast Asia ATV/UTV Tires Sales Volume Market Share by Type (2013-2018) Figure Southeast Asia ATV/UTV Tires Sales Volume Market Share by Type in 2017 Table Southeast Asia ATV/UTV Tires Sales Volume (K Units) by Application (2013-2018)

Table Southeast Asia ATV/UTV Tires Sales Volume Market Share by Application (2013-2018)

Figure Southeast Asia ATV/UTV Tires Sales Volume Market Share by Application in 2017

Figure India ATV/UTV Tires Sales (K Units) and Growth Rate (2013-2018)

Figure India ATV/UTV Tires Revenue (Million USD) and Growth Rate (2013-2018)

Figure India ATV/UTV Tires Sales Price (USD/Unit) Trend (2013-2018)

Table India ATV/UTV Tires Sales Volume (K Units) by Players (2013-2018)

Table India ATV/UTV Tires Sales Volume Market Share by Players (2013-2018)

Figure India ATV/UTV Tires Sales Volume Market Share by Players in 2017

Table India ATV/UTV Tires Sales Volume (K Units) by Type (2013-2018)

Table India ATV/UTV Tires Sales Volume Market Share by Type (2013-2018)

Figure India ATV/UTV Tires Sales Volume Market Share by Type in 2017

Table India ATV/UTV Tires Sales Volume (K Units) by Application (2013-2018)

Table India ATV/UTV Tires Sales Volume Market Share by Application (2013-2018)

Figure India ATV/UTV Tires Sales Volume Market Share by Application in 2017

Table Bridgestone Basic Information List

Table Bridgestone ATV/UTV Tires Sales (K Units), Revenue (Million USD), Price (USD/Unit) and Gross Margin (2013-2018)

Figure Bridgestone ATV/UTV Tires Sales Growth Rate (2013-2018)

Figure Bridgestone ATV/UTV Tires Sales Global Market Share (2013-2018)

Figure Bridgestone ATV/UTV Tires Revenue Global Market Share (2013-2018)

Table Michelin Basic Information List



Table Michelin ATV/UTV Tires Sales (K Units), Revenue (Million USD), Price (USD/Unit) and Gross Margin (2013-2018)

Figure Michelin ATV/UTV Tires Sales Growth Rate (2013-2018)

Figure Michelin ATV/UTV Tires Sales Global Market Share (2013-2018)

Figure Michelin ATV/UTV Tires Revenue Global Market Share (2013-2018)

Table Goodyear Basic Information List

Table Goodyear ATV/UTV Tires Sales (K Units), Revenue (Million USD), Price (USD/Unit) and Gross Margin (2013-2018)

Figure Goodyear ATV/UTV Tires Sales Growth Rate (2013-2018)

Figure Goodyear ATV/UTV Tires Sales Global Market Share (2013-2018)

Figure Goodyear ATV/UTV Tires Revenue Global Market Share (2013-2018)

Table Continental Basic Information List

Table Continental ATV/UTV Tires Sales (K Units), Revenue (Million USD), Price (USD/Unit) and Gross Margin (2013-2018)

Figure Continental ATV/UTV Tires Sales Growth Rate (2013-2018)

Figure Continental ATV/UTV Tires Sales Global Market Share (2013-2018)

Figure Continental ATV/UTV Tires Revenue Global Market Share (2013-2018)

Table Pirelli Basic Information List

Table Pirelli ATV/UTV Tires Sales (K Units), Revenue (Million USD), Price (USD/Unit) and Gross Margin (2013-2018)

Figure Pirelli ATV/UTV Tires Sales Growth Rate (2013-2018)

Figure Pirelli ATV/UTV Tires Sales Global Market Share (2013-2018)

Figure Pirelli ATV/UTV Tires Revenue Global Market Share (2013-2018)

Table Hankook Basic Information List

Table Hankook ATV/UTV Tires Sales (K Units), Revenue (Million USD), Price (USD/Unit) and Gross Margin (2013-2018)

Figure Hankook ATV/UTV Tires Sales Growth Rate (2013-2018)

Figure Hankook ATV/UTV Tires Sales Global Market Share (2013-2018)

Figure Hankook ATV/UTV Tires Revenue Global Market Share (2013-2018)

Table Sumitomo Basic Information List

Table Sumitomo ATV/UTV Tires Sales (K Units), Revenue (Million USD), Price (USD/Unit) and Gross Margin (2013-2018)

Figure Sumitomo ATV/UTV Tires Sales Growth Rate (2013-2018)

Figure Sumitomo ATV/UTV Tires Sales Global Market Share (2013-2018)

Figure Sumitomo ATV/UTV Tires Revenue Global Market Share (2013-2018)

Table Yokohama Basic Information List

Table Yokohama ATV/UTV Tires Sales (K Units), Revenue (Million USD), Price (USD/Unit) and Gross Margin (2013-2018)

Figure Yokohama ATV/UTV Tires Sales Growth Rate (2013-2018)



Figure Yokohama ATV/UTV Tires Sales Global Market Share (2013-2018

Figure Yokohama ATV/UTV Tires Revenue Global Market Share (2013-2018)

Table Maxxis Basic Information List

Table Maxxis ATV/UTV Tires Sales (K Units), Revenue (Million USD), Price (USD/Unit) and Gross Margin (2013-2018)

Figure Maxxis ATV/UTV Tires Sales Growth Rate (2013-2018)

Figure Maxxis ATV/UTV Tires Sales Global Market Share (2013-2018)

Figure Maxxis ATV/UTV Tires Revenue Global Market Share (2013-2018)

Table Zhongce Basic Information List

Table Zhongce ATV/UTV Tires Sales (K Units), Revenue (Million USD), Price (USD/Unit) and Gross Margin (2013-2018)

Figure Zhongce ATV/UTV Tires Sales Growth Rate (2013-2018)

Figure Zhongce ATV/UTV Tires Sales Global Market Share (2013-2018)

Figure Zhongce ATV/UTV Tires Revenue Global Market Share (2013-2018)

Table GITI Tire Basic Information List

Table Cooper Tire Basic Information List

Table Kumho Tire Basic Information List

Table Toyo Tire Basic Information List

Table Apollo Tyres Basic Information List

Table Triangle Group Basic Information List

Table Nexen Tire Basic Information List

Table Hengfeng Rubber Basic Information List

Table Nokian Tyres Basic Information List

Table Carlisle Basic Information List

Table Maxam Tire Basic Information List

Table BKT Tire Basic Information List

Table Production Base and Market Concentration Rate of Raw Material

Figure Price Trend of Key Raw Materials

Table Key Suppliers of Raw Materials

Figure Manufacturing Cost Structure of ATV/UTV Tires

Figure Manufacturing Process Analysis of ATV/UTV Tires

Figure ATV/UTV Tires Industrial Chain Analysis

Table Raw Materials Sources of ATV/UTV Tires Major Players in 2017

Table Major Buyers of ATV/UTV Tires

Table Distributors/Traders List

Figure Global ATV/UTV Tires Sales Volume (K Units) and Growth Rate Forecast (2018-2025)

Figure Global ATV/UTV Tires Revenue (Million USD) and Growth Rate Forecast (2018-2025)



Figure Global ATV/UTV Tires Price (USD/Unit) and Trend Forecast (2018-2025)
Table Global ATV/UTV Tires Sales Volume (K Units) Forecast by Regions (2018-2025)
Figure Global ATV/UTV Tires Sales Volume Market Share Forecast by Regions (2018-2025)

Figure Global ATV/UTV Tires Sales Volume Market Share Forecast by Regions in 2025 Table Global ATV/UTV Tires Revenue (Million USD) Forecast by Regions (2018-2025) Figure Global ATV/UTV Tires Revenue Market Share Forecast by Regions (2018-2025) Figure Global ATV/UTV Tires Revenue Market Share Forecast by Regions in 2025 Figure United States ATV/UTV Tires Sales Volume (K Units) and Growth Rate Forecast (2018-2025)

Figure United States ATV/UTV Tires Revenue (Million USD) and Growth Rate Forecast (2018-2025)

Figure Europe ATV/UTV Tires Sales Volume (K Units) and Growth Rate Forecast (2018-2025)

Figure Europe ATV/UTV Tires Revenue and Growth Rate Forecast (2018-2025) Figure China ATV/UTV Tires Sales Volume (K Units) and Growth Rate Forecast (2018-2025)

Figure China ATV/UTV Tires Revenue (Million USD) and Growth Rate Forecast (2018-2025)

Figure Japan ATV/UTV Tires Sales Volume (K Units) and Growth Rate Forecast (2018-2025)

Figure Japan ATV/UTV Tires Revenue (Million USD) and Growth Rate Forecast (2018-2025)

Figure Southeast Asia ATV/UTV Tires Sales Volume (K Units) and Growth Rate Forecast (2018-2025)

Figure Southeast Asia ATV/UTV Tires Revenue (Million USD) and Growth Rate Forecast (2018-2025)

Figure India ATV/UTV Tires Sales Volume (K Units) and Growth Rate Forecast (2018-2025)

Figure India ATV/UTV Tires Revenue (Million USD) and Growth Rate Forecast (2018-2025)

Table Global ATV/UTV Tires Sales (K Units) Forecast by Type (2018-2025) Figure Global ATV/UTV Tires Sales Volume Market Share Forecast by Type (2018-2025)

Table Global ATV/UTV Tires Revenue (Million USD) Forecast by Type (2018-2025) Figure Global ATV/UTV Tires Revenue Market Share Forecast by Type (2018-2025) Table Global ATV/UTV Tires Price (USD/Unit) Forecast by Type (2018-2025) Table Global ATV/UTV Tires Sales (K Units) Forecast by Application (2018-2025) Figure Global ATV/UTV Tires Sales Market Share Forecast by Application (2018-2025)



Table Research Programs/Design for This Report
Figure Bottom-up and Top-down Approaches for This Report
Figure Data Triangulation
Table Key Data Information from Secondary Sources
Table Key Data Information from Primary Sources



I would like to order

Product name: Global ATV/UTV Tires Sales Market Report 2018

Product link: https://marketpublishers.com/r/GD26855FA7BEN.html

Price: US\$ 4,000.00 (Single User License / Electronic Delivery)

If you want to order Corporate License or Hard Copy, please, contact our Customer

Service:

info@marketpublishers.com

Payment

First name:

To pay by Credit Card (Visa, MasterCard, American Express, PayPal), please, click button on product page https://marketpublishers.com/r/GD26855FA7BEN.html

To pay by Wire Transfer, please, fill in your contact details in the form below:

Last name:	
Email:	
Company:	
Address:	
City:	
Zip code:	
Country:	
Tel:	
Fax:	
Your message:	
	**All fields are required
Custumer signature	

Please, note that by ordering from marketpublishers.com you are agreeing to our Terms & Conditions at https://marketpublishers.com/docs/terms.html

To place an order via fax simply print this form, fill in the information below and fax the completed form to +44 20 7900 3970