

# Global All Vaccine Market Professional Survey Report 2018

https://marketpublishers.com/r/GCC28639D2CEN.html

Date: June 2018

Pages: 112

Price: US\$ 3,500.00 (Single User License)

ID: GCC28639D2CEN

# **Abstracts**

This report studies the global All Vaccine market status and forecast, categorizes the global All Vaccine market size (value & volume) by manufacturers, type, application, and region. This report focuses on the top manufacturers in North America, Europe, Japan, China, India, Southeast Asia and other regions (Central & South America, and Middle East & Africa).

A vaccine is a biological preparation that provides active acquired immunity to a particular disease. A vaccine typically contains an agent that resembles a disease-causing microorganism and is often made from weakened or killed forms of the microbe, its toxins or one of its surface proteins. The agent stimulates the body's immune system to recognize the agent as a threat, destroy it, and keep a record of it so that the immune system can more easily recognize and destroy any of these microorganisms that it later encounters. Vaccines can be prophylactic (example: to prevent or ameliorate the effects of a future infection by any natural or 'wild' pathogen), or therapeutic (e.g., vaccines against cancer are being investigated).

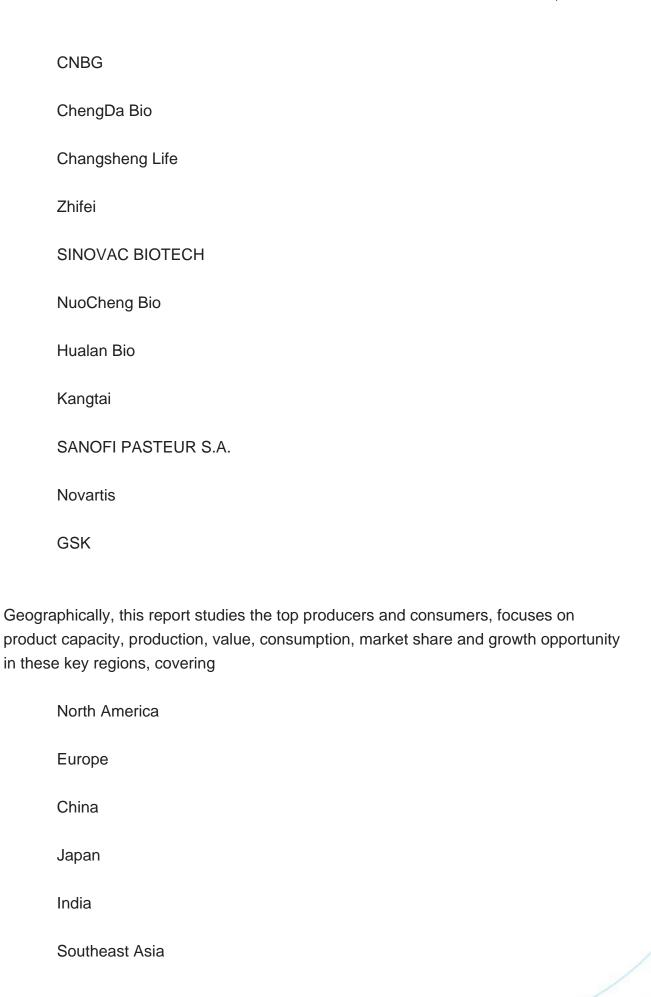
The average price of China All Vaccine is in the increasing trend, from 2.93 USD/Dose in 2012 to 4.27 USD/Dose in 2016. With the situation of global economy, prices will be in increasing trend in the following five years.

The classification of China All Vaccine includes Polio, Pertussis, Diphtheria, Tetanus, BCG, Rabies, Hepatitis B, Pneumococcal, Hepatitis A, Varicella, Influenza and others and the proportion of Pertussis, Diphtheria and Tetanus in 2016 is about 20.15%, and the proportion is in fluctuation trend from 2012 to 2016.

The global All Vaccine market is valued at xx million US\$ in 2017 and will reach xx million US\$ by the end of 2025, growing at a CAGR of xx% during 2018-2025.

The major manufacturers covered in this report

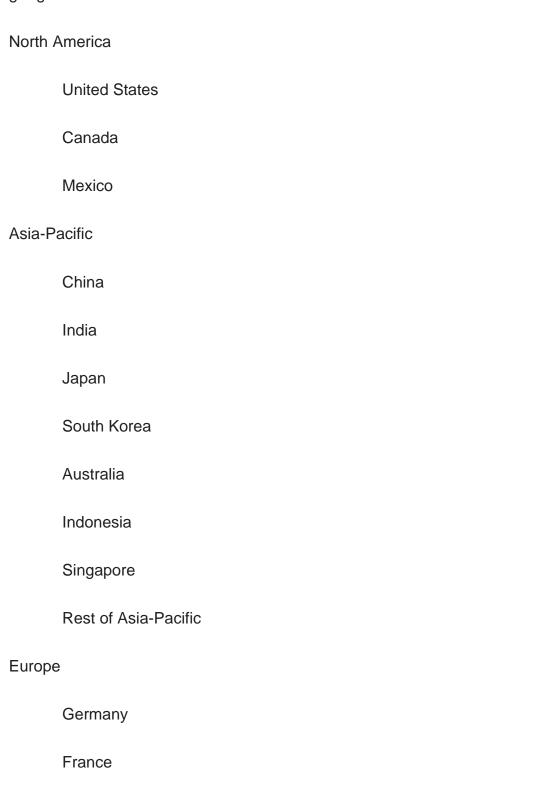






Other regions (Central & South America, Middle East & Africa)

We can also provide the customized separate regional or country-level reports, for the following regions:

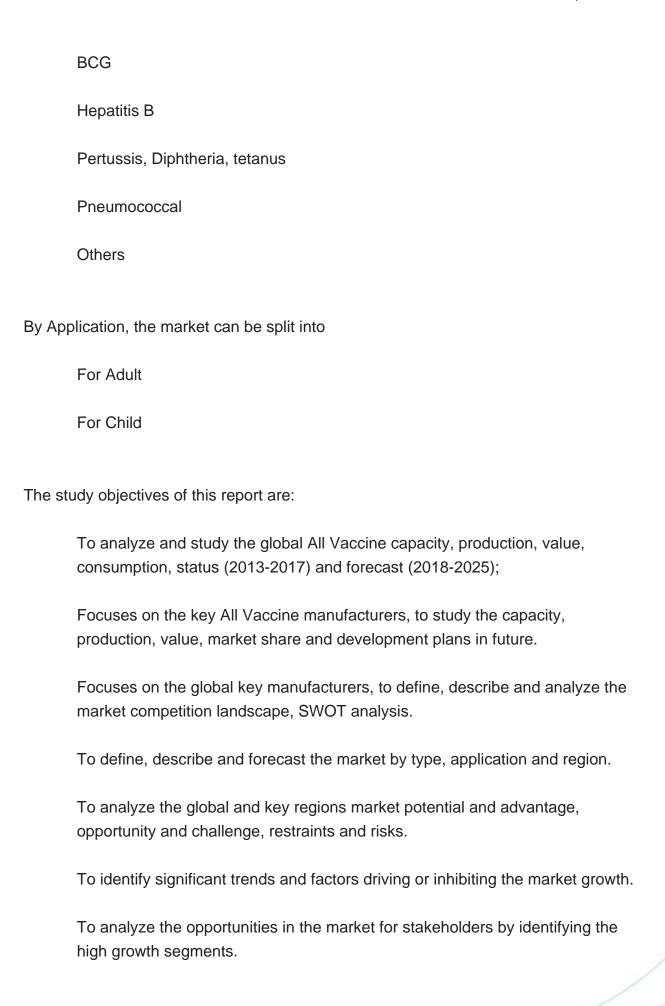


UK











To strategically analyze each submarket with respect to individual growth trend and their contribution to the market.

To analyze competitive developments such as expansions, agreements, new product launches, and acquisitions in the market.

To strategically profile the key players and comprehensively analyze their growth strategies.

In this study, the years considered to estimate the market size of All Vaccine are as follows:

History Year: 2013-2017

Base Year: 2017

Estimated Year: 2018

Forecast Year 2018 to 2025

For the data information by region, company, type and application, 2017 is considered as the base year. Whenever data information was unavailable for the base year, the prior year has been considered.

Key Stakeholders
All Vaccine Manufacturers
All Vaccine Distributors/Traders/Wholesalers
All Vaccine Subcomponent Manufacturers
Industry Association
Downstream Vendors

**Available Customizations** 

With the given market data, QYResearch offers customizations according to the company's specific needs. The following customization options are available for the report:



Regional and country-level analysis of the All Vaccine market, by end-use.

Detailed analysis and profiles of additional market players.



# **Contents**

Global All Vaccine Market Professional Survey Report 2018

#### 1 INDUSTRY OVERVIEW OF ALL VACCINE

- 1.1 Definition and Specifications of All Vaccine
  - 1.1.1 Definition of All Vaccine
  - 1.1.2 Specifications of All Vaccine
- 1.2 Classification of All Vaccine
  - 1.2.1 Varicella
  - 1.2.2 Influenza
  - 1.2.3 Polio
  - 1.2.4 Hepatitis A
  - 1.2.5 Rabies
  - 1.2.6 BCG
  - 1.2.7 Hepatitis B
  - 1.2.8 Pertussis, Diphtheria, tetanus
  - 1.2.9 Pneumococcal
  - 1.2.10 Others
- 1.3 Applications of All Vaccine
  - 1.3.1 For Adult
  - 1.3.2 For Child
- 1.4 Market Segment by Regions
  - 1.4.1 North America
  - 1.4.2 Europe
  - 1.4.3 China
  - 1.4.4 Japan
  - 1.4.5 Southeast Asia
  - 1.4.6 India

### 2 MANUFACTURING COST STRUCTURE ANALYSIS OF ALL VACCINE

- 2.1 Raw Material and Suppliers
- 2.2 Manufacturing Cost Structure Analysis of All Vaccine
- 2.3 Manufacturing Process Analysis of All Vaccine
- 2.4 Industry Chain Structure of All Vaccine

## 3 TECHNICAL DATA AND MANUFACTURING PLANTS ANALYSIS OF ALL



#### VACCINE

- 3.1 Capacity and Commercial Production Date of Global All Vaccine Major Manufacturers in 2017
- 3.2 Manufacturing Plants Distribution of Global All Vaccine Major Manufacturers in 2017
- 3.3 R&D Status and Technology Source of Global All Vaccine Major Manufacturers in 2017
- 3.4 Raw Materials Sources Analysis of Global All Vaccine Major Manufacturers in 2017

#### **4 GLOBAL ALL VACCINE OVERALL MARKET OVERVIEW**

- 4.1 2013-2018E Overall Market Analysis
- 4.2 Capacity Analysis
  - 4.2.1 2013-2018E Global All Vaccine Capacity and Growth Rate Analysis
  - 4.2.2 2017 All Vaccine Capacity Analysis (Company Segment)
- 4.3 Sales Analysis
  - 4.3.1 2013-2018E Global All Vaccine Sales and Growth Rate Analysis
  - 4.3.2 2017 All Vaccine Sales Analysis (Company Segment)
- 4.4 Sales Price Analysis
  - 4.4.1 2013-2018E Global All Vaccine Sales Price
- 4.4.2 2017 All Vaccine Sales Price Analysis (Company Segment)

#### **5 ALL VACCINE REGIONAL MARKET ANALYSIS**

- 5.1 North America All Vaccine Market Analysis
  - 5.1.1 North America All Vaccine Market Overview
- 5.1.2 North America 2013-2018E All Vaccine Local Supply, Import, Export, Local Consumption Analysis
  - 5.1.3 North America 2013-2018E All Vaccine Sales Price Analysis
  - 5.1.4 North America 2017 All Vaccine Market Share Analysis
- 5.2 Europe All Vaccine Market Analysis
  - 5.2.1 Europe All Vaccine Market Overview
  - 5.2.2 Europe 2013-2018E All Vaccine Local Supply, Import, Export, Local

# Consumption Analysis

- 5.2.3 Europe 2013-2018E All Vaccine Sales Price Analysis
- 5.2.4 Europe 2017 All Vaccine Market Share Analysis
- 5.3 China All Vaccine Market Analysis
  - 5.3.1 China All Vaccine Market Overview
  - 5.3.2 China 2013-2018E All Vaccine Local Supply, Import, Export, Local Consumption



# Analysis

- 5.3.3 China 2013-2018E All Vaccine Sales Price Analysis
- 5.3.4 China 2017 All Vaccine Market Share Analysis
- 5.4 Japan All Vaccine Market Analysis
  - 5.4.1 Japan All Vaccine Market Overview
- 5.4.2 Japan 2013-2018E All Vaccine Local Supply, Import, Export, Local Consumption Analysis
  - 5.4.3 Japan 2013-2018E All Vaccine Sales Price Analysis
  - 5.4.4 Japan 2017 All Vaccine Market Share Analysis
- 5.5 Southeast Asia All Vaccine Market Analysis
  - 5.5.1 Southeast Asia All Vaccine Market Overview
- 5.5.2 Southeast Asia 2013-2018E All Vaccine Local Supply, Import, Export, Local Consumption Analysis
  - 5.5.3 Southeast Asia 2013-2018E All Vaccine Sales Price Analysis
  - 5.5.4 Southeast Asia 2017 All Vaccine Market Share Analysis
- 5.6 India All Vaccine Market Analysis
  - 5.6.1 India All Vaccine Market Overview
- 5.6.2 India 2013-2018E All Vaccine Local Supply, Import, Export, Local Consumption Analysis
  - 5.6.3 India 2013-2018E All Vaccine Sales Price Analysis
  - 5.6.4 India 2017 All Vaccine Market Share Analysis

# 6 GLOBAL 2013-2018E ALL VACCINE SEGMENT MARKET ANALYSIS (BY TYPE)

- 6.1 Global 2013-2018E All Vaccine Sales by Type
- 6.2 Different Types of All Vaccine Product Interview Price Analysis
- 6.3 Different Types of All Vaccine Product Driving Factors Analysis
  - 6.3.1 Varicella Growth Driving Factor Analysis
  - 6.3.2 Influenza Growth Driving Factor Analysis
  - 6.3.3 Polio Growth Driving Factor Analysis
  - 6.3.4 Hepatitis A Growth Driving Factor Analysis
  - 6.3.5 Rabies Growth Driving Factor Analysis
  - 6.3.6 BCG Growth Driving Factor Analysis
  - 6.3.7 Hepatitis B Growth Driving Factor Analysis
  - 6.3.8 Pertussis, Diphtheria, tetanus Growth Driving Factor Analysis
  - 6.3.9 Pneumococcal Growth Driving Factor Analysis
  - 6.3.10 Others Growth Driving Factor Analysis

# 7 GLOBAL 2013-2018E ALL VACCINE SEGMENT MARKET ANALYSIS (BY



# **APPLICATION)**

- 7.1 Global 2013-2018E All Vaccine Consumption by Application
- 7.2 Different Application of All Vaccine Product Interview Price Analysis
- 7.3 Different Application of All Vaccine Product Driving Factors Analysis
  - 7.3.1 For Adult of All Vaccine Growth Driving Factor Analysis
  - 7.3.2 For Child of All Vaccine Growth Driving Factor Analysis

#### 8 MAJOR MANUFACTURERS ANALYSIS OF ALL VACCINE

- **8.1 CNBG** 
  - 8.1.1 Company Profile
  - 8.1.2 Product Picture and Specifications
    - 8.1.2.1 Product A
    - 8.1.2.2 Product B
- 8.1.3 CNBG 2017 All Vaccine Sales, Ex-factory Price, Revenue, Gross Margin Analysis
- 8.1.4 CNBG 2017 All Vaccine Business Region Distribution Analysis
- 8.2 ChengDa Bio
  - 8.2.1 Company Profile
  - 8.2.2 Product Picture and Specifications
    - 8.2.2.1 Product A
    - 8.2.2.2 Product B
- 8.2.3 ChengDa Bio 2017 All Vaccine Sales, Ex-factory Price, Revenue, Gross Margin Analysis
  - 8.2.4 ChengDa Bio 2017 All Vaccine Business Region Distribution Analysis
- 8.3 Changsheng Life
  - 8.3.1 Company Profile
  - 8.3.2 Product Picture and Specifications
    - 8.3.2.1 Product A
    - 8.3.2.2 Product B
- 8.3.3 Changsheng Life 2017 All Vaccine Sales, Ex-factory Price, Revenue, Gross Margin Analysis
- 8.3.4 Changsheng Life 2017 All Vaccine Business Region Distribution Analysis
- 8.4 Zhifei
  - 8.4.1 Company Profile
  - 8.4.2 Product Picture and Specifications
    - 8.4.2.1 Product A
    - 8.4.2.2 Product B



- 8.4.3 Zhifei 2017 All Vaccine Sales, Ex-factory Price, Revenue, Gross Margin Analysis
- 8.4.4 Zhifei 2017 All Vaccine Business Region Distribution Analysis
- 8.5 SINOVAC BIOTECH
  - 8.5.1 Company Profile
  - 8.5.2 Product Picture and Specifications
    - 8.5.2.1 Product A
    - 8.5.2.2 Product B
- 8.5.3 SINOVAC BIOTECH 2017 All Vaccine Sales, Ex-factory Price, Revenue, Gross Margin Analysis
- 8.5.4 SINOVAC BIOTECH 2017 All Vaccine Business Region Distribution Analysis
- 8.6 NuoCheng Bio
  - 8.6.1 Company Profile
  - 8.6.2 Product Picture and Specifications
    - 8.6.2.1 Product A
    - 8.6.2.2 Product B
- 8.6.3 NuoCheng Bio 2017 All Vaccine Sales, Ex-factory Price, Revenue, Gross Margin Analysis
  - 8.6.4 NuoCheng Bio 2017 All Vaccine Business Region Distribution Analysis
- 8.7 Hualan Bio
  - 8.7.1 Company Profile
  - 8.7.2 Product Picture and Specifications
    - 8.7.2.1 Product A
    - 8.7.2.2 Product B
- 8.7.3 Hualan Bio 2017 All Vaccine Sales, Ex-factory Price, Revenue, Gross Margin Analysis
- 8.7.4 Hualan Bio 2017 All Vaccine Business Region Distribution Analysis
- 8.8 Kangtai
  - 8.8.1 Company Profile
  - 8.8.2 Product Picture and Specifications
    - 8.8.2.1 Product A
    - 8.8.2.2 Product B
- 8.8.3 Kangtai 2017 All Vaccine Sales, Ex-factory Price, Revenue, Gross Margin Analysis
- 8.8.4 Kangtai 2017 All Vaccine Business Region Distribution Analysis
- 8.9 SANOFI PASTEUR S.A.
  - 8.9.1 Company Profile
  - 8.9.2 Product Picture and Specifications
    - 8.9.2.1 Product A
    - 8.9.2.2 Product B



- 8.9.3 SANOFI PASTEUR S.A. 2017 All Vaccine Sales, Ex-factory Price, Revenue, Gross Margin Analysis
- 8.9.4 SANOFI PASTEUR S.A. 2017 All Vaccine Business Region Distribution Analysis 8.10 Novartis
  - 8.10.1 Company Profile
  - 8.10.2 Product Picture and Specifications
    - 8.10.2.1 Product A
    - 8.10.2.2 Product B
- 8.10.3 Novartis 2017 All Vaccine Sales, Ex-factory Price, Revenue, Gross Margin Analysis
- 8.10.4 Novartis 2017 All Vaccine Business Region Distribution Analysis 8.11 GSK

#### 9 DEVELOPMENT TREND OF ANALYSIS OF ALL VACCINE MARKET

- 9.1 Global All Vaccine Market Trend Analysis
  - 9.1.1 Global 2018-2025 All Vaccine Market Size (Volume and Value) Forecast
  - 9.1.2 Global 2018-2025 All Vaccine Sales Price Forecast
- 9.2 All Vaccine Regional Market Trend
  - 9.2.1 North America 2018-2025 All Vaccine Consumption Forecast
  - 9.2.2 Europe 2018-2025 All Vaccine Consumption Forecast
  - 9.2.3 China 2018-2025 All Vaccine Consumption Forecast
  - 9.2.4 Japan 2018-2025 All Vaccine Consumption Forecast
  - 9.2.5 Southeast Asia 2018-2025 All Vaccine Consumption Forecast
  - 9.2.6 India 2018-2025 All Vaccine Consumption Forecast
- 9.3 All Vaccine Market Trend (Product Type)
- 9.4 All Vaccine Market Trend (Application)

#### 10 ALL VACCINE MARKETING TYPE ANALYSIS

- 10.1 All Vaccine Regional Marketing Type Analysis
- 10.2 All Vaccine International Trade Type Analysis
- 10.3 Traders or Distributors with Contact Information of All Vaccine by Region
- 10.4 All Vaccine Supply Chain Analysis

#### 11 CONSUMERS ANALYSIS OF ALL VACCINE

- 11.1 Consumer 1 Analysis
- 11.2 Consumer 2 Analysis



- 11.3 Consumer 3 Analysis
- 11.4 Consumer 4 Analysis

# 12 CONCLUSION OF THE GLOBAL ALL VACCINE MARKET PROFESSIONAL SURVEY REPORT 2017

Methodology Analyst Introduction Data Source

The report requires updating with new data and is sent in 2-3 business days after order is placed.



# **List Of Tables**

#### LIST OF TABLES AND FIGURES

Figure Picture of All Vaccine

Table Product Specifications of All Vaccine

Table Classification of All Vaccine

Figure Global Production Market Share of All Vaccine by Type in 2017

Figure Varicella Picture

Table Major Manufacturers of Varicella

Figure Influenza Picture

Table Major Manufacturers of Influenza

Figure Polio Picture

Table Major Manufacturers of Polio

Figure Hepatitis A Picture

Table Major Manufacturers of Hepatitis A

Figure Rabies Picture

Table Major Manufacturers of Rabies

Figure BCG Picture

Table Major Manufacturers of BCG

Figure Hepatitis B Picture

Table Major Manufacturers of Hepatitis B

Figure Pertussis, Diphtheria, tetanus Picture

Table Major Manufacturers of Pertussis, Diphtheria, tetanus

Figure Pneumococcal Picture

Table Major Manufacturers of Pneumococcal

Figure Others Picture

Table Major Manufacturers of Others

Table Applications of All Vaccine

Figure Global Consumption Volume Market Share of All Vaccine by Application in 2017

Figure For Adult Examples

Table Major Consumers in For Adult

Figure For Child Examples

Table Major Consumers in For Child

Figure Market Share of All Vaccine by Regions

Figure North America All Vaccine Market Size (Million USD) (2013-2025)

Figure Europe All Vaccine Market Size (Million USD) (2013-2025)

Figure China All Vaccine Market Size (Million USD) (2013-2025)

Figure Japan All Vaccine Market Size (Million USD) (2013-2025)



Figure Southeast Asia All Vaccine Market Size (Million USD) (2013-2025)

Figure India All Vaccine Market Size (Million USD) (2013-2025)

Table All Vaccine Raw Material and Suppliers

Table Manufacturing Cost Structure Analysis of All Vaccine in 2017

Figure Manufacturing Process Analysis of All Vaccine

Figure Industry Chain Structure of All Vaccine

Table Capacity and Commercial Production Date of Global All Vaccine Major Manufacturers in 2017

Table Manufacturing Plants Distribution of Global All Vaccine Major Manufacturers in 2017

Table R&D Status and Technology Source of Global All Vaccine Major Manufacturers in 2017

Table Raw Materials Sources Analysis of Global All Vaccine Major Manufacturers in 2017

Table Global Capacity, Sales, Price, Cost, Sales Revenue (M USD) and Gross Margin of All Vaccine 2013-2018E

Figure Global 2013-2018E All Vaccine Market Size (Volume) and Growth Rate

Figure Global 2013-2018E All Vaccine Market Size (Value) and Growth Rate

Table 2013-2018E Global All Vaccine Capacity and Growth Rate

Table 2017 Global All Vaccine Capacity (M Dose) List (Company Segment)

Table 2013-2018E Global All Vaccine Sales (M Dose) and Growth Rate

Table 2017 Global All Vaccine Sales (M Dose) List (Company Segment)

Table 2013-2018E Global All Vaccine Sales Price (USD/Dose)

Table 2017 Global All Vaccine Sales Price (USD/Dose) List (Company Segment)

Figure North America Capacity Overview

Table North America Supply, Import, Export and Consumption (M Dose) of All Vaccine 2013-2018E

Figure North America 2013-2018E All Vaccine Sales Price (USD/Dose)

Figure North America 2017 All Vaccine Sales Market Share

Figure Europe Capacity Overview

Table Europe Supply, Import, Export and Consumption (M Dose) of All Vaccine 2013-2018E

Figure Europe 2013-2018E All Vaccine Sales Price (USD/Dose)

Figure Europe 2017 All Vaccine Sales Market Share

Figure China Capacity Overview

Table China Supply, Import, Export and Consumption (M Dose) of All Vaccine 2013-2018E

Figure China 2013-2018E All Vaccine Sales Price (USD/Dose)

Figure China 2017 All Vaccine Sales Market Share



Figure Japan Capacity Overview

Table Japan Supply, Import, Export and Consumption (M Dose) of All Vaccine 2013-2018E

Figure Japan 2013-2018E All Vaccine Sales Price (USD/Dose)

Figure Japan 2017 All Vaccine Sales Market Share

Figure Southeast Asia Capacity Overview

Table Southeast Asia Supply, Import, Export and Consumption (M Dose) of All Vaccine 2013-2018E

Figure Southeast Asia 2013-2018E All Vaccine Sales Price (USD/Dose)

Figure Southeast Asia 2017 All Vaccine Sales Market Share

Figure India Capacity Overview

Table India Supply, Import, Export and Consumption (M Dose) of All Vaccine 2013-2018E

Figure India 2013-2018E All Vaccine Sales Price (USD/Dose)

Figure India 2017 All Vaccine Sales Market Share

Table Global 2013-2018E All Vaccine Sales (M Dose) by Type

Table Different Types All Vaccine Product Interview Price

Table Global 2013-2018E All Vaccine Sales (M Dose) by Application

Table Different Application All Vaccine Product Interview Price

**Table CNBG Information List** 

**Table Product Overview** 

Table 2017 CNBG All Vaccine Revenue (Million USD), Sales (M Dose), Ex-factory Price (USD/Dose)

Figure 2017 CNBG All Vaccine Business Region Distribution

Table ChengDa Bio Information List

**Table Product Overview** 

Table 2017 ChengDa Bio All Vaccine Revenue (Million USD), Sales (M Dose), Exfactory Price (USD/Dose)

Figure 2017 ChengDa Bio All Vaccine Business Region Distribution

Table Changsheng Life Information List

**Table Product Overview** 

Table 2017 Changsheng Life All Vaccine Revenue (Million USD), Sales (M Dose), Exfactory Price (USD/Dose)

Figure 2017 Changsheng Life All Vaccine Business Region Distribution

Table Zhifei Information List

**Table Product Overview** 

Table 2017 Zhifei All Vaccine Revenue (Million USD), Sales (M Dose), Ex-factory Price (USD/Dose)

Figure 2017 Zhifei All Vaccine Business Region Distribution



Table SINOVAC BIOTECH Information List

Table Product Overview

Table 2017 SINOVAC BIOTECH All Vaccine Revenue (Million USD), Sales (M Dose),

Ex-factory Price (USD/Dose)

Figure 2017 SINOVAC BIOTECH All Vaccine Business Region Distribution

Table NuoCheng Bio Information List

**Table Product Overview** 

Table 2017 NuoCheng Bio All Vaccine Revenue (Million USD), Sales (M Dose), Ex-

factory Price (USD/Dose)

Figure 2017 NuoCheng Bio All Vaccine Business Region Distribution

Table Hualan Bio Information List

**Table Product Overview** 

Table 2017 Hualan Bio All Vaccine Revenue (Million USD), Sales (M Dose), Ex-factory

Price (USD/Dose)

Figure 2017 Hualan Bio All Vaccine Business Region Distribution

Table Kangtai Information List

**Table Product Overview** 

Table 2017 Kangtai All Vaccine Revenue (Million USD), Sales (M Dose), Ex-factory

Price (USD/Dose)

Figure 2017 Kangtai All Vaccine Business Region Distribution

Table SANOFI PASTEUR S.A. Information List

**Table Product Overview** 

Table 2017 SANOFI PASTEUR S.A. All Vaccine Revenue (Million USD), Sales (M

Dose), Ex-factory Price (USD/Dose)

Figure 2017 SANOFI PASTEUR S.A. All Vaccine Business Region Distribution

**Table Novartis Information List** 

**Table Product Overview** 

Table 2017 Novartis All Vaccine Revenue (Million USD), Sales (M Dose), Ex-factory

Price (USD/Dose)

Figure 2017 Novartis All Vaccine Business Region Distribution

**Table GSK Information List** 

Figure Global 2018-2025 All Vaccine Market Size (M Dose) and Growth Rate Forecast

Figure Global 2018-2025 All Vaccine Market Size (Million USD) and Growth Rate

Forecast

Figure Global 2018-2025 All Vaccine Sales Price (USD/Dose) Forecast

Figure North America 2018-2025 All Vaccine Consumption Volume (M Dose) and

**Growth Rate Forecast** 

Figure China 2018-2025 All Vaccine Consumption Volume (M Dose) and Growth Rate

Forecast



Figure Europe 2018-2025 All Vaccine Consumption Volume (M Dose) and Growth Rate Forecast

Figure Southeast Asia 2018-2025 All Vaccine Consumption Volume (M Dose) and Growth Rate Forecast

Figure Japan 2018-2025 All Vaccine Consumption Volume (M Dose) and Growth Rate Forecast

Figure India 2018-2025 All Vaccine Consumption Volume (M Dose) and Growth Rate Forecast

Table Global Sales Volume (M Dose) of All Vaccine by Type 2018-2025
Table Global Consumption Volume (M Dose) of All Vaccine by Application 2018-2025
Table Traders or Distributors with Contact Information of All Vaccine by Region



### I would like to order

Product name: Global All Vaccine Market Professional Survey Report 2018

Product link: <a href="https://marketpublishers.com/r/GCC28639D2CEN.html">https://marketpublishers.com/r/GCC28639D2CEN.html</a>

Price: US\$ 3,500.00 (Single User License / Electronic Delivery)

If you want to order Corporate License or Hard Copy, please, contact our Customer

Service:

info@marketpublishers.com

# **Payment**

To pay by Credit Card (Visa, MasterCard, American Express, PayPal), please, click button on product page <a href="https://marketpublishers.com/r/GCC28639D2CEN.html">https://marketpublishers.com/r/GCC28639D2CEN.html</a>

To pay by Wire Transfer, please, fill in your contact details in the form below:

First name:	
Last name:	
Email:	
Company:	
Address:	
City:	
Zip code:	
Country:	
Tel:	
Fax:	
Your message:	
	**All fields are required
	Custumer signature

Please, note that by ordering from marketpublishers.com you are agreeing to our Terms & Conditions at <a href="https://marketpublishers.com/docs/terms.html">https://marketpublishers.com/docs/terms.html</a>

To place an order via fax simply print this form, fill in the information below and fax the completed form to +44 20 7900 3970