

Global Adhesive Bandages Sales Market Report 2018

https://marketpublishers.com/r/G668BC37E0EEN.html

Date: June 2018

Pages: 117

Price: US\$ 4,000.00 (Single User License)

ID: G668BC37E0EEN

Abstracts

This report studies the global Adhesive Bandages market status and forecast, categorizes the global Adhesive Bandages market size (value & volume) by key players, type, application, and region.

This report focuses on the top players in North America, Europe, China, Japan, Southeast Asia India and Other regions (Middle East & Africa, Central & South America).

Adhesive Bandages, also known as sticking plaster, is a small medical dressing used for injuries not serious enough to require a full-size bandage. The adhesive bandage protects the wound and scab from friction, bacteria, damage, and dirt. Thus, the healing process of the body is less disturbed. Some of the dressings have antiseptic properties. An additional function is to hold the two cut ends of the skin together to make the healing process faster.

Adhesive bandages are applied on the patients who have not undergone serious accident but have minor abrasion (scratches) and cut on their body. The downstream users are normally different ages of people.

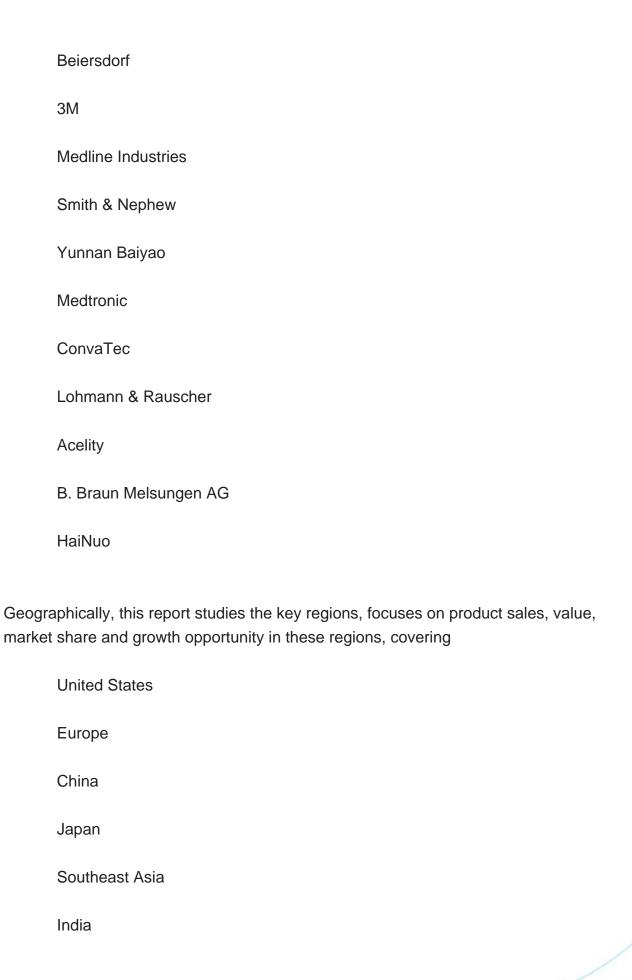
The production of adhesive bandages distributed evenly in North America, Europe, China, Asia (Excluding China). China is the largest production region of adhesive bandages in the world in the past few years and it will keep the same position in the next few years. Chinese market took up about 29.57% the global market in 2015, followed by North America with the share of 25.51%, Europe is closely followed with the share about 23.22%.

The global Adhesive Bandages market is valued at 2090 million US\$ in 2017 and will reach 2810 million US\$ by the end of 2025, growing at a CAGR of 3.8% during 2018-2025.

The major players covered in this report

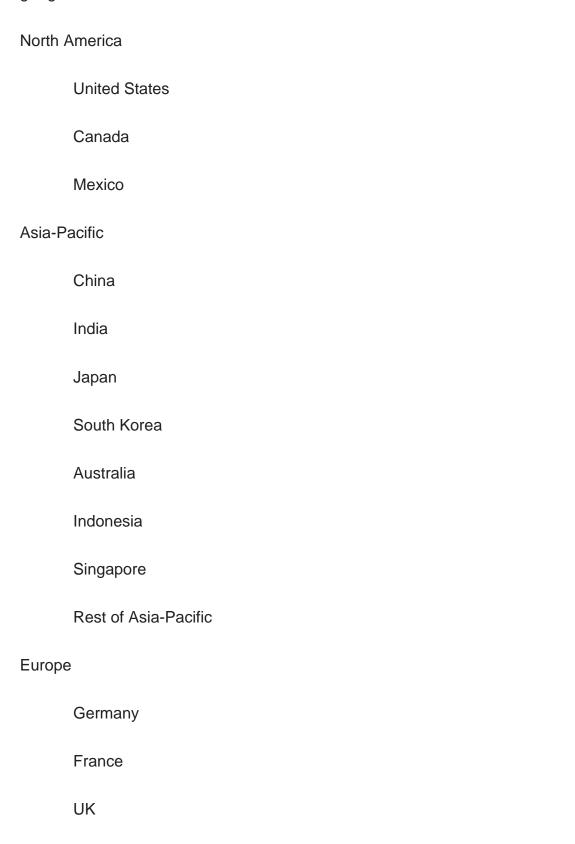
Johnson & Johnson





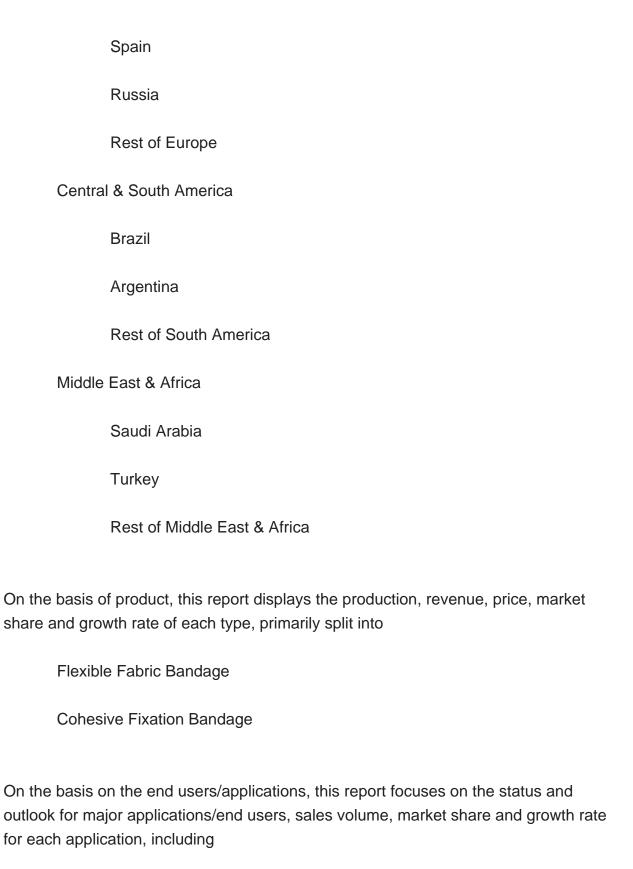


We can also provide the customized separate regional or country-level reports, for the following regions:



Italy





Aged 0-18 Years

Aged 18-40 Years



Aged 40-60 Years

Over Aged 60 years

The study objectives of this report are:

To analyze and study the global Adhesive Bandages sales, value, status (2013-2017) and forecast (2018-2025);

To analyze the top players in North America, Europe, China, Japan, Southeast Asia and India, to study the sales, value and market share of top players in these regions.

Focuses on the key Adhesive Bandages players, to study the sales, value, market share and development plans in future.

Focuses on the global key manufacturers, to define, describe and analyze the market competition landscape, SWOT analysis.

To define, describe and forecast the market by type, application and region.

To analyze the global and key regions market potential and advantage, opportunity and challenge, restraints and risks.

To identify significant trends and factors driving or inhibiting the market growth.

To analyze the opportunities in the market for stakeholders by identifying the high growth segments.

To strategically analyze each submarket with respect to individual growth trend and their contribution to the market

To analyze competitive developments such as expansions, agreements, new product launches, and acquisitions in the market

To strategically profile the key players and comprehensively analyze their growth strategies.



In this study, the years considered to estimate the market size of Adhesive Bandages are as follows:

History Year: 2013-2017

Base Year: 2017

Estimated Year: 2018

Forecast Year 2018 to 2025

For the data information by region, company, type and application, 2017 is considered as the base year. Whenever data information was unavailable for the base year, the prior year has been considered.

Key Stakeholders

Adhesive Bandages Manufacturers

Adhesive Bandages Distributors/Traders/Wholesalers

Adhesive Bandages Subcomponent Manufacturers

Industry Association

Downstream Vendors

Available Customizations

With the given market data, QYResearch offers customizations according to the company's specific needs. The following customization options are available for the report:

Regional and country-level analysis of the Adhesive Bandages market, by end-use. Detailed analysis and profiles of additional market players.



Contents

Global Adhesive Bandages Sales Market Report 2018

1 ADHESIVE BANDAGES MARKET OVERVIEW

- 1.1 Product Overview and Scope of Adhesive Bandages
- 1.2 Classification of Adhesive Bandages by Product Category
- 1.2.1 Global Adhesive Bandages Market Size (Sales) Comparison by Type (2013-2025)
- 1.2.2 Global Adhesive Bandages Market Size (Sales) Market Share by Type (Product Category) in 2017
 - 1.2.3 Flexible Fabric Bandage
 - 1.2.4 Cohesive Fixation Bandage
- 1.3 Global Adhesive Bandages Market by Application/End Users
- 1.3.1 Global Adhesive Bandages Sales (Volume) and Market Share Comparison by Application (2013-2025)
 - 1.3.1 Aged 0-18 Years
 - 1.3.2 Aged 18-40 Years
 - 1.3.3 Aged 40-60 Years
 - 1.3.4 Over Aged 60 years
- 1.4 Global Adhesive Bandages Market by Region
- 1.4.1 Global Adhesive Bandages Market Size (Value) Comparison by Region (2013-2025)
 - 1.4.2 United States Adhesive Bandages Status and Prospect (2013-2025)
 - 1.4.3 Europe Adhesive Bandages Status and Prospect (2013-2025)
 - 1.4.4 China Adhesive Bandages Status and Prospect (2013-2025)
 - 1.4.5 Japan Adhesive Bandages Status and Prospect (2013-2025)
 - 1.4.6 Southeast Asia Adhesive Bandages Status and Prospect (2013-2025)
 - 1.4.7 India Adhesive Bandages Status and Prospect (2013-2025)
- 1.5 Global Market Size (Value and Volume) of Adhesive Bandages (2013-2025)
 - 1.5.1 Global Adhesive Bandages Sales and Growth Rate (2013-2025)
 - 1.5.2 Global Adhesive Bandages Revenue and Growth Rate (2013-2025)

2 GLOBAL ADHESIVE BANDAGES COMPETITION BY PLAYERS/SUPPLIERS, TYPE AND APPLICATION

- 2.1 Global Adhesive Bandages Market Competition by Players/Suppliers
- 2.1.1 Global Adhesive Bandages Sales and Market Share of Key Players/Suppliers



(2013-2018)

- 2.1.2 Global Adhesive Bandages Revenue and Share by Players/Suppliers (2013-2018)
- 2.2 Global Adhesive Bandages (Volume and Value) by Type
- 2.2.1 Global Adhesive Bandages Sales and Market Share by Type (2013-2018)
- 2.2.2 Global Adhesive Bandages Revenue and Market Share by Type (2013-2018)
- 2.3 Global Adhesive Bandages (Volume and Value) by Region
 - 2.3.1 Global Adhesive Bandages Sales and Market Share by Region (2013-2018)
 - 2.3.2 Global Adhesive Bandages Revenue and Market Share by Region (2013-2018)
- 2.4 Global Adhesive Bandages (Volume) by Application

3 UNITED STATES ADHESIVE BANDAGES (VOLUME, VALUE AND SALES PRICE)

- 3.1 United States Adhesive Bandages Sales and Value (2013-2018)
 - 3.1.1 United States Adhesive Bandages Sales and Growth Rate (2013-2018)
- 3.1.2 United States Adhesive Bandages Revenue and Growth Rate (2013-2018)
- 3.1.3 United States Adhesive Bandages Sales Price Trend (2013-2018)
- 3.2 United States Adhesive Bandages Sales Volume and Market Share by Players (2013-2018)
- 3.3 United States Adhesive Bandages Sales Volume and Market Share by Type (2013-2018)
- 3.4 United States Adhesive Bandages Sales Volume and Market Share by Application (2013-2018)

4 EUROPE ADHESIVE BANDAGES (VOLUME, VALUE AND SALES PRICE)

- 4.1 Europe Adhesive Bandages Sales and Value (2013-2018)
- 4.1.1 Europe Adhesive Bandages Sales and Growth Rate (2013-2018)
- 4.1.2 Europe Adhesive Bandages Revenue and Growth Rate (2013-2018)
- 4.1.3 Europe Adhesive Bandages Sales Price Trend (2013-2018)
- 4.2 Europe Adhesive Bandages Sales Volume and Market Share by Players (2013-2018)
- 4.3 Europe Adhesive Bandages Sales Volume and Market Share by Type (2013-2018)
- 4.4 Europe Adhesive Bandages Sales Volume and Market Share by Application (2013-2018)

5 CHINA ADHESIVE BANDAGES (VOLUME, VALUE AND SALES PRICE)

5.1 China Adhesive Bandages Sales and Value (2013-2018)



- 5.1.1 China Adhesive Bandages Sales and Growth Rate (2013-2018)
- 5.1.2 China Adhesive Bandages Revenue and Growth Rate (2013-2018)
- 5.1.3 China Adhesive Bandages Sales Price Trend (2013-2018)
- 5.2 China Adhesive Bandages Sales Volume and Market Share by Players (2013-2018)
- 5.3 China Adhesive Bandages Sales Volume and Market Share by Type (2013-2018)
- 5.4 China Adhesive Bandages Sales Volume and Market Share by Application (2013-2018)

6 JAPAN ADHESIVE BANDAGES (VOLUME, VALUE AND SALES PRICE)

- 6.1 Japan Adhesive Bandages Sales and Value (2013-2018)
- 6.1.1 Japan Adhesive Bandages Sales and Growth Rate (2013-2018)
- 6.1.2 Japan Adhesive Bandages Revenue and Growth Rate (2013-2018)
- 6.1.3 Japan Adhesive Bandages Sales Price Trend (2013-2018)
- 6.2 Japan Adhesive Bandages Sales Volume and Market Share by Players (2013-2018)
- 6.3 Japan Adhesive Bandages Sales Volume and Market Share by Type (2013-2018)
- 6.4 Japan Adhesive Bandages Sales Volume and Market Share by Application (2013-2018)

7 SOUTHEAST ASIA ADHESIVE BANDAGES (VOLUME, VALUE AND SALES PRICE)

- 7.1 Southeast Asia Adhesive Bandages Sales and Value (2013-2018)
 - 7.1.1 Southeast Asia Adhesive Bandages Sales and Growth Rate (2013-2018)
 - 7.1.2 Southeast Asia Adhesive Bandages Revenue and Growth Rate (2013-2018)
- 7.1.3 Southeast Asia Adhesive Bandages Sales Price Trend (2013-2018)
- 7.2 Southeast Asia Adhesive Bandages Sales Volume and Market Share by Players (2013-2018)
- 7.3 Southeast Asia Adhesive Bandages Sales Volume and Market Share by Type (2013-2018)
- 7.4 Southeast Asia Adhesive Bandages Sales Volume and Market Share by Application (2013-2018)

8 INDIA ADHESIVE BANDAGES (VOLUME, VALUE AND SALES PRICE)

- 8.1 India Adhesive Bandages Sales and Value (2013-2018)
 - 8.1.1 India Adhesive Bandages Sales and Growth Rate (2013-2018)
 - 8.1.2 India Adhesive Bandages Revenue and Growth Rate (2013-2018)
 - 8.1.3 India Adhesive Bandages Sales Price Trend (2013-2018)



- 8.2 India Adhesive Bandages Sales Volume and Market Share by Players (2013-2018)
- 8.3 India Adhesive Bandages Sales Volume and Market Share by Type (2013-2018)
- 8.4 India Adhesive Bandages Sales Volume and Market Share by Application (2013-2018)

9 GLOBAL ADHESIVE BANDAGES PLAYERS/SUPPLIERS PROFILES AND SALES DATA

- 9.1 Johnson & Johnson
 - 9.1.1 Company Basic Information, Manufacturing Base and Competitors
 - 9.1.2 Adhesive Bandages Product Category, Application and Specification
 - 9.1.2.1 Product A
 - 9.1.2.2 Product B
- 9.1.3 Johnson & Johnson Adhesive Bandages Sales, Revenue, Price and Gross Margin (2013-2018)
 - 9.1.4 Main Business/Business Overview
- 9.2 Beiersdorf
 - 9.2.1 Company Basic Information, Manufacturing Base and Competitors
 - 9.2.2 Adhesive Bandages Product Category, Application and Specification
 - 9.2.2.1 Product A
 - 9.2.2.2 Product B
- 9.2.3 Beiersdorf Adhesive Bandages Sales, Revenue, Price and Gross Margin (2013-2018)
 - 9.2.4 Main Business/Business Overview
- 9.3 3M
 - 9.3.1 Company Basic Information, Manufacturing Base and Competitors
 - 9.3.2 Adhesive Bandages Product Category, Application and Specification
 - 9.3.2.1 Product A
 - 9.3.2.2 Product B
 - 9.3.3 3M Adhesive Bandages Sales, Revenue, Price and Gross Margin (2013-2018)
 - 9.3.4 Main Business/Business Overview
- 9.4 Medline Industries
 - 9.4.1 Company Basic Information, Manufacturing Base and Competitors
 - 9.4.2 Adhesive Bandages Product Category, Application and Specification
 - 9.4.2.1 Product A
 - 9.4.2.2 Product B
- 9.4.3 Medline Industries Adhesive Bandages Sales, Revenue, Price and Gross Margin (2013-2018)
 - 9.4.4 Main Business/Business Overview



- 9.5 Smith & Nephew
 - 9.5.1 Company Basic Information, Manufacturing Base and Competitors
 - 9.5.2 Adhesive Bandages Product Category, Application and Specification
 - 9.5.2.1 Product A
 - 9.5.2.2 Product B
- 9.5.3 Smith & Nephew Adhesive Bandages Sales, Revenue, Price and Gross Margin (2013-2018)
 - 9.5.4 Main Business/Business Overview
- 9.6 Yunnan Baiyao
 - 9.6.1 Company Basic Information, Manufacturing Base and Competitors
 - 9.6.2 Adhesive Bandages Product Category, Application and Specification
 - 9.6.2.1 Product A
 - 9.6.2.2 Product B
- 9.6.3 Yunnan Baiyao Adhesive Bandages Sales, Revenue, Price and Gross Margin (2013-2018)
 - 9.6.4 Main Business/Business Overview
- 9.7 Medtronic
 - 9.7.1 Company Basic Information, Manufacturing Base and Competitors
 - 9.7.2 Adhesive Bandages Product Category, Application and Specification
 - 9.7.2.1 Product A
 - 9.7.2.2 Product B
- 9.7.3 Medtronic Adhesive Bandages Sales, Revenue, Price and Gross Margin (2013-2018)
 - 9.7.4 Main Business/Business Overview
- 9.8 ConvaTec
 - 9.8.1 Company Basic Information, Manufacturing Base and Competitors
 - 9.8.2 Adhesive Bandages Product Category, Application and Specification
 - 9.8.2.1 Product A
 - 9.8.2.2 Product B
- 9.8.3 ConvaTec Adhesive Bandages Sales, Revenue, Price and Gross Margin (2013-2018)
 - 9.8.4 Main Business/Business Overview
- 9.9 Lohmann & Rauscher
- 9.9.1 Company Basic Information, Manufacturing Base and Competitors
- 9.9.2 Adhesive Bandages Product Category, Application and Specification
 - 9.9.2.1 Product A
 - 9.9.2.2 Product B
- 9.9.3 Lohmann & Rauscher Adhesive Bandages Sales, Revenue, Price and Gross Margin (2013-2018)



- 9.9.4 Main Business/Business Overview
- 9.10 Acelity
 - 9.10.1 Company Basic Information, Manufacturing Base and Competitors
 - 9.10.2 Adhesive Bandages Product Category, Application and Specification
 - 9.10.2.1 Product A
 - 9.10.2.2 Product B
- 9.10.3 Acelity Adhesive Bandages Sales, Revenue, Price and Gross Margin (2013-2018)
 - 9.10.4 Main Business/Business Overview
- 9.11 B. Braun Melsungen AG
- 9.12 HaiNuo

10 ADHESIVE BANDAGES MAUFACTURING COST ANALYSIS

- 10.1 Adhesive Bandages Key Raw Materials Analysis
 - 10.1.1 Key Raw Materials
 - 10.1.2 Price Trend of Key Raw Materials
 - 10.1.3 Key Suppliers of Raw Materials
 - 10.1.4 Market Concentration Rate of Raw Materials
- 10.2 Proportion of Manufacturing Cost Structure
 - 10.2.1 Raw Materials
 - 10.2.2 Labor Cost
 - 10.2.3 Manufacturing Process Analysis of Adhesive Bandages
- 10.3 Manufacturing Process Analysis of Adhesive Bandages

11 INDUSTRIAL CHAIN, SOURCING STRATEGY AND DOWNSTREAM BUYERS

- 11.1 Adhesive Bandages Industrial Chain Analysis
- 11.2 Upstream Raw Materials Sourcing
- 11.3 Raw Materials Sources of Adhesive Bandages Major Manufacturers in 2017
- 11.4 Downstream Buyers

12 MARKETING STRATEGY ANALYSIS, DISTRIBUTORS/TRADERS

- 12.1 Marketing Channel
 - 12.1.1 Direct Marketing
 - 12.1.2 Indirect Marketing
 - 12.1.3 Marketing Channel Development Trend
- 12.2 Market Positioning



- 12.2.1 Pricing Strategy
- 12.2.2 Brand Strategy
- 12.2.3 Target Client
- 12.3 Distributors/Traders List

13 MARKET EFFECT FACTORS ANALYSIS

- 13.1 Technology Progress/Risk
 - 13.1.1 Substitutes Threat
 - 13.1.2 Technology Progress in Related Industry
- 13.2 Consumer Needs/Customer Preference Change
- 13.3 Economic/Political Environmental Change

14 GLOBAL ADHESIVE BANDAGES MARKET FORECAST (2018-2025)

- 14.1 Global Adhesive Bandages Sales Volume, Revenue and Price Forecast (2018-2025)
- 14.1.1 Global Adhesive Bandages Sales Volume and Growth Rate Forecast (2018-2025)
 - 14.1.2 Global Adhesive Bandages Revenue and Growth Rate Forecast (2018-2025)
 - 14.1.3 Global Adhesive Bandages Price and Trend Forecast (2018-2025)
- 14.2 Global Adhesive Bandages Sales Volume, Revenue and Growth Rate Forecast by Region (2018-2025)
- 14.2.1 Global Adhesive Bandages Sales Volume and Growth Rate Forecast by Regions (2018-2025)
- 14.2.2 Global Adhesive Bandages Revenue and Growth Rate Forecast by Regions (2018-2025)
- 14.2.3 United States Adhesive Bandages Sales Volume, Revenue and Growth Rate Forecast (2018-2025)
- 14.2.4 Europe Adhesive Bandages Sales Volume, Revenue and Growth Rate Forecast (2018-2025)
- 14.2.5 China Adhesive Bandages Sales Volume, Revenue and Growth Rate Forecast (2018-2025)
- 14.2.6 Japan Adhesive Bandages Sales Volume, Revenue and Growth Rate Forecast (2018-2025)
- 14.2.7 Southeast Asia Adhesive Bandages Sales Volume, Revenue and Growth Rate Forecast (2018-2025)
- 14.2.8 India Adhesive Bandages Sales Volume, Revenue and Growth Rate Forecast (2018-2025)



- 14.3 Global Adhesive Bandages Sales Volume, Revenue and Price Forecast by Type (2018-2025)
 - 14.3.1 Global Adhesive Bandages Sales Forecast by Type (2018-2025)
 - 14.3.2 Global Adhesive Bandages Revenue Forecast by Type (2018-2025)
 - 14.3.3 Global Adhesive Bandages Price Forecast by Type (2018-2025)
- 14.4 Global Adhesive Bandages Sales Volume Forecast by Application (2018-2025)

15 RESEARCH FINDINGS AND CONCLUSION

16 APPENDIX

- 16.1 Methodology/Research Approach
 - 16.1.1 Research Programs/Design
 - 16.1.2 Market Size Estimation
 - 16.1.3 Market Breakdown and Data Triangulation
- 16.2 Data Source
 - 16.2.1 Secondary Sources
- 16.2.2 Primary Sources
- 16.3 Disclaimer

The report requires updating with new data and is sent in 2-3 business days after order is placed.



List Of Tables

LIST OF TABLES AND FIGURES

Figure Product Picture of Adhesive Bandages

Figure Global Adhesive Bandages Sales Volume Comparison (K Units) by Type (2013-2025)

Figure Global Adhesive Bandages Sales Volume Market Share by Type (Product Category) in 2017

Figure Flexible Fabric Bandage Product Picture

Figure Cohesive Fixation Bandage Product Picture

Figure Global Adhesive Bandages Sales Comparison (K Units) by Application (2013-2025)

Figure Global Sales Market Share of Adhesive Bandages by Application in 2017 Figure Aged 0-18 Years Examples

rigule Aged 0-10 Teals Examples

Table Key Downstream Customer in Aged 0-18 Years

Figure Aged 18-40 Years Examples

Table Key Downstream Customer in Aged 18-40 Years

Figure Aged 40-60 Years Examples

Table Key Downstream Customer in Aged 40-60 Years

Figure Over Aged 60 years Examples

Table Key Downstream Customer in Over Aged 60 years

Figure Global Adhesive Bandages Market Size (Million USD) by Regions (2013-2025)

Figure United States Adhesive Bandages Revenue (Million USD) and Growth Rate (2013-2025)

Figure Europe Adhesive Bandages Revenue (Million USD) and Growth Rate (2013-2025)

Figure China Adhesive Bandages Revenue (Million USD) and Growth Rate (2013-2025) Figure Japan Adhesive Bandages Revenue (Million USD) and Growth Rate (2013-2025)

Figure Southeast Asia Adhesive Bandages Revenue (Million USD) and Growth Rate (2013-2025)

Figure India Adhesive Bandages Revenue (Million USD) and Growth Rate (2013-2025) Figure Global Adhesive Bandages Sales Volume (K Units) and Growth Rate (2013-2025)

Figure Global Adhesive Bandages Revenue (Million USD) and Growth Rate (2013-2025)

Figure Global Market Major Players Adhesive Bandages Sales Volume (K Units) (2013-2018)



Table Global Adhesive Bandages Sales (K Units) of Key Players/Suppliers (2013-2018)

Table Global Adhesive Bandages Sales Share by Players/Suppliers (2013-2018)

Figure 2017 Adhesive Bandages Sales Share by Players/Suppliers

Figure 2017 Adhesive Bandages Sales Share by Players/Suppliers

Figure Global Adhesive Bandages Revenue (Million USD) by Players/Suppliers (2013-2018)

Table Global Adhesive Bandages Revenue (Million USD) by Players/Suppliers (2013-2018)

Table Global Adhesive Bandages Revenue Share by Players/Suppliers (2013-2018)

Table 2017 Global Adhesive Bandages Revenue Share by Players

Table 2017 Global Adhesive Bandages Revenue Share by Players

Table Global Adhesive Bandages Sales (K Units) and Market Share by Type (2013-2018)

Table Global Adhesive Bandages Sales Share (K Units) by Type (2013-2018)

Figure Sales Market Share of Adhesive Bandages by Type (2013-2018)

Figure Global Adhesive Bandages Sales Growth Rate by Type (2013-2018)

Table Global Adhesive Bandages Revenue (Million USD) and Market Share by Type (2013-2018)

Table Global Adhesive Bandages Revenue Share by Type (2013-2018)

Figure Revenue Market Share of Adhesive Bandages by Type (2013-2018)

Figure Global Adhesive Bandages Revenue Growth Rate by Type (2013-2018)

Table Global Adhesive Bandages Sales Volume (K Units) and Market Share by Region (2013-2018)

Table Global Adhesive Bandages Sales Share by Region (2013-2018)

Figure Sales Market Share of Adhesive Bandages by Region (2013-2018)

Figure Global Adhesive Bandages Sales Growth Rate by Region in 2017

Table Global Adhesive Bandages Revenue (Million USD) and Market Share by Region (2013-2018)

Table Global Adhesive Bandages Revenue Share (%) by Region (2013-2018)

Figure Revenue Market Share of Adhesive Bandages by Region (2013-2018)

Figure Global Adhesive Bandages Revenue Growth Rate by Region in 2017

Table Global Adhesive Bandages Revenue (Million USD) and Market Share by Region (2013-2018)

Table Global Adhesive Bandages Revenue Share (%) by Region (2013-2018)

Figure Revenue Market Share of Adhesive Bandages by Region (2013-2018)

Figure Global Adhesive Bandages Revenue Market Share by Region in 2017

Table Global Adhesive Bandages Sales Volume (K Units) and Market Share by Application (2013-2018)

Table Global Adhesive Bandages Sales Share (%) by Application (2013-2018)



Figure Sales Market Share of Adhesive Bandages by Application (2013-2018)
Figure Global Adhesive Bandages Sales Market Share by Application (2013-2018)
Figure United States Adhesive Bandages Sales (K Units) and Growth Rate (2013-2018)
Figure United States Adhesive Bandages Revenue (Million USD) and Growth Rate (2013-2018)

Figure United States Adhesive Bandages Sales Price (USD/K Unit) Trend (2013-2018) Table United States Adhesive Bandages Sales Volume (K Units) by Players (2013-2018)

Table United States Adhesive Bandages Sales Volume Market Share by Players (2013-2018)

Figure United States Adhesive Bandages Sales Volume Market Share by Players in 2017

Table United States Adhesive Bandages Sales Volume (K Units) by Type (2013-2018) Table United States Adhesive Bandages Sales Volume Market Share by Type (2013-2018)

Figure United States Adhesive Bandages Sales Volume Market Share by Type in 2017 Table United States Adhesive Bandages Sales Volume (K Units) by Application (2013-2018)

Table United States Adhesive Bandages Sales Volume Market Share by Application (2013-2018)

Figure United States Adhesive Bandages Sales Volume Market Share by Application in 2017

Figure Europe Adhesive Bandages Sales (K Units) and Growth Rate (2013-2018) Figure Europe Adhesive Bandages Revenue (Million USD) and Growth Rate (2013-2018)

Figure Europe Adhesive Bandages Sales Price (USD/K Unit) Trend (2013-2018)
Table Europe Adhesive Bandages Sales Volume (K Units) by Players (2013-2018)
Table Europe Adhesive Bandages Sales Volume Market Share by Players (2013-2018)
Figure Europe Adhesive Bandages Sales Volume Market Share by Players in 2017
Table Europe Adhesive Bandages Sales Volume (K Units) by Type (2013-2018)
Table Europe Adhesive Bandages Sales Volume Market Share by Type (2013-2018)
Figure Europe Adhesive Bandages Sales Volume Market Share by Type in 2017
Table Europe Adhesive Bandages Sales Volume (K Units) by Application (2013-2018)
Table Europe Adhesive Bandages Sales Volume Market Share by Application (2013-2018)

Figure Europe Adhesive Bandages Sales Volume Market Share by Application in 2017
Figure China Adhesive Bandages Sales (K Units) and Growth Rate (2013-2018)
Figure China Adhesive Bandages Revenue (Million USD) and Growth Rate (2013-2018)
Figure China Adhesive Bandages Sales Price (USD/K Unit) Trend (2013-2018)



Table China Adhesive Bandages Sales Volume (K Units) by Players (2013-2018)
Table China Adhesive Bandages Sales Volume Market Share by Players in 2017
Table China Adhesive Bandages Sales Volume Market Share by Players in 2017
Table China Adhesive Bandages Sales Volume (K Units) by Type (2013-2018)
Table China Adhesive Bandages Sales Volume Market Share by Type (2013-2018)
Figure China Adhesive Bandages Sales Volume Market Share by Type in 2017
Table China Adhesive Bandages Sales Volume (K Units) by Application (2013-2018)
Table China Adhesive Bandages Sales Volume Market Share by Application (2013-2018)

Figure China Adhesive Bandages Sales Volume Market Share by Application in 2017 Figure Japan Adhesive Bandages Sales (K Units) and Growth Rate (2013-2018) Figure Japan Adhesive Bandages Revenue (Million USD) and Growth Rate (2013-2018)

Figure Japan Adhesive Bandages Sales Price (USD/K Unit) Trend (2013-2018)
Table Japan Adhesive Bandages Sales Volume (K Units) by Players (2013-2018)
Table Japan Adhesive Bandages Sales Volume Market Share by Players in 2017
Table Japan Adhesive Bandages Sales Volume (K Units) by Type (2013-2018)
Table Japan Adhesive Bandages Sales Volume Market Share by Type (2013-2018)
Table Japan Adhesive Bandages Sales Volume Market Share by Type in 2017
Table Japan Adhesive Bandages Sales Volume (K Units) by Application (2013-2018)
Table Japan Adhesive Bandages Sales Volume Market Share by Application (2013-2018)

Figure Japan Adhesive Bandages Sales Volume Market Share by Application in 2017 Figure Southeast Asia Adhesive Bandages Sales (K Units) and Growth Rate (2013-2018)

Figure Southeast Asia Adhesive Bandages Revenue (Million USD) and Growth Rate (2013-2018)

Figure Southeast Asia Adhesive Bandages Sales Price (USD/K Unit) Trend (2013-2018)

Table Southeast Asia Adhesive Bandages Sales Volume (K Units) by Players (2013-2018)

Table Southeast Asia Adhesive Bandages Sales Volume Market Share by Players (2013-2018)

Figure Southeast Asia Adhesive Bandages Sales Volume Market Share by Players in 2017

Table Southeast Asia Adhesive Bandages Sales Volume (K Units) by Type (2013-2018) Table Southeast Asia Adhesive Bandages Sales Volume Market Share by Type (2013-2018)



Figure Southeast Asia Adhesive Bandages Sales Volume Market Share by Type in 2017

Table Southeast Asia Adhesive Bandages Sales Volume (K Units) by Application (2013-2018)

Table Southeast Asia Adhesive Bandages Sales Volume Market Share by Application (2013-2018)

Figure Southeast Asia Adhesive Bandages Sales Volume Market Share by Application in 2017

Figure India Adhesive Bandages Sales (K Units) and Growth Rate (2013-2018)

Figure India Adhesive Bandages Revenue (Million USD) and Growth Rate (2013-2018)

Figure India Adhesive Bandages Sales Price (USD/K Unit) Trend (2013-2018)

Table India Adhesive Bandages Sales Volume (K Units) by Players (2013-2018)

Table India Adhesive Bandages Sales Volume Market Share by Players (2013-2018)

Figure India Adhesive Bandages Sales Volume Market Share by Players in 2017

Table India Adhesive Bandages Sales Volume (K Units) by Type (2013-2018)

Table India Adhesive Bandages Sales Volume Market Share by Type (2013-2018)

Figure India Adhesive Bandages Sales Volume Market Share by Type in 2017

Table India Adhesive Bandages Sales Volume (K Units) by Application (2013-2018)

Table India Adhesive Bandages Sales Volume Market Share by Application (2013-2018)

Figure India Adhesive Bandages Sales Volume Market Share by Application in 2017 Table Johnson & Johnson Basic Information List

Table Johnson & Johnson Adhesive Bandages Sales (K Units), Revenue (Million USD), Price (USD/K Unit) and Gross Margin (2013-2018)

Figure Johnson & Johnson Adhesive Bandages Sales Growth Rate (2013-2018)

Figure Johnson & Johnson Adhesive Bandages Sales Global Market Share (2013-2018)

Figure Johnson & Johnson Adhesive Bandages Revenue Global Market Share (2013-2018)

Table Beiersdorf Basic Information List

Table Beiersdorf Adhesive Bandages Sales (K Units), Revenue (Million USD), Price (USD/K Unit) and Gross Margin (2013-2018)

Figure Beiersdorf Adhesive Bandages Sales Growth Rate (2013-2018)

Figure Beiersdorf Adhesive Bandages Sales Global Market Share (2013-2018)

Figure Beiersdorf Adhesive Bandages Revenue Global Market Share (2013-2018)

Table 3M Basic Information List

Table 3M Adhesive Bandages Sales (K Units), Revenue (Million USD), Price (USD/K Unit) and Gross Margin (2013-2018)

Figure 3M Adhesive Bandages Sales Growth Rate (2013-2018)



Figure 3M Adhesive Bandages Sales Global Market Share (2013-2018)

Figure 3M Adhesive Bandages Revenue Global Market Share (2013-2018)

Table Medline Industries Basic Information List

Table Medline Industries Adhesive Bandages Sales (K Units), Revenue (Million USD),

Price (USD/K Unit) and Gross Margin (2013-2018)

Figure Medline Industries Adhesive Bandages Sales Growth Rate (2013-2018)

Figure Medline Industries Adhesive Bandages Sales Global Market Share (2013-2018)

Figure Medline Industries Adhesive Bandages Revenue Global Market Share (2013-2018)

Table Smith & Nephew Basic Information List

Table Smith & Nephew Adhesive Bandages Sales (K Units), Revenue (Million USD),

Price (USD/K Unit) and Gross Margin (2013-2018)

Figure Smith & Nephew Adhesive Bandages Sales Growth Rate (2013-2018)

Figure Smith & Nephew Adhesive Bandages Sales Global Market Share (2013-2018)

Figure Smith & Nephew Adhesive Bandages Revenue Global Market Share (2013-2018)

Table Yunnan Baiyao Basic Information List

Table Yunnan Baiyao Adhesive Bandages Sales (K Units), Revenue (Million USD),

Price (USD/K Unit) and Gross Margin (2013-2018)

Figure Yunnan Baiyao Adhesive Bandages Sales Growth Rate (2013-2018)

Figure Yunnan Baiyao Adhesive Bandages Sales Global Market Share (2013-2018

Figure Yunnan Baiyao Adhesive Bandages Revenue Global Market Share (2013-2018)

Table Medtronic Basic Information List

Table Medtronic Adhesive Bandages Sales (K Units), Revenue (Million USD), Price (USD/K Unit) and Gross Margin (2013-2018)

Figure Medtronic Adhesive Bandages Sales Growth Rate (2013-2018)

Figure Medtronic Adhesive Bandages Sales Global Market Share (2013-2018)

Figure Medtronic Adhesive Bandages Revenue Global Market Share (2013-2018)

Table ConvaTec Basic Information List

Table ConvaTec Adhesive Bandages Sales (K Units), Revenue (Million USD), Price (USD/K Unit) and Gross Margin (2013-2018)

Figure ConvaTec Adhesive Bandages Sales Growth Rate (2013-2018)

Figure ConvaTec Adhesive Bandages Sales Global Market Share (2013-2018

Figure ConvaTec Adhesive Bandages Revenue Global Market Share (2013-2018)

Table Lohmann & Rauscher Basic Information List

Table Lohmann & Rauscher Adhesive Bandages Sales (K Units), Revenue (Million USD), Price (USD/K Unit) and Gross Margin (2013-2018)

Figure Lohmann & Rauscher Adhesive Bandages Sales Growth Rate (2013-2018)

Figure Lohmann & Rauscher Adhesive Bandages Sales Global Market Share



(2013-2018)

Figure Lohmann & Rauscher Adhesive Bandages Revenue Global Market Share (2013-2018)

Table Acelity Basic Information List

Table Acelity Adhesive Bandages Sales (K Units), Revenue (Million USD), Price (USD/K Unit) and Gross Margin (2013-2018)

Figure Acelity Adhesive Bandages Sales Growth Rate (2013-2018)

Figure Acelity Adhesive Bandages Sales Global Market Share (2013-2018)

Figure Acelity Adhesive Bandages Revenue Global Market Share (2013-2018)

Table B. Braun Melsungen AG Basic Information List

Table HaiNuo Basic Information List

Table Production Base and Market Concentration Rate of Raw Material

Figure Price Trend of Key Raw Materials

Table Key Suppliers of Raw Materials

Figure Manufacturing Cost Structure of Adhesive Bandages

Figure Manufacturing Process Analysis of Adhesive Bandages

Figure Adhesive Bandages Industrial Chain Analysis

Table Raw Materials Sources of Adhesive Bandages Major Players in 2017

Table Major Buyers of Adhesive Bandages

Table Distributors/Traders List

Figure Global Adhesive Bandages Sales Volume (K Units) and Growth Rate Forecast (2018-2025)

Figure Global Adhesive Bandages Revenue (Million USD) and Growth Rate Forecast (2018-2025)

Figure Global Adhesive Bandages Price (USD/K Unit) and Trend Forecast (2018-2025) Table Global Adhesive Bandages Sales Volume (K Units) Forecast by Regions (2018-2025)

Figure Global Adhesive Bandages Sales Volume Market Share Forecast by Regions (2018-2025)

Figure Global Adhesive Bandages Sales Volume Market Share Forecast by Regions in 2025

Table Global Adhesive Bandages Revenue (Million USD) Forecast by Regions (2018-2025)

Figure Global Adhesive Bandages Revenue Market Share Forecast by Regions (2018-2025)

Figure Global Adhesive Bandages Revenue Market Share Forecast by Regions in 2025 Figure United States Adhesive Bandages Sales Volume (K Units) and Growth Rate Forecast (2018-2025)

Figure United States Adhesive Bandages Revenue (Million USD) and Growth Rate



Forecast (2018-2025)

Figure Europe Adhesive Bandages Sales Volume (K Units) and Growth Rate Forecast (2018-2025)

Figure Europe Adhesive Bandages Revenue and Growth Rate Forecast (2018-2025) Figure China Adhesive Bandages Sales Volume (K Units) and Growth Rate Forecast (2018-2025)

Figure China Adhesive Bandages Revenue (Million USD) and Growth Rate Forecast (2018-2025)

Figure Japan Adhesive Bandages Sales Volume (K Units) and Growth Rate Forecast (2018-2025)

Figure Japan Adhesive Bandages Revenue (Million USD) and Growth Rate Forecast (2018-2025)

Figure Southeast Asia Adhesive Bandages Sales Volume (K Units) and Growth Rate Forecast (2018-2025)

Figure Southeast Asia Adhesive Bandages Revenue (Million USD) and Growth Rate Forecast (2018-2025)

Figure India Adhesive Bandages Sales Volume (K Units) and Growth Rate Forecast (2018-2025)

Figure India Adhesive Bandages Revenue (Million USD) and Growth Rate Forecast (2018-2025)

Table Global Adhesive Bandages Sales (K Units) Forecast by Type (2018-2025) Figure Global Adhesive Bandages Sales Volume Market Share Forecast by Type (2018-2025)

Table Global Adhesive Bandages Revenue (Million USD) Forecast by Type (2018-2025)

Figure Global Adhesive Bandages Revenue Market Share Forecast by Type (2018-2025)

Table Global Adhesive Bandages Price (USD/K Unit) Forecast by Type (2018-2025)

Table Global Adhesive Bandages Sales (K Units) Forecast by Application (2018-2025)

Figure Global Adhesive Bandages Sales Market Share Forecast by Application (2018-2025)

Table Research Programs/Design for This Report

Figure Bottom-up and Top-down Approaches for This Report

Figure Data Triangulation

Table Key Data Information from Secondary Sources

Table Key Data Information from Primary Sources



I would like to order

Product name: Global Adhesive Bandages Sales Market Report 2018
Product link: https://marketpublishers.com/r/G668BC37E0EEN.html

Price: US\$ 4,000.00 (Single User License / Electronic Delivery)

If you want to order Corporate License or Hard Copy, please, contact our Customer

Service:

info@marketpublishers.com

Payment

To pay by Credit Card (Visa, MasterCard, American Express, PayPal), please, click button on product page https://marketpublishers.com/r/G668BC37E0EEN.html

To pay by Wire Transfer, please, fill in your contact details in the form below:

First name:	
Last name:	
Email:	
Company:	
Address:	
City:	
Zip code:	
Country:	
Tel:	
Fax:	
Your message:	
	**All fields are required
	Custumer signature

Please, note that by ordering from marketpublishers.com you are agreeing to our Terms & Conditions at https://marketpublishers.com/docs/terms.html

To place an order via fax simply print this form, fill in the information below and fax the completed form to +44 20 7900 3970