

Europe Industrial Mixer Market Report 2021

https://marketpublishers.com/r/EC1B320026DEN.html

Date: September 2016

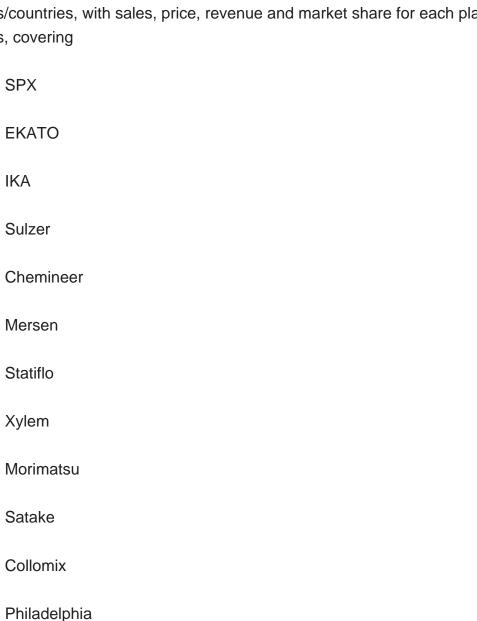
Pages: 102

Price: US\$ 4,900.00 (Single User License)

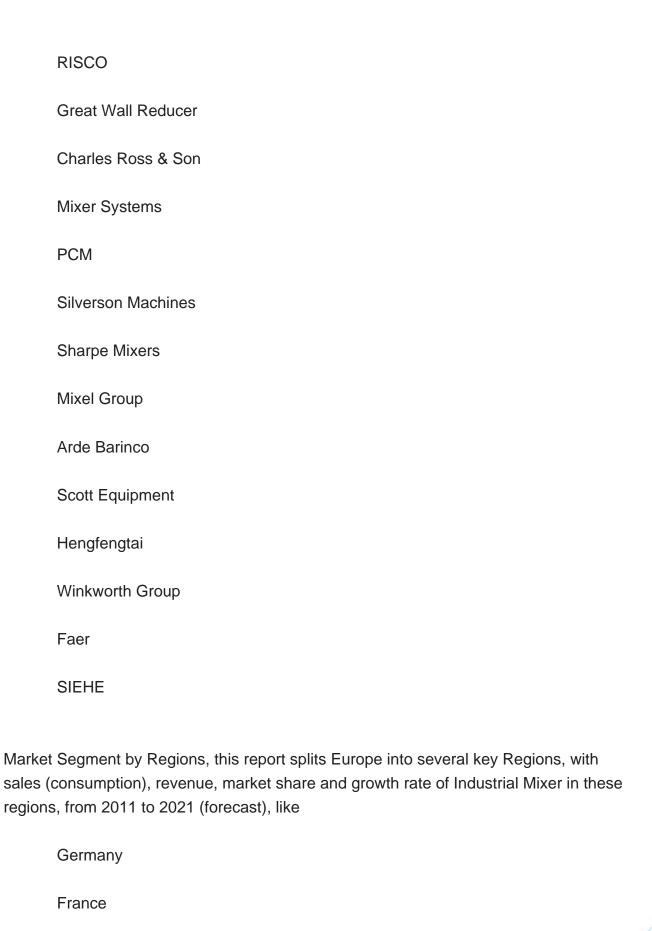
ID: EC1B320026DEN

Abstracts

This report studies sales (consumption) of Industrial Mixer in Europe market, especially in Germany, UK, France, Italy, Spain and Russia, focuses on top players in these regions/countries, with sales, price, revenue and market share for each player in these regions, covering

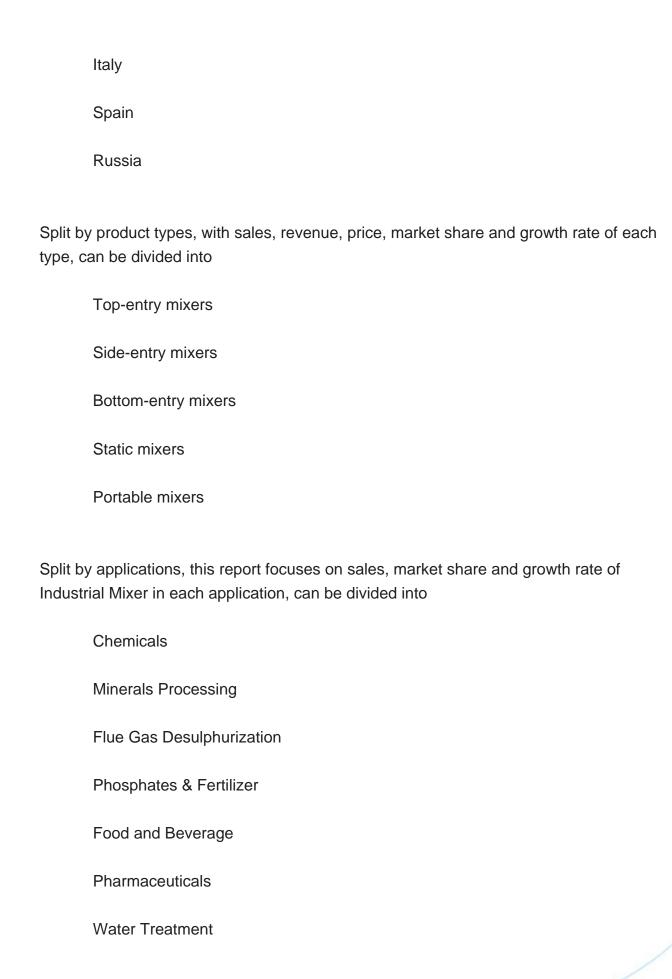






UK







Contents

1 INDUSTRIAL MIXER OVERVIEW

- 1.1 Product Overview and Scope of Industrial Mixer
- 1.2 Classification of Industrial Mixer
 - 1.2.1 Top-entry mixers
 - 1.2.2 Side-entry mixers
 - 1.2.3 Bottom-entry mixers
 - 1.2.4 Static mixers
 - 1.2.5 Portable mixers
- 1.3 Applications of Industrial Mixer
 - 1.3.1 Chemicals
- 1.3.2 Minerals Processing
- 1.3.3 Flue Gas Desulphurization
- 1.3.4 Phosphates & Fertilizer
- 1.3.5 Food and Beverage
- 1.3.6 Pharmaceuticals
- 1.3.7 Water Treatment
- 1.4 Industrial Mixer Market by Regions
- 1.4.1 Germany Status and Prospect (2011-2021)
- 1.4.2 France Status and Prospect (2011-2021)
- 1.4.3 UK Status and Prospect (2011-2021)
- 1.4.4 Italy Status and Prospect (2011-2021)
- 1.4.5 Spain Status and Prospect (2011-2021)
- 1.4.6 Russia Status and Prospect (2011-2021)
- 1.5 Europe Market Size (Value and Volume) of Industrial Mixer (2011-2021)
 - 1.5.1 Europe Industrial Mixer Sales, Revenue and Price (2011-2021)
 - 1.5.2 Europe Industrial Mixer Sales and Growth Rate (2011-2021)
 - 1.5.3 Europe Industrial Mixer Revenue and Growth Rate (2011-2021)

2 EUROPE INDUSTRIAL MIXER BY MANUFACTURERS, TYPE AND APPLICATION

- 2.1 Europe Industrial Mixer Market Competition by Manufacturers
- 2.1.1 Europe Industrial Mixer Sales and Market Share of Key Manufacturers (2015 and 2016)
 - 2.1.2 Europe Industrial Mixer Revenue and Share by Manufacturers (2015 and 2016)
- 2.2 Europe Industrial Mixer (Volume and Value) by Type
 - 2.2.1 Europe Industrial Mixer Sales and Market Share by Type (2011-2021)



- 2.2.2 Europe Industrial Mixer Revenue and Market Share by Type (2011-2021)
- 2.3 Europe Industrial Mixer (Volume and Value) by Regions
 - 2.3.1 Europe Industrial Mixer Sales and Market Share by Regions (2011-2021)
 - 2.3.2 Europe Industrial Mixer Revenue and Market Share by Regions (2011-2021)
- 2.4 Europe Industrial Mixer (Volume) by Application

3 GERMANY INDUSTRIAL MIXER (VOLUME, VALUE AND SALES PRICE)

- 3.1 Germany Industrial Mixer Sales and Value (2011-2021)
 - 3.1.1 Germany Industrial Mixer Sales and Growth Rate (2011-2021)
 - 3.1.2 Germany Industrial Mixer Revenue and Growth Rate (2011-2021)
 - 3.1.3 Germany Industrial Mixer Sales Price Trend (2011-2021)
- 3.2 Germany Industrial Mixer Sales and Market Share by Manufacturers
- 3.3 Germany Industrial Mixer Sales and Market Share by Type
- 3.4 Germany Industrial Mixer Sales and Market Share by Applications

4 UK INDUSTRIAL MIXER (VOLUME, VALUE AND SALES PRICE)

- 4.1 UK Industrial Mixer Sales and Value (2011-2021)
 - 4.1.1 UK Industrial Mixer Sales and Growth Rate (2011-2021)
 - 4.1.2 UK Industrial Mixer Revenue and Growth Rate (2011-2021)
 - 4.1.3 UK Industrial Mixer Sales Price Trend (2011-2021)
- 4.2 UK Industrial Mixer Sales and Market Share by Manufacturers
- 4.3 UK Industrial Mixer Sales and Market Share by Type
- 4.4 UK Industrial Mixer Sales and Market Share by Applications

5 FRANCE INDUSTRIAL MIXER (VOLUME, VALUE AND SALES PRICE)

- 5.1 France Industrial Mixer Sales and Value (2011-2021)
 - 5.1.1 France Industrial Mixer Sales and Growth Rate (2011-2021)
 - 5.1.2 France Industrial Mixer Revenue and Growth Rate (2011-2021)
 - 5.1.3 France Industrial Mixer Sales Price Trend (2011-2021)
- 5.2 France Industrial Mixer Sales and Market Share by Manufacturers
- 5.3 France Industrial Mixer Sales and Market Share by Type
- 5.4 France Industrial Mixer Sales and Market Share by Applications

6 ITALY INDUSTRIAL MIXER (VOLUME, VALUE AND SALES PRICE)

6.1 Italy Industrial Mixer Sales and Value (2011-2021)



- 6.1.1 Italy Industrial Mixer Sales and Growth Rate (2011-2021)
- 6.1.2 Italy Industrial Mixer Revenue and Growth Rate (2011-2021)
- 6.1.3 Italy Industrial Mixer Sales Price Trend (2011-2021)
- 6.2 Italy Industrial Mixer Sales and Market Share by Manufacturers
- 6.3 Italy Industrial Mixer Sales and Market Share by Type
- 6.4 Italy Industrial Mixer Sales and Market Share by Applications

7 RUSSIA INDUSTRIAL MIXER (VOLUME, VALUE AND SALES PRICE)

- 7.1 Russia Industrial Mixer Sales and Value (2011-2021)
 - 7.1.1 Russia Industrial Mixer Sales and Growth Rate (2011-2021)
 - 7.1.2 Russia Industrial Mixer Revenue and Growth Rate (2011-2021)
 - 7.1.3 Russia Industrial Mixer Sales Price Trend (2011-2021)
- 7.2 Russia Industrial Mixer Sales and Market Share by Manufacturers
- 7.3 Russia Industrial Mixer Sales and Market Share by Type
- 7.4 Russia Industrial Mixer Sales and Market Share by Applications

8 SPAIN INDUSTRIAL MIXER (VOLUME, VALUE AND SALES PRICE)

- 8.1 Spain Industrial Mixer Sales and Value (2011-2021)
 - 8.1.1 Spain Industrial Mixer Sales and Growth Rate (2011-2021)
 - 8.1.2 Spain Industrial Mixer Revenue and Growth Rate (2011-2021)
 - 8.1.3 Spain Industrial Mixer Sales Price Trend (2011-2021)
- 8.2 Spain Industrial Mixer Sales and Market Share by Manufacturers
- 8.3 Spain Industrial Mixer Sales and Market Share by Type
- 8.4 Spain Industrial Mixer Sales and Market Share by Applications

9 EUROPE INDUSTRIAL MIXER MANUFACTURERS ANALYSIS

- 9.1 SPX
 - 9.1.1 Company Basic Information, Manufacturing Base and Competitors
 - 9.1.2 Industrial Mixer Product Type and Technology
 - 9.1.2.1 Type
 - 9.1.2.2 Type
 - 9.1.3 Industrial Mixer Sales, Revenue, Price of SPX (2015 and 2016)
- 9.2 EKATO
 - 9.2.1 Company Basic Information, Manufacturing Base and Competitors
 - 9.2.2 Industrial Mixer Product Type and Technology
 - 9.2.2.1 Type



- 9.2.2.2 Type
- 9.2.3 Industrial Mixer Sales, Revenue, Price of EKATO (2015 and 2016)
- 9.3 IKA
- 9.3.1 Company Basic Information, Manufacturing Base and Competitors
- 9.3.2 Industrial Mixer Product Type and Technology
 - 9.3.2.1 Type
 - 9.3.2.2 Type
- 9.3.3 Industrial Mixer Sales, Revenue, Price of IKA (2015 and 2016)
- 9.4 Sulzer
 - 9.4.1 Company Basic Information, Manufacturing Base and Competitors
 - 9.4.2 Industrial Mixer Product Type and Technology
 - 9.4.2.1 Type
 - 9.4.2.2 Type
- 9.4.3 Industrial Mixer Sales, Revenue, Price of Sulzer (2015 and 2016)
- 9.5 Chemineer
 - 9.5.1 Company Basic Information, Manufacturing Base and Competitors
 - 9.5.2 Industrial Mixer Product Type and Technology
 - 9.5.2.1 Type
 - 9.5.2.2 Type
 - 9.5.3 Industrial Mixer Sales, Revenue, Price of Chemineer (2015 and 2016)
- 9.6 Mersen
 - 9.6.1 Company Basic Information, Manufacturing Base and Competitors
 - 9.6.2 Industrial Mixer Product Type and Technology
 - 9.6.2.1 Type
 - 9.6.2.2 Type
 - 9.6.3 Industrial Mixer Sales, Revenue, Price of Mersen (2015 and 2016)
- 9.7 Statiflo
 - 9.7.1 Company Basic Information, Manufacturing Base and Competitors
 - 9.7.2 Industrial Mixer Product Type and Technology
 - 9.7.2.1 Type
 - 9.7.2.2 Type
- 9.7.3 Industrial Mixer Sales, Revenue, Price of Statiflo (2015 and 2016)
- 9.8 Xylem
- 9.8.1 Company Basic Information, Manufacturing Base and Competitors
- 9.8.2 Industrial Mixer Product Type and Technology
 - 9.8.2.1 Type
 - 9.8.2.2 Type
- 9.8.3 Industrial Mixer Sales, Revenue, Price of Xylem (2015 and 2016)
- 9.9 Morimatsu



- 9.9.1 Company Basic Information, Manufacturing Base and Competitors
- 9.9.2 Industrial Mixer Product Type and Technology
 - 9.9.2.1 Type
 - 9.9.2.2 Type
- 9.9.3 Industrial Mixer Sales, Revenue, Price of Morimatsu (2015 and 2016)
- 9.10 Satake
 - 9.10.1 Company Basic Information, Manufacturing Base and Competitors
 - 9.10.2 Industrial Mixer Product Type and Technology
 - 9.10.2.1 Type
 - 9.10.2.2 Type
 - 9.10.3 Industrial Mixer Sales, Revenue, Price of Satake (2015 and 2016)
- 9.11 Collomix
- 9.11.1 Company Basic Information, Manufacturing Base and Competitors
- 9.11.2 Industrial Mixer Product Type and Technology
 - 9.11.2.1 Type
 - 9.11.2.2 Type
- 9.11.3 Industrial Mixer Sales, Revenue, Price of Collomix (2015 and 2016)
- 9.12 Philadelphia
 - 9.12.1 Company Basic Information, Manufacturing Base and Competitors
 - 9.12.2 Industrial Mixer Product Type and Technology
 - 9.12.2.1 Type
 - 9.12.2.2 Type
 - 9.12.3 Industrial Mixer Sales, Revenue, Price of Philadelphia (2015 and 2016)
- **9.13 RISCO**
 - 9.13.1 Company Basic Information, Manufacturing Base and Competitors
 - 9.13.2 Industrial Mixer Product Type and Technology
 - 9.13.2.1 Type
 - 9.13.2.2 Type
 - 9.13.3 Industrial Mixer Sales, Revenue, Price of RISCO (2015 and 2016)
- 9.14 Great Wall Reducer
 - 9.14.1 Company Basic Information, Manufacturing Base and Competitors
 - 9.14.2 Industrial Mixer Product Type and Technology
 - 9.14.2.1 Type
 - 9.14.2.2 Type
 - 9.14.3 Industrial Mixer Sales, Revenue, Price of Great Wall Reducer (2015 and 2016)
- 9.15 Charles Ross & Son
- 9.15.1 Company Basic Information, Manufacturing Base and Competitors
- 9.15.2 Industrial Mixer Product Type and Technology
 - 9.15.2.1 Type



- 9.15.2.2 Type
- 9.15.3 Industrial Mixer Sales, Revenue, Price of Charles Ross & Son (2015 and 2016)
- 9.16 Mixer Systems
 - 9.16.1 Company Basic Information, Manufacturing Base and Competitors
 - 9.16.2 Industrial Mixer Product Type and Technology
 - 9.16.2.1 Type
 - 9.16.2.2 Type
 - 9.16.3 Industrial Mixer Sales, Revenue, Price of Mixer Systems (2015 and 2016)
- 9.17 PCM
 - 9.17.1 Company Basic Information, Manufacturing Base and Competitors
 - 9.17.2 Industrial Mixer Product Type and Technology
 - 9.17.2.1 Type
 - 9.17.2.2 Type
 - 9.17.3 Industrial Mixer Sales, Revenue, Price of PCM (2015 and 2016)
- 9.18 Silverson Machines
 - 9.18.1 Company Basic Information, Manufacturing Base and Competitors
 - 9.18.2 Industrial Mixer Product Type and Technology
 - 9.18.2.1 Type
 - 9.18.2.2 Type
 - 9.18.3 Industrial Mixer Sales, Revenue, Price of Silverson Machines (2015 and 2016)
- 9.19 Sharpe Mixers
 - 9.19.1 Company Basic Information, Manufacturing Base and Competitors
 - 9.19.2 Industrial Mixer Product Type and Technology
 - 9.19.2.1 Type
 - 9.19.2.2 Type
 - 9.19.3 Industrial Mixer Sales, Revenue, Price of Sharpe Mixers (2015 and 2016)
- 9.20 Mixel Group
 - 9.20.1 Company Basic Information, Manufacturing Base and Competitors
 - 9.20.2 Industrial Mixer Product Type and Technology
 - 9.20.2.1 Type
 - 9.20.2.2 Type
 - 9.20.3 Industrial Mixer Sales, Revenue, Price of Mixel Group (2015 and 2016)
- 9.21 Arde Barinco
 - 9.21.1 Company Basic Information, Manufacturing Base and Competitors
 - 9.21.2 Industrial Mixer Product Type and Technology
 - 9.21.2.1 Type
 - 9.21.2.2 Type
 - 9.21.3 Industrial Mixer Sales, Revenue, Price of Arde Barinco (2015 and 2016)
- 9.22 Scott Equipment



- 9.22.1 Company Basic Information, Manufacturing Base and Competitors
- 9.22.2 Industrial Mixer Product Type and Technology
 - 9.22.2.1 Type
 - 9.22.2.2 Type
- 9.22.3 Industrial Mixer Sales, Revenue, Price of Scott Equipment (2015 and 2016)
- 9.23 Hengfengtai
 - 9.23.1 Company Basic Information, Manufacturing Base and Competitors
 - 9.23.2 Industrial Mixer Product Type and Technology
 - 9.23.2.1 Type
 - 9.23.2.2 Type
 - 9.23.3 Industrial Mixer Sales, Revenue, Price of Hengfengtai (2015 and 2016)
- 9.24 Winkworth Group
 - 9.24.1 Company Basic Information, Manufacturing Base and Competitors
 - 9.24.2 Industrial Mixer Product Type and Technology
 - 9.24.2.1 Type
 - 9.24.2.2 Type
- 9.24.3 Industrial Mixer Sales, Revenue, Price of Winkworth Group (2015 and 2016)
- 9.25 Faer
 - 9.25.1 Company Basic Information, Manufacturing Base and Competitors
 - 9.25.2 Industrial Mixer Product Type and Technology
 - 9.25.2.1 Type
 - 9.25.2.2 Type
 - 9.25.3 Industrial Mixer Sales, Revenue, Price of Faer (2015 and 2016)
- **9.26 SIEHE**
 - 9.26.1 Company Basic Information, Manufacturing Base and Competitors
 - 9.26.2 Industrial Mixer Product Type and Technology
 - 9.26.2.1 Type
 - 9.26.2.2 Type
 - 9.26.3 Industrial Mixer Sales, Revenue, Price of SIEHE (2015 and 2016)

10 INDUSTRIAL MIXER TECHNOLOGY AND DEVELOPMENT TREND

- 10.1 Industrial Mixer Technology Analysis
- 10.2 Industrial Mixer Technology Development Trend

11 RESEARCH FINDINGS AND CONCLUSION



List Of Tables

LIST OF TABLES AND FIGURES

Figure Picture of Industrial Mixer

Table Classification of Industrial Mixer

Figure Europe Sales Market Share of Industrial Mixer by Types in 2015

Figure Top-entry mixers Picture

Figure Side-entry mixers Picture

Figure Bottom-entry mixers Picture

Figure Static mixers Picture

Figure Portable mixers Picture

Table Applications of Industrial Mixer

Figure Europe Sales Market Share of Industrial Mixer by Applications in 2015

Figure Chemicals Examples

Figure Minerals Processing Examples

Figure Flue Gas Desulphurization Examples

Figure Phosphates & Fertilizer Examples

Figure Food and Beverage Examples

Figure Pharmaceuticals Examples

Figure Water Treatment Examples

Figure Germany Industrial Mixer Revenue and Growth Rate (2011-2021)

Figure France Industrial Mixer Revenue and Growth Rate (2011-2021)

Figure UK Industrial Mixer Revenue and Growth Rate (2011-2021)

Figure Italy Industrial Mixer Revenue and Growth Rate (2011-2021)

Figure Spain Industrial Mixer Revenue and Growth Rate (2011-2021)

Figure Russia Industrial Mixer Revenue and Growth Rate (2011-2021)

Table Europe Industrial Mixer Sales, Revenue and Price (2011-2021)

Figure Europe Industrial Mixer Sales and Growth Rate (2011-2021)

Figure Europe Industrial Mixer Revenue and Growth Rate (2011-2021)

Table Europe Industrial Mixer Sales of Key Manufacturers (2015 and 2016)

Table Europe Industrial Mixer Sales Share by Manufacturers (2015 and 2016)

Figure 2015 Industrial Mixer Sales Share by Manufacturers

Figure 2016 Industrial Mixer Sales Share by Manufacturers

Table Europe Industrial Mixer Revenue by Manufacturers (2015 and 2016)

Table Europe Industrial Mixer Revenue Share by Manufacturers (2015 and 2016)

Table 2015 Europe Industrial Mixer Revenue Share by Manufacturers

Table 2016 Europe Industrial Mixer Revenue Share by Manufacturers

Table Europe Industrial Mixer Sales and Market Share by Type (2011-2021)



Table Europe Industrial Mixer Sales Share by Type (2011-2021)

Figure Sales Market Share of Industrial Mixer by Type (2011-2021)

Figure Europe Industrial Mixer Sales Growth Rate by Type (2011-2021)

Table Europe Industrial Mixer Revenue and Market Share by Type (2011-2021)

Table Europe Industrial Mixer Revenue Share by Type (2011-2021)

Figure Revenue Market Share of Industrial Mixer by Type (2011-2021)

Figure Europe Industrial Mixer Revenue Growth Rate by Type (2011-2021)

Table Europe Industrial Mixer Sales and Market Share by Regions (2011-2021)

Table Europe Industrial Mixer Sales Share by Regions (2011-2021)

Figure Sales Market Share of Industrial Mixer by Regions (2011-2021)

Figure Europe Industrial Mixer Sales Growth Rate by Regions (2011-2021)

Table Europe Industrial Mixer Revenue and Market Share by Regions (2011-2021)

Table Europe Industrial Mixer Revenue Share by Regions (2011-2021)

Figure Revenue Market Share of Industrial Mixer by Regions (2011-2021)

Figure Europe Industrial Mixer Revenue Growth Rate by Regions (2011-2021)

Table Europe Industrial Mixer Sales and Market Share by Application (2011-2021)

Table Europe Industrial Mixer Sales Share by Application (2011-2021)

Figure Sales Market Share of Industrial Mixer by Application (2011-2021)

Figure Europe Industrial Mixer Sales Growth Rate by Application (2011-2021)

Figure Germany Industrial Mixer Sales and Growth Rate (2011-2021)

Figure Germany Industrial Mixer Revenue and Growth Rate (2011-2021)

Figure Germany Industrial Mixer Sales Price Trend (2011-2021)

Table Germany Industrial Mixer Sales by Manufacturers (2015 and 2016)

Table Germany Industrial Mixer Market Share by Manufacturers (2015 and 2016)

Table Germany Industrial Mixer Sales by Type (2015 and 2016)

Table Germany Industrial Mixer Market Share by Type (2015 and 2016)

Table Germany Industrial Mixer Sales by Applications (2015 and 2016)

Table Germany Industrial Mixer Market Share by Applications (2015 and 2016)

Figure UK Industrial Mixer Sales and Growth Rate (2011-2021)

Figure UK Industrial Mixer Revenue and Growth Rate (2011-2021)

Figure UK Industrial Mixer Sales Price Trend (2011-2021)

Table UK Industrial Mixer Sales by Manufacturers (2015 and 2016)

Table UK Industrial Mixer Market Share by Manufacturers (2015 and 2016)

Table UK Industrial Mixer Sales by Type (2015 and 2016)

Table UK Industrial Mixer Market Share by Type (2015 and 2016)

Table UK Industrial Mixer Sales by Applications (2015 and 2016)

Table UK Industrial Mixer Market Share by Applications (2015 and 2016)

Figure France Industrial Mixer Sales and Growth Rate (2011-2021)

Figure France Industrial Mixer Revenue and Growth Rate (2011-2021)



Figure France Industrial Mixer Sales Price Trend (2011-2021)

Table France Industrial Mixer Sales by Manufacturers (2015 and 2016)

Table France Industrial Mixer Market Share by Manufacturers (2015 and 2016)

Table France Industrial Mixer Sales by Type (2015 and 2016)

Table France Industrial Mixer Market Share by Type (2015 and 2016)

Table France Industrial Mixer Sales by Applications (2015 and 2016)

Table France Industrial Mixer Market Share by Applications (2015 and 2016)

Figure Italy Industrial Mixer Sales and Growth Rate (2011-2021)

Figure Italy Industrial Mixer Revenue and Growth Rate (2011-2021)

Figure Italy Industrial Mixer Sales Price Trend (2011-2021)

Table Italy Industrial Mixer Sales by Manufacturers (2015 and 2016)

Table Italy Industrial Mixer Market Share by Manufacturers (2015 and 2016)

Table Italy Industrial Mixer Sales by Type (2015 and 2016)

Table Italy Industrial Mixer Market Share by Type (2015 and 2016)

Table Italy Industrial Mixer Sales by Applications (2015 and 2016)

Table Italy Industrial Mixer Market Share by Applications (2015 and 2016)

Figure Russia Industrial Mixer Sales and Growth Rate (2011-2021)

Figure Russia Industrial Mixer Revenue and Growth Rate (2011-2021)

Figure Russia Industrial Mixer Sales Price Trend (2011-2021)

Table Russia Industrial Mixer Sales by Manufacturers (2015 and 2016)

Table Russia Industrial Mixer Market Share by Manufacturers (2015 and 2016)

Table Russia Industrial Mixer Sales by Type (2015 and 2016)

Table Russia Industrial Mixer Market Share by Type (2015 and 2016)

Table Russia Industrial Mixer Sales by Applications (2015 and 2016)

Table Russia Industrial Mixer Market Share by Applications (2015 and 2016)

Figure Spain Industrial Mixer Sales and Growth Rate (2011-2021)

Figure Spain Industrial Mixer Revenue and Growth Rate (2011-2021)

Figure Spain Industrial Mixer Sales Price Trend (2011-2021)

Table Spain Industrial Mixer Sales by Manufacturers (2015 and 2016)

Table Spain Industrial Mixer Market Share by Manufacturers (2015 and 2016)

Table Spain Industrial Mixer Sales by Type (2015 and 2016)

Table Spain Industrial Mixer Market Share by Type (2015 and 2016)

Table Spain Industrial Mixer Sales by Applications (2015 and 2016)

Table Spain Industrial Mixer Market Share by Applications (2015 and 2016)

Table SPX Basic Information List

Table Industrial Mixer Sales, Revenue, Price of SPX (2015 and 2016)

Table EKATO Basic Information List

Table Industrial Mixer Sales, Revenue, Price of EKATO (2015 and 2016)

Table IKA Basic Information List



Table Industrial Mixer Sales, Revenue, Price of IKA (2015 and 2016)

Table Sulzer Basic Information List

Table Industrial Mixer Sales, Revenue, Price of Sulzer (2015 and 2016)

Table Chemineer Basic Information List

Table Industrial Mixer Sales, Revenue, Price of Chemineer (2015 and 2016)

Table Mersen Basic Information List

Table Industrial Mixer Sales, Revenue, Price of Mersen (2015 and 2016)

Table Statiflo Basic Information List

Table Industrial Mixer Sales, Revenue, Price of Statiflo (2015 and 2016)

Table Xylem Basic Information List

Table Industrial Mixer Sales, Revenue, Price of Xylem (2015 and 2016)

Table Morimatsu Basic Information List

Table Industrial Mixer Sales, Revenue, Price of Morimatsu (2015 and 2016)

Table Satake Basic Information List

Table Industrial Mixer Sales, Revenue, Price of Satake (2015 and 2016)

Table Mersen Basic Information List



I would like to order

Product name: Europe Industrial Mixer Market Report 2021

Product link: https://marketpublishers.com/r/EC1B320026DEN.html

Price: US\$ 4,900.00 (Single User License / Electronic Delivery)

If you want to order Corporate License or Hard Copy, please, contact our Customer

Service:

info@marketpublishers.com

Payment

First name: Last name:

To pay by Credit Card (Visa, MasterCard, American Express, PayPal), please, click button on product page https://marketpublishers.com/r/EC1B320026DEN.html

To pay by Wire Transfer, please, fill in your contact details in the form below:

Email:	
Company:	
Address:	
City:	
Zip code:	
Country:	
Tel:	
Fax:	
Your message:	
	**All fields are required
	Custumer signature

Please, note that by ordering from marketpublishers.com you are agreeing to our Terms & Conditions at https://marketpublishers.com/docs/terms.html

To place an order via fax simply print this form, fill in the information below and fax the completed form to +44 20 7900 3970