

Global Purlins and Side Rails Market Report 2019 - Market Size, Share, Price, Trend and Forecast

https://marketpublishers.com/r/GFC9387BF7E9PEN.html

Date: May 2019

Pages: 148

Price: US\$ 4,000.00 (Single User License)

ID: GFC9387BF7E9PEN

Abstracts

The global market size of Purlins and Side Rails is \$XX million in 2018 with XX CAGR from 2014 to 2018, and it is expected to reach \$XX million by the end of 2024 with a CAGR of XX% from 2019 to 2024.

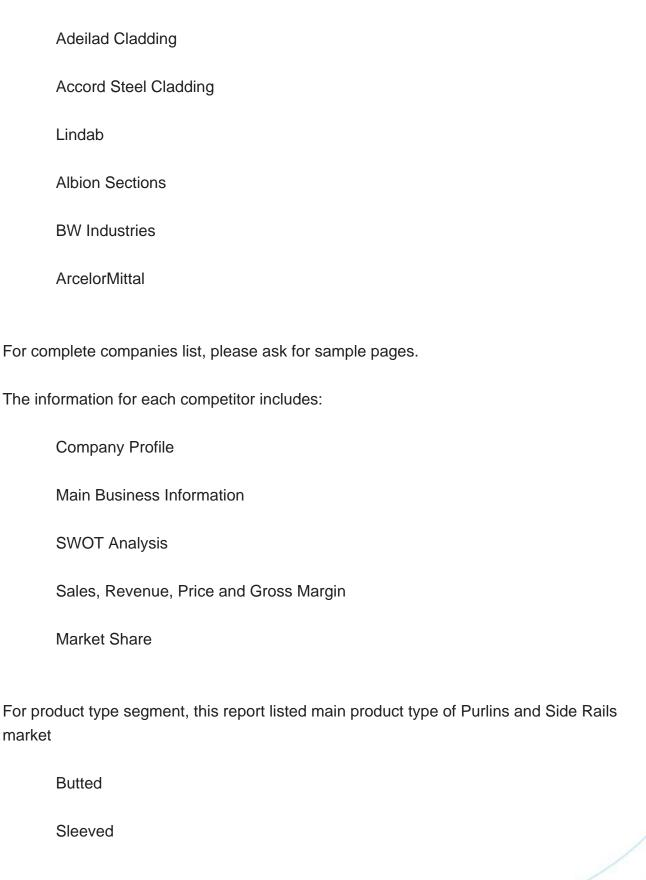
Global Purlins and Side Rails Market Report 2019 - Market Size, Share, Price, Trend and Forecast is a professional and in-depth study on the current state of the global Purlins and Side Rails industry. The key insights of the report:

- 1. The report provides key statistics on the market status of the Purlins and Side Rails manufacturers and is a valuable source of guidance and direction for companies and individuals interested in the industry.
- 2. The report provides a basic overview of the industry including its definition, applications and manufacturing technology.
- 3. The report presents the company profile, product specifications, capacity, production value, and 2013-2018 market shares for key vendors.
- 4. The total market is further divided by company, by country, and by application/type for the competitive landscape analysis.
- 5. The report estimates 2019-2024 market development trends of Purlins and Side Rails industry.
- 6. Analysis of upstream raw materials, downstream demand, and current market dynamics is also carried out
- 7. The report makes some important proposals for a new project of Purlins and Side Rails Industry before evaluating its feasibility.

There are 4 key segments covered in this report: competitor segment, product type segment, end use/application segment and geography segment.

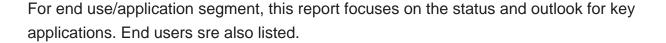


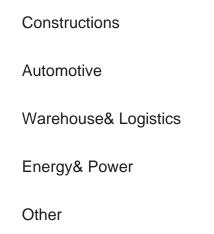
For competitor segment, the report includes global key players of Purlins and Side Rails as well as some small players. At least 10 companies are included:





Double Span





For geography segment, regional supply, application-wise and type-wise demand, major players, price is presented from 2013 to 2023. This report covers following regions:

North America

South America

Asia & Pacific

Europe

MEA (Middle East and Africa)

The key countries in each region are taken into consideration as well, such as United States, China, Japan, India, Korea, ASEAN, Germany, France, UK, Italy, Spain, CIS, and Brazil etc.

Reasons to Purchase this Report:

Analyzing the outlook of the market with the recent trends and SWOT analysis



Market dynamics scenario, along with growth opportunities of the market in the years to come

Market segmentation analysis including qualitative and quantitative research incorporating the impact of economic and non-economic aspects

Regional and country level analysis integrating the demand and supply forces that are influencing the growth of the market.

Market value (USD Million) and volume (Units Million) data for each segment and sub-segment

Competitive landscape involving the market share of major players, along with the new projects and strategies adopted by players in the past five years

Comprehensive company profiles covering the product offerings, key financial information, recent developments, SWOT analysis, and strategies employed by the major market players

1-year analyst support, along with the data support in excel format.

We also can offer customized report to fulfill special requirements of our clients. Regional and Countries report can be provided as well.



Contents

CHAPTER 1 EXECUTIVE SUMMARY

CHAPTER 2 ABBREVIATION AND ACRONYMS

CHAPTER 3 PREFACE

- 3.1 Research Scope
- 3.2 Research Methodology
 - 3.2.1 Primary Sources
 - 3.2.2 Secondary Sources
 - 3.2.3 Assumptions

CHAPTER 4 MARKET LANDSCAPE

- 4.1 Market Overview
- 4.2 Classification/Types
- 4.3 Application/End Users

CHAPTER 5 MARKET TREND ANALYSIS

- 5.1 Introduction
- 5.2 Drivers
- 5.3 Restraints
- 5.4 Opportunities
- 5.5 Threats

CHAPTER 6 INDUSTRY CHAIN ANALYSIS

- 6.1 Upstream/Suppliers Analysis
- 6.2 Purlins and Side Rails Analysis
 - 6.2.1 Technology Analysis
 - 6.2.2 Cost Analysis
 - 6.2.3 Market Channel Analysis
- 6.3 Downstream Buyers/End Users

CHAPTER 7 LATEST MARKET DYNAMICS



- 7.1 Latest News
- 7.2 Merger and Acquisition
- 7.3 Planned/Future Project
- 7.4 Policy Dynamics

CHAPTER 8 TRADING ANALYSIS

- 8.1 Export of Purlins and Side Rails by Region
- 8.2 Import of Purlins and Side Rails by Region
- 8.3 Balance of Trade

CHAPTER 9 HISTORICAL AND CURRENT PURLINS AND SIDE RAILS IN NORTH AMERICA (2013-2018)

- 9.1 Purlins and Side Rails Supply
- 9.2 Purlins and Side Rails Demand by End Use
- 9.3 Competition by Players/Suppliers
- 9.4 Type Segmentation and Price
- 9.5 Key Countries Analysis
 - 9.5.1 US
 - 9.5.2 Canada
 - 9.5.3 Mexico

CHAPTER 10 HISTORICAL AND CURRENT PURLINS AND SIDE RAILS IN SOUTH AMERICA (2013-2018)

- 10.1 Purlins and Side Rails Supply
- 10.2 Purlins and Side Rails Demand by End Use
- 10.3 Competition by Players/Suppliers
- 10.4 Type Segmentation and Price
- 10.5 Key Countries Analysis
 - 10.5.1 Brazil
 - 10.5.2 Argentina
 - 10.5.3 Chile
 - 10.5.4 Peru

CHAPTER 11 HISTORICAL AND CURRENT PURLINS AND SIDE RAILS IN ASIA & PACIFIC (2013-2018)



- 11.1 Purlins and Side Rails Supply
- 11.2 Purlins and Side Rails Demand by End Use
- 11.3 Competition by Players/Suppliers
- 11.4 Type Segmentation and Price
- 11.5 Key Countries Analysis
 - 11.5.1 China
 - 11.5.2 India
 - 11.5.3 Japan
 - 11.5.4 South Korea
 - 11.5.5 ASEAN
 - 11.5.6 Australia

CHAPTER 12 HISTORICAL AND CURRENT PURLINS AND SIDE RAILS IN EUROPE (2013-2018)

- 12.1 Purlins and Side Rails Supply
- 12.2 Purlins and Side Rails Demand by End Use
- 12.3 Competition by Players/Suppliers
- 12.4 Type Segmentation and Price
- 12.5 Key Countries Analysis
 - 12.5.1 Germany
 - 12.5.2 France
 - 12.5.3 UK
 - 12.5.4 Italy
 - 12.5.5 Spain
 - 12.5.6 Belgium
 - 12.5.7 Netherlands
 - 12.5.8 Austria
 - 12.5.9 Poland
 - 12.5.10 Russia

CHAPTER 13 HISTORICAL AND CURRENT PURLINS AND SIDE RAILS IN MEA (2013-2018)

- 13.1 Purlins and Side Rails Supply
- 13.2 Purlins and Side Rails Demand by End Use
- 13.3 Competition by Players/Suppliers
- 13.4 Type Segmentation and Price
- 13.5 Key Countries Analysis



- 13.5.1 Egypt
- 13.5.2 Iran
- 13.5.3 Israel
- 13.5.4 South Africa
- 13.5.5 GCC
- 13.5.6 Turkey

CHAPTER 14 SUMMARY FOR GLOBAL PURLINS AND SIDE RAILS (2013-2018)

- 14.1 Purlins and Side Rails Supply
- 14.2 Purlins and Side Rails Demand by End Use
- 14.3 Competition by Players/Suppliers
- 14.4 Type Segmentation and Price

CHAPTER 15 GLOBAL PURLINS AND SIDE RAILS FORECAST (2019-2023)

- 15.1 Purlins and Side Rails Supply Forecast
- 15.2 Purlins and Side Rails Demand Forecast
- 15.3 Competition by Players/Suppliers
- 15.4 Type Segmentation and Price Forecast

CHAPTER 16 ANALYSIS OF GLOBAL KEY VENDORS

- 16.1 Adeilad Cladding
 - 16.1.1 Company Profile
 - 16.1.2 Main Business and Purlins and Side Rails Information
 - 16.1.3 SWOT Analysis of Adeilad Cladding
- 16.1.4 Adeilad Cladding Purlins and Side Rails Sales, Revenue, Price and Gross

Margin (2014-2019)

- 16.2 Accord Steel Cladding
 - 16.2.1 Company Profile
 - 16.2.2 Main Business and Purlins and Side Rails Information
 - 16.2.3 SWOT Analysis of Accord Steel Cladding
- 16.2.4 Accord Steel Cladding Purlins and Side Rails Sales, Revenue, Price and Gross Margin (2014-2019)
- 16.3 Lindab
 - 16.3.1 Company Profile
 - 16.3.2 Main Business and Purlins and Side Rails Information
 - 16.3.3 SWOT Analysis of Lindab



- 16.3.4 Lindab Purlins and Side Rails Sales, Revenue, Price and Gross Margin (2014-2019)
- 16.4 Albion Sections
 - 16.4.1 Company Profile
 - 16.4.2 Main Business and Purlins and Side Rails Information
 - 16.4.3 SWOT Analysis of Albion Sections
- 16.4.4 Albion Sections Purlins and Side Rails Sales, Revenue, Price and Gross Margin (2014-2019)
- 16.5 BW Industries
- 16.5.1 Company Profile
- 16.5.2 Main Business and Purlins and Side Rails Information
- 16.5.3 SWOT Analysis of BW Industries
- 16.5.4 BW Industries Purlins and Side Rails Sales, Revenue, Price and Gross Margin (2014-2019)
- 16.6 ArcelorMittal
 - 16.6.1 Company Profile
 - 16.6.2 Main Business and Purlins and Side Rails Information
 - 16.6.3 SWOT Analysis of ArcelorMittal
- 16.6.4 ArcelorMittal Purlins and Side Rails Sales, Revenue, Price and Gross Margin (2014-2019)
- 16.7 Atlas Ward
 - 16.7.1 Company Profile
 - 16.7.2 Main Business and Purlins and Side Rails Information
 - 16.7.3 SWOT Analysis of Atlas Ward
- 16.7.4 Atlas Ward Purlins and Side Rails Sales, Revenue, Price and Gross Margin (2014-2019)



Tables & Figures

TABLES AND FIGURES

Table Abbreviation and Acronyms List

Table Research Scope of Purlins and Side Rails Report

Table Primary Sources of Purlins and Side Rails Report

Table Secondary Sources of Purlins and Side Rails Report

Table Major Assumptions of Purlins and Side Rails Report

Figure Purlins and Side Rails Picture

Table Purlins and Side Rails Classification

Table Purlins and Side Rails Applications List

Table Drivers of Purlins and Side Rails Market

Table Restraints of Purlins and Side Rails Market

Table Opportunities of Purlins and Side Rails Market

Table Threats of Purlins and Side Rails Market

Table Raw Materials Suppliers List

Table Different Production Methods of Purlins and Side Rails

Table Cost Structure Analysis of Purlins and Side Rails

Table Key End Users List

Table Latest News of Purlins and Side Rails Market

Table Merger and Acquisition List

Table Planned/Future Project of Purlins and Side Rails Market

Table Policy of Purlins and Side Rails Market

Table 2014-2024 Regional Export of Purlins and Side Rails

Table 2014-2024 Regional Import of Purlins and Side Rails

Table 2014-2024 Regional Trade Balance

Figure 2014-2024 Regional Trade Balance

Table 2014-2024 North America Purlins and Side Rails Market Size (M USD) and Market Volume (Tons) List

Figure 2014-2024 North America Purlins and Side Rails Market Size (M USD) and CAGR

Figure 2014-2024 North America Purlins and Side Rails Market Volume (Tons) and CAGR

Table 2014-2024 North America Purlins and Side Rails Demand (Tons) List by Application

Table 2014-2019 North America Purlins and Side Rails Key Players Sales (Tons) List Table 2014-2019 North America Purlins and Side Rails Key Players Market Share List Table 2014-2024 North America Purlins and Side Rails Demand (Tons) List by Type



Table 2014-2019 North America Purlins and Side Rails Price (USD/Ton) List by Type Table 2014-2024 US Purlins and Side Rails Market Size (M USD) and Market Volume (Tons) List

Table 2014-2024 US Purlins and Side Rails Import & Export (Tons) List Table 2014-2024 Canada Purlins and Side Rails Market Size (M USD) and Market Volume (Tons) List

Table 2014-2024 Canada Purlins and Side Rails Import & Export (Tons) List Table 2014-2024 Mexico Purlins and Side Rails Market Size (M USD) and Market Volume (Tons) List

Table 2014-2024 Mexico Purlins and Side Rails Import & Export (Tons) List Table 2014-2024 South America Purlins and Side Rails Market Size (M USD) and Market Volume (Tons) List

Figure 2014-2024 South America Purlins and Side Rails Market Size (M USD) and CAGR

Figure 2014-2024 South America Purlins and Side Rails Market Volume (Tons) and CAGR

Table 2014-2024 South America Purlins and Side Rails Demand (Tons) List by Application

Table 2014-2019 South America Purlins and Side Rails Key Players Sales (Tons) List Table 2014-2019 South America Purlins and Side Rails Key Players Market Share List Table 2014-2024 South America Purlins and Side Rails Demand (Tons) List by Type Table 2014-2019 South America Purlins and Side Rails Price (USD/Ton) List by Type Table 2014-2024 Brazil Purlins and Side Rails Market Size (M USD) and Market Volume (Tons) List

Table 2014-2024 Brazil Purlins and Side Rails Import & Export (Tons) List Table 2014-2024 Argentina Purlins and Side Rails Market Size (M USD) and Market Volume (Tons) List

Table 2014-2024 Argentina Purlins and Side Rails Import & Export (Tons) List Table 2014-2024 Chile Purlins and Side Rails Market Size (M USD) and Market Volume (Tons) List

Table 2014-2024 Chile Purlins and Side Rails Import & Export (Tons) List Table 2014-2024 Peru Purlins and Side Rails Market Size (M USD) and Market Volume (Tons) List

Table 2014-2024 Peru Purlins and Side Rails Import & Export (Tons) List Table 2014-2024 Asia & Pacific Purlins and Side Rails Market Size (M USD) and Market Volume (Tons) List

Figure 2014-2024 Asia & Pacific Purlins and Side Rails Market Size (M USD) and CAGR

Figure 2014-2024 Asia & Pacific Purlins and Side Rails Market Volume (Tons) and



CAGR

Table 2014-2024 Asia & Pacific Purlins and Side Rails Demand (Tons) List by Application

Table 2014-2019 Asia & Pacific Purlins and Side Rails Key Players Sales (Tons) List

Table 2014-2019 Asia & Pacific Purlins and Side Rails Key Players Market Share List

Table 2014-2024 Asia & Pacific Purlins and Side Rails Demand (Tons) List by Type

Table 2014-2019 Asia & Pacific Purlins and Side Rails Price (USD/Ton) List by Type

Table 2014-2024 China Purlins and Side Rails Market Size (M USD) and Market Volume (Tons) List

Table 2014-2024 China Purlins and Side Rails Import & Export (Tons) List

Table 2014-2024 India Purlins and Side Rails Market Size (M USD) and Market Volume (Tons) List

Table 2014-2024 India Purlins and Side Rails Import & Export (Tons) List

Table 2014-2024 Japan Purlins and Side Rails Market Size (M USD) and Market Volume (Tons) List

Table 2014-2024 Japan Purlins and Side Rails Import & Export (Tons) List

Table 2014-2024 South Korea Purlins and Side Rails Market Size (M USD) and Market Volume (Tons) List

Table 2014-2024 South Korea Purlins and Side Rails Import & Export (Tons) List

Table 2014-2024 ASEAN Purlins and Side Rails Market Size (M USD) List

Table 2014-2024 ASEAN Purlins and Side Rails Market Volume (Tons) List

Table 2014-2024 ASEAN Purlins and Side Rails Import (Tons) List

Table 2014-2024 ASEAN Purlins and Side Rails Export (Tons) List

Table 2014-2024 Australia Purlins and Side Rails Market Size (M USD) and Market Volume (Tons) List

Table 2014-2024 Australia Purlins and Side Rails Import & Export (Tons) List

Table 2014-2024 Europe Purlins and Side Rails Market Size (M USD) and Market Volume (Tons) List

Figure 2014-2024 Europe Purlins and Side Rails Market Size (M USD) and CAGR

Figure 2014-2024 Europe Purlins and Side Rails Market Volume (Tons) and CAGR

Table 2014-2024 Europe Purlins and Side Rails Demand (Tons) List by Application

Table 2014-2019 Europe Purlins and Side Rails Key Players Sales (Tons) List

Table 2014-2019 Europe Purlins and Side Rails Key Players Market Share List

Table 2014-2024 Europe Purlins and Side Rails Demand (Tons) List by Type

Table 2014-2019 Europe Purlins and Side Rails Price (USD/Ton) List by Type

Table 2014-2024 Germany Purlins and Side Rails Market Size (M USD) and Market

Volume (Tons) List

Table 2014-2024 Germany Purlins and Side Rails Import & Export (Tons) List

Table 2014-2024 France Purlins and Side Rails Market Size (M USD) and Market



Volume (Tons) List

Volume (Tons) List

Table 2014-2024 France Purlins and Side Rails Import & Export (Tons) List Table 2014-2024 UK Purlins and Side Rails Market Size (M USD) and Market Volume (Tons) List

Table 2014-2024 UK Purlins and Side Rails Import & Export (Tons) List Table 2014-2024 Italy Purlins and Side Rails Market Size (M USD) and Market Volume (Tons) List

Table 2014-2024 Italy Purlins and Side Rails Import & Export (Tons) List Table 2014-2024 Spain Purlins and Side Rails Market Size (M USD) and Market Volume (Tons) List

Table 2014-2024 Spain Purlins and Side Rails Import & Export (Tons) List Table 2014-2024 Belgium Purlins and Side Rails Market Size (M USD) and Market Volume (Tons) List

Table 2014-2024 Belgium Purlins and Side Rails Import & Export (Tons) List Table 2014-2024 Netherlands Purlins and Side Rails Market Size (M USD) and Market Volume (Tons) List

Table 2014-2024 Netherlands Purlins and Side Rails Import & Export (Tons) List Table 2014-2024 Austria Purlins and Side Rails Market Size (M USD) and Market Volume (Tons) List

Table 2014-2024 Austria Purlins and Side Rails Import & Export (Tons) List Table 2014-2024 Poland Purlins and Side Rails Market Size (M USD) and Market Volume (Tons) List

Table 2014-2024 Poland Purlins and Side Rails Import & Export (Tons) List Table 2014-2024 Russia Purlins and Side Rails Market Size (M USD) and Market Volume (Tons) List

Table 2014-2024 Russia Purlins and Side Rails Import & Export (Tons) List Table 2014-2024 MEA Purlins and Side Rails Market Size (M USD) and Market Volume (Tons) List

Figure 2014-2024 MEA Purlins and Side Rails Market Size (M USD) and CAGR Figure 2014-2024 MEA Purlins and Side Rails Market Volume (Tons) and CAGR Table 2014-2024 MEA Purlins and Side Rails Demand (Tons) List by Application Table 2014-2019 MEA Purlins and Side Rails Key Players Sales (Tons) List Table 2014-2019 MEA Purlins and Side Rails Key Players Market Share List Table 2014-2024 MEA Purlins and Side Rails Demand (Tons) List by Type Table 2014-2019 MEA Purlins and Side Rails Price (USD/Ton) List by Type Table 2014-2024 Egypt Purlins and Side Rails Market Size (M USD) and Market

Table 2014-2024 Egypt Purlins and Side Rails Import & Export (Tons) List Table 2014-2024 Iran Purlins and Side Rails Market Size (M USD) and Market Volume



(Tons) List

Table 2014-2024 Iran Purlins and Side Rails Import & Export (Tons) List Table 2014-2024 Israel Purlins and Side Rails Market Size (M USD) and Market Volume (Tons) List

Table 2014-2024 Israel Purlins and Side Rails Import & Export (Tons) List Table 2014-2024 South Africa Purlins and Side Rails Market Size (M USD) and Market Volume (Tons) List

Table 2014-2024 South Africa Purlins and Side Rails Import & Export (Tons) List Table 2014-2024 GCC Purlins and Side Rails Market Size (M USD) and Market Volume (Tons) List

Table 2014-2024 GCC Purlins and Side Rails Import & Export (Tons) List Table 2014-2024 Turkey Purlins and Side Rails Market Size (M USD) and Market Volume (Tons) List

Table 2014-2024 Turkey Purlins and Side Rails Import & Export (Tons) List Table 2014-2019 Global Purlins and Side Rails Market Size (M USD) List by Region Table 2014-2019 Global Purlins and Side Rails Market Size Share List by Region Table 2014-2019 Global Purlins and Side Rails Market Volume (Tons) List by Region Table 2014-2019 Global Purlins and Side Rails Market Volume Share List by Region Table 2014-2019 Global Purlins and Side Rails Demand (Tons) List by Application Table 2014-2019 Global Purlins and Side Rails Demand Market Share List by Application

Table 2014-2019 Global Purlins and Side Rails Capacity (Tons) List
Table 2014-2019 Global Purlins and Side Rails Key Vendors Capacity Share List
Table 2014-2019 Global Purlins and Side Rails Key Vendors Production (Tons) List
Table 2014-2019 Global Purlins and Side Rails Key Vendors Production Share List
Figure 2014-2019 Global Purlins and Side Rails Capacity Production and Growth Rate
Table 2014-2019 Global Purlins and Side Rails Key Vendors Production Value (M USD)
List

Figure 2014-2019 Global Purlins and Side Rails Production Value (M USD) and Growth Rate

Table 2014-2019 Global Purlins and Side Rails Key Vendors Production Value Share List

Table 2014-2019 Global Purlins and Side Rails Demand (Tons) List by Type
Table 2014-2019 Global Purlins and Side Rails Demand Market Share List by Type
Table 2014-2019 Regional Purlins and Side Rails Price (USD/Ton) List
Table 2019-2024 Global Purlins and Side Rails Market Size (M USD) List by Region
Table 2019-2024 Global Purlins and Side Rails Market Size Share List by Region
Table 2019-2024 Global Purlins and Side Rails Market Volume (Tons) List by Region
Table 2019-2024 Global Purlins and Side Rails Market Volume Share List by Region



Table 2019-2024 Global Purlins and Side Rails Demand (Tons) List by Application Table 2019-2024 Global Purlins and Side Rails Demand Market Share List by Application

Table 2019-2024 Global Purlins and Side Rails Capacity (Tons) List

Table 2019-2024 Global Purlins and Side Rails Key Vendors Capacity Share List

Table 2019-2024 Global Purlins and Side Rails Key Vendors Production (Tons) List

Table 2019-2024 Global Purlins and Side Rails Key Vendors Production Share List

Figure 2019-2024 Global Purlins and Side Rails Capacity Production and Growth Rate

Table 2019-2024 Global Purlins and Side Rails Key Vendors Production Value (M USD) List

Figure 2019-2024 Global Purlins and Side Rails Production Value (M USD) and Growth Rate

Table 2019-2024 Global Purlins and Side Rails Key Vendors Production Value Share List

Table 2019-2024 Global Purlins and Side Rails Demand (Tons) List by Type

Table 2019-2024 Global Purlins and Side Rails Demand Market Share List by Type

Table 2019-2024 Regional Purlins and Side Rails Price (USD/Ton) List

Table Adeilad Cladding Information List

Table SWOT Analysis of Adeilad Cladding

Table 2014-2019 Adeilad Cladding Purlins and Side Rails Product Capacity Production (Tons) Price Cost (USD/Ton) Production Value (M USD) List

Figure 2014-2019 Adeilad Cladding Purlins and Side Rails Capacity Production (Tons) and Growth Rate

Figure 2014-2019 Adeilad Cladding Purlins and Side Rails Market Share

Table Accord Steel Cladding Information List

Table SWOT Analysis of Accord Steel Cladding

Table 2014-2019 Accord Steel Cladding Purlins and Side Rails Product Capacity

Production (Tons) Price Cost (USD/Ton) Production Value (M USD) List

Figure 2014-2019 Accord Steel Cladding Purlins and Side Rails Capacity Production (Tons) and Growth Rate

Figure 2014-2019 Accord Steel Cladding Purlins and Side Rails Market Share

Table Lindab Information List

Table SWOT Analysis of Lindab

Table 2014-2019 Lindab Purlins and Side Rails Product Capacity Production (Tons)

Price Cost (USD/Ton) Production Value (M USD) List

Figure 2014-2019 Lindab Purlins and Side Rails Capacity Production (Tons) and Growth Rate

Figure 2014-2019 Lindab Purlins and Side Rails Market Share

Table Albion Sections Information List



Table SWOT Analysis of Albion Sections

Table 2014-2019 Albion Sections Purlins and Side Rails Product Capacity Production (Tons) Price Cost (USD/Ton) Production Value (M USD) List

Figure 2014-2019 Albion Sections Purlins and Side Rails Capacity Production (Tons) and Growth Rate

Figure 2014-2019 Albion Sections Purlins and Side Rails Market Share

Table BW Industries Information List

Table SWOT Analysis of BW Industries

Table 2014-2019 BW Industries Purlins and Side Rails Product Capacity Production

(Tons) Price Cost (USD/Ton) Production Value (M USD) List

Figure 2014-2019 BW Industries Purlins and Side Rails Capacity Production (Tons) and Growth Rate

Figure 2014-2019 BW Industries Purlins and Side Rails Market Share

Table ArcelorMittal Information List

Table SWOT Analysis of ArcelorMittal

Table 2014-2019 ArcelorMittal Purlins and Side Rails Product Capacity Production

(Tons) Price Cost (USD/Ton) Production Value (M USD) List

Figure 2014-2019 ArcelorMittal Purlins and Side Rails Capacity Production (Tons) and Growth Rate

Figure 2014-2019 ArcelorMittal Purlins and Side Rails Market Share

Table Atlas Ward Information List

Table SWOT Analysis of Atlas Ward

Table 2014-2019 Atlas Ward Purlins and Side Rails Product Capacity Production (Tons)

Price Cost (USD/Ton) Production Value (M USD) List

Figure 2014-2019 Atlas Ward Purlins and Side Rails Capacity Production (Tons) and Growth Rate

Figure 2014-2019 Atlas Ward Purlins and Side Rails Market Share



I would like to order

Product name: Global Purlins and Side Rails Market Report 2019 - Market Size, Share, Price, Trend and

Forecast

Product link: https://marketpublishers.com/r/GFC9387BF7E9PEN.html

Price: US\$ 4,000.00 (Single User License / Electronic Delivery)

If you want to order Corporate License or Hard Copy, please, contact our Customer

Service:

info@marketpublishers.com

Payment

First name:

To pay by Credit Card (Visa, MasterCard, American Express, PayPal), please, click button on product page https://marketpublishers.com/r/GFC9387BF7E9PEN.html

To pay by Wire Transfer, please, fill in your contact details in the form below:

Last name:	
Email:	
Company:	
Address:	
City:	
Zip code:	
Country:	
Tel:	
Fax:	
Your message:	
	**All fields are required
	Custumer signature

Please, note that by ordering from marketpublishers.com you are agreeing to our Terms & Conditions at https://marketpublishers.com/docs/terms.html

To place an order via fax simply print this form, fill in the information below and fax the completed form to +44 20 7900 3970



