

Global Polyproypylene Carbonates Market Report 2019 - Market Size, Share, Price, Trend and Forecast

https://marketpublishers.com/r/G197CDE297DCPEN.html

Date: June 2019

Pages: 140

Price: US\$ 4,000.00 (Single User License)

ID: G197CDE297DCPEN

Abstracts

The global market size of Polyproypylene Carbonates is \$XX million in 2018 with XX CAGR from 2014 to 2018, and it is expected to reach \$XX million by the end of 2024 with a CAGR of XX% from 2019 to 2024.

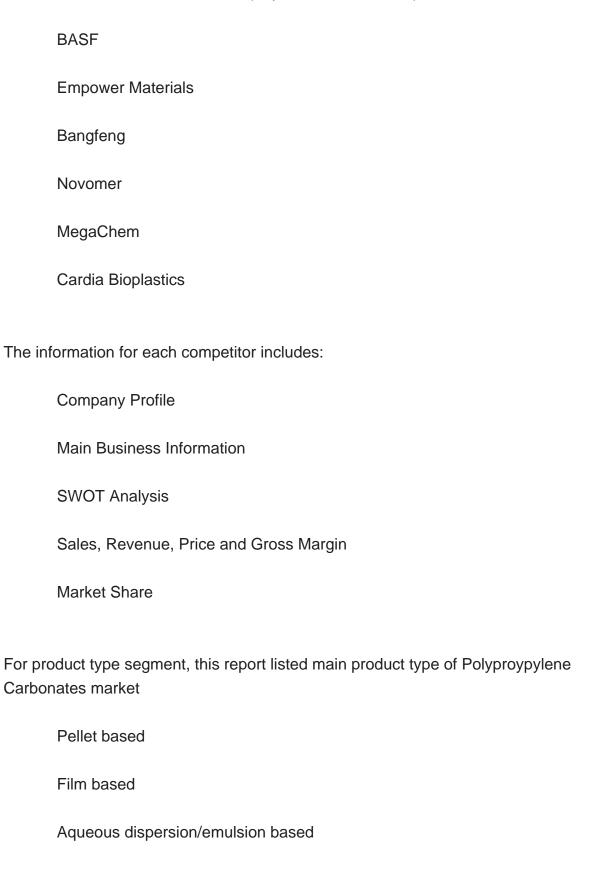
Global Polyproypylene Carbonates Market Report 2019 - Market Size, Share, Price, Trend and Forecast is a professional and in-depth study on the current state of the global Polyproypylene Carbonates industry. The key insights of the report:

- 1. The report provides key statistics on the market status of the Polyproypylene Carbonates manufacturers and is a valuable source of guidance and direction for companies and individuals interested in the industry.
- 2. The report provides a basic overview of the industry including its definition, applications and manufacturing technology.
- 3. The report presents the company profile, product specifications, capacity, production value, and 2013-2018 market shares for key vendors.
- 4. The total market is further divided by company, by country, and by application/type for the competitive landscape analysis.
- 5. The report estimates 2019-2024 market development trends of Polyproypylene Carbonates industry.
- 6. Analysis of upstream raw materials, downstream demand, and current market dynamics is also carried out
- 7. The report makes some important proposals for a new project of Polyproypylene Carbonates Industry before evaluating its feasibility.

There are 4 key segments covered in this report: competitor segment, product type segment, end use/application segment and geography segment.

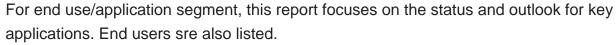


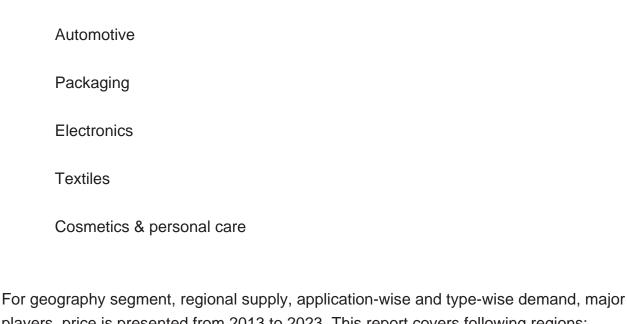
For competitor segment, the report includes global key players of Polyproypylene Carbonates as well as some small players. At least 6 companies are included:





Foam based





players, price is presented from 2013 to 2023. This report covers following regions:

North America

South America

Asia & Pacific

Europe

MEA (Middle East and Africa)

The key countries in each region are taken into consideration as well, such as United States, China, Japan, India, Korea, ASEAN, Germany, France, UK, Italy, Spain, CIS, and Brazil etc.

Reasons to Purchase this Report:

Analyzing the outlook of the market with the recent trends and SWOT analysis



Market dynamics scenario, along with growth opportunities of the market in the years to come

Market segmentation analysis including qualitative and quantitative research incorporating the impact of economic and non-economic aspects

Regional and country level analysis integrating the demand and supply forces that are influencing the growth of the market.

Market value (USD Million) and volume (Units Million) data for each segment and sub-segment

Competitive landscape involving the market share of major players, along with the new projects and strategies adopted by players in the past five years

Comprehensive company profiles covering the product offerings, key financial information, recent developments, SWOT analysis, and strategies employed by the major market players

1-year analyst support, along with the data support in excel format.

We also can offer customized report to fulfill special requirements of our clients. Regional and Countries report can be provided as well.



Contents

CHAPTER 1 EXECUTIVE SUMMARY

CHAPTER 2 ABBREVIATION AND ACRONYMS

CHAPTER 3 PREFACE

- 3.1 Research Scope
- 3.2 Research Methodology
 - 3.2.1 Primary Sources
 - 3.2.2 Secondary Sources
 - 3.2.3 Assumptions

CHAPTER 4 MARKET LANDSCAPE

- 4.1 Market Overview
- 4.2 Classification/Types
- 4.3 Application/End Users

CHAPTER 5 MARKET TREND ANALYSIS

- 5.1 Introduction
- 5.2 Drivers
- 5.3 Restraints
- 5.4 Opportunities
- 5.5 Threats

CHAPTER 6 INDUSTRY CHAIN ANALYSIS

- 6.1 Upstream/Suppliers Analysis
- 6.2 Polyproypylene Carbonates Analysis
 - 6.2.1 Technology Analysis
 - 6.2.2 Cost Analysis
 - 6.2.3 Market Channel Analysis
- 6.3 Downstream Buyers/End Users

CHAPTER 7 LATEST MARKET DYNAMICS



- 7.1 Latest News
- 7.2 Merger and Acquisition
- 7.3 Planned/Future Project
- 7.4 Policy Dynamics

CHAPTER 8 TRADING ANALYSIS

- 8.1 Export of Polyproypylene Carbonates by Region
- 8.2 Import of Polyproypylene Carbonates by Region
- 8.3 Balance of Trade

CHAPTER 9 HISTORICAL AND CURRENT POLYPROYPYLENE CARBONATES IN NORTH AMERICA (2013-2018)

- 9.1 Polyproypylene Carbonates Supply
- 9.2 Polyproypylene Carbonates Demand by End Use
- 9.3 Competition by Players/Suppliers
- 9.4 Type Segmentation and Price
- 9.5 Key Countries Analysis
 - 9.5.1 US
 - 9.5.2 Canada
 - 9.5.3 Mexico

CHAPTER 10 HISTORICAL AND CURRENT POLYPROYPYLENE CARBONATES IN SOUTH AMERICA (2013-2018)

- 10.1 Polyproypylene Carbonates Supply
- 10.2 Polyproypylene Carbonates Demand by End Use
- 10.3 Competition by Players/Suppliers
- 10.4 Type Segmentation and Price
- 10.5 Key Countries Analysis
 - 10.5.1 Brazil
 - 10.5.2 Argentina
 - 10.5.3 Chile
 - 10.5.4 Peru

CHAPTER 11 HISTORICAL AND CURRENT POLYPROYPYLENE CARBONATES IN ASIA & PACIFIC (2013-2018)



- 11.1 Polyproypylene Carbonates Supply
- 11.2 Polyproypylene Carbonates Demand by End Use
- 11.3 Competition by Players/Suppliers
- 11.4 Type Segmentation and Price
- 11.5 Key Countries Analysis
 - 11.5.1 China
 - 11.5.2 India
 - 11.5.3 Japan
 - 11.5.4 South Korea
 - 11.5.5 ASEAN
 - 11.5.6 Australia

CHAPTER 12 HISTORICAL AND CURRENT POLYPROYPYLENE CARBONATES IN EUROPE (2013-2018)

- 12.1 Polyproypylene Carbonates Supply
- 12.2 Polyproypylene Carbonates Demand by End Use
- 12.3 Competition by Players/Suppliers
- 12.4 Type Segmentation and Price
- 12.5 Key Countries Analysis
 - 12.5.1 Germany
 - 12.5.2 France
 - 12.5.3 UK
 - 12.5.4 Italy
 - 12.5.5 Spain
 - 12.5.6 Belgium
 - 12.5.7 Netherlands
 - 12.5.8 Austria
 - 12.5.9 Poland
 - 12.5.10 Russia

CHAPTER 13 HISTORICAL AND CURRENT POLYPROYPYLENE CARBONATES IN MEA (2013-2018)

- 13.1 Polyproypylene Carbonates Supply
- 13.2 Polyproypylene Carbonates Demand by End Use
- 13.3 Competition by Players/Suppliers
- 13.4 Type Segmentation and Price
- 13.5 Key Countries Analysis



- 13.5.1 Egypt
- 13.5.2 Iran
- 13.5.3 Israel
- 13.5.4 South Africa
- 13.5.5 GCC
- 13.5.6 Turkey

CHAPTER 14 SUMMARY FOR GLOBAL POLYPROYPYLENE CARBONATES (2013-2018)

- 14.1 Polyproypylene Carbonates Supply
- 14.2 Polyproypylene Carbonates Demand by End Use
- 14.3 Competition by Players/Suppliers
- 14.4 Type Segmentation and Price

CHAPTER 15 GLOBAL POLYPROYPYLENE CARBONATES FORECAST (2019-2023)

- 15.1 Polyproypylene Carbonates Supply Forecast
- 15.2 Polyproypylene Carbonates Demand Forecast
- 15.3 Competition by Players/Suppliers
- 15.4 Type Segmentation and Price Forecast

CHAPTER 16 ANALYSIS OF GLOBAL KEY VENDORS

- 16.1 BASF
 - 16.1.1 Company Profile
 - 16.1.2 Main Business and Polyproypylene Carbonates Information
 - 16.1.3 SWOT Analysis of BASF
- 16.1.4 BASF Polyproypylene Carbonates Sales, Revenue, Price and Gross Margin (2014-2019)
- 16.2 Empower Materials
 - 16.2.1 Company Profile
 - 16.2.2 Main Business and Polyproypylene Carbonates Information
 - 16.2.3 SWOT Analysis of Empower Materials
- 16.2.4 Empower Materials Polyproypylene Carbonates Sales, Revenue, Price and Gross Margin (2014-2019)
- 16.3 Bangfeng
 - 16.3.1 Company Profile



- 16.3.2 Main Business and Polyproypylene Carbonates Information
- 16.3.3 SWOT Analysis of Bangfeng
- 16.3.4 Bangfeng Polyproypylene Carbonates Sales, Revenue, Price and Gross Margin (2014-2019)
- 16.4 Novomer
 - 16.4.1 Company Profile
 - 16.4.2 Main Business and Polyproypylene Carbonates Information
 - 16.4.3 SWOT Analysis of Novomer
- 16.4.4 Novomer Polyproypylene Carbonates Sales, Revenue, Price and Gross Margin (2014-2019)
- 16.5 MegaChem
- 16.5.1 Company Profile
- 16.5.2 Main Business and Polyproypylene Carbonates Information
- 16.5.3 SWOT Analysis of MegaChem
- 16.5.4 MegaChem Polyproypylene Carbonates Sales, Revenue, Price and Gross Margin (2014-2019)
- 16.6 Cardia Bioplastics
 - 16.6.1 Company Profile
 - 16.6.2 Main Business and Polyproypylene Carbonates Information
 - 16.6.3 SWOT Analysis of Cardia Bioplastics
- 16.6.4 Cardia Bioplastics Polyproypylene Carbonates Sales, Revenue, Price and Gross Margin (2014-2019)
- 16.7 Company G
 - 16.7.1 Company Profile
 - 16.7.2 Main Business and Polyproypylene Carbonates Information
 - 16.7.3 SWOT Analysis of Company G
- 16.7.4 Company G Polyproypylene Carbonates Sales, Revenue, Price and Gross Margin (2014-2019)



Tables & Figures

TABLES AND FIGURES

Table Abbreviation and Acronyms List

Table Research Scope of Polyproypylene Carbonates Report

Table Primary Sources of Polyproypylene Carbonates Report

Table Secondary Sources of Polyproypylene Carbonates Report

Table Major Assumptions of Polyproypylene Carbonates Report

Figure Polyproypylene Carbonates Picture

Table Polyproypylene Carbonates Classification

Table Polyproypylene Carbonates Applications List

Table Drivers of Polyproypylene Carbonates Market

Table Restraints of Polyproypylene Carbonates Market

Table Opportunities of Polyproypylene Carbonates Market

Table Threats of Polyproypylene Carbonates Market

Table Raw Materials Suppliers List

Table Different Production Methods of Polyproypylene Carbonates

Table Cost Structure Analysis of Polyproypylene Carbonates

Table Key End Users List

Table Latest News of Polyproypylene Carbonates Market

Table Merger and Acquisition List

Table Planned/Future Project of Polyproypylene Carbonates Market

Table Policy of Polyproypylene Carbonates Market

Table 2014-2024 Regional Export of Polyproypylene Carbonates

Table 2014-2024 Regional Import of Polyproypylene Carbonates

Table 2014-2024 Regional Trade Balance

Figure 2014-2024 Regional Trade Balance

Table 2014-2024 North America Polyproypylene Carbonates Market Size (M USD) and Market Volume (Tons) List

Figure 2014-2024 North America Polyproypylene Carbonates Market Size (M USD) and CAGR

Figure 2014-2024 North America Polyproypylene Carbonates Market Volume (Tons) and CAGR

Table 2014-2024 North America Polyproypylene Carbonates Demand (Tons) List by Application

Table 2014-2019 North America Polyproypylene Carbonates Key Players Sales (Tons) List

Table 2014-2019 North America Polyproypylene Carbonates Key Players Market Share



List

Table 2014-2024 North America Polyproypylene Carbonates Demand (Tons) List by Type

Table 2014-2019 North America Polyproypylene Carbonates Price (USD/Ton) List by Type

Table 2014-2024 US Polyproypylene Carbonates Market Size (M USD) and Market Volume (Tons) List

Table 2014-2024 US Polyproypylene Carbonates Import & Export (Tons) List

Table 2014-2024 Canada Polyproypylene Carbonates Market Size (M USD) and Market Volume (Tons) List

Table 2014-2024 Canada Polyproypylene Carbonates Import & Export (Tons) List Table 2014-2024 Mexico Polyproypylene Carbonates Market Size (M USD) and Market Volume (Tons) List

Table 2014-2024 Mexico Polyproypylene Carbonates Import & Export (Tons) List Table 2014-2024 South America Polyproypylene Carbonates Market Size (M USD) and Market Volume (Tons) List

Figure 2014-2024 South America Polyproypylene Carbonates Market Size (M USD) and CAGR

Figure 2014-2024 South America Polyproypylene Carbonates Market Volume (Tons) and CAGR

Table 2014-2024 South America Polyproypylene Carbonates Demand (Tons) List by Application

Table 2014-2019 South America Polyproypylene Carbonates Key Players Sales (Tons) List

Table 2014-2019 South America Polyproypylene Carbonates Key Players Market Share List

Table 2014-2024 South America Polyproypylene Carbonates Demand (Tons) List by Type

Table 2014-2019 South America Polyproypylene Carbonates Price (USD/Ton) List by Type

Table 2014-2024 Brazil Polyproypylene Carbonates Market Size (M USD) and Market Volume (Tons) List

Table 2014-2024 Brazil Polyproypylene Carbonates Import & Export (Tons) List Table 2014-2024 Argentina Polyproypylene Carbonates Market Size (M USD) and Market Volume (Tons) List

Table 2014-2024 Argentina Polyproypylene Carbonates Import & Export (Tons) List Table 2014-2024 Chile Polyproypylene Carbonates Market Size (M USD) and Market Volume (Tons) List

Table 2014-2024 Chile Polyproypylene Carbonates Import & Export (Tons) List



Table 2014-2024 Peru Polyproypylene Carbonates Market Size (M USD) and Market Volume (Tons) List

Table 2014-2024 Peru Polyproypylene Carbonates Import & Export (Tons) List Table 2014-2024 Asia & Pacific Polyproypylene Carbonates Market Size (M USD) and Market Volume (Tons) List

Figure 2014-2024 Asia & Pacific Polyproypylene Carbonates Market Size (M USD) and CAGR

Figure 2014-2024 Asia & Pacific Polyproypylene Carbonates Market Volume (Tons) and CAGR

Table 2014-2024 Asia & Pacific Polyproypylene Carbonates Demand (Tons) List by Application

Table 2014-2019 Asia & Pacific Polyproypylene Carbonates Key Players Sales (Tons) List

Table 2014-2019 Asia & Pacific Polyproypylene Carbonates Key Players Market Share List

Table 2014-2024 Asia & Pacific Polyproypylene Carbonates Demand (Tons) List by Type

Table 2014-2019 Asia & Pacific Polyproypylene Carbonates Price (USD/Ton) List by Type

Table 2014-2024 China Polyproypylene Carbonates Market Size (M USD) and Market Volume (Tons) List

Table 2014-2024 China Polyproypylene Carbonates Import & Export (Tons) List Table 2014-2024 India Polyproypylene Carbonates Market Size (M USD) and Market Volume (Tons) List

Table 2014-2024 India Polyproypylene Carbonates Import & Export (Tons) List Table 2014-2024 Japan Polyproypylene Carbonates Market Size (M USD) and Market Volume (Tons) List

Table 2014-2024 Japan Polyproypylene Carbonates Import & Export (Tons) List Table 2014-2024 South Korea Polyproypylene Carbonates Market Size (M USD) and Market Volume (Tons) List

Table 2014-2024 South Korea Polyproypylene Carbonates Import & Export (Tons) List

Table 2014-2024 ASEAN Polyproypylene Carbonates Market Size (M USD) List

Table 2014-2024 ASEAN Polyproypylene Carbonates Market Volume (Tons) List

Table 2014-2024 ASEAN Polyproypylene Carbonates Import (Tons) List

Table 2014-2024 ASEAN Polyproypylene Carbonates Export (Tons) List

Table 2014-2024 Australia Polyproypylene Carbonates Market Size (M USD) and Market Volume (Tons) List

Table 2014-2024 Australia Polyproypylene Carbonates Import & Export (Tons) List Table 2014-2024 Europe Polyproypylene Carbonates Market Size (M USD) and Market



Volume (Tons) List

Figure 2014-2024 Europe Polyproypylene Carbonates Market Size (M USD) and CAGR Figure 2014-2024 Europe Polyproypylene Carbonates Market Volume (Tons) and CAGR

Table 2014-2024 Europe Polyproypylene Carbonates Demand (Tons) List by Application

Table 2014-2019 Europe Polyproypylene Carbonates Key Players Sales (Tons) List Table 2014-2019 Europe Polyproypylene Carbonates Key Players Market Share List Table 2014-2024 Europe Polyproypylene Carbonates Demand (Tons) List by Type Table 2014-2019 Europe Polyproypylene Carbonates Price (USD/Ton) List by Type Table 2014-2024 Germany Polyproypylene Carbonates Market Size (M USD) and Market Volume (Tons) List

Table 2014-2024 Germany Polyproypylene Carbonates Import & Export (Tons) List Table 2014-2024 France Polyproypylene Carbonates Market Size (M USD) and Market Volume (Tons) List

Table 2014-2024 France Polyproypylene Carbonates Import & Export (Tons) List Table 2014-2024 UK Polyproypylene Carbonates Market Size (M USD) and Market Volume (Tons) List

Table 2014-2024 UK Polyproypylene Carbonates Import & Export (Tons) List Table 2014-2024 Italy Polyproypylene Carbonates Market Size (M USD) and Market Volume (Tons) List

Table 2014-2024 Italy Polyproypylene Carbonates Import & Export (Tons) List Table 2014-2024 Spain Polyproypylene Carbonates Market Size (M USD) and Market Volume (Tons) List

Table 2014-2024 Spain Polyproypylene Carbonates Import & Export (Tons) List Table 2014-2024 Belgium Polyproypylene Carbonates Market Size (M USD) and Market Volume (Tons) List

Table 2014-2024 Belgium Polyproypylene Carbonates Import & Export (Tons) List Table 2014-2024 Netherlands Polyproypylene Carbonates Market Size (M USD) and Market Volume (Tons) List

Table 2014-2024 Netherlands Polyproypylene Carbonates Import & Export (Tons) List Table 2014-2024 Austria Polyproypylene Carbonates Market Size (M USD) and Market Volume (Tons) List

Table 2014-2024 Austria Polyproypylene Carbonates Import & Export (Tons) List Table 2014-2024 Poland Polyproypylene Carbonates Market Size (M USD) and Market Volume (Tons) List

Table 2014-2024 Poland Polyproypylene Carbonates Import & Export (Tons) List Table 2014-2024 Russia Polyproypylene Carbonates Market Size (M USD) and Market Volume (Tons) List



Table 2014-2024 Russia Polyproypylene Carbonates Import & Export (Tons) List Table 2014-2024 MEA Polyproypylene Carbonates Market Size (M USD) and Market Volume (Tons) List

Figure 2014-2024 MEA Polyproypylene Carbonates Market Size (M USD) and CAGR Figure 2014-2024 MEA Polyproypylene Carbonates Market Volume (Tons) and CAGR Table 2014-2024 MEA Polyproypylene Carbonates Demand (Tons) List by Application Table 2014-2019 MEA Polyproypylene Carbonates Key Players Sales (Tons) List Table 2014-2019 MEA Polyproypylene Carbonates Key Players Market Share List Table 2014-2024 MEA Polyproypylene Carbonates Demand (Tons) List by Type Table 2014-2019 MEA Polyproypylene Carbonates Price (USD/Ton) List by Type Table 2014-2024 Egypt Polyproypylene Carbonates Market Size (M USD) and Market Volume (Tons) List

Table 2014-2024 Egypt Polyproypylene Carbonates Import & Export (Tons) List Table 2014-2024 Iran Polyproypylene Carbonates Market Size (M USD) and Market Volume (Tons) List

Table 2014-2024 Iran Polyproypylene Carbonates Import & Export (Tons) List Table 2014-2024 Israel Polyproypylene Carbonates Market Size (M USD) and Market Volume (Tons) List

Table 2014-2024 Israel Polyproypylene Carbonates Import & Export (Tons) List Table 2014-2024 South Africa Polyproypylene Carbonates Market Size (M USD) and Market Volume (Tons) List

Table 2014-2024 South Africa Polyproypylene Carbonates Import & Export (Tons) List Table 2014-2024 GCC Polyproypylene Carbonates Market Size (M USD) and Market Volume (Tons) List

Table 2014-2024 GCC Polyproypylene Carbonates Import & Export (Tons) List Table 2014-2024 Turkey Polyproypylene Carbonates Market Size (M USD) and Market Volume (Tons) List

Table 2014-2024 Turkey Polyproypylene Carbonates Import & Export (Tons) List Table 2014-2019 Global Polyproypylene Carbonates Market Size (M USD) List by Region

Table 2014-2019 Global Polyproypylene Carbonates Market Size Share List by Region Table 2014-2019 Global Polyproypylene Carbonates Market Volume (Tons) List by Region

Table 2014-2019 Global Polyproypylene Carbonates Market Volume Share List by Region

Table 2014-2019 Global Polyproypylene Carbonates Demand (Tons) List by Application Table 2014-2019 Global Polyproypylene Carbonates Demand Market Share List by Application

Table 2014-2019 Global Polyproypylene Carbonates Capacity (Tons) List



Table 2014-2019 Global Polyproypylene Carbonates Key Vendors Capacity Share List Table 2014-2019 Global Polyproypylene Carbonates Key Vendors Production (Tons) List

Table 2014-2019 Global Polyproypylene Carbonates Key Vendors Production Share List

Figure 2014-2019 Global Polyproypylene Carbonates Capacity Production and Growth Rate

Table 2014-2019 Global Polyproypylene Carbonates Key Vendors Production Value (M USD) List

Figure 2014-2019 Global Polyproypylene Carbonates Production Value (M USD) and Growth Rate

Table 2014-2019 Global Polyproypylene Carbonates Key Vendors Production Value Share List

Table 2014-2019 Global Polyproypylene Carbonates Demand (Tons) List by Type Table 2014-2019 Global Polyproypylene Carbonates Demand Market Share List by Type

Table 2014-2019 Regional Polyproypylene Carbonates Price (USD/Ton) List Table 2019-2024 Global Polyproypylene Carbonates Market Size (M USD) List by Region

Table 2019-2024 Global Polyproypylene Carbonates Market Size Share List by Region Table 2019-2024 Global Polyproypylene Carbonates Market Volume (Tons) List by Region

Table 2019-2024 Global Polyproypylene Carbonates Market Volume Share List by Region

Table 2019-2024 Global Polyproypylene Carbonates Demand (Tons) List by Application Table 2019-2024 Global Polyproypylene Carbonates Demand Market Share List by Application

Table 2019-2024 Global Polyproypylene Carbonates Capacity (Tons) List Table 2019-2024 Global Polyproypylene Carbonates Key Vendors Capacity Share List Table 2019-2024 Global Polyproypylene Carbonates Key Vendors Production (Tons) List

Table 2019-2024 Global Polyproypylene Carbonates Key Vendors Production Share List

Figure 2019-2024 Global Polyproypylene Carbonates Capacity Production and Growth Rate

Table 2019-2024 Global Polyproypylene Carbonates Key Vendors Production Value (M USD) List

Figure 2019-2024 Global Polyproypylene Carbonates Production Value (M USD) and Growth Rate



Table 2019-2024 Global Polyproypylene Carbonates Key Vendors Production Value Share List

Table 2019-2024 Global Polyproypylene Carbonates Demand (Tons) List by Type Table 2019-2024 Global Polyproypylene Carbonates Demand Market Share List by Type

Table 2019-2024 Regional Polyproypylene Carbonates Price (USD/Ton) List

Table BASF Information List

Table SWOT Analysis of BASF

Table 2014-2019 BASF Polyproypylene Carbonates Product Capacity Production

(Tons) Price Cost (USD/Ton) Production Value (M USD) List

Figure 2014-2019 BASF Polyproypylene Carbonates Capacity Production (Tons) and Growth Rate

Figure 2014-2019 BASF Polyproypylene Carbonates Market Share

Table Empower Materials Information List

Table SWOT Analysis of Empower Materials

Table 2014-2019 Empower Materials Polyproypylene Carbonates Product Capacity

Production (Tons) Price Cost (USD/Ton) Production Value (M USD) List

Figure 2014-2019 Empower Materials Polyproypylene Carbonates Capacity Production (Tons) and Growth Rate

Figure 2014-2019 Empower Materials Polyproypylene Carbonates Market Share

Table Bangfeng Information List

Table SWOT Analysis of Bangfeng

Table 2014-2019 Bangfeng Polyproypylene Carbonates Product Capacity Production (Tons) Price Cost (USD/Ton) Production Value (M USD) List

Figure 2014-2019 Bangfeng Polyproypylene Carbonates Capacity Production (Tons) and Growth Rate

Figure 2014-2019 Bangfeng Polyproypylene Carbonates Market Share

Table Novomer Information List

Table SWOT Analysis of Novomer

Table 2014-2019 Novomer Polyproypylene Carbonates Product Capacity Production (Tons) Price Cost (USD/Ton) Production Value (M USD) List

Figure 2014-2019 Novomer Polyproypylene Carbonates Capacity Production (Tons) and Growth Rate

Figure 2014-2019 Novomer Polyproypylene Carbonates Market Share

Table MegaChem Information List

Table SWOT Analysis of MegaChem

Table 2014-2019 MegaChem Polyproypylene Carbonates Product Capacity Production (Tons) Price Cost (USD/Ton) Production Value (M USD) List

Figure 2014-2019 MegaChem Polyproypylene Carbonates Capacity Production (Tons)



and Growth Rate

Figure 2014-2019 MegaChem Polyproypylene Carbonates Market Share

Table Cardia Bioplastics Information List

Table SWOT Analysis of Cardia Bioplastics

Table 2014-2019 Cardia Bioplastics Polyproypylene Carbonates Product Capacity

Production (Tons) Price Cost (USD/Ton) Production Value (M USD) List

Figure 2014-2019 Cardia Bioplastics Polyproypylene Carbonates Capacity Production

(Tons) and Growth Rate

Figure 2014-2019 Cardia Bioplastics Polyproypylene Carbonates Market Share

Table Company G Information List

Table SWOT Analysis of Company G

Table 2014-2019 Company G Polyproypylene Carbonates Product Capacity Production

(Tons) Price Cost (USD/Ton) Production Value (M USD) List

Figure 2014-2019 Company G Polyproypylene Carbonates Capacity Production (Tons)

and Growth Rate

Figure 2014-2019 Company G Polyproypylene Carbonates Market Share



I would like to order

Product name: Global Polyproypylene Carbonates Market Report 2019 - Market Size, Share, Price,

Trend and Forecast

Product link: https://marketpublishers.com/r/G197CDE297DCPEN.html

Price: US\$ 4,000.00 (Single User License / Electronic Delivery)

If you want to order Corporate License or Hard Copy, please, contact our Customer

Service:

info@marketpublishers.com

Payment

First name:

To pay by Credit Card (Visa, MasterCard, American Express, PayPal), please, click button on product page https://marketpublishers.com/r/G197CDE297DCPEN.html

To pay by Wire Transfer, please, fill in your contact details in the form below:

Last name:	
Email:	
Company:	
Address:	
City:	
Zip code:	
Country:	
Tel:	
Fax:	
Your message:	
	**All fields are required
	Custumer signature

Please, note that by ordering from marketpublishers.com you are agreeing to our Terms & Conditions at https://marketpublishers.com/docs/terms.html

To place an order via fax simply print this form, fill in the information below and fax the completed form to +44 20 7900 3970



