

Global Point of Care Test Market Report 2019 - Market Size, Share, Price, Trend and Forecast

https://marketpublishers.com/r/G345CAD73932PEN.html

Date: June 2019

Pages: 143

Price: US\$ 4,000.00 (Single User License)

ID: G345CAD73932PEN

Abstracts

The global market size of Point of Care Test is \$XX million in 2018 with XX CAGR from 2014 to 2018, and it is expected to reach \$XX million by the end of 2024 with a CAGR of XX% from 2019 to 2024.

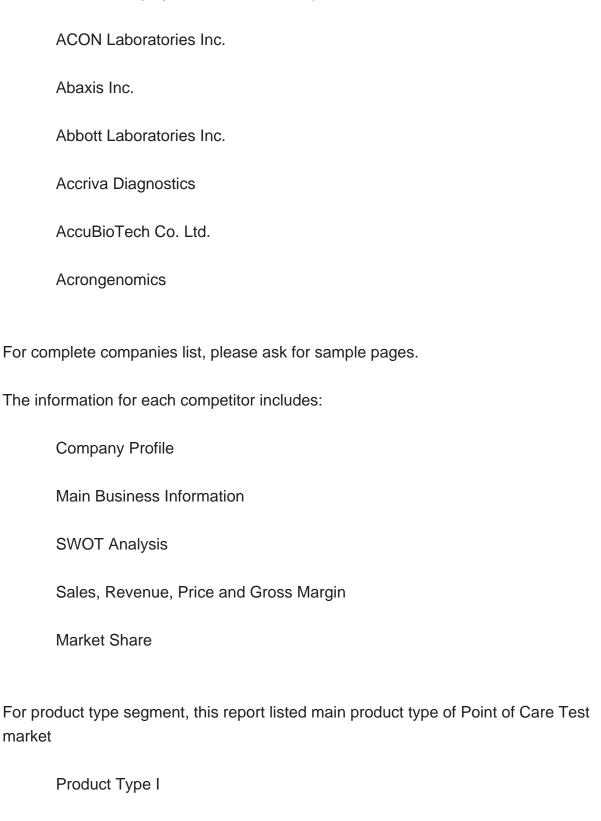
Global Point of Care Test Market Report 2019 - Market Size, Share, Price, Trend and Forecast is a professional and in-depth study on the current state of the global Point of Care Test industry. The key insights of the report:

- 1. The report provides key statistics on the market status of the Point of Care Test manufacturers and is a valuable source of guidance and direction for companies and individuals interested in the industry.
- 2. The report provides a basic overview of the industry including its definition, applications and manufacturing technology.
- 3. The report presents the company profile, product specifications, capacity, production value, and 2013-2018 market shares for key vendors.
- 4. The total market is further divided by company, by country, and by application/type for the competitive landscape analysis.
- 5. The report estimates 2019-2024 market development trends of Point of Care Test industry.
- 6. Analysis of upstream raw materials, downstream demand, and current market dynamics is also carried out
- 7. The report makes some important proposals for a new project of Point of Care Test Industry before evaluating its feasibility.

There are 4 key segments covered in this report: competitor segment, product type segment, end use/application segment and geography segment.



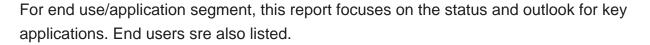
For competitor segment, the report includes global key players of Point of Care Test as well as some small players. At least 11 companies are included:

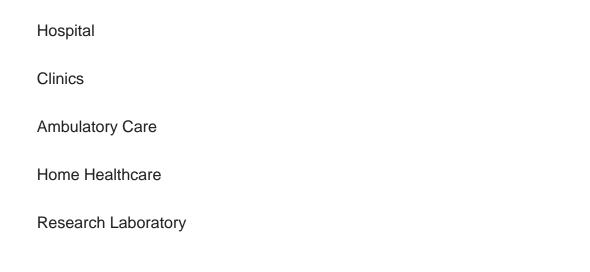


Product Type II



Product Type III





For geography segment, regional supply, application-wise and type-wise demand, major players, price is presented from 2013 to 2023. This report covers following regions:

North America

South America

Asia & Pacific

Europe

MEA (Middle East and Africa)

The key countries in each region are taken into consideration as well, such as United States, China, Japan, India, Korea, ASEAN, Germany, France, UK, Italy, Spain, CIS, and Brazil etc.

Reasons to Purchase this Report:

Analyzing the outlook of the market with the recent trends and SWOT analysis



Market dynamics scenario, along with growth opportunities of the market in the years to come

Market segmentation analysis including qualitative and quantitative research incorporating the impact of economic and non-economic aspects

Regional and country level analysis integrating the demand and supply forces that are influencing the growth of the market.

Market value (USD Million) and volume (Units Million) data for each segment and sub-segment

Competitive landscape involving the market share of major players, along with the new projects and strategies adopted by players in the past five years

Comprehensive company profiles covering the product offerings, key financial information, recent developments, SWOT analysis, and strategies employed by the major market players

1-year analyst support, along with the data support in excel format.

We also can offer customized report to fulfill special requirements of our clients. Regional and Countries report can be provided as well.



Contents

CHAPTER 1 EXECUTIVE SUMMARY

CHAPTER 2 ABBREVIATION AND ACRONYMS

CHAPTER 3 PREFACE

- 3.1 Research Scope
- 3.2 Research Methodology
 - 3.2.1 Primary Sources
 - 3.2.2 Secondary Sources
 - 3.2.3 Assumptions

CHAPTER 4 MARKET LANDSCAPE

- 4.1 Market Overview
- 4.2 Classification/Types
- 4.3 Application/End Users

CHAPTER 5 MARKET TREND ANALYSIS

- 5.1 Introduction
- 5.2 Drivers
- 5.3 Restraints
- 5.4 Opportunities
- 5.5 Threats

CHAPTER 6 INDUSTRY CHAIN ANALYSIS

- 6.1 Upstream/Suppliers Analysis
- 6.2 Point of Care Test Analysis
 - 6.2.1 Technology Analysis
 - 6.2.2 Cost Analysis
 - 6.2.3 Market Channel Analysis
- 6.3 Downstream Buyers/End Users

CHAPTER 7 LATEST MARKET DYNAMICS



- 7.1 Latest News
- 7.2 Merger and Acquisition
- 7.3 Planned/Future Project
- 7.4 Policy Dynamics

CHAPTER 8 TRADING ANALYSIS

- 8.1 Export of Point of Care Test by Region
- 8.2 Import of Point of Care Test by Region
- 8.3 Balance of Trade

CHAPTER 9 HISTORICAL AND CURRENT POINT OF CARE TEST IN NORTH AMERICA (2013-2018)

- 9.1 Point of Care Test Supply
- 9.2 Point of Care Test Demand by End Use
- 9.3 Competition by Players/Suppliers
- 9.4 Type Segmentation and Price
- 9.5 Key Countries Analysis
 - 9.5.1 US
 - 9.5.2 Canada
 - 9.5.3 Mexico

CHAPTER 10 HISTORICAL AND CURRENT POINT OF CARE TEST IN SOUTH AMERICA (2013-2018)

- 10.1 Point of Care Test Supply
- 10.2 Point of Care Test Demand by End Use
- 10.3 Competition by Players/Suppliers
- 10.4 Type Segmentation and Price
- 10.5 Key Countries Analysis
 - 10.5.1 Brazil
 - 10.5.2 Argentina
 - 10.5.3 Chile
 - 10.5.4 Peru

CHAPTER 11 HISTORICAL AND CURRENT POINT OF CARE TEST IN ASIA & PACIFIC (2013-2018)



- 11.1 Point of Care Test Supply
- 11.2 Point of Care Test Demand by End Use
- 11.3 Competition by Players/Suppliers
- 11.4 Type Segmentation and Price
- 11.5 Key Countries Analysis
 - 11.5.1 China
 - 11.5.2 India
 - 11.5.3 Japan
 - 11.5.4 South Korea
 - 11.5.5 ASEAN
 - 11.5.6 Australia

CHAPTER 12 HISTORICAL AND CURRENT POINT OF CARE TEST IN EUROPE (2013-2018)

- 12.1 Point of Care Test Supply
- 12.2 Point of Care Test Demand by End Use
- 12.3 Competition by Players/Suppliers
- 12.4 Type Segmentation and Price
- 12.5 Key Countries Analysis
 - 12.5.1 Germany
 - 12.5.2 France
 - 12.5.3 UK
 - 12.5.4 Italy
 - 12.5.5 Spain
 - 12.5.6 Belgium
 - 12.5.7 Netherlands
 - 12.5.8 Austria
 - 12.5.9 Poland
 - 12.5.10 Russia

CHAPTER 13 HISTORICAL AND CURRENT POINT OF CARE TEST IN MEA (2013-2018)

- 13.1 Point of Care Test Supply
- 13.2 Point of Care Test Demand by End Use
- 13.3 Competition by Players/Suppliers
- 13.4 Type Segmentation and Price
- 13.5 Key Countries Analysis



- 13.5.1 Egypt
- 13.5.2 Iran
- 13.5.3 Israel
- 13.5.4 South Africa
- 13.5.5 GCC
- 13.5.6 Turkey

CHAPTER 14 SUMMARY FOR GLOBAL POINT OF CARE TEST (2013-2018)

- 14.1 Point of Care Test Supply
- 14.2 Point of Care Test Demand by End Use
- 14.3 Competition by Players/Suppliers
- 14.4 Type Segmentation and Price

CHAPTER 15 GLOBAL POINT OF CARE TEST FORECAST (2019-2023)

- 15.1 Point of Care Test Supply Forecast
- 15.2 Point of Care Test Demand Forecast
- 15.3 Competition by Players/Suppliers
- 15.4 Type Segmentation and Price Forecast

CHAPTER 16 ANALYSIS OF GLOBAL KEY VENDORS

- 16.1 ACON Laboratories Inc.
- 16.1.1 Company Profile
- 16.1.2 Main Business and Point of Care Test Information
- 16.1.3 SWOT Analysis of ACON Laboratories Inc.
- 16.1.4 ACON Laboratories Inc. Point of Care Test Sales, Revenue, Price and Gross Margin (2014-2019)
- 16.2 Abaxis Inc.
 - 16.2.1 Company Profile
 - 16.2.2 Main Business and Point of Care Test Information
 - 16.2.3 SWOT Analysis of Abaxis Inc.
- 16.2.4 Abaxis Inc. Point of Care Test Sales, Revenue, Price and Gross Margin (2014-2019)
- 16.3 Abbott Laboratories Inc.
 - 16.3.1 Company Profile
 - 16.3.2 Main Business and Point of Care Test Information
 - 16.3.3 SWOT Analysis of Abbott Laboratories Inc.



- 16.3.4 Abbott Laboratories Inc. Point of Care Test Sales, Revenue, Price and Gross Margin (2014-2019)
- 16.4 Accriva Diagnostics
 - 16.4.1 Company Profile
 - 16.4.2 Main Business and Point of Care Test Information
 - 16.4.3 SWOT Analysis of Accriva Diagnostics
- 16.4.4 Accriva Diagnostics Point of Care Test Sales, Revenue, Price and Gross Margin (2014-2019)
- 16.5 AccuBioTech Co. Ltd.
- 16.5.1 Company Profile
- 16.5.2 Main Business and Point of Care Test Information
- 16.5.3 SWOT Analysis of AccuBioTech Co. Ltd.
- 16.5.4 AccuBioTech Co. Ltd. Point of Care Test Sales, Revenue, Price and Gross Margin (2014-2019)
- 16.6 Acrongenomics
 - 16.6.1 Company Profile
 - 16.6.2 Main Business and Point of Care Test Information
 - 16.6.3 SWOT Analysis of Acrongenomics
- 16.6.4 Acrongenomics Point of Care Test Sales, Revenue, Price and Gross Margin (2014-2019)
- 16.7 Alere Inc.
 - 16.7.1 Company Profile
 - 16.7.2 Main Business and Point of Care Test Information
 - 16.7.3 SWOT Analysis of Alere Inc.
- 16.7.4 Alere Inc. Point of Care Test Sales, Revenue, Price and Gross Margin (2014-2019)



Tables & Figures

TABLES AND FIGURES

Table Abbreviation and Acronyms List

Table Research Scope of Point of Care Test Report

Table Primary Sources of Point of Care Test Report

Table Secondary Sources of Point of Care Test Report

Table Major Assumptions of Point of Care Test Report

Figure Point of Care Test Picture

Table Point of Care Test Classification

Table Point of Care Test Applications List

Table Drivers of Point of Care Test Market

Table Restraints of Point of Care Test Market

Table Opportunities of Point of Care Test Market

Table Threats of Point of Care Test Market

Table Raw Materials Suppliers List

Table Different Production Methods of Point of Care Test

Table Cost Structure Analysis of Point of Care Test

Table Key End Users List

Table Latest News of Point of Care Test Market

Table Merger and Acquisition List

Table Planned/Future Project of Point of Care Test Market

Table Policy of Point of Care Test Market

Table 2014-2024 Regional Export of Point of Care Test

Table 2014-2024 Regional Import of Point of Care Test

Table 2014-2024 Regional Trade Balance

Figure 2014-2024 Regional Trade Balance

Table 2014-2024 North America Point of Care Test Market Size (M USD) and Market Volume (Tons) List

Figure 2014-2024 North America Point of Care Test Market Size (M USD) and CAGR

Figure 2014-2024 North America Point of Care Test Market Volume (Tons) and CAGR

Table 2014-2024 North America Point of Care Test Demand (Tons) List by Application

Table 2014-2019 North America Point of Care Test Key Players Sales (Tons) List

Table 2014-2019 North America Point of Care Test Key Players Market Share List

Table 2014-2024 North America Point of Care Test Demand (Tons) List by Type

Table 2014-2019 North America Point of Care Test Price (USD/Ton) List by Type

Table 2014-2024 US Point of Care Test Market Size (M USD) and Market Volume

(Tons) List



Table 2014-2024 US Point of Care Test Import & Export (Tons) List

Table 2014-2024 Canada Point of Care Test Market Size (M USD) and Market Volume (Tons) List

Table 2014-2024 Canada Point of Care Test Import & Export (Tons) List

Table 2014-2024 Mexico Point of Care Test Market Size (M USD) and Market Volume (Tons) List

Table 2014-2024 Mexico Point of Care Test Import & Export (Tons) List

Table 2014-2024 South America Point of Care Test Market Size (M USD) and Market Volume (Tons) List

Figure 2014-2024 South America Point of Care Test Market Size (M USD) and CAGR

Figure 2014-2024 South America Point of Care Test Market Volume (Tons) and CAGR

Table 2014-2024 South America Point of Care Test Demand (Tons) List by Application

Table 2014-2019 South America Point of Care Test Key Players Sales (Tons) List

Table 2014-2019 South America Point of Care Test Key Players Market Share List

Table 2014-2024 South America Point of Care Test Demand (Tons) List by Type

Table 2014-2019 South America Point of Care Test Price (USD/Ton) List by Type

Table 2014-2024 Brazil Point of Care Test Market Size (M USD) and Market Volume (Tons) List

Table 2014-2024 Brazil Point of Care Test Import & Export (Tons) List

Table 2014-2024 Argentina Point of Care Test Market Size (M USD) and Market Volume (Tons) List

Table 2014-2024 Argentina Point of Care Test Import & Export (Tons) List

Table 2014-2024 Chile Point of Care Test Market Size (M USD) and Market Volume (Tons) List

Table 2014-2024 Chile Point of Care Test Import & Export (Tons) List

Table 2014-2024 Peru Point of Care Test Market Size (M USD) and Market Volume (Tons) List

Table 2014-2024 Peru Point of Care Test Import & Export (Tons) List

Table 2014-2024 Asia & Pacific Point of Care Test Market Size (M USD) and Market Volume (Tons) List

Figure 2014-2024 Asia & Pacific Point of Care Test Market Size (M USD) and CAGR

Figure 2014-2024 Asia & Pacific Point of Care Test Market Volume (Tons) and CAGR

Table 2014-2024 Asia & Pacific Point of Care Test Demand (Tons) List by Application

Table 2014-2019 Asia & Pacific Point of Care Test Key Players Sales (Tons) List

Table 2014-2019 Asia & Pacific Point of Care Test Key Players Market Share List

Table 2014-2024 Asia & Pacific Point of Care Test Demand (Tons) List by Type

Table 2014-2019 Asia & Pacific Point of Care Test Price (USD/Ton) List by Type

Table 2014-2024 China Point of Care Test Market Size (M USD) and Market Volume (Tons) List



Table 2014-2024 China Point of Care Test Import & Export (Tons) List

Table 2014-2024 India Point of Care Test Market Size (M USD) and Market Volume (Tons) List

Table 2014-2024 India Point of Care Test Import & Export (Tons) List

Table 2014-2024 Japan Point of Care Test Market Size (M USD) and Market Volume (Tons) List

Table 2014-2024 Japan Point of Care Test Import & Export (Tons) List

Table 2014-2024 South Korea Point of Care Test Market Size (M USD) and Market Volume (Tons) List

Table 2014-2024 South Korea Point of Care Test Import & Export (Tons) List

Table 2014-2024 ASEAN Point of Care Test Market Size (M USD) List

Table 2014-2024 ASEAN Point of Care Test Market Volume (Tons) List

Table 2014-2024 ASEAN Point of Care Test Import (Tons) List

Table 2014-2024 ASEAN Point of Care Test Export (Tons) List

Table 2014-2024 Australia Point of Care Test Market Size (M USD) and Market Volume (Tons) List

Table 2014-2024 Australia Point of Care Test Import & Export (Tons) List

Table 2014-2024 Europe Point of Care Test Market Size (M USD) and Market Volume (Tons) List

Figure 2014-2024 Europe Point of Care Test Market Size (M USD) and CAGR

Figure 2014-2024 Europe Point of Care Test Market Volume (Tons) and CAGR

Table 2014-2024 Europe Point of Care Test Demand (Tons) List by Application

Table 2014-2019 Europe Point of Care Test Key Players Sales (Tons) List

Table 2014-2019 Europe Point of Care Test Key Players Market Share List

Table 2014-2024 Europe Point of Care Test Demand (Tons) List by Type

Table 2014-2019 Europe Point of Care Test Price (USD/Ton) List by Type

Table 2014-2024 Germany Point of Care Test Market Size (M USD) and Market Volume (Tons) List

Table 2014-2024 Germany Point of Care Test Import & Export (Tons) List

Table 2014-2024 France Point of Care Test Market Size (M USD) and Market Volume (Tons) List

Table 2014-2024 France Point of Care Test Import & Export (Tons) List

Table 2014-2024 UK Point of Care Test Market Size (M USD) and Market Volume (Tons) List

Table 2014-2024 UK Point of Care Test Import & Export (Tons) List

Table 2014-2024 Italy Point of Care Test Market Size (M USD) and Market Volume (Tons) List

Table 2014-2024 Italy Point of Care Test Import & Export (Tons) List

Table 2014-2024 Spain Point of Care Test Market Size (M USD) and Market Volume



(Tons) List

Table 2014-2024 Spain Point of Care Test Import & Export (Tons) List

Table 2014-2024 Belgium Point of Care Test Market Size (M USD) and Market Volume (Tons) List

Table 2014-2024 Belgium Point of Care Test Import & Export (Tons) List

Table 2014-2024 Netherlands Point of Care Test Market Size (M USD) and Market Volume (Tons) List

Table 2014-2024 Netherlands Point of Care Test Import & Export (Tons) List

Table 2014-2024 Austria Point of Care Test Market Size (M USD) and Market Volume (Tons) List

Table 2014-2024 Austria Point of Care Test Import & Export (Tons) List

Table 2014-2024 Poland Point of Care Test Market Size (M USD) and Market Volume (Tons) List

Table 2014-2024 Poland Point of Care Test Import & Export (Tons) List

Table 2014-2024 Russia Point of Care Test Market Size (M USD) and Market Volume (Tons) List

Table 2014-2024 Russia Point of Care Test Import & Export (Tons) List

Table 2014-2024 MEA Point of Care Test Market Size (M USD) and Market Volume (Tons) List

Figure 2014-2024 MEA Point of Care Test Market Size (M USD) and CAGR

Figure 2014-2024 MEA Point of Care Test Market Volume (Tons) and CAGR

Table 2014-2024 MEA Point of Care Test Demand (Tons) List by Application

Table 2014-2019 MEA Point of Care Test Key Players Sales (Tons) List

Table 2014-2019 MEA Point of Care Test Key Players Market Share List

Table 2014-2024 MEA Point of Care Test Demand (Tons) List by Type

Table 2014-2019 MEA Point of Care Test Price (USD/Ton) List by Type

Table 2014-2024 Egypt Point of Care Test Market Size (M USD) and Market Volume (Tons) List

Table 2014-2024 Egypt Point of Care Test Import & Export (Tons) List

Table 2014-2024 Iran Point of Care Test Market Size (M USD) and Market Volume (Tons) List

Table 2014-2024 Iran Point of Care Test Import & Export (Tons) List

Table 2014-2024 Israel Point of Care Test Market Size (M USD) and Market Volume (Tons) List

Table 2014-2024 Israel Point of Care Test Import & Export (Tons) List

Table 2014-2024 South Africa Point of Care Test Market Size (M USD) and Market Volume (Tons) List

Table 2014-2024 South Africa Point of Care Test Import & Export (Tons) List

Table 2014-2024 GCC Point of Care Test Market Size (M USD) and Market Volume



(Tons) List

Table 2014-2024 GCC Point of Care Test Import & Export (Tons) List

Table 2014-2024 Turkey Point of Care Test Market Size (M USD) and Market Volume (Tons) List

Table 2014-2024 Turkey Point of Care Test Import & Export (Tons) List

Table 2014-2019 Global Point of Care Test Market Size (M USD) List by Region

Table 2014-2019 Global Point of Care Test Market Size Share List by Region

Table 2014-2019 Global Point of Care Test Market Volume (Tons) List by Region

Table 2014-2019 Global Point of Care Test Market Volume Share List by Region

Table 2014-2019 Global Point of Care Test Demand (Tons) List by Application

Table 2014-2019 Global Point of Care Test Demand Market Share List by Application

Table 2014-2019 Global Point of Care Test Capacity (Tons) List

Table 2014-2019 Global Point of Care Test Key Vendors Capacity Share List

Table 2014-2019 Global Point of Care Test Key Vendors Production (Tons) List

Table 2014-2019 Global Point of Care Test Key Vendors Production Share List

Figure 2014-2019 Global Point of Care Test Capacity Production and Growth Rate

Table 2014-2019 Global Point of Care Test Key Vendors Production Value (M USD) List

Figure 2014-2019 Global Point of Care Test Production Value (M USD) and Growth Rate

Table 2014-2019 Global Point of Care Test Key Vendors Production Value Share List

Table 2014-2019 Global Point of Care Test Demand (Tons) List by Type

Table 2014-2019 Global Point of Care Test Demand Market Share List by Type

Table 2014-2019 Regional Point of Care Test Price (USD/Ton) List

Table 2019-2024 Global Point of Care Test Market Size (M USD) List by Region

Table 2019-2024 Global Point of Care Test Market Size Share List by Region

Table 2019-2024 Global Point of Care Test Market Volume (Tons) List by Region

Table 2019-2024 Global Point of Care Test Market Volume Share List by Region

Table 2019-2024 Global Point of Care Test Demand (Tons) List by Application

Table 2019-2024 Global Point of Care Test Demand Market Share List by Application

Table 2019-2024 Global Point of Care Test Capacity (Tons) List

Table 2019-2024 Global Point of Care Test Key Vendors Capacity Share List

Table 2019-2024 Global Point of Care Test Key Vendors Production (Tons) List

Table 2019-2024 Global Point of Care Test Key Vendors Production Share List

Figure 2019-2024 Global Point of Care Test Capacity Production and Growth Rate

Table 2019-2024 Global Point of Care Test Key Vendors Production Value (M USD) List

Figure 2019-2024 Global Point of Care Test Production Value (M USD) and Growth

Rate

Table 2019-2024 Global Point of Care Test Key Vendors Production Value Share List

Table 2019-2024 Global Point of Care Test Demand (Tons) List by Type



Table 2019-2024 Global Point of Care Test Demand Market Share List by Type

Table 2019-2024 Regional Point of Care Test Price (USD/Ton) List

Table ACON Laboratories Inc. Information List

Table SWOT Analysis of ACON Laboratories Inc.

Table 2014-2019 ACON Laboratories Inc. Point of Care Test Product Capacity

Production (Tons) Price Cost (USD/Ton) Production Value (M USD) List

Figure 2014-2019 ACON Laboratories Inc. Point of Care Test Capacity Production

(Tons) and Growth Rate

Figure 2014-2019 ACON Laboratories Inc. Point of Care Test Market Share

Table Abaxis Inc. Information List

Table SWOT Analysis of Abaxis Inc.

Table 2014-2019 Abaxis Inc. Point of Care Test Product Capacity Production (Tons)

Price Cost (USD/Ton) Production Value (M USD) List

Figure 2014-2019 Abaxis Inc. Point of Care Test Capacity Production (Tons) and

Growth Rate

Figure 2014-2019 Abaxis Inc. Point of Care Test Market Share

Table Abbott Laboratories Inc. Information List

Table SWOT Analysis of Abbott Laboratories Inc.

Table 2014-2019 Abbott Laboratories Inc. Point of Care Test Product Capacity

Production (Tons) Price Cost (USD/Ton) Production Value (M USD) List

Figure 2014-2019 Abbott Laboratories Inc. Point of Care Test Capacity Production

(Tons) and Growth Rate

Figure 2014-2019 Abbott Laboratories Inc. Point of Care Test Market Share

Table Accriva Diagnostics Information List

Table SWOT Analysis of Accriva Diagnostics

Table 2014-2019 Accriva Diagnostics Point of Care Test Product Capacity Production

(Tons) Price Cost (USD/Ton) Production Value (M USD) List

Figure 2014-2019 Accriva Diagnostics Point of Care Test Capacity Production (Tons)

and Growth Rate

Figure 2014-2019 Accriva Diagnostics Point of Care Test Market Share

Table AccuBioTech Co. Ltd. Information List

Table SWOT Analysis of AccuBioTech Co. Ltd.

Table 2014-2019 AccuBioTech Co. Ltd. Point of Care Test Product Capacity Production

(Tons) Price Cost (USD/Ton) Production Value (M USD) List

Figure 2014-2019 AccuBioTech Co. Ltd. Point of Care Test Capacity Production (Tons)

and Growth Rate

Figure 2014-2019 AccuBioTech Co. Ltd. Point of Care Test Market Share

Table Acrongenomics Information List

Table SWOT Analysis of Acrongenomics



Table 2014-2019 Acrongenomics Point of Care Test Product Capacity Production (Tons) Price Cost (USD/Ton) Production Value (M USD) List

Figure 2014-2019 Acrongenomics Point of Care Test Capacity Production (Tons) and Growth Rate

Figure 2014-2019 Acrongenomics Point of Care Test Market Share

Table Alere Inc. Information List

Table SWOT Analysis of Alere Inc.

Table 2014-2019 Alere Inc. Point of Care Test Product Capacity Production (Tons)

Price Cost (USD/Ton) Production Value (M USD) List

Figure 2014-2019 Alere Inc. Point of Care Test Capacity Production (Tons) and Growth Rate

Figure 2014-2019 Alere Inc. Point of Care Test Market Share



I would like to order

Product name: Global Point of Care Test Market Report 2019 - Market Size, Share, Price, Trend and

Forecast

Product link: https://marketpublishers.com/r/G345CAD73932PEN.html

Price: US\$ 4,000.00 (Single User License / Electronic Delivery)

If you want to order Corporate License or Hard Copy, please, contact our Customer

Service:

info@marketpublishers.com

Payment

First name:

To pay by Credit Card (Visa, MasterCard, American Express, PayPal), please, click button on product page https://marketpublishers.com/r/G345CAD73932PEN.html

To pay by Wire Transfer, please, fill in your contact details in the form below:

Last name:	
Email:	
Company:	
Address:	
City:	
Zip code:	
Country:	
Tel:	
Fax:	
Your message:	
	**All fields are required
	Custumer signature

Please, note that by ordering from marketpublishers.com you are agreeing to our Terms & Conditions at https://marketpublishers.com/docs/terms.html

To place an order via fax simply print this form, fill in the information below and fax the completed form to +44 20 7900 3970



