

Global Milking Equipment Market Report 2019 - Market Size, Share, Price, Trend and Forecast

https://marketpublishers.com/r/GD561998D4BDPEN.html

Date: May 2019

Pages: 145

Price: US\$ 4,000.00 (Single User License)

ID: GD561998D4BDPEN

Abstracts

The global market size of Milking Equipment is \$XX million in 2018 with XX CAGR from 2014 to 2018, and it is expected to reach \$XX million by the end of 2024 with a CAGR of XX% from 2019 to 2024.

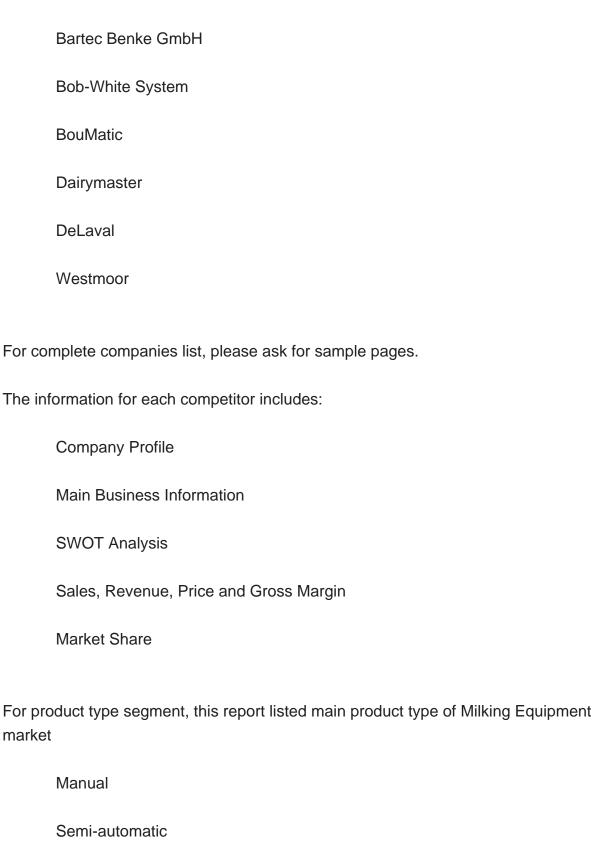
Global Milking Equipment Market Report 2019 - Market Size, Share, Price, Trend and Forecast is a professional and in-depth study on the current state of the global Milking Equipment industry. The key insights of the report:

- 1. The report provides key statistics on the market status of the Milking Equipment manufacturers and is a valuable source of guidance and direction for companies and individuals interested in the industry.
- 2. The report provides a basic overview of the industry including its definition, applications and manufacturing technology.
- 3. The report presents the company profile, product specifications, capacity, production value, and 2013-2018 market shares for key vendors.
- 4. The total market is further divided by company, by country, and by application/type for the competitive landscape analysis.
- 5. The report estimates 2019-2024 market development trends of Milking Equipment industry.
- 6. Analysis of upstream raw materials, downstream demand, and current market dynamics is also carried out
- 7. The report makes some important proposals for a new project of Milking Equipment Industry before evaluating its feasibility.

There are 4 key segments covered in this report: competitor segment, product type segment, end use/application segment and geography segment.

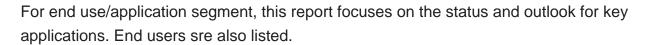



For competitor segment, the report includes global key players of Milking Equipment as well as some small players. At least 15 companies are included:





Fully automatic





For geography segment, regional supply, application-wise and type-wise demand, major players, price is presented from 2013 to 2023. This report covers following regions:

North America

South America

Asia & Pacific

Europe

MEA (Middle East and Africa)

The key countries in each region are taken into consideration as well, such as United States, China, Japan, India, Korea, ASEAN, Germany, France, UK, Italy, Spain, CIS, and Brazil etc.

Reasons to Purchase this Report:

Analyzing the outlook of the market with the recent trends and SWOT analysis



Market dynamics scenario, along with growth opportunities of the market in the years to come

Market segmentation analysis including qualitative and quantitative research incorporating the impact of economic and non-economic aspects

Regional and country level analysis integrating the demand and supply forces that are influencing the growth of the market.

Market value (USD Million) and volume (Units Million) data for each segment and sub-segment

Competitive landscape involving the market share of major players, along with the new projects and strategies adopted by players in the past five years

Comprehensive company profiles covering the product offerings, key financial information, recent developments, SWOT analysis, and strategies employed by the major market players

1-year analyst support, along with the data support in excel format.

We also can offer customized report to fulfill special requirements of our clients. Regional and Countries report can be provided as well.



Contents

CHAPTER 1 EXECUTIVE SUMMARY

CHAPTER 2 ABBREVIATION AND ACRONYMS

CHAPTER 3 PREFACE

- 3.1 Research Scope
- 3.2 Research Methodology
 - 3.2.1 Primary Sources
 - 3.2.2 Secondary Sources
 - 3.2.3 Assumptions

CHAPTER 4 MARKET LANDSCAPE

- 4.1 Market Overview
- 4.2 Classification/Types
- 4.3 Application/End Users

CHAPTER 5 MARKET TREND ANALYSIS

- 5.1 Introduction
- 5.2 Drivers
- 5.3 Restraints
- 5.4 Opportunities
- 5.5 Threats

CHAPTER 6 INDUSTRY CHAIN ANALYSIS

- 6.1 Upstream/Suppliers Analysis
- 6.2 Milking Equipment Analysis
 - 6.2.1 Technology Analysis
 - 6.2.2 Cost Analysis
 - 6.2.3 Market Channel Analysis
- 6.3 Downstream Buyers/End Users

CHAPTER 7 LATEST MARKET DYNAMICS



- 7.1 Latest News
- 7.2 Merger and Acquisition
- 7.3 Planned/Future Project
- 7.4 Policy Dynamics

CHAPTER 8 TRADING ANALYSIS

- 8.1 Export of Milking Equipment by Region
- 8.2 Import of Milking Equipment by Region
- 8.3 Balance of Trade

CHAPTER 9 HISTORICAL AND CURRENT MILKING EQUIPMENT IN NORTH AMERICA (2013-2018)

- 9.1 Milking Equipment Supply
- 9.2 Milking Equipment Demand by End Use
- 9.3 Competition by Players/Suppliers
- 9.4 Type Segmentation and Price
- 9.5 Key Countries Analysis
 - 9.5.1 US
 - 9.5.2 Canada
 - 9.5.3 Mexico

CHAPTER 10 HISTORICAL AND CURRENT MILKING EQUIPMENT IN SOUTH AMERICA (2013-2018)

- 10.1 Milking Equipment Supply
- 10.2 Milking Equipment Demand by End Use
- 10.3 Competition by Players/Suppliers
- 10.4 Type Segmentation and Price
- 10.5 Key Countries Analysis
 - 10.5.1 Brazil
 - 10.5.2 Argentina
 - 10.5.3 Chile
 - 10.5.4 Peru

CHAPTER 11 HISTORICAL AND CURRENT MILKING EQUIPMENT IN ASIA & PACIFIC (2013-2018)



- 11.1 Milking Equipment Supply
- 11.2 Milking Equipment Demand by End Use
- 11.3 Competition by Players/Suppliers
- 11.4 Type Segmentation and Price
- 11.5 Key Countries Analysis
 - 11.5.1 China
 - 11.5.2 India
 - 11.5.3 Japan
 - 11.5.4 South Korea
 - 11.5.5 ASEAN
 - 11.5.6 Australia

CHAPTER 12 HISTORICAL AND CURRENT MILKING EQUIPMENT IN EUROPE (2013-2018)

- 12.1 Milking Equipment Supply
- 12.2 Milking Equipment Demand by End Use
- 12.3 Competition by Players/Suppliers
- 12.4 Type Segmentation and Price
- 12.5 Key Countries Analysis
 - 12.5.1 Germany
 - 12.5.2 France
 - 12.5.3 UK
 - 12.5.4 Italy
 - 12.5.5 Spain
 - 12.5.6 Belgium
 - 12.5.7 Netherlands
 - 12.5.8 Austria
 - 12.5.9 Poland
 - 12.5.10 Russia

CHAPTER 13 HISTORICAL AND CURRENT MILKING EQUIPMENT IN MEA (2013-2018)

- 13.1 Milking Equipment Supply
- 13.2 Milking Equipment Demand by End Use
- 13.3 Competition by Players/Suppliers
- 13.4 Type Segmentation and Price
- 13.5 Key Countries Analysis



- 13.5.1 Egypt
- 13.5.2 Iran
- 13.5.3 Israel
- 13.5.4 South Africa
- 13.5.5 GCC
- 13.5.6 Turkey

CHAPTER 14 SUMMARY FOR GLOBAL MILKING EQUIPMENT (2013-2018)

- 14.1 Milking Equipment Supply
- 14.2 Milking Equipment Demand by End Use
- 14.3 Competition by Players/Suppliers
- 14.4 Type Segmentation and Price

CHAPTER 15 GLOBAL MILKING EQUIPMENT FORECAST (2019-2023)

- 15.1 Milking Equipment Supply Forecast
- 15.2 Milking Equipment Demand Forecast
- 15.3 Competition by Players/Suppliers
- 15.4 Type Segmentation and Price Forecast

CHAPTER 16 ANALYSIS OF GLOBAL KEY VENDORS

- 16.1 Bartec Benke GmbH
 - 16.1.1 Company Profile
 - 16.1.2 Main Business and Milking Equipment Information
 - 16.1.3 SWOT Analysis of Bartec Benke GmbH
- 16.1.4 Bartec Benke GmbH Milking Equipment Sales, Revenue, Price and Gross Margin (2014-2019)
- 16.2 Bob-White System
 - 16.2.1 Company Profile
 - 16.2.2 Main Business and Milking Equipment Information
 - 16.2.3 SWOT Analysis of Bob-White System
- 16.2.4 Bob-White System Milking Equipment Sales, Revenue, Price and Gross Margin (2014-2019)
- 16.3 BouMatic
 - 16.3.1 Company Profile
 - 16.3.2 Main Business and Milking Equipment Information
 - 16.3.3 SWOT Analysis of BouMatic



- 16.3.4 BouMatic Milking Equipment Sales, Revenue, Price and Gross Margin (2014-2019)
- 16.4 Dairymaster
 - 16.4.1 Company Profile
 - 16.4.2 Main Business and Milking Equipment Information
 - 16.4.3 SWOT Analysis of Dairymaster
- 16.4.4 Dairymaster Milking Equipment Sales, Revenue, Price and Gross Margin (2014-2019)
- 16.5 DeLaval
- 16.5.1 Company Profile
- 16.5.2 Main Business and Milking Equipment Information
- 16.5.3 SWOT Analysis of DeLaval
- 16.5.4 DeLaval Milking Equipment Sales, Revenue, Price and Gross Margin (2014-2019)
- 16.6 Westmoor
 - 16.6.1 Company Profile
 - 16.6.2 Main Business and Milking Equipment Information
 - 16.6.3 SWOT Analysis of Westmoor
- 16.6.4 Westmoor Milking Equipment Sales, Revenue, Price and Gross Margin (2014-2019)
- 16.7 Ltd.
 - 16.7.1 Company Profile
 - 16.7.2 Main Business and Milking Equipment Information
 - 16.7.3 SWOT Analysis of Ltd.
 - 16.7.4 Ltd. Milking Equipment Sales, Revenue, Price and Gross Margin (2014-2019)



Tables & Figures

TABLES AND FIGURES

Table Abbreviation and Acronyms List

Table Research Scope of Milking Equipment Report

Table Primary Sources of Milking Equipment Report

Table Secondary Sources of Milking Equipment Report

Table Major Assumptions of Milking Equipment Report

Figure Milking Equipment Picture

Table Milking Equipment Classification

Table Milking Equipment Applications List

Table Drivers of Milking Equipment Market

Table Restraints of Milking Equipment Market

Table Opportunities of Milking Equipment Market

Table Threats of Milking Equipment Market

Table Raw Materials Suppliers List

Table Different Production Methods of Milking Equipment

Table Cost Structure Analysis of Milking Equipment

Table Key End Users List

Table Latest News of Milking Equipment Market

Table Merger and Acquisition List

Table Planned/Future Project of Milking Equipment Market

Table Policy of Milking Equipment Market

Table 2014-2024 Regional Export of Milking Equipment

Table 2014-2024 Regional Import of Milking Equipment

Table 2014-2024 Regional Trade Balance

Figure 2014-2024 Regional Trade Balance

Table 2014-2024 North America Milking Equipment Market Size (M USD) and Market Volume (Tons) List

Figure 2014-2024 North America Milking Equipment Market Size (M USD) and CAGR

Figure 2014-2024 North America Milking Equipment Market Volume (Tons) and CAGR

Table 2014-2024 North America Milking Equipment Demand (Tons) List by Application

Table 2014-2019 North America Milking Equipment Key Players Sales (Tons) List

Table 2014-2019 North America Milking Equipment Key Players Market Share List

Table 2014-2024 North America Milking Equipment Demand (Tons) List by Type

Table 2014-2019 North America Milking Equipment Price (USD/Ton) List by Type

Table 2014-2024 US Milking Equipment Market Size (M USD) and Market Volume (Tons) List



Table 2014-2024 US Milking Equipment Import & Export (Tons) List

Table 2014-2024 Canada Milking Equipment Market Size (M USD) and Market Volume (Tons) List

Table 2014-2024 Canada Milking Equipment Import & Export (Tons) List

Table 2014-2024 Mexico Milking Equipment Market Size (M USD) and Market Volume (Tons) List

Table 2014-2024 Mexico Milking Equipment Import & Export (Tons) List

Table 2014-2024 South America Milking Equipment Market Size (M USD) and Market Volume (Tons) List

Figure 2014-2024 South America Milking Equipment Market Size (M USD) and CAGR

Figure 2014-2024 South America Milking Equipment Market Volume (Tons) and CAGR

Table 2014-2024 South America Milking Equipment Demand (Tons) List by Application

Table 2014-2019 South America Milking Equipment Key Players Sales (Tons) List

Table 2014-2019 South America Milking Equipment Key Players Market Share List

Table 2014-2024 South America Milking Equipment Demand (Tons) List by Type

Table 2014-2019 South America Milking Equipment Price (USD/Ton) List by Type

Table 2014-2024 Brazil Milking Equipment Market Size (M USD) and Market Volume (Tons) List

Table 2014-2024 Brazil Milking Equipment Import & Export (Tons) List

Table 2014-2024 Argentina Milking Equipment Market Size (M USD) and Market Volume (Tons) List

Table 2014-2024 Argentina Milking Equipment Import & Export (Tons) List

Table 2014-2024 Chile Milking Equipment Market Size (M USD) and Market Volume (Tons) List

Table 2014-2024 Chile Milking Equipment Import & Export (Tons) List

Table 2014-2024 Peru Milking Equipment Market Size (M USD) and Market Volume (Tons) List

Table 2014-2024 Peru Milking Equipment Import & Export (Tons) List

Table 2014-2024 Asia & Pacific Milking Equipment Market Size (M USD) and Market Volume (Tons) List

Figure 2014-2024 Asia & Pacific Milking Equipment Market Size (M USD) and CAGR

Figure 2014-2024 Asia & Pacific Milking Equipment Market Volume (Tons) and CAGR

Table 2014-2024 Asia & Pacific Milking Equipment Demand (Tons) List by Application

Table 2014-2019 Asia & Pacific Milking Equipment Key Players Sales (Tons) List

Table 2014-2019 Asia & Pacific Milking Equipment Key Players Market Share List

Table 2014-2024 Asia & Pacific Milking Equipment Demand (Tons) List by Type

Table 2014-2019 Asia & Pacific Milking Equipment Price (USD/Ton) List by Type

Table 2014-2024 China Milking Equipment Market Size (M USD) and Market Volume (Tons) List



Table 2014-2024 China Milking Equipment Import & Export (Tons) List

Table 2014-2024 India Milking Equipment Market Size (M USD) and Market Volume (Tons) List

Table 2014-2024 India Milking Equipment Import & Export (Tons) List

Table 2014-2024 Japan Milking Equipment Market Size (M USD) and Market Volume (Tons) List

Table 2014-2024 Japan Milking Equipment Import & Export (Tons) List

Table 2014-2024 South Korea Milking Equipment Market Size (M USD) and Market Volume (Tons) List

Table 2014-2024 South Korea Milking Equipment Import & Export (Tons) List

Table 2014-2024 ASEAN Milking Equipment Market Size (M USD) List

Table 2014-2024 ASEAN Milking Equipment Market Volume (Tons) List

Table 2014-2024 ASEAN Milking Equipment Import (Tons) List

Table 2014-2024 ASEAN Milking Equipment Export (Tons) List

Table 2014-2024 Australia Milking Equipment Market Size (M USD) and Market Volume (Tons) List

Table 2014-2024 Australia Milking Equipment Import & Export (Tons) List

Table 2014-2024 Europe Milking Equipment Market Size (M USD) and Market Volume (Tons) List

Figure 2014-2024 Europe Milking Equipment Market Size (M USD) and CAGR

Figure 2014-2024 Europe Milking Equipment Market Volume (Tons) and CAGR

Table 2014-2024 Europe Milking Equipment Demand (Tons) List by Application

Table 2014-2019 Europe Milking Equipment Key Players Sales (Tons) List

Table 2014-2019 Europe Milking Equipment Key Players Market Share List

Table 2014-2024 Europe Milking Equipment Demand (Tons) List by Type

Table 2014-2019 Europe Milking Equipment Price (USD/Ton) List by Type

Table 2014-2024 Germany Milking Equipment Market Size (M USD) and Market Volume (Tons) List

Table 2014-2024 Germany Milking Equipment Import & Export (Tons) List

Table 2014-2024 France Milking Equipment Market Size (M USD) and Market Volume (Tons) List

Table 2014-2024 France Milking Equipment Import & Export (Tons) List

Table 2014-2024 UK Milking Equipment Market Size (M USD) and Market Volume (Tons) List

Table 2014-2024 UK Milking Equipment Import & Export (Tons) List

Table 2014-2024 Italy Milking Equipment Market Size (M USD) and Market Volume (Tons) List

Table 2014-2024 Italy Milking Equipment Import & Export (Tons) List

Table 2014-2024 Spain Milking Equipment Market Size (M USD) and Market Volume



(Tons) List

Table 2014-2024 Spain Milking Equipment Import & Export (Tons) List

Table 2014-2024 Belgium Milking Equipment Market Size (M USD) and Market Volume (Tons) List

Table 2014-2024 Belgium Milking Equipment Import & Export (Tons) List

Table 2014-2024 Netherlands Milking Equipment Market Size (M USD) and Market Volume (Tons) List

Table 2014-2024 Netherlands Milking Equipment Import & Export (Tons) List

Table 2014-2024 Austria Milking Equipment Market Size (M USD) and Market Volume (Tons) List

Table 2014-2024 Austria Milking Equipment Import & Export (Tons) List

Table 2014-2024 Poland Milking Equipment Market Size (M USD) and Market Volume (Tons) List

Table 2014-2024 Poland Milking Equipment Import & Export (Tons) List

Table 2014-2024 Russia Milking Equipment Market Size (M USD) and Market Volume (Tons) List

Table 2014-2024 Russia Milking Equipment Import & Export (Tons) List

Table 2014-2024 MEA Milking Equipment Market Size (M USD) and Market Volume (Tons) List

Figure 2014-2024 MEA Milking Equipment Market Size (M USD) and CAGR

Figure 2014-2024 MEA Milking Equipment Market Volume (Tons) and CAGR

Table 2014-2024 MEA Milking Equipment Demand (Tons) List by Application

Table 2014-2019 MEA Milking Equipment Key Players Sales (Tons) List

Table 2014-2019 MEA Milking Equipment Key Players Market Share List

Table 2014-2024 MEA Milking Equipment Demand (Tons) List by Type

Table 2014-2019 MEA Milking Equipment Price (USD/Ton) List by Type

Table 2014-2024 Egypt Milking Equipment Market Size (M USD) and Market Volume (Tons) List

Table 2014-2024 Egypt Milking Equipment Import & Export (Tons) List

Table 2014-2024 Iran Milking Equipment Market Size (M USD) and Market Volume (Tons) List

Table 2014-2024 Iran Milking Equipment Import & Export (Tons) List

Table 2014-2024 Israel Milking Equipment Market Size (M USD) and Market Volume (Tons) List

Table 2014-2024 Israel Milking Equipment Import & Export (Tons) List

Table 2014-2024 South Africa Milking Equipment Market Size (M USD) and Market Volume (Tons) List

Table 2014-2024 South Africa Milking Equipment Import & Export (Tons) List

Table 2014-2024 GCC Milking Equipment Market Size (M USD) and Market Volume



(Tons) List

Table 2014-2024 GCC Milking Equipment Import & Export (Tons) List

Table 2014-2024 Turkey Milking Equipment Market Size (M USD) and Market Volume (Tons) List

Table 2014-2024 Turkey Milking Equipment Import & Export (Tons) List

Table 2014-2019 Global Milking Equipment Market Size (M USD) List by Region

Table 2014-2019 Global Milking Equipment Market Size Share List by Region

Table 2014-2019 Global Milking Equipment Market Volume (Tons) List by Region

Table 2014-2019 Global Milking Equipment Market Volume Share List by Region

Table 2014-2019 Global Milking Equipment Demand (Tons) List by Application

Table 2014-2019 Global Milking Equipment Demand Market Share List by Application

Table 2014-2019 Global Milking Equipment Capacity (Tons) List

Table 2014-2019 Global Milking Equipment Key Vendors Capacity Share List

Table 2014-2019 Global Milking Equipment Key Vendors Production (Tons) List

Table 2014-2019 Global Milking Equipment Key Vendors Production Share List

Figure 2014-2019 Global Milking Equipment Capacity Production and Growth Rate

Table 2014-2019 Global Milking Equipment Key Vendors Production Value (M USD) List

Figure 2014-2019 Global Milking Equipment Production Value (M USD) and Growth Rate

Table 2014-2019 Global Milking Equipment Key Vendors Production Value Share List

Table 2014-2019 Global Milking Equipment Demand (Tons) List by Type

Table 2014-2019 Global Milking Equipment Demand Market Share List by Type

Table 2014-2019 Regional Milking Equipment Price (USD/Ton) List

Table 2019-2024 Global Milking Equipment Market Size (M USD) List by Region

Table 2019-2024 Global Milking Equipment Market Size Share List by Region

Table 2019-2024 Global Milking Equipment Market Volume (Tons) List by Region

Table 2019-2024 Global Milking Equipment Market Volume Share List by Region

Table 2019-2024 Global Milking Equipment Demand (Tons) List by Application

Table 2019-2024 Global Milking Equipment Demand Market Share List by Application

Table 2019-2024 Global Milking Equipment Capacity (Tons) List

Table 2019-2024 Global Milking Equipment Key Vendors Capacity Share List

Table 2019-2024 Global Milking Equipment Key Vendors Production (Tons) List

Table 2019-2024 Global Milking Equipment Key Vendors Production Share List

Figure 2019-2024 Global Milking Equipment Capacity Production and Growth Rate

Table 2019-2024 Global Milking Equipment Key Vendors Production Value (M USD)

List

Figure 2019-2024 Global Milking Equipment Production Value (M USD) and Growth Rate



Table 2019-2024 Global Milking Equipment Key Vendors Production Value Share List

Table 2019-2024 Global Milking Equipment Demand (Tons) List by Type

Table 2019-2024 Global Milking Equipment Demand Market Share List by Type

Table 2019-2024 Regional Milking Equipment Price (USD/Ton) List

Table Bartec Benke GmbH Information List

Table SWOT Analysis of Bartec Benke GmbH

Table 2014-2019 Bartec Benke GmbH Milking Equipment Product Capacity Production

(Tons) Price Cost (USD/Ton) Production Value (M USD) List

Figure 2014-2019 Bartec Benke GmbH Milking Equipment Capacity Production (Tons)

and Growth Rate

Figure 2014-2019 Bartec Benke GmbH Milking Equipment Market Share

Table Bob-White System Information List

Table SWOT Analysis of Bob-White System

Table 2014-2019 Bob-White System Milking Equipment Product Capacity Production

(Tons) Price Cost (USD/Ton) Production Value (M USD) List

Figure 2014-2019 Bob-White System Milking Equipment Capacity Production (Tons)

and Growth Rate

Figure 2014-2019 Bob-White System Milking Equipment Market Share

Table BouMatic Information List

Table SWOT Analysis of BouMatic

Table 2014-2019 BouMatic Milking Equipment Product Capacity Production (Tons)

Price Cost (USD/Ton) Production Value (M USD) List

Figure 2014-2019 BouMatic Milking Equipment Capacity Production (Tons) and Growth

Rate

Figure 2014-2019 BouMatic Milking Equipment Market Share

Table Dairymaster Information List

Table SWOT Analysis of Dairymaster

Table 2014-2019 Dairymaster Milking Equipment Product Capacity Production (Tons)

Price Cost (USD/Ton) Production Value (M USD) List

Figure 2014-2019 Dairymaster Milking Equipment Capacity Production (Tons) and

Growth Rate

Figure 2014-2019 Dairymaster Milking Equipment Market Share

Table DeLaval Information List

Table SWOT Analysis of DeLaval

Table 2014-2019 DeLaval Milking Equipment Product Capacity Production (Tons) Price

Cost (USD/Ton) Production Value (M USD) List

Figure 2014-2019 DeLaval Milking Equipment Capacity Production (Tons) and Growth

Rate

Figure 2014-2019 DeLaval Milking Equipment Market Share



Table Westmoor Information List

Table SWOT Analysis of Westmoor

Table 2014-2019 Westmoor Milking Equipment Product Capacity Production (Tons)

Price Cost (USD/Ton) Production Value (M USD) List

Figure 2014-2019 Westmoor Milking Equipment Capacity Production (Tons) and

Growth Rate

Figure 2014-2019 Westmoor Milking Equipment Market Share

Table Ltd. Information List

Table SWOT Analysis of Ltd.

Table 2014-2019 Ltd. Milking Equipment Product Capacity Production (Tons) Price Cost (USD/Ton) Production Value (M USD) List

Figure 2014-2019 Ltd. Milking Equipment Capacity Production (Tons) and Growth Rate

Figure 2014-2019 Ltd. Milking Equipment Market Share



I would like to order

Product name: Global Milking Equipment Market Report 2019 - Market Size, Share, Price, Trend and

Forecast

Product link: https://marketpublishers.com/r/GD561998D4BDPEN.html

Price: US\$ 4,000.00 (Single User License / Electronic Delivery)

If you want to order Corporate License or Hard Copy, please, contact our Customer

Service:

info@marketpublishers.com

Payment

First name:

To pay by Credit Card (Visa, MasterCard, American Express, PayPal), please, click button on product page https://marketpublishers.com/r/GD561998D4BDPEN.html

To pay by Wire Transfer, please, fill in your contact details in the form below:

Last name:	
Email:	
Company:	
Address:	
City:	
Zip code:	
Country:	
Tel:	
Fax:	
Your message:	
	**All fields are required
	Custumer signature

Please, note that by ordering from marketpublishers.com you are agreeing to our Terms & Conditions at https://marketpublishers.com/docs/terms.html

To place an order via fax simply print this form, fill in the information below and fax the completed form to +44 20 7900 3970



