

Global Material Jetting (MJ) Equipment Market Report 2019 - Market Size, Share, Price, Trend and Forecast

https://marketpublishers.com/r/G6607ADDF58EPEN.html

Date: May 2019

Pages: 137

Price: US\$ 4,000.00 (Single User License)

ID: G6607ADDF58EPEN

Abstracts

The global market size of Material Jetting (MJ) Equipment is \$XX million in 2018 with XX CAGR from 2014 to 2018, and it is expected to reach \$XX million by the end of 2024 with a CAGR of XX% from 2019 to 2024.

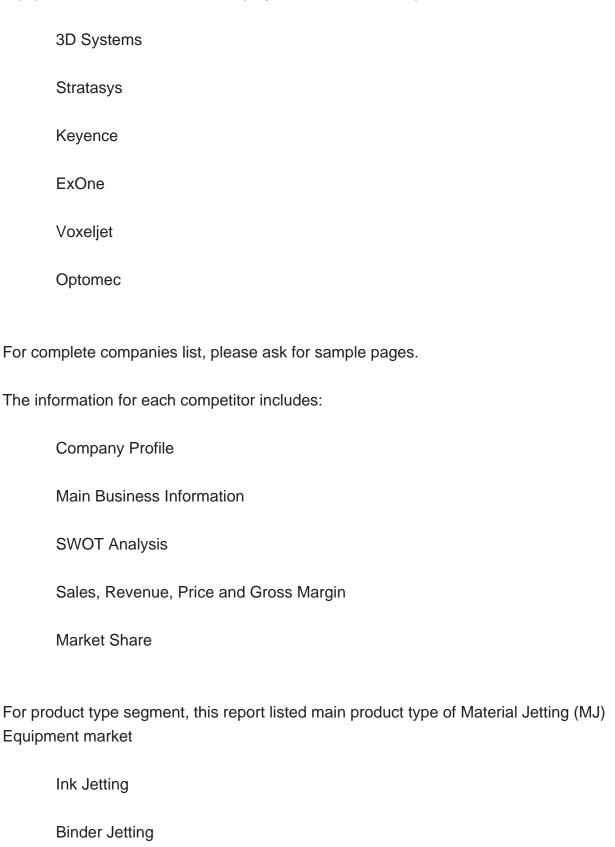
Global Material Jetting (MJ) Equipment Market Report 2019 - Market Size, Share, Price, Trend and Forecast is a professional and in-depth study on the current state of the global Material Jetting (MJ) Equipment industry. The key insights of the report:

- 1. The report provides key statistics on the market status of the Material Jetting (MJ) Equipment manufacturers and is a valuable source of guidance and direction for companies and individuals interested in the industry.
- 2. The report provides a basic overview of the industry including its definition, applications and manufacturing technology.
- 3. The report presents the company profile, product specifications, capacity, production value, and 2013-2018 market shares for key vendors.
- 4. The total market is further divided by company, by country, and by application/type for the competitive landscape analysis.
- 5. The report estimates 2019-2024 market development trends of Material Jetting (MJ) Equipment industry.
- 6. Analysis of upstream raw materials, downstream demand, and current market dynamics is also carried out
- 7. The report makes some important proposals for a new project of Material Jetting (MJ) Equipment Industry before evaluating its feasibility.

There are 4 key segments covered in this report: competitor segment, product type segment, end use/application segment and geography segment.

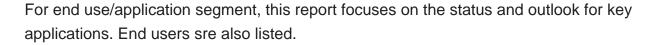



For competitor segment, the report includes global key players of Material Jetting (MJ) Equipment as well as some small players. At least 10 companies are included:





Aerosol Jetting





For geography segment, regional supply, application-wise and type-wise demand, major players, price is presented from 2013 to 2023. This report covers following regions:

North America

South America

Asia & Pacific

Europe

MEA (Middle East and Africa)

The key countries in each region are taken into consideration as well, such as United States, China, Japan, India, Korea, ASEAN, Germany, France, UK, Italy, Spain, CIS, and Brazil etc.

Reasons to Purchase this Report:

Analyzing the outlook of the market with the recent trends and SWOT analysis



Market dynamics scenario, along with growth opportunities of the market in the years to come

Market segmentation analysis including qualitative and quantitative research incorporating the impact of economic and non-economic aspects

Regional and country level analysis integrating the demand and supply forces that are influencing the growth of the market.

Market value (USD Million) and volume (Units Million) data for each segment and sub-segment

Competitive landscape involving the market share of major players, along with the new projects and strategies adopted by players in the past five years

Comprehensive company profiles covering the product offerings, key financial information, recent developments, SWOT analysis, and strategies employed by the major market players

1-year analyst support, along with the data support in excel format.

We also can offer customized report to fulfill special requirements of our clients. Regional and Countries report can be provided as well.



Contents

CHAPTER 1 EXECUTIVE SUMMARY

CHAPTER 2 ABBREVIATION AND ACRONYMS

CHAPTER 3 PREFACE

- 3.1 Research Scope
- 3.2 Research Methodology
 - 3.2.1 Primary Sources
 - 3.2.2 Secondary Sources
 - 3.2.3 Assumptions

CHAPTER 4 MARKET LANDSCAPE

- 4.1 Market Overview
- 4.2 Classification/Types
- 4.3 Application/End Users

CHAPTER 5 MARKET TREND ANALYSIS

- 5.1 Introduction
- 5.2 Drivers
- 5.3 Restraints
- 5.4 Opportunities
- 5.5 Threats

CHAPTER 6 INDUSTRY CHAIN ANALYSIS

- 6.1 Upstream/Suppliers Analysis
- 6.2 Material Jetting (MJ) Equipment Analysis
 - 6.2.1 Technology Analysis
 - 6.2.2 Cost Analysis
 - 6.2.3 Market Channel Analysis
- 6.3 Downstream Buyers/End Users

CHAPTER 7 LATEST MARKET DYNAMICS



- 7.1 Latest News
- 7.2 Merger and Acquisition
- 7.3 Planned/Future Project
- 7.4 Policy Dynamics

CHAPTER 8 TRADING ANALYSIS

- 8.1 Export of Material Jetting (MJ) Equipment by Region
- 8.2 Import of Material Jetting (MJ) Equipment by Region
- 8.3 Balance of Trade

CHAPTER 9 HISTORICAL AND CURRENT MATERIAL JETTING (MJ) EQUIPMENT IN NORTH AMERICA (2013-2018)

- 9.1 Material Jetting (MJ) Equipment Supply
- 9.2 Material Jetting (MJ) Equipment Demand by End Use
- 9.3 Competition by Players/Suppliers
- 9.4 Type Segmentation and Price
- 9.5 Key Countries Analysis
 - 9.5.1 US
 - 9.5.2 Canada
 - 9.5.3 Mexico

CHAPTER 10 HISTORICAL AND CURRENT MATERIAL JETTING (MJ) EQUIPMENT IN SOUTH AMERICA (2013-2018)

- 10.1 Material Jetting (MJ) Equipment Supply
- 10.2 Material Jetting (MJ) Equipment Demand by End Use
- 10.3 Competition by Players/Suppliers
- 10.4 Type Segmentation and Price
- 10.5 Key Countries Analysis
 - 10.5.1 Brazil
 - 10.5.2 Argentina
 - 10.5.3 Chile
 - 10.5.4 Peru

CHAPTER 11 HISTORICAL AND CURRENT MATERIAL JETTING (MJ) EQUIPMENT IN ASIA & PACIFIC (2013-2018)



- 11.1 Material Jetting (MJ) Equipment Supply
- 11.2 Material Jetting (MJ) Equipment Demand by End Use
- 11.3 Competition by Players/Suppliers
- 11.4 Type Segmentation and Price
- 11.5 Key Countries Analysis
 - 11.5.1 China
 - 11.5.2 India
 - 11.5.3 Japan
 - 11.5.4 South Korea
 - 11.5.5 ASEAN
 - 11.5.6 Australia

CHAPTER 12 HISTORICAL AND CURRENT MATERIAL JETTING (MJ) EQUIPMENT IN EUROPE (2013-2018)

- 12.1 Material Jetting (MJ) Equipment Supply
- 12.2 Material Jetting (MJ) Equipment Demand by End Use
- 12.3 Competition by Players/Suppliers
- 12.4 Type Segmentation and Price
- 12.5 Key Countries Analysis
 - 12.5.1 Germany
 - 12.5.2 France
 - 12.5.3 UK
 - 12.5.4 Italy
 - 12.5.5 Spain
 - 12.5.6 Belgium
 - 12.5.7 Netherlands
 - 12.5.8 Austria
 - 12.5.9 Poland
 - 12.5.10 Russia

CHAPTER 13 HISTORICAL AND CURRENT MATERIAL JETTING (MJ) EQUIPMENT IN MEA (2013-2018)

- 13.1 Material Jetting (MJ) Equipment Supply
- 13.2 Material Jetting (MJ) Equipment Demand by End Use
- 13.3 Competition by Players/Suppliers
- 13.4 Type Segmentation and Price
- 13.5 Key Countries Analysis



- 13.5.1 Egypt
- 13.5.2 Iran
- 13.5.3 Israel
- 13.5.4 South Africa
- 13.5.5 GCC
- 13.5.6 Turkey

CHAPTER 14 SUMMARY FOR GLOBAL MATERIAL JETTING (MJ) EQUIPMENT (2013-2018)

- 14.1 Material Jetting (MJ) Equipment Supply
- 14.2 Material Jetting (MJ) Equipment Demand by End Use
- 14.3 Competition by Players/Suppliers
- 14.4 Type Segmentation and Price

CHAPTER 15 GLOBAL MATERIAL JETTING (MJ) EQUIPMENT FORECAST (2019-2023)

- 15.1 Material Jetting (MJ) Equipment Supply Forecast
- 15.2 Material Jetting (MJ) Equipment Demand Forecast
- 15.3 Competition by Players/Suppliers
- 15.4 Type Segmentation and Price Forecast

CHAPTER 16 ANALYSIS OF GLOBAL KEY VENDORS

- 16.1 3D Systems
 - 16.1.1 Company Profile
 - 16.1.2 Main Business and Material Jetting (MJ) Equipment Information
 - 16.1.3 SWOT Analysis of 3D Systems
- 16.1.4 3D Systems Material Jetting (MJ) Equipment Sales, Revenue, Price and Gross Margin (2014-2019)
- 16.2 Stratasys
 - 16.2.1 Company Profile
 - 16.2.2 Main Business and Material Jetting (MJ) Equipment Information
 - 16.2.3 SWOT Analysis of Stratasys
- 16.2.4 Stratasys Material Jetting (MJ) Equipment Sales, Revenue, Price and Gross Margin (2014-2019)
- 16.3 Keyence
 - 16.3.1 Company Profile



- 16.3.2 Main Business and Material Jetting (MJ) Equipment Information
- 16.3.3 SWOT Analysis of Keyence
- 16.3.4 Keyence Material Jetting (MJ) Equipment Sales, Revenue, Price and Gross Margin (2014-2019)
- 16.4 ExOne
 - 16.4.1 Company Profile
 - 16.4.2 Main Business and Material Jetting (MJ) Equipment Information
 - 16.4.3 SWOT Analysis of ExOne
- 16.4.4 ExOne Material Jetting (MJ) Equipment Sales, Revenue, Price and Gross Margin (2014-2019)
- 16.5 Voxeljet
 - 16.5.1 Company Profile
 - 16.5.2 Main Business and Material Jetting (MJ) Equipment Information
- 16.5.3 SWOT Analysis of Voxeljet
- 16.5.4 Voxeljet Material Jetting (MJ) Equipment Sales, Revenue, Price and Gross Margin (2014-2019)
- 16.6 Optomec
 - 16.6.1 Company Profile
 - 16.6.2 Main Business and Material Jetting (MJ) Equipment Information
 - 16.6.3 SWOT Analysis of Optomec
- 16.6.4 Optomec Material Jetting (MJ) Equipment Sales, Revenue, Price and Gross Margin (2014-2019)
- 16.7 Addwii
 - 16.7.1 Company Profile
 - 16.7.2 Main Business and Material Jetting (MJ) Equipment Information
 - 16.7.3 SWOT Analysis of Addwii
- 16.7.4 Addwii Material Jetting (MJ) Equipment Sales, Revenue, Price and Gross Margin (2014-2019)



Tables & Figures

TABLES AND FIGURES

Table Abbreviation and Acronyms List

Table Research Scope of Material Jetting (MJ) Equipment Report

Table Primary Sources of Material Jetting (MJ) Equipment Report

Table Secondary Sources of Material Jetting (MJ) Equipment Report

Table Major Assumptions of Material Jetting (MJ) Equipment Report

Figure Material Jetting (MJ) Equipment Picture

Table Material Jetting (MJ) Equipment Classification

Table Material Jetting (MJ) Equipment Applications List

Table Drivers of Material Jetting (MJ) Equipment Market

Table Restraints of Material Jetting (MJ) Equipment Market

Table Opportunities of Material Jetting (MJ) Equipment Market

Table Threats of Material Jetting (MJ) Equipment Market

Table Raw Materials Suppliers List

Table Different Production Methods of Material Jetting (MJ) Equipment

Table Cost Structure Analysis of Material Jetting (MJ) Equipment

Table Key End Users List

Table Latest News of Material Jetting (MJ) Equipment Market

Table Merger and Acquisition List

Table Planned/Future Project of Material Jetting (MJ) Equipment Market

Table Policy of Material Jetting (MJ) Equipment Market

Table 2014-2024 Regional Export of Material Jetting (MJ) Equipment

Table 2014-2024 Regional Import of Material Jetting (MJ) Equipment

Table 2014-2024 Regional Trade Balance

Figure 2014-2024 Regional Trade Balance

Table 2014-2024 North America Material Jetting (MJ) Equipment Market Size (M USD) and Market Volume (Tons) List

Figure 2014-2024 North America Material Jetting (MJ) Equipment Market Size (M USD) and CAGR

Figure 2014-2024 North America Material Jetting (MJ) Equipment Market Volume (Tons) and CAGR

Table 2014-2024 North America Material Jetting (MJ) Equipment Demand (Tons) List by Application

Table 2014-2019 North America Material Jetting (MJ) Equipment Key Players Sales (Tons) List

Table 2014-2019 North America Material Jetting (MJ) Equipment Key Players Market



Share List

Table 2014-2024 North America Material Jetting (MJ) Equipment Demand (Tons) List by Type

Table 2014-2019 North America Material Jetting (MJ) Equipment Price (USD/Ton) List by Type

Table 2014-2024 US Material Jetting (MJ) Equipment Market Size (M USD) and Market Volume (Tons) List

Table 2014-2024 US Material Jetting (MJ) Equipment Import & Export (Tons) List Table 2014-2024 Canada Material Jetting (MJ) Equipment Market Size (M USD) and Market Volume (Tons) List

Table 2014-2024 Canada Material Jetting (MJ) Equipment Import & Export (Tons) List Table 2014-2024 Mexico Material Jetting (MJ) Equipment Market Size (M USD) and Market Volume (Tons) List

Table 2014-2024 Mexico Material Jetting (MJ) Equipment Import & Export (Tons) List Table 2014-2024 South America Material Jetting (MJ) Equipment Market Size (M USD) and Market Volume (Tons) List

Figure 2014-2024 South America Material Jetting (MJ) Equipment Market Size (M USD) and CAGR

Figure 2014-2024 South America Material Jetting (MJ) Equipment Market Volume (Tons) and CAGR

Table 2014-2024 South America Material Jetting (MJ) Equipment Demand (Tons) List by Application

Table 2014-2019 South America Material Jetting (MJ) Equipment Key Players Sales (Tons) List

Table 2014-2019 South America Material Jetting (MJ) Equipment Key Players Market Share List

Table 2014-2024 South America Material Jetting (MJ) Equipment Demand (Tons) List by Type

Table 2014-2019 South America Material Jetting (MJ) Equipment Price (USD/Ton) List by Type

Table 2014-2024 Brazil Material Jetting (MJ) Equipment Market Size (M USD) and Market Volume (Tons) List

Table 2014-2024 Brazil Material Jetting (MJ) Equipment Import & Export (Tons) List Table 2014-2024 Argentina Material Jetting (MJ) Equipment Market Size (M USD) and Market Volume (Tons) List

Table 2014-2024 Argentina Material Jetting (MJ) Equipment Import & Export (Tons) List Table 2014-2024 Chile Material Jetting (MJ) Equipment Market Size (M USD) and Market Volume (Tons) List

Table 2014-2024 Chile Material Jetting (MJ) Equipment Import & Export (Tons) List



Table 2014-2024 Peru Material Jetting (MJ) Equipment Market Size (M USD) and Market Volume (Tons) List

Table 2014-2024 Peru Material Jetting (MJ) Equipment Import & Export (Tons) List Table 2014-2024 Asia & Pacific Material Jetting (MJ) Equipment Market Size (M USD) and Market Volume (Tons) List

Figure 2014-2024 Asia & Pacific Material Jetting (MJ) Equipment Market Size (M USD) and CAGR

Figure 2014-2024 Asia & Pacific Material Jetting (MJ) Equipment Market Volume (Tons) and CAGR

Table 2014-2024 Asia & Pacific Material Jetting (MJ) Equipment Demand (Tons) List by Application

Table 2014-2019 Asia & Pacific Material Jetting (MJ) Equipment Key Players Sales (Tons) List

Table 2014-2019 Asia & Pacific Material Jetting (MJ) Equipment Key Players Market Share List

Table 2014-2024 Asia & Pacific Material Jetting (MJ) Equipment Demand (Tons) List by Type

Table 2014-2019 Asia & Pacific Material Jetting (MJ) Equipment Price (USD/Ton) List by Type

Table 2014-2024 China Material Jetting (MJ) Equipment Market Size (M USD) and Market Volume (Tons) List

Table 2014-2024 China Material Jetting (MJ) Equipment Import & Export (Tons) List Table 2014-2024 India Material Jetting (MJ) Equipment Market Size (M USD) and Market Volume (Tons) List

Table 2014-2024 India Material Jetting (MJ) Equipment Import & Export (Tons) List Table 2014-2024 Japan Material Jetting (MJ) Equipment Market Size (M USD) and Market Volume (Tons) List

Table 2014-2024 Japan Material Jetting (MJ) Equipment Import & Export (Tons) List Table 2014-2024 South Korea Material Jetting (MJ) Equipment Market Size (M USD) and Market Volume (Tons) List

Table 2014-2024 South Korea Material Jetting (MJ) Equipment Import & Export (Tons) List

Table 2014-2024 ASEAN Material Jetting (MJ) Equipment Market Size (M USD) List

Table 2014-2024 ASEAN Material Jetting (MJ) Equipment Market Volume (Tons) List

Table 2014-2024 ASEAN Material Jetting (MJ) Equipment Import (Tons) List

Table 2014-2024 ASEAN Material Jetting (MJ) Equipment Export (Tons) List

Table 2014-2024 Australia Material Jetting (MJ) Equipment Market Size (M USD) and Market Volume (Tons) List

Table 2014-2024 Australia Material Jetting (MJ) Equipment Import & Export (Tons) List



Table 2014-2024 Europe Material Jetting (MJ) Equipment Market Size (M USD) and Market Volume (Tons) List

Figure 2014-2024 Europe Material Jetting (MJ) Equipment Market Size (M USD) and CAGR

Figure 2014-2024 Europe Material Jetting (MJ) Equipment Market Volume (Tons) and CAGR

Table 2014-2024 Europe Material Jetting (MJ) Equipment Demand (Tons) List by Application

Table 2014-2019 Europe Material Jetting (MJ) Equipment Key Players Sales (Tons) List Table 2014-2019 Europe Material Jetting (MJ) Equipment Key Players Market Share List

Table 2014-2024 Europe Material Jetting (MJ) Equipment Demand (Tons) List by Type Table 2014-2019 Europe Material Jetting (MJ) Equipment Price (USD/Ton) List by Type Table 2014-2024 Germany Material Jetting (MJ) Equipment Market Size (M USD) and Market Volume (Tons) List

Table 2014-2024 Germany Material Jetting (MJ) Equipment Import & Export (Tons) List Table 2014-2024 France Material Jetting (MJ) Equipment Market Size (M USD) and Market Volume (Tons) List

Table 2014-2024 France Material Jetting (MJ) Equipment Import & Export (Tons) List Table 2014-2024 UK Material Jetting (MJ) Equipment Market Size (M USD) and Market Volume (Tons) List

Table 2014-2024 UK Material Jetting (MJ) Equipment Import & Export (Tons) List Table 2014-2024 Italy Material Jetting (MJ) Equipment Market Size (M USD) and Market Volume (Tons) List

Table 2014-2024 Italy Material Jetting (MJ) Equipment Import & Export (Tons) List Table 2014-2024 Spain Material Jetting (MJ) Equipment Market Size (M USD) and Market Volume (Tons) List

Table 2014-2024 Spain Material Jetting (MJ) Equipment Import & Export (Tons) List Table 2014-2024 Belgium Material Jetting (MJ) Equipment Market Size (M USD) and Market Volume (Tons) List

Table 2014-2024 Belgium Material Jetting (MJ) Equipment Import & Export (Tons) List Table 2014-2024 Netherlands Material Jetting (MJ) Equipment Market Size (M USD) and Market Volume (Tons) List

Table 2014-2024 Netherlands Material Jetting (MJ) Equipment Import & Export (Tons) List

Table 2014-2024 Austria Material Jetting (MJ) Equipment Market Size (M USD) and Market Volume (Tons) List

Table 2014-2024 Austria Material Jetting (MJ) Equipment Import & Export (Tons) List Table 2014-2024 Poland Material Jetting (MJ) Equipment Market Size (M USD) and



Market Volume (Tons) List

Table 2014-2024 Poland Material Jetting (MJ) Equipment Import & Export (Tons) List Table 2014-2024 Russia Material Jetting (MJ) Equipment Market Size (M USD) and Market Volume (Tons) List

Table 2014-2024 Russia Material Jetting (MJ) Equipment Import & Export (Tons) List Table 2014-2024 MEA Material Jetting (MJ) Equipment Market Size (M USD) and Market Volume (Tons) List

Figure 2014-2024 MEA Material Jetting (MJ) Equipment Market Size (M USD) and CAGR

Figure 2014-2024 MEA Material Jetting (MJ) Equipment Market Volume (Tons) and CAGR

Table 2014-2024 MEA Material Jetting (MJ) Equipment Demand (Tons) List by Application

Table 2014-2019 MEA Material Jetting (MJ) Equipment Key Players Sales (Tons) List Table 2014-2019 MEA Material Jetting (MJ) Equipment Key Players Market Share List Table 2014-2024 MEA Material Jetting (MJ) Equipment Demand (Tons) List by Type Table 2014-2019 MEA Material Jetting (MJ) Equipment Price (USD/Ton) List by Type Table 2014-2024 Egypt Material Jetting (MJ) Equipment Market Size (M USD) and Market Volume (Tons) List

Table 2014-2024 Egypt Material Jetting (MJ) Equipment Import & Export (Tons) List Table 2014-2024 Iran Material Jetting (MJ) Equipment Market Size (M USD) and Market Volume (Tons) List

Table 2014-2024 Iran Material Jetting (MJ) Equipment Import & Export (Tons) List Table 2014-2024 Israel Material Jetting (MJ) Equipment Market Size (M USD) and Market Volume (Tons) List

Table 2014-2024 Israel Material Jetting (MJ) Equipment Import & Export (Tons) List Table 2014-2024 South Africa Material Jetting (MJ) Equipment Market Size (M USD) and Market Volume (Tons) List

Table 2014-2024 South Africa Material Jetting (MJ) Equipment Import & Export (Tons) List

Table 2014-2024 GCC Material Jetting (MJ) Equipment Market Size (M USD) and Market Volume (Tons) List

Table 2014-2024 GCC Material Jetting (MJ) Equipment Import & Export (Tons) List Table 2014-2024 Turkey Material Jetting (MJ) Equipment Market Size (M USD) and Market Volume (Tons) List

Table 2014-2024 Turkey Material Jetting (MJ) Equipment Import & Export (Tons) List Table 2014-2019 Global Material Jetting (MJ) Equipment Market Size (M USD) List by Region

Table 2014-2019 Global Material Jetting (MJ) Equipment Market Size Share List by



Region

Table 2014-2019 Global Material Jetting (MJ) Equipment Market Volume (Tons) List by Region

Table 2014-2019 Global Material Jetting (MJ) Equipment Market Volume Share List by Region

Table 2014-2019 Global Material Jetting (MJ) Equipment Demand (Tons) List by Application

Table 2014-2019 Global Material Jetting (MJ) Equipment Demand Market Share List by Application

Table 2014-2019 Global Material Jetting (MJ) Equipment Capacity (Tons) List

Table 2014-2019 Global Material Jetting (MJ) Equipment Key Vendors Capacity Share List

Table 2014-2019 Global Material Jetting (MJ) Equipment Key Vendors Production (Tons) List

Table 2014-2019 Global Material Jetting (MJ) Equipment Key Vendors Production Share List

Figure 2014-2019 Global Material Jetting (MJ) Equipment Capacity Production and Growth Rate

Table 2014-2019 Global Material Jetting (MJ) Equipment Key Vendors Production Value (M USD) List

Figure 2014-2019 Global Material Jetting (MJ) Equipment Production Value (M USD) and Growth Rate

Table 2014-2019 Global Material Jetting (MJ) Equipment Key Vendors Production Value Share List

Table 2014-2019 Global Material Jetting (MJ) Equipment Demand (Tons) List by Type Table 2014-2019 Global Material Jetting (MJ) Equipment Demand Market Share List by Type

Table 2014-2019 Regional Material Jetting (MJ) Equipment Price (USD/Ton) List Table 2019-2024 Global Material Jetting (MJ) Equipment Market Size (M USD) List by Region

Table 2019-2024 Global Material Jetting (MJ) Equipment Market Size Share List by Region

Table 2019-2024 Global Material Jetting (MJ) Equipment Market Volume (Tons) List by Region

Table 2019-2024 Global Material Jetting (MJ) Equipment Market Volume Share List by Region

Table 2019-2024 Global Material Jetting (MJ) Equipment Demand (Tons) List by Application

Table 2019-2024 Global Material Jetting (MJ) Equipment Demand Market Share List by



Application

Table 2019-2024 Global Material Jetting (MJ) Equipment Capacity (Tons) List

Table 2019-2024 Global Material Jetting (MJ) Equipment Key Vendors Capacity Share List

Table 2019-2024 Global Material Jetting (MJ) Equipment Key Vendors Production (Tons) List

Table 2019-2024 Global Material Jetting (MJ) Equipment Key Vendors Production Share List

Figure 2019-2024 Global Material Jetting (MJ) Equipment Capacity Production and Growth Rate

Table 2019-2024 Global Material Jetting (MJ) Equipment Key Vendors Production Value (M USD) List

Figure 2019-2024 Global Material Jetting (MJ) Equipment Production Value (M USD) and Growth Rate

Table 2019-2024 Global Material Jetting (MJ) Equipment Key Vendors Production Value Share List

Table 2019-2024 Global Material Jetting (MJ) Equipment Demand (Tons) List by Type Table 2019-2024 Global Material Jetting (MJ) Equipment Demand Market Share List by Type

Table 2019-2024 Regional Material Jetting (MJ) Equipment Price (USD/Ton) List Table 3D Systems Information List

Table SWOT Analysis of 3D Systems

Table 2014-2019 3D Systems Material Jetting (MJ) Equipment Product Capacity

Production (Tons) Price Cost (USD/Ton) Production Value (M USD) List

Figure 2014-2019 3D Systems Material Jetting (MJ) Equipment Capacity Production (Tons) and Growth Rate

Figure 2014-2019 3D Systems Material Jetting (MJ) Equipment Market Share Table Stratasys Information List

Table SWOT Analysis of Stratasys

Table 2014-2019 Stratasys Material Jetting (MJ) Equipment Product Capacity

Production (Tons) Price Cost (USD/Ton) Production Value (M USD) List

Figure 2014-2019 Stratasys Material Jetting (MJ) Equipment Capacity Production (Tons) and Growth Rate

Figure 2014-2019 Stratasys Material Jetting (MJ) Equipment Market Share

Table Keyence Information List

Table SWOT Analysis of Keyence

Table 2014-2019 Keyence Material Jetting (MJ) Equipment Product Capacity

Production (Tons) Price Cost (USD/Ton) Production Value (M USD) List

Figure 2014-2019 Keyence Material Jetting (MJ) Equipment Capacity Production (Tons)



and Growth Rate

Figure 2014-2019 Keyence Material Jetting (MJ) Equipment Market Share

Table ExOne Information List

Table SWOT Analysis of ExOne

Table 2014-2019 ExOne Material Jetting (MJ) Equipment Product Capacity Production

(Tons) Price Cost (USD/Ton) Production Value (M USD) List

Figure 2014-2019 ExOne Material Jetting (MJ) Equipment Capacity Production (Tons)

and Growth Rate

Figure 2014-2019 ExOne Material Jetting (MJ) Equipment Market Share

Table Voxeljet Information List

Table SWOT Analysis of Voxeljet

Table 2014-2019 Voxeljet Material Jetting (MJ) Equipment Product Capacity Production

(Tons) Price Cost (USD/Ton) Production Value (M USD) List

Figure 2014-2019 Voxeljet Material Jetting (MJ) Equipment Capacity Production (Tons)

and Growth Rate

Figure 2014-2019 Voxeljet Material Jetting (MJ) Equipment Market Share

Table Optomec Information List

Table SWOT Analysis of Optomec

Table 2014-2019 Optomec Material Jetting (MJ) Equipment Product Capacity

Production (Tons) Price Cost (USD/Ton) Production Value (M USD) List

Figure 2014-2019 Optomec Material Jetting (MJ) Equipment Capacity Production

(Tons) and Growth Rate

Figure 2014-2019 Optomec Material Jetting (MJ) Equipment Market Share

Table Addwii Information List

Table SWOT Analysis of Addwii

Table 2014-2019 Addwii Material Jetting (MJ) Equipment Product Capacity Production

(Tons) Price Cost (USD/Ton) Production Value (M USD) List

Figure 2014-2019 Addwii Material Jetting (MJ) Equipment Capacity Production (Tons)

and Growth Rate

Figure 2014-2019 Addwii Material Jetting (MJ) Equipment Market Share



I would like to order

Product name: Global Material Jetting (MJ) Equipment Market Report 2019 - Market Size, Share, Price,

Trend and Forecast

Product link: https://marketpublishers.com/r/G6607ADDF58EPEN.html

Price: US\$ 4,000.00 (Single User License / Electronic Delivery)

If you want to order Corporate License or Hard Copy, please, contact our Customer

Service:

info@marketpublishers.com

Payment

First name:

To pay by Credit Card (Visa, MasterCard, American Express, PayPal), please, click button on product page https://marketpublishers.com/r/G6607ADDF58EPEN.html

To pay by Wire Transfer, please, fill in your contact details in the form below:

| Last name: | |
|---------------|---------------------------|
| Email: | |
| Company: | |
| Address: | |
| City: | |
| Zip code: | |
| Country: | |
| Tel: | |
| Fax: | |
| Your message: | |
| | |
| | |
| | |
| | **All fields are required |
| | Custumer signature |
| | |

Please, note that by ordering from marketpublishers.com you are agreeing to our Terms & Conditions at https://marketpublishers.com/docs/terms.html

To place an order via fax simply print this form, fill in the information below and fax the completed form to +44 20 7900 3970

