

# Global Linear Low-density Polyethylene Market Report 2019 - Market Size, Share, Price, Trend and Forecast

https://marketpublishers.com/r/GFA0223025EEN.html

Date: May 2019

Pages: 141

Price: US\$ 4,000.00 (Single User License)

ID: GFA0223025EEN

### **Abstracts**

The global market size of Linear Low-density Polyethylene is \$XX million in 2018 with XX CAGR from 2014 to 2018, and it is expected to reach \$XX million by the end of 2024 with a CAGR of XX% from 2019 to 2024.

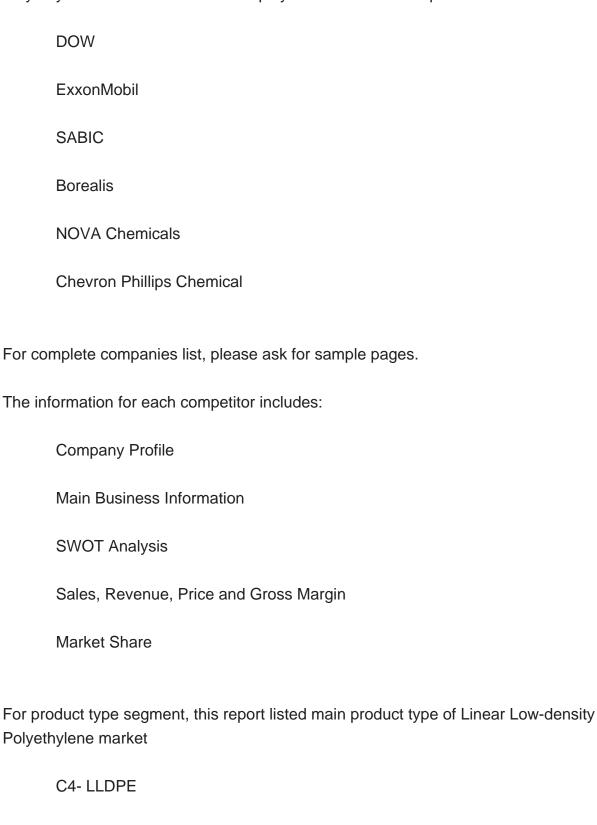
Global Linear Low-density Polyethylene Market Report 2019 - Market Size, Share, Price, Trend and Forecast is a professional and in-depth study on the current state of the global Linear Low-density Polyethylene industry. The key insights of the report:

- 1. The report provides key statistics on the market status of the Linear Low-density Polyethylene manufacturers and is a valuable source of guidance and direction for companies and individuals interested in the industry.
- 2. The report provides a basic overview of the industry including its definition, applications and manufacturing technology.
- 3. The report presents the company profile, product specifications, capacity, production value, and 2013-2018 market shares for key vendors.
- 4. The total market is further divided by company, by country, and by application/type for the competitive landscape analysis.
- 5. The report estimates 2019-2024 market development trends of Linear Low-density Polyethylene industry.
- 6. Analysis of upstream raw materials, downstream demand, and current market dynamics is also carried out
- 7. The report makes some important proposals for a new project of Linear Low-density Polyethylene Industry before evaluating its feasibility.

There are 4 key segments covered in this report: competitor segment, product type segment, end use/application segment and geography segment.



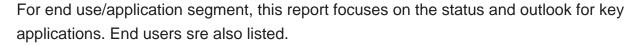
For competitor segment, the report includes global key players of Linear Low-density Polyethylene as well as some small players. At least 19 companies are included:




C6-LLDPE



### C8- LLDPE





For geography segment, regional supply, application-wise and type-wise demand, major players, price is presented from 2013 to 2023. This report covers following regions:

North America

South America

Asia & Pacific

Europe

MEA (Middle East and Africa)

The key countries in each region are taken into consideration as well, such as United States, China, Japan, India, Korea, ASEAN, Germany, France, UK, Italy, Spain, CIS, and Brazil etc.

Reasons to Purchase this Report:

Analyzing the outlook of the market with the recent trends and SWOT analysis



Market dynamics scenario, along with growth opportunities of the market in the years to come

Market segmentation analysis including qualitative and quantitative research incorporating the impact of economic and non-economic aspects

Regional and country level analysis integrating the demand and supply forces that are influencing the growth of the market.

Market value (USD Million) and volume (Units Million) data for each segment and sub-segment

Competitive landscape involving the market share of major players, along with the new projects and strategies adopted by players in the past five years

Comprehensive company profiles covering the product offerings, key financial information, recent developments, SWOT analysis, and strategies employed by the major market players

1-year analyst support, along with the data support in excel format.

We also can offer customized report to fulfill special requirements of our clients. Regional and Countries report can be provided as well.



### **Contents**

#### **CHAPTER 1 EXECUTIVE SUMMARY**

#### **CHAPTER 2 ABBREVIATION AND ACRONYMS**

#### **CHAPTER 3 PREFACE**

- 3.1 Research Scope
- 3.2 Research Methodology
  - 3.2.1 Primary Sources
  - 3.2.2 Secondary Sources
  - 3.2.3 Assumptions

### **CHAPTER 4 MARKET LANDSCAPE**

- 4.1 Market Overview
- 4.2 Classification/Types
- 4.3 Application/End Users

### **CHAPTER 5 MARKET TREND ANALYSIS**

- 5.1 Introduction
- 5.2 Drivers
- 5.3 Restraints
- 5.4 Opportunities
- 5.5 Threats

### **CHAPTER 6 INDUSTRY CHAIN ANALYSIS**

- 6.1 Upstream/Suppliers Analysis
- 6.2 Linear Low-density Polyethylene Analysis
  - 6.2.1 Technology Analysis
  - 6.2.2 Cost Analysis
  - 6.2.3 Market Channel Analysis
- 6.3 Downstream Buyers/End Users

### **CHAPTER 7 LATEST MARKET DYNAMICS**



- 7.1 Latest News
- 7.2 Merger and Acquisition
- 7.3 Planned/Future Project
- 7.4 Policy Dynamics

#### **CHAPTER 8 TRADING ANALYSIS**

- 8.1 Export of Linear Low-density Polyethylene by Region
- 8.2 Import of Linear Low-density Polyethylene by Region
- 8.3 Balance of Trade

## CHAPTER 9 HISTORICAL AND CURRENT LINEAR LOW-DENSITY POLYETHYLENE IN NORTH AMERICA (2013-2018)

- 9.1 Linear Low-density Polyethylene Supply
- 9.2 Linear Low-density Polyethylene Demand by End Use
- 9.3 Competition by Players/Suppliers
- 9.4 Type Segmentation and Price
- 9.5 Key Countries Analysis
  - 9.5.1 US
  - 9.5.2 Canada
  - 9.5.3 Mexico

# CHAPTER 10 HISTORICAL AND CURRENT LINEAR LOW-DENSITY POLYETHYLENE IN SOUTH AMERICA (2013-2018)

- 10.1 Linear Low-density Polyethylene Supply
- 10.2 Linear Low-density Polyethylene Demand by End Use
- 10.3 Competition by Players/Suppliers
- 10.4 Type Segmentation and Price
- 10.5 Key Countries Analysis
  - 10.5.1 Brazil
  - 10.5.2 Argentina
  - 10.5.3 Chile
  - 10.5.4 Peru

# CHAPTER 11 HISTORICAL AND CURRENT LINEAR LOW-DENSITY POLYETHYLENE IN ASIA & PACIFIC (2013-2018)



- 11.1 Linear Low-density Polyethylene Supply
- 11.2 Linear Low-density Polyethylene Demand by End Use
- 11.3 Competition by Players/Suppliers
- 11.4 Type Segmentation and Price
- 11.5 Key Countries Analysis
  - 11.5.1 China
  - 11.5.2 India
  - 11.5.3 Japan
  - 11.5.4 South Korea
  - 11.5.5 ASEAN
  - 11.5.6 Australia

## CHAPTER 12 HISTORICAL AND CURRENT LINEAR LOW-DENSITY POLYETHYLENE IN EUROPE (2013-2018)

- 12.1 Linear Low-density Polyethylene Supply
- 12.2 Linear Low-density Polyethylene Demand by End Use
- 12.3 Competition by Players/Suppliers
- 12.4 Type Segmentation and Price
- 12.5 Key Countries Analysis
  - 12.5.1 Germany
  - 12.5.2 France
  - 12.5.3 UK
  - 12.5.4 Italy
  - 12.5.5 Spain
  - 12.5.6 Belgium
  - 12.5.7 Netherlands
  - 12.5.8 Austria
  - 12.5.9 Poland
  - 12.5.10 Russia

# CHAPTER 13 HISTORICAL AND CURRENT LINEAR LOW-DENSITY POLYETHYLENE IN MEA (2013-2018)

- 13.1 Linear Low-density Polyethylene Supply
- 13.2 Linear Low-density Polyethylene Demand by End Use
- 13.3 Competition by Players/Suppliers
- 13.4 Type Segmentation and Price
- 13.5 Key Countries Analysis



- 13.5.1 Egypt
- 13.5.2 Iran
- 13.5.3 Israel
- 13.5.4 South Africa
- 13.5.5 GCC
- 13.5.6 Turkey

### CHAPTER 14 SUMMARY FOR GLOBAL LINEAR LOW-DENSITY POLYETHYLENE (2013-2018)

- 14.1 Linear Low-density Polyethylene Supply
- 14.2 Linear Low-density Polyethylene Demand by End Use
- 14.3 Competition by Players/Suppliers
- 14.4 Type Segmentation and Price

## CHAPTER 15 GLOBAL LINEAR LOW-DENSITY POLYETHYLENE FORECAST (2019-2023)

- 15.1 Linear Low-density Polyethylene Supply Forecast
- 15.2 Linear Low-density Polyethylene Demand Forecast
- 15.3 Competition by Players/Suppliers
- 15.4 Type Segmentation and Price Forecast

#### **CHAPTER 16 ANALYSIS OF GLOBAL KEY VENDORS**

- 16.1 DOW
  - 16.1.1 Company Profile
  - 16.1.2 Main Business and Linear Low-density Polyethylene Information
  - 16.1.3 SWOT Analysis of DOW
- 16.1.4 DOW Linear Low-density Polyethylene Sales, Revenue, Price and Gross

Margin (2014-2019)

- 16.2 ExxonMobil
  - 16.2.1 Company Profile
  - 16.2.2 Main Business and Linear Low-density Polyethylene Information
  - 16.2.3 SWOT Analysis of ExxonMobil
- 16.2.4 ExxonMobil Linear Low-density Polyethylene Sales, Revenue, Price and Gross Margin (2014-2019)
- **16.3 SABIC** 
  - 16.3.1 Company Profile



- 16.3.2 Main Business and Linear Low-density Polyethylene Information
- 16.3.3 SWOT Analysis of SABIC
- 16.3.4 SABIC Linear Low-density Polyethylene Sales, Revenue, Price and Gross Margin (2014-2019)
- 16.4 Borealis
  - 16.4.1 Company Profile
  - 16.4.2 Main Business and Linear Low-density Polyethylene Information
  - 16.4.3 SWOT Analysis of Borealis
- 16.4.4 Borealis Linear Low-density Polyethylene Sales, Revenue, Price and Gross Margin (2014-2019)
- 16.5 NOVA Chemicals
- 16.5.1 Company Profile
- 16.5.2 Main Business and Linear Low-density Polyethylene Information
- 16.5.3 SWOT Analysis of NOVA Chemicals
- 16.5.4 NOVA Chemicals Linear Low-density Polyethylene Sales, Revenue, Price and Gross Margin (2014-2019)
- 16.6 Chevron Phillips Chemical
  - 16.6.1 Company Profile
  - 16.6.2 Main Business and Linear Low-density Polyethylene Information
  - 16.6.3 SWOT Analysis of Chevron Phillips Chemical
- 16.6.4 Chevron Phillips Chemical Linear Low-density Polyethylene Sales, Revenue, Price and Gross Margin (2014-2019)
- 16.7 Petro Rabigh
  - 16.7.1 Company Profile
  - 16.7.2 Main Business and Linear Low-density Polyethylene Information
  - 16.7.3 SWOT Analysis of Petro Rabigh
- 16.7.4 Petro Rabigh Linear Low-density Polyethylene Sales, Revenue, Price and Gross Margin (2014-2019)



### **Tables & Figures**

#### **TABLES AND FIGURES**

Table Abbreviation and Acronyms List

Table Research Scope of Linear Low-density Polyethylene Report

Table Primary Sources of Linear Low-density Polyethylene Report

Table Secondary Sources of Linear Low-density Polyethylene Report

Table Major Assumptions of Linear Low-density Polyethylene Report

Figure Linear Low-density Polyethylene Picture

Table Linear Low-density Polyethylene Classification

Table Linear Low-density Polyethylene Applications List

Table Drivers of Linear Low-density Polyethylene Market

Table Restraints of Linear Low-density Polyethylene Market

Table Opportunities of Linear Low-density Polyethylene Market

Table Threats of Linear Low-density Polyethylene Market

Table Raw Materials Suppliers List

Table Different Production Methods of Linear Low-density Polyethylene

Table Cost Structure Analysis of Linear Low-density Polyethylene

Table Key End Users List

Table Latest News of Linear Low-density Polyethylene Market

Table Merger and Acquisition List

Table Planned/Future Project of Linear Low-density Polyethylene Market

Table Policy of Linear Low-density Polyethylene Market

Table 2014-2024 Regional Export of Linear Low-density Polyethylene

Table 2014-2024 Regional Import of Linear Low-density Polyethylene

Table 2014-2024 Regional Trade Balance

Figure 2014-2024 Regional Trade Balance

Table 2014-2024 North America Linear Low-density Polyethylene Market Size (M USD) and Market Volume (Tons) List

Figure 2014-2024 North America Linear Low-density Polyethylene Market Size (M USD) and CAGR

Figure 2014-2024 North America Linear Low-density Polyethylene Market Volume (Tons) and CAGR

Table 2014-2024 North America Linear Low-density Polyethylene Demand (Tons) List by Application

Table 2014-2019 North America Linear Low-density Polyethylene Key Players Sales (Tons) List

Table 2014-2019 North America Linear Low-density Polyethylene Key Players Market



Share List

Table 2014-2024 North America Linear Low-density Polyethylene Demand (Tons) List by Type

Table 2014-2019 North America Linear Low-density Polyethylene Price (USD/Ton) List by Type

Table 2014-2024 US Linear Low-density Polyethylene Market Size (M USD) and Market Volume (Tons) List

Table 2014-2024 US Linear Low-density Polyethylene Import & Export (Tons) List Table 2014-2024 Canada Linear Low-density Polyethylene Market Size (M USD) and Market Volume (Tons) List

Table 2014-2024 Canada Linear Low-density Polyethylene Import & Export (Tons) List Table 2014-2024 Mexico Linear Low-density Polyethylene Market Size (M USD) and Market Volume (Tons) List

Table 2014-2024 Mexico Linear Low-density Polyethylene Import & Export (Tons) List Table 2014-2024 South America Linear Low-density Polyethylene Market Size (M USD) and Market Volume (Tons) List

Figure 2014-2024 South America Linear Low-density Polyethylene Market Size (M USD) and CAGR

Figure 2014-2024 South America Linear Low-density Polyethylene Market Volume (Tons) and CAGR

Table 2014-2024 South America Linear Low-density Polyethylene Demand (Tons) List by Application

Table 2014-2019 South America Linear Low-density Polyethylene Key Players Sales (Tons) List

Table 2014-2019 South America Linear Low-density Polyethylene Key Players Market Share List

Table 2014-2024 South America Linear Low-density Polyethylene Demand (Tons) List by Type

Table 2014-2019 South America Linear Low-density Polyethylene Price (USD/Ton) List by Type

Table 2014-2024 Brazil Linear Low-density Polyethylene Market Size (M USD) and Market Volume (Tons) List

Table 2014-2024 Brazil Linear Low-density Polyethylene Import & Export (Tons) List Table 2014-2024 Argentina Linear Low-density Polyethylene Market Size (M USD) and Market Volume (Tons) List

Table 2014-2024 Argentina Linear Low-density Polyethylene Import & Export (Tons) List

Table 2014-2024 Chile Linear Low-density Polyethylene Market Size (M USD) and Market Volume (Tons) List



Table 2014-2024 Chile Linear Low-density Polyethylene Import & Export (Tons) List Table 2014-2024 Peru Linear Low-density Polyethylene Market Size (M USD) and Market Volume (Tons) List

Table 2014-2024 Peru Linear Low-density Polyethylene Import & Export (Tons) List Table 2014-2024 Asia & Pacific Linear Low-density Polyethylene Market Size (M USD) and Market Volume (Tons) List

Figure 2014-2024 Asia & Pacific Linear Low-density Polyethylene Market Size (M USD) and CAGR

Figure 2014-2024 Asia & Pacific Linear Low-density Polyethylene Market Volume (Tons) and CAGR

Table 2014-2024 Asia & Pacific Linear Low-density Polyethylene Demand (Tons) List by Application

Table 2014-2019 Asia & Pacific Linear Low-density Polyethylene Key Players Sales (Tons) List

Table 2014-2019 Asia & Pacific Linear Low-density Polyethylene Key Players Market Share List

Table 2014-2024 Asia & Pacific Linear Low-density Polyethylene Demand (Tons) List by Type

Table 2014-2019 Asia & Pacific Linear Low-density Polyethylene Price (USD/Ton) List by Type

Table 2014-2024 China Linear Low-density Polyethylene Market Size (M USD) and Market Volume (Tons) List

Table 2014-2024 China Linear Low-density Polyethylene Import & Export (Tons) List Table 2014-2024 India Linear Low-density Polyethylene Market Size (M USD) and Market Volume (Tons) List

Table 2014-2024 India Linear Low-density Polyethylene Import & Export (Tons) List Table 2014-2024 Japan Linear Low-density Polyethylene Market Size (M USD) and Market Volume (Tons) List

Table 2014-2024 Japan Linear Low-density Polyethylene Import & Export (Tons) List Table 2014-2024 South Korea Linear Low-density Polyethylene Market Size (M USD) and Market Volume (Tons) List

Table 2014-2024 South Korea Linear Low-density Polyethylene Import & Export (Tons) List

Table 2014-2024 ASEAN Linear Low-density Polyethylene Market Size (M USD) List Table 2014-2024 ASEAN Linear Low-density Polyethylene Market Volume (Tons) List Table 2014-2024 ASEAN Linear Low-density Polyethylene Import (Tons) List Table 2014-2024 ASEAN Linear Low-density Polyethylene Export (Tons) List Table 2014-2024 Australia Linear Low-density Polyethylene Market Size (M USD) and

Market Volume (Tons) List



Table 2014-2024 Australia Linear Low-density Polyethylene Import & Export (Tons) List Table 2014-2024 Europe Linear Low-density Polyethylene Market Size (M USD) and Market Volume (Tons) List

Figure 2014-2024 Europe Linear Low-density Polyethylene Market Size (M USD) and CAGR

Figure 2014-2024 Europe Linear Low-density Polyethylene Market Volume (Tons) and CAGR

Table 2014-2024 Europe Linear Low-density Polyethylene Demand (Tons) List by Application

Table 2014-2019 Europe Linear Low-density Polyethylene Key Players Sales (Tons) List

Table 2014-2019 Europe Linear Low-density Polyethylene Key Players Market Share List

Table 2014-2024 Europe Linear Low-density Polyethylene Demand (Tons) List by Type Table 2014-2019 Europe Linear Low-density Polyethylene Price (USD/Ton) List by Type

Table 2014-2024 Germany Linear Low-density Polyethylene Market Size (M USD) and Market Volume (Tons) List

Table 2014-2024 Germany Linear Low-density Polyethylene Import & Export (Tons) List Table 2014-2024 France Linear Low-density Polyethylene Market Size (M USD) and Market Volume (Tons) List

Table 2014-2024 France Linear Low-density Polyethylene Import & Export (Tons) List Table 2014-2024 UK Linear Low-density Polyethylene Market Size (M USD) and Market Volume (Tons) List

Table 2014-2024 UK Linear Low-density Polyethylene Import & Export (Tons) List Table 2014-2024 Italy Linear Low-density Polyethylene Market Size (M USD) and Market Volume (Tons) List

Table 2014-2024 Italy Linear Low-density Polyethylene Import & Export (Tons) List Table 2014-2024 Spain Linear Low-density Polyethylene Market Size (M USD) and Market Volume (Tons) List

Table 2014-2024 Spain Linear Low-density Polyethylene Import & Export (Tons) List Table 2014-2024 Belgium Linear Low-density Polyethylene Market Size (M USD) and Market Volume (Tons) List

Table 2014-2024 Belgium Linear Low-density Polyethylene Import & Export (Tons) List Table 2014-2024 Netherlands Linear Low-density Polyethylene Market Size (M USD) and Market Volume (Tons) List

Table 2014-2024 Netherlands Linear Low-density Polyethylene Import & Export (Tons) List

Table 2014-2024 Austria Linear Low-density Polyethylene Market Size (M USD) and



Market Volume (Tons) List

Table 2014-2024 Austria Linear Low-density Polyethylene Import & Export (Tons) List Table 2014-2024 Poland Linear Low-density Polyethylene Market Size (M USD) and Market Volume (Tons) List

Table 2014-2024 Poland Linear Low-density Polyethylene Import & Export (Tons) List Table 2014-2024 Russia Linear Low-density Polyethylene Market Size (M USD) and Market Volume (Tons) List

Table 2014-2024 Russia Linear Low-density Polyethylene Import & Export (Tons) List Table 2014-2024 MEA Linear Low-density Polyethylene Market Size (M USD) and Market Volume (Tons) List

Figure 2014-2024 MEA Linear Low-density Polyethylene Market Size (M USD) and CAGR

Figure 2014-2024 MEA Linear Low-density Polyethylene Market Volume (Tons) and CAGR

Table 2014-2024 MEA Linear Low-density Polyethylene Demand (Tons) List by Application

Table 2014-2019 MEA Linear Low-density Polyethylene Key Players Sales (Tons) List Table 2014-2019 MEA Linear Low-density Polyethylene Key Players Market Share List Table 2014-2024 MEA Linear Low-density Polyethylene Demand (Tons) List by Type Table 2014-2019 MEA Linear Low-density Polyethylene Price (USD/Ton) List by Type Table 2014-2024 Egypt Linear Low-density Polyethylene Market Size (M USD) and Market Volume (Tons) List

Table 2014-2024 Egypt Linear Low-density Polyethylene Import & Export (Tons) List Table 2014-2024 Iran Linear Low-density Polyethylene Market Size (M USD) and Market Volume (Tons) List

Table 2014-2024 Iran Linear Low-density Polyethylene Import & Export (Tons) List Table 2014-2024 Israel Linear Low-density Polyethylene Market Size (M USD) and Market Volume (Tons) List

Table 2014-2024 Israel Linear Low-density Polyethylene Import & Export (Tons) List Table 2014-2024 South Africa Linear Low-density Polyethylene Market Size (M USD) and Market Volume (Tons) List

Table 2014-2024 South Africa Linear Low-density Polyethylene Import & Export (Tons) List

Table 2014-2024 GCC Linear Low-density Polyethylene Market Size (M USD) and Market Volume (Tons) List

Table 2014-2024 GCC Linear Low-density Polyethylene Import & Export (Tons) List Table 2014-2024 Turkey Linear Low-density Polyethylene Market Size (M USD) and Market Volume (Tons) List

Table 2014-2024 Turkey Linear Low-density Polyethylene Import & Export (Tons) List



Table 2014-2019 Global Linear Low-density Polyethylene Market Size (M USD) List by Region

Table 2014-2019 Global Linear Low-density Polyethylene Market Size Share List by Region

Table 2014-2019 Global Linear Low-density Polyethylene Market Volume (Tons) List by Region

Table 2014-2019 Global Linear Low-density Polyethylene Market Volume Share List by Region

Table 2014-2019 Global Linear Low-density Polyethylene Demand (Tons) List by Application

Table 2014-2019 Global Linear Low-density Polyethylene Demand Market Share List by Application

Table 2014-2019 Global Linear Low-density Polyethylene Capacity (Tons) List Table 2014-2019 Global Linear Low-density Polyethylene Key Vendors Capacity Share List

Table 2014-2019 Global Linear Low-density Polyethylene Key Vendors Production (Tons) List

Table 2014-2019 Global Linear Low-density Polyethylene Key Vendors Production Share List

Figure 2014-2019 Global Linear Low-density Polyethylene Capacity Production and Growth Rate

Table 2014-2019 Global Linear Low-density Polyethylene Key Vendors Production Value (M USD) List

Figure 2014-2019 Global Linear Low-density Polyethylene Production Value (M USD) and Growth Rate

Table 2014-2019 Global Linear Low-density Polyethylene Key Vendors Production Value Share List

Table 2014-2019 Global Linear Low-density Polyethylene Demand (Tons) List by Type Table 2014-2019 Global Linear Low-density Polyethylene Demand Market Share List by Type

Table 2014-2019 Regional Linear Low-density Polyethylene Price (USD/Ton) List Table 2019-2024 Global Linear Low-density Polyethylene Market Size (M USD) List by Region

Table 2019-2024 Global Linear Low-density Polyethylene Market Size Share List by Region

Table 2019-2024 Global Linear Low-density Polyethylene Market Volume (Tons) List by Region

Table 2019-2024 Global Linear Low-density Polyethylene Market Volume Share List by Region



Table 2019-2024 Global Linear Low-density Polyethylene Demand (Tons) List by Application

Table 2019-2024 Global Linear Low-density Polyethylene Demand Market Share List by Application

Table 2019-2024 Global Linear Low-density Polyethylene Capacity (Tons) List

Table 2019-2024 Global Linear Low-density Polyethylene Key Vendors Capacity Share List

Table 2019-2024 Global Linear Low-density Polyethylene Key Vendors Production (Tons) List

Table 2019-2024 Global Linear Low-density Polyethylene Key Vendors Production Share List

Figure 2019-2024 Global Linear Low-density Polyethylene Capacity Production and Growth Rate

Table 2019-2024 Global Linear Low-density Polyethylene Key Vendors Production Value (M USD) List

Figure 2019-2024 Global Linear Low-density Polyethylene Production Value (M USD) and Growth Rate

Table 2019-2024 Global Linear Low-density Polyethylene Key Vendors Production Value Share List

Table 2019-2024 Global Linear Low-density Polyethylene Demand (Tons) List by Type Table 2019-2024 Global Linear Low-density Polyethylene Demand Market Share List by Type

Table 2019-2024 Regional Linear Low-density Polyethylene Price (USD/Ton) List Table DOW Information List

Table SWOT Analysis of DOW

Table 2014-2019 DOW Linear Low-density Polyethylene Product Capacity Production (Tons) Price Cost (USD/Ton) Production Value (M USD) List

Figure 2014-2019 DOW Linear Low-density Polyethylene Capacity Production (Tons) and Growth Rate

Figure 2014-2019 DOW Linear Low-density Polyethylene Market Share

Table ExxonMobil Information List

Table SWOT Analysis of ExxonMobil

Table 2014-2019 ExxonMobil Linear Low-density Polyethylene Product Capacity

Production (Tons) Price Cost (USD/Ton) Production Value (M USD) List

Figure 2014-2019 ExxonMobil Linear Low-density Polyethylene Capacity Production (Tons) and Growth Rate

Figure 2014-2019 ExxonMobil Linear Low-density Polyethylene Market Share

Table SABIC Information List

Table SWOT Analysis of SABIC



Table 2014-2019 SABIC Linear Low-density Polyethylene Product Capacity Production (Tons) Price Cost (USD/Ton) Production Value (M USD) List

Figure 2014-2019 SABIC Linear Low-density Polyethylene Capacity Production (Tons) and Growth Rate

Figure 2014-2019 SABIC Linear Low-density Polyethylene Market Share

**Table Borealis Information List** 

Table SWOT Analysis of Borealis

Table 2014-2019 Borealis Linear Low-density Polyethylene Product Capacity

Production (Tons) Price Cost (USD/Ton) Production Value (M USD) List

Figure 2014-2019 Borealis Linear Low-density Polyethylene Capacity Production (Tons) and Growth Rate

Figure 2014-2019 Borealis Linear Low-density Polyethylene Market Share

Table NOVA Chemicals Information List

Table SWOT Analysis of NOVA Chemicals

Table 2014-2019 NOVA Chemicals Linear Low-density Polyethylene Product Capacity

Production (Tons) Price Cost (USD/Ton) Production Value (M USD) List

Figure 2014-2019 NOVA Chemicals Linear Low-density Polyethylene Capacity

Production (Tons) and Growth Rate

Figure 2014-2019 NOVA Chemicals Linear Low-density Polyethylene Market Share

Table Chevron Phillips Chemical Information List

Table SWOT Analysis of Chevron Phillips Chemical

Table 2014-2019 Chevron Phillips Chemical Linear Low-density Polyethylene Product

Capacity Production (Tons) Price Cost (USD/Ton) Production Value (M USD) List

Figure 2014-2019 Chevron Phillips Chemical Linear Low-density Polyethylene Capacity

Production (Tons) and Growth Rate

Figure 2014-2019 Chevron Phillips Chemical Linear Low-density Polyethylene Market Share

Table Petro Rabigh Information List

Table SWOT Analysis of Petro Rabigh

Table 2014-2019 Petro Rabigh Linear Low-density Polyethylene Product Capacity

Production (Tons) Price Cost (USD/Ton) Production Value (M USD) List

Figure 2014-2019 Petro Rabigh Linear Low-density Polyethylene Capacity Production (Tons) and Growth Rate

Figure 2014-2019 Petro Rabigh Linear Low-density Polyethylene Market Share



### I would like to order

Product name: Global Linear Low-density Polyethylene Market Report 2019 - Market Size, Share, Price,

Trend and Forecast

Product link: https://marketpublishers.com/r/GFA0223025EEN.html

Price: US\$ 4,000.00 (Single User License / Electronic Delivery)

If you want to order Corporate License or Hard Copy, please, contact our Customer

Service:

info@marketpublishers.com

### **Payment**

First name:

To pay by Credit Card (Visa, MasterCard, American Express, PayPal), please, click button on product page <a href="https://marketpublishers.com/r/GFA0223025EEN.html">https://marketpublishers.com/r/GFA0223025EEN.html</a>

To pay by Wire Transfer, please, fill in your contact details in the form below:

Last name:	
Email:	
Company:	
Address:	
City:	
Zip code:	
Country:	
Tel:	
Fax:	
Your message:	
	**All fields are required
	Custumer signature

Please, note that by ordering from marketpublishers.com you are agreeing to our Terms & Conditions at <a href="https://marketpublishers.com/docs/terms.html">https://marketpublishers.com/docs/terms.html</a>

To place an order via fax simply print this form, fill in the information below and fax the completed form to +44 20 7900 3970

