

# Global Industrial Food Blanchers Market Report 2019 - Market Size, Share, Price, Trend and Forecast

https://marketpublishers.com/r/GA194D2B778BPEN.html

Date: May 2019

Pages: 141

Price: US\$ 4,000.00 (Single User License)

ID: GA194D2B778BPEN

### **Abstracts**

The global market size of Industrial Food Blanchers is \$XX million in 2018 with XX CAGR from 2014 to 2018, and it is expected to reach \$XX million by the end of 2024 with a CAGR of XX% from 2019 to 2024.

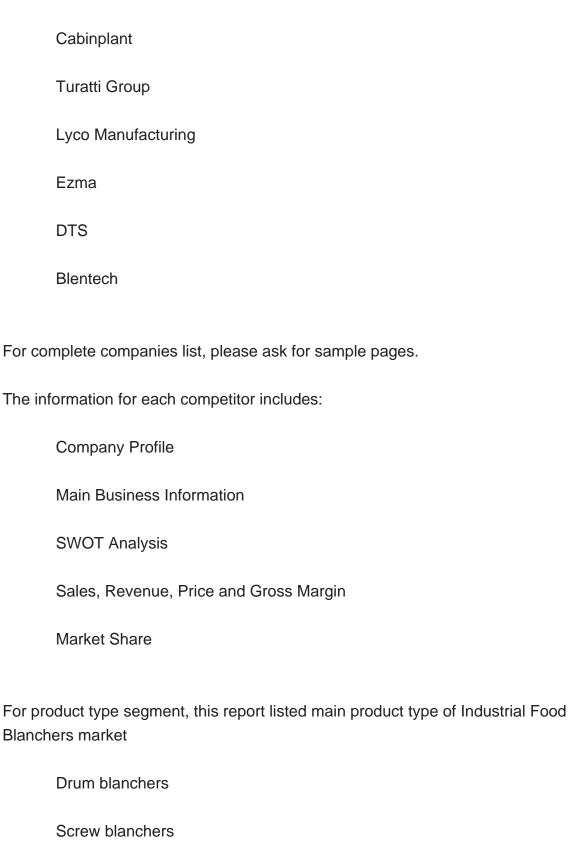
Global Industrial Food Blanchers Market Report 2019 - Market Size, Share, Price, Trend and Forecast is a professional and in-depth study on the current state of the global Industrial Food Blanchers industry. The key insights of the report:

- 1. The report provides key statistics on the market status of the Industrial Food Blanchers manufacturers and is a valuable source of guidance and direction for companies and individuals interested in the industry.
- 2. The report provides a basic overview of the industry including its definition, applications and manufacturing technology.
- 3. The report presents the company profile, product specifications, capacity, production value, and 2013-2018 market shares for key vendors.
- 4. The total market is further divided by company, by country, and by application/type for the competitive landscape analysis.
- 5. The report estimates 2019-2024 market development trends of Industrial Food Blanchers industry.
- 6. Analysis of upstream raw materials, downstream demand, and current market dynamics is also carried out
- 7. The report makes some important proposals for a new project of Industrial Food Blanchers Industry before evaluating its feasibility.

There are 4 key segments covered in this report: competitor segment, product type segment, end use/application segment and geography segment.

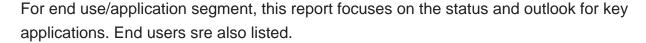



For competitor segment, the report includes global key players of Industrial Food Blanchers as well as some small players. At least 14 companies are included:





### Belt blanchers





For geography segment, regional supply, application-wise and type-wise demand, major players, price is presented from 2013 to 2023. This report covers following regions:

North America

South America

Asia & Pacific

Europe

MEA (Middle East and Africa)

The key countries in each region are taken into consideration as well, such as United States, China, Japan, India, Korea, ASEAN, Germany, France, UK, Italy, Spain, CIS, and Brazil etc.

Reasons to Purchase this Report:

Analyzing the outlook of the market with the recent trends and SWOT analysis

Market dynamics scenario, along with growth opportunities of the market in the years to come



Market segmentation analysis including qualitative and quantitative research incorporating the impact of economic and non-economic aspects

Regional and country level analysis integrating the demand and supply forces that are influencing the growth of the market.

Market value (USD Million) and volume (Units Million) data for each segment and sub-segment

Competitive landscape involving the market share of major players, along with the new projects and strategies adopted by players in the past five years

Comprehensive company profiles covering the product offerings, key financial information, recent developments, SWOT analysis, and strategies employed by the major market players

1-year analyst support, along with the data support in excel format.

We also can offer customized report to fulfill special requirements of our clients. Regional and Countries report can be provided as well.



### **Contents**

#### **CHAPTER 1 EXECUTIVE SUMMARY**

#### **CHAPTER 2 ABBREVIATION AND ACRONYMS**

#### **CHAPTER 3 PREFACE**

- 3.1 Research Scope
- 3.2 Research Methodology
  - 3.2.1 Primary Sources
  - 3.2.2 Secondary Sources
  - 3.2.3 Assumptions

### **CHAPTER 4 MARKET LANDSCAPE**

- 4.1 Market Overview
- 4.2 Classification/Types
- 4.3 Application/End Users

### **CHAPTER 5 MARKET TREND ANALYSIS**

- 5.1 Introduction
- 5.2 Drivers
- 5.3 Restraints
- 5.4 Opportunities
- 5.5 Threats

### **CHAPTER 6 INDUSTRY CHAIN ANALYSIS**

- 6.1 Upstream/Suppliers Analysis
- 6.2 Industrial Food Blanchers Analysis
  - 6.2.1 Technology Analysis
  - 6.2.2 Cost Analysis
  - 6.2.3 Market Channel Analysis
- 6.3 Downstream Buyers/End Users

### **CHAPTER 7 LATEST MARKET DYNAMICS**



- 7.1 Latest News
- 7.2 Merger and Acquisition
- 7.3 Planned/Future Project
- 7.4 Policy Dynamics

#### **CHAPTER 8 TRADING ANALYSIS**

- 8.1 Export of Industrial Food Blanchers by Region
- 8.2 Import of Industrial Food Blanchers by Region
- 8.3 Balance of Trade

# CHAPTER 9 HISTORICAL AND CURRENT INDUSTRIAL FOOD BLANCHERS IN NORTH AMERICA (2013-2018)

- 9.1 Industrial Food Blanchers Supply
- 9.2 Industrial Food Blanchers Demand by End Use
- 9.3 Competition by Players/Suppliers
- 9.4 Type Segmentation and Price
- 9.5 Key Countries Analysis
  - 9.5.1 US
  - 9.5.2 Canada
  - 9.5.3 Mexico

# CHAPTER 10 HISTORICAL AND CURRENT INDUSTRIAL FOOD BLANCHERS IN SOUTH AMERICA (2013-2018)

- 10.1 Industrial Food Blanchers Supply
- 10.2 Industrial Food Blanchers Demand by End Use
- 10.3 Competition by Players/Suppliers
- 10.4 Type Segmentation and Price
- 10.5 Key Countries Analysis
  - 10.5.1 Brazil
  - 10.5.2 Argentina
  - 10.5.3 Chile
  - 10.5.4 Peru

# CHAPTER 11 HISTORICAL AND CURRENT INDUSTRIAL FOOD BLANCHERS IN ASIA & PACIFIC (2013-2018)



- 11.1 Industrial Food Blanchers Supply
- 11.2 Industrial Food Blanchers Demand by End Use
- 11.3 Competition by Players/Suppliers
- 11.4 Type Segmentation and Price
- 11.5 Key Countries Analysis
  - 11.5.1 China
  - 11.5.2 India
  - 11.5.3 Japan
  - 11.5.4 South Korea
  - 11.5.5 ASEAN
  - 11.5.6 Australia

# CHAPTER 12 HISTORICAL AND CURRENT INDUSTRIAL FOOD BLANCHERS IN EUROPE (2013-2018)

- 12.1 Industrial Food Blanchers Supply
- 12.2 Industrial Food Blanchers Demand by End Use
- 12.3 Competition by Players/Suppliers
- 12.4 Type Segmentation and Price
- 12.5 Key Countries Analysis
- 12.5.1 Germany
- 12.5.2 France
- 12.5.3 UK
- 12.5.4 Italy
- 12.5.5 Spain
- 12.5.6 Belgium
- 12.5.7 Netherlands
- 12.5.8 Austria
- 12.5.9 Poland
- 12.5.10 Russia

# CHAPTER 13 HISTORICAL AND CURRENT INDUSTRIAL FOOD BLANCHERS IN MEA (2013-2018)

- 13.1 Industrial Food Blanchers Supply
- 13.2 Industrial Food Blanchers Demand by End Use
- 13.3 Competition by Players/Suppliers
- 13.4 Type Segmentation and Price
- 13.5 Key Countries Analysis



- 13.5.1 Egypt
- 13.5.2 Iran
- 13.5.3 Israel
- 13.5.4 South Africa
- 13.5.5 GCC
- 13.5.6 Turkey

### CHAPTER 14 SUMMARY FOR GLOBAL INDUSTRIAL FOOD BLANCHERS (2013-2018)

- 14.1 Industrial Food Blanchers Supply
- 14.2 Industrial Food Blanchers Demand by End Use
- 14.3 Competition by Players/Suppliers
- 14.4 Type Segmentation and Price

### **CHAPTER 15 GLOBAL INDUSTRIAL FOOD BLANCHERS FORECAST (2019-2023)**

- 15.1 Industrial Food Blanchers Supply Forecast
- 15.2 Industrial Food Blanchers Demand Forecast
- 15.3 Competition by Players/Suppliers
- 15.4 Type Segmentation and Price Forecast

#### **CHAPTER 16 ANALYSIS OF GLOBAL KEY VENDORS**

- 16.1 Cabinplant
  - 16.1.1 Company Profile
  - 16.1.2 Main Business and Industrial Food Blanchers Information
  - 16.1.3 SWOT Analysis of Cabinplant
- 16.1.4 Cabinplant Industrial Food Blanchers Sales, Revenue, Price and Gross Margin (2014-2019)
- 16.2 Turatti Group
  - 16.2.1 Company Profile
  - 16.2.2 Main Business and Industrial Food Blanchers Information
  - 16.2.3 SWOT Analysis of Turatti Group
- 16.2.4 Turatti Group Industrial Food Blanchers Sales, Revenue, Price and Gross Margin (2014-2019)
- 16.3 Lyco Manufacturing
  - 16.3.1 Company Profile
  - 16.3.2 Main Business and Industrial Food Blanchers Information



- 16.3.3 SWOT Analysis of Lyco Manufacturing
- 16.3.4 Lyco Manufacturing Industrial Food Blanchers Sales, Revenue, Price and Gross Margin (2014-2019)
- 16.4 Ezma
  - 16.4.1 Company Profile
  - 16.4.2 Main Business and Industrial Food Blanchers Information
  - 16.4.3 SWOT Analysis of Ezma
- 16.4.4 Ezma Industrial Food Blanchers Sales, Revenue, Price and Gross Margin (2014-2019)
- 16.5 DTS
- 16.5.1 Company Profile
- 16.5.2 Main Business and Industrial Food Blanchers Information
- 16.5.3 SWOT Analysis of DTS
- 16.5.4 DTS Industrial Food Blanchers Sales, Revenue, Price and Gross Margin (2014-2019)
- 16.6 Blentech
  - 16.6.1 Company Profile
  - 16.6.2 Main Business and Industrial Food Blanchers Information
  - 16.6.3 SWOT Analysis of Blentech
- 16.6.4 Blentech Industrial Food Blanchers Sales, Revenue, Price and Gross Margin (2014-2019)
- 16.7 Inox-Fer
  - 16.7.1 Company Profile
  - 16.7.2 Main Business and Industrial Food Blanchers Information
  - 16.7.3 SWOT Analysis of Inox-Fer
- 16.7.4 Inox-Fer Industrial Food Blanchers Sales, Revenue, Price and Gross Margin (2014-2019)



### **Tables & Figures**

#### **TABLES AND FIGURES**

Table Abbreviation and Acronyms List

Table Research Scope of Industrial Food Blanchers Report

Table Primary Sources of Industrial Food Blanchers Report

Table Secondary Sources of Industrial Food Blanchers Report

Table Major Assumptions of Industrial Food Blanchers Report

Figure Industrial Food Blanchers Picture

Table Industrial Food Blanchers Classification

Table Industrial Food Blanchers Applications List

Table Drivers of Industrial Food Blanchers Market

Table Restraints of Industrial Food Blanchers Market

Table Opportunities of Industrial Food Blanchers Market

Table Threats of Industrial Food Blanchers Market

Table Raw Materials Suppliers List

Table Different Production Methods of Industrial Food Blanchers

Table Cost Structure Analysis of Industrial Food Blanchers

Table Key End Users List

Table Latest News of Industrial Food Blanchers Market

Table Merger and Acquisition List

Table Planned/Future Project of Industrial Food Blanchers Market

Table Policy of Industrial Food Blanchers Market

Table 2014-2024 Regional Export of Industrial Food Blanchers

Table 2014-2024 Regional Import of Industrial Food Blanchers

Table 2014-2024 Regional Trade Balance

Figure 2014-2024 Regional Trade Balance

Table 2014-2024 North America Industrial Food Blanchers Market Size (M USD) and Market Volume (Tons) List

Figure 2014-2024 North America Industrial Food Blanchers Market Size (M USD) and CAGR

Figure 2014-2024 North America Industrial Food Blanchers Market Volume (Tons) and CAGR

Table 2014-2024 North America Industrial Food Blanchers Demand (Tons) List by Application

Table 2014-2019 North America Industrial Food Blanchers Key Players Sales (Tons) List

Table 2014-2019 North America Industrial Food Blanchers Key Players Market Share



List

Table 2014-2024 North America Industrial Food Blanchers Demand (Tons) List by Type Table 2014-2019 North America Industrial Food Blanchers Price (USD/Ton) List by Type

Table 2014-2024 US Industrial Food Blanchers Market Size (M USD) and Market Volume (Tons) List

Table 2014-2024 US Industrial Food Blanchers Import & Export (Tons) List Table 2014-2024 Canada Industrial Food Blanchers Market Size (M USD) and Market Volume (Tons) List

Table 2014-2024 Canada Industrial Food Blanchers Import & Export (Tons) List Table 2014-2024 Mexico Industrial Food Blanchers Market Size (M USD) and Market Volume (Tons) List

Table 2014-2024 Mexico Industrial Food Blanchers Import & Export (Tons) List Table 2014-2024 South America Industrial Food Blanchers Market Size (M USD) and Market Volume (Tons) List

Figure 2014-2024 South America Industrial Food Blanchers Market Size (M USD) and CAGR

Figure 2014-2024 South America Industrial Food Blanchers Market Volume (Tons) and CAGR

Table 2014-2024 South America Industrial Food Blanchers Demand (Tons) List by Application

Table 2014-2019 South America Industrial Food Blanchers Key Players Sales (Tons) List

Table 2014-2019 South America Industrial Food Blanchers Key Players Market Share List

Table 2014-2024 South America Industrial Food Blanchers Demand (Tons) List by Type Table 2014-2019 South America Industrial Food Blanchers Price (USD/Ton) List by Type

Table 2014-2024 Brazil Industrial Food Blanchers Market Size (M USD) and Market Volume (Tons) List

Table 2014-2024 Brazil Industrial Food Blanchers Import & Export (Tons) List Table 2014-2024 Argentina Industrial Food Blanchers Market Size (M USD) and Market Volume (Tons) List

Table 2014-2024 Argentina Industrial Food Blanchers Import & Export (Tons) List Table 2014-2024 Chile Industrial Food Blanchers Market Size (M USD) and Market Volume (Tons) List

Table 2014-2024 Chile Industrial Food Blanchers Import & Export (Tons) List Table 2014-2024 Peru Industrial Food Blanchers Market Size (M USD) and Market Volume (Tons) List



Table 2014-2024 Peru Industrial Food Blanchers Import & Export (Tons) List Table 2014-2024 Asia & Pacific Industrial Food Blanchers Market Size (M USD) and Market Volume (Tons) List

Figure 2014-2024 Asia & Pacific Industrial Food Blanchers Market Size (M USD) and CAGR

Figure 2014-2024 Asia & Pacific Industrial Food Blanchers Market Volume (Tons) and CAGR

Table 2014-2024 Asia & Pacific Industrial Food Blanchers Demand (Tons) List by Application

Table 2014-2019 Asia & Pacific Industrial Food Blanchers Key Players Sales (Tons) List Table 2014-2019 Asia & Pacific Industrial Food Blanchers Key Players Market Share List

Table 2014-2024 Asia & Pacific Industrial Food Blanchers Demand (Tons) List by Type Table 2014-2019 Asia & Pacific Industrial Food Blanchers Price (USD/Ton) List by Type Table 2014-2024 China Industrial Food Blanchers Market Size (M USD) and Market Volume (Tons) List

Table 2014-2024 China Industrial Food Blanchers Import & Export (Tons) List Table 2014-2024 India Industrial Food Blanchers Market Size (M USD) and Market Volume (Tons) List

Table 2014-2024 India Industrial Food Blanchers Import & Export (Tons) List Table 2014-2024 Japan Industrial Food Blanchers Market Size (M USD) and Market Volume (Tons) List

Table 2014-2024 Japan Industrial Food Blanchers Import & Export (Tons) List Table 2014-2024 South Korea Industrial Food Blanchers Market Size (M USD) and Market Volume (Tons) List

Table 2014-2024 South Korea Industrial Food Blanchers Import & Export (Tons) List

Table 2014-2024 ASEAN Industrial Food Blanchers Market Size (M USD) List

Table 2014-2024 ASEAN Industrial Food Blanchers Market Volume (Tons) List

Table 2014-2024 ASEAN Industrial Food Blanchers Import (Tons) List

Table 2014-2024 ASEAN Industrial Food Blanchers Export (Tons) List

Table 2014-2024 Australia Industrial Food Blanchers Market Size (M USD) and Market Volume (Tons) List

Table 2014-2024 Australia Industrial Food Blanchers Import & Export (Tons) List Table 2014-2024 Europe Industrial Food Blanchers Market Size (M USD) and Market Volume (Tons) List

Figure 2014-2024 Europe Industrial Food Blanchers Market Size (M USD) and CAGR Figure 2014-2024 Europe Industrial Food Blanchers Market Volume (Tons) and CAGR Table 2014-2024 Europe Industrial Food Blanchers Demand (Tons) List by Application Table 2014-2019 Europe Industrial Food Blanchers Key Players Sales (Tons) List



Table 2014-2019 Europe Industrial Food Blanchers Key Players Market Share List Table 2014-2024 Europe Industrial Food Blanchers Demand (Tons) List by Type Table 2014-2019 Europe Industrial Food Blanchers Price (USD/Ton) List by Type Table 2014-2024 Germany Industrial Food Blanchers Market Size (M USD) and Market Volume (Tons) List

Table 2014-2024 Germany Industrial Food Blanchers Import & Export (Tons) List Table 2014-2024 France Industrial Food Blanchers Market Size (M USD) and Market Volume (Tons) List

Table 2014-2024 France Industrial Food Blanchers Import & Export (Tons) List Table 2014-2024 UK Industrial Food Blanchers Market Size (M USD) and Market Volume (Tons) List

Table 2014-2024 UK Industrial Food Blanchers Import & Export (Tons) List Table 2014-2024 Italy Industrial Food Blanchers Market Size (M USD) and Market Volume (Tons) List

Table 2014-2024 Italy Industrial Food Blanchers Import & Export (Tons) List Table 2014-2024 Spain Industrial Food Blanchers Market Size (M USD) and Market Volume (Tons) List

Table 2014-2024 Spain Industrial Food Blanchers Import & Export (Tons) List Table 2014-2024 Belgium Industrial Food Blanchers Market Size (M USD) and Market Volume (Tons) List

Table 2014-2024 Belgium Industrial Food Blanchers Import & Export (Tons) List Table 2014-2024 Netherlands Industrial Food Blanchers Market Size (M USD) and Market Volume (Tons) List

Table 2014-2024 Netherlands Industrial Food Blanchers Import & Export (Tons) List Table 2014-2024 Austria Industrial Food Blanchers Market Size (M USD) and Market Volume (Tons) List

Table 2014-2024 Austria Industrial Food Blanchers Import & Export (Tons) List Table 2014-2024 Poland Industrial Food Blanchers Market Size (M USD) and Market Volume (Tons) List

Table 2014-2024 Poland Industrial Food Blanchers Import & Export (Tons) List Table 2014-2024 Russia Industrial Food Blanchers Market Size (M USD) and Market Volume (Tons) List

Table 2014-2024 Russia Industrial Food Blanchers Import & Export (Tons) List Table 2014-2024 MEA Industrial Food Blanchers Market Size (M USD) and Market Volume (Tons) List

Figure 2014-2024 MEA Industrial Food Blanchers Market Size (M USD) and CAGR Figure 2014-2024 MEA Industrial Food Blanchers Market Volume (Tons) and CAGR Table 2014-2024 MEA Industrial Food Blanchers Demand (Tons) List by Application Table 2014-2019 MEA Industrial Food Blanchers Key Players Sales (Tons) List



Table 2014-2019 MEA Industrial Food Blanchers Key Players Market Share List Table 2014-2024 MEA Industrial Food Blanchers Demand (Tons) List by Type Table 2014-2019 MEA Industrial Food Blanchers Price (USD/Ton) List by Type Table 2014-2024 Egypt Industrial Food Blanchers Market Size (M USD) and Market Volume (Tons) List

Table 2014-2024 Egypt Industrial Food Blanchers Import & Export (Tons) List Table 2014-2024 Iran Industrial Food Blanchers Market Size (M USD) and Market Volume (Tons) List

Table 2014-2024 Iran Industrial Food Blanchers Import & Export (Tons) List Table 2014-2024 Israel Industrial Food Blanchers Market Size (M USD) and Market Volume (Tons) List

Table 2014-2024 Israel Industrial Food Blanchers Import & Export (Tons) List Table 2014-2024 South Africa Industrial Food Blanchers Market Size (M USD) and Market Volume (Tons) List

Table 2014-2024 South Africa Industrial Food Blanchers Import & Export (Tons) List Table 2014-2024 GCC Industrial Food Blanchers Market Size (M USD) and Market Volume (Tons) List

Table 2014-2024 GCC Industrial Food Blanchers Import & Export (Tons) List Table 2014-2024 Turkey Industrial Food Blanchers Market Size (M USD) and Market Volume (Tons) List

Table 2014-2024 Turkey Industrial Food Blanchers Import & Export (Tons) List Table 2014-2019 Global Industrial Food Blanchers Market Size (M USD) List by Region Table 2014-2019 Global Industrial Food Blanchers Market Size Share List by Region Table 2014-2019 Global Industrial Food Blanchers Market Volume (Tons) List by Region

Table 2014-2019 Global Industrial Food Blanchers Market Volume Share List by Region Table 2014-2019 Global Industrial Food Blanchers Demand (Tons) List by Application Table 2014-2019 Global Industrial Food Blanchers Demand Market Share List by Application

Table 2014-2019 Global Industrial Food Blanchers Capacity (Tons) List
Table 2014-2019 Global Industrial Food Blanchers Key Vendors Capacity Share List
Table 2014-2019 Global Industrial Food Blanchers Key Vendors Production (Tons) List
Table 2014-2019 Global Industrial Food Blanchers Key Vendors Production Share List
Figure 2014-2019 Global Industrial Food Blanchers Capacity Production and Growth
Rate

Table 2014-2019 Global Industrial Food Blanchers Key Vendors Production Value (M USD) List

Figure 2014-2019 Global Industrial Food Blanchers Production Value (M USD) and Growth Rate



Table 2014-2019 Global Industrial Food Blanchers Key Vendors Production Value Share List

Table 2014-2019 Global Industrial Food Blanchers Demand (Tons) List by Type

Table 2014-2019 Global Industrial Food Blanchers Demand Market Share List by Type

Table 2014-2019 Regional Industrial Food Blanchers Price (USD/Ton) List

Table 2019-2024 Global Industrial Food Blanchers Market Size (M USD) List by Region

Table 2019-2024 Global Industrial Food Blanchers Market Size Share List by Region

Table 2019-2024 Global Industrial Food Blanchers Market Volume (Tons) List by Region

Table 2019-2024 Global Industrial Food Blanchers Market Volume Share List by Region

Table 2019-2024 Global Industrial Food Blanchers Demand (Tons) List by Application

Table 2019-2024 Global Industrial Food Blanchers Demand Market Share List by Application

Table 2019-2024 Global Industrial Food Blanchers Capacity (Tons) List

Table 2019-2024 Global Industrial Food Blanchers Key Vendors Capacity Share List

Table 2019-2024 Global Industrial Food Blanchers Key Vendors Production (Tons) List

Table 2019-2024 Global Industrial Food Blanchers Key Vendors Production Share List

Figure 2019-2024 Global Industrial Food Blanchers Capacity Production and Growth Rate

Table 2019-2024 Global Industrial Food Blanchers Key Vendors Production Value (M USD) List

Figure 2019-2024 Global Industrial Food Blanchers Production Value (M USD) and Growth Rate

Table 2019-2024 Global Industrial Food Blanchers Key Vendors Production Value Share List

Table 2019-2024 Global Industrial Food Blanchers Demand (Tons) List by Type

Table 2019-2024 Global Industrial Food Blanchers Demand Market Share List by Type

Table 2019-2024 Regional Industrial Food Blanchers Price (USD/Ton) List

**Table Cabinplant Information List** 

Table SWOT Analysis of Cabinplant

Table 2014-2019 Cabinplant Industrial Food Blanchers Product Capacity Production (Tons) Price Cost (USD/Ton) Production Value (M USD) List

Figure 2014-2019 Cabinplant Industrial Food Blanchers Capacity Production (Tons) and Growth Rate

Figure 2014-2019 Cabinplant Industrial Food Blanchers Market Share

Table Turatti Group Information List

Table SWOT Analysis of Turatti Group

Table 2014-2019 Turatti Group Industrial Food Blanchers Product Capacity Production (Tons) Price Cost (USD/Ton) Production Value (M USD) List



Figure 2014-2019 Turatti Group Industrial Food Blanchers Capacity Production (Tons) and Growth Rate

Figure 2014-2019 Turatti Group Industrial Food Blanchers Market Share

Table Lyco Manufacturing Information List

Table SWOT Analysis of Lyco Manufacturing

Table 2014-2019 Lyco Manufacturing Industrial Food Blanchers Product Capacity

Production (Tons) Price Cost (USD/Ton) Production Value (M USD) List

Figure 2014-2019 Lyco Manufacturing Industrial Food Blanchers Capacity Production (Tons) and Growth Rate

Figure 2014-2019 Lyco Manufacturing Industrial Food Blanchers Market Share

Table Ezma Information List

Table SWOT Analysis of Ezma

Table 2014-2019 Ezma Industrial Food Blanchers Product Capacity Production (Tons)

Price Cost (USD/Ton) Production Value (M USD) List

Figure 2014-2019 Ezma Industrial Food Blanchers Capacity Production (Tons) and Growth Rate

Figure 2014-2019 Ezma Industrial Food Blanchers Market Share

Table DTS Information List

Table SWOT Analysis of DTS

Table 2014-2019 DTS Industrial Food Blanchers Product Capacity Production (Tons)

Price Cost (USD/Ton) Production Value (M USD) List

Figure 2014-2019 DTS Industrial Food Blanchers Capacity Production (Tons) and Growth Rate

Figure 2014-2019 DTS Industrial Food Blanchers Market Share

**Table Blentech Information List** 

Table SWOT Analysis of Blentech

Table 2014-2019 Blentech Industrial Food Blanchers Product Capacity Production

(Tons) Price Cost (USD/Ton) Production Value (M USD) List

Figure 2014-2019 Blentech Industrial Food Blanchers Capacity Production (Tons) and Growth Rate

Figure 2014-2019 Blentech Industrial Food Blanchers Market Share

Table Inox-Fer Information List

Table SWOT Analysis of Inox-Fer

Table 2014-2019 Inox-Fer Industrial Food Blanchers Product Capacity Production

(Tons) Price Cost (USD/Ton) Production Value (M USD) List

Figure 2014-2019 Inox-Fer Industrial Food Blanchers Capacity Production (Tons) and Growth Rate

Figure 2014-2019 Inox-Fer Industrial Food Blanchers Market Share



### I would like to order

Product name: Global Industrial Food Blanchers Market Report 2019 - Market Size, Share, Price, Trend

and Forecast

Product link: <a href="https://marketpublishers.com/r/GA194D2B778BPEN.html">https://marketpublishers.com/r/GA194D2B778BPEN.html</a>

Price: US\$ 4,000.00 (Single User License / Electronic Delivery)

If you want to order Corporate License or Hard Copy, please, contact our Customer

Service:

info@marketpublishers.com

### **Payment**

First name:

To pay by Credit Card (Visa, MasterCard, American Express, PayPal), please, click button on product page <a href="https://marketpublishers.com/r/GA194D2B778BPEN.html">https://marketpublishers.com/r/GA194D2B778BPEN.html</a>

To pay by Wire Transfer, please, fill in your contact details in the form below:

Last name:	
Email:	
Company:	
Address:	
City:	
Zip code:	
Country:	
Tel:	
Fax:	
Your message:	
	**All fields are required
	Custumer signature

Please, note that by ordering from marketpublishers.com you are agreeing to our Terms & Conditions at <a href="https://marketpublishers.com/docs/terms.html">https://marketpublishers.com/docs/terms.html</a>

To place an order via fax simply print this form, fill in the information below and fax the completed form to +44 20 7900 3970



