

Global Hospital Acquired Infection Control Market Report 2019 - Market Size, Share, Price, Trend and Forecast

https://marketpublishers.com/r/G96968111D94PEN.html

Date: June 2019

Pages: 143

Price: US\$ 4,000.00 (Single User License)

ID: G96968111D94PEN

Abstracts

The global market size of Hospital Acquired Infection Control is \$XX million in 2018 with XX CAGR from 2014 to 2018, and it is expected to reach \$XX million by the end of 2024 with a CAGR of XX% from 2019 to 2024.

Global Hospital Acquired Infection Control Market Report 2019 - Market Size, Share, Price, Trend and Forecast is a professional and in-depth study on the current state of the global Hospital Acquired Infection Control industry. The key insights of the report:

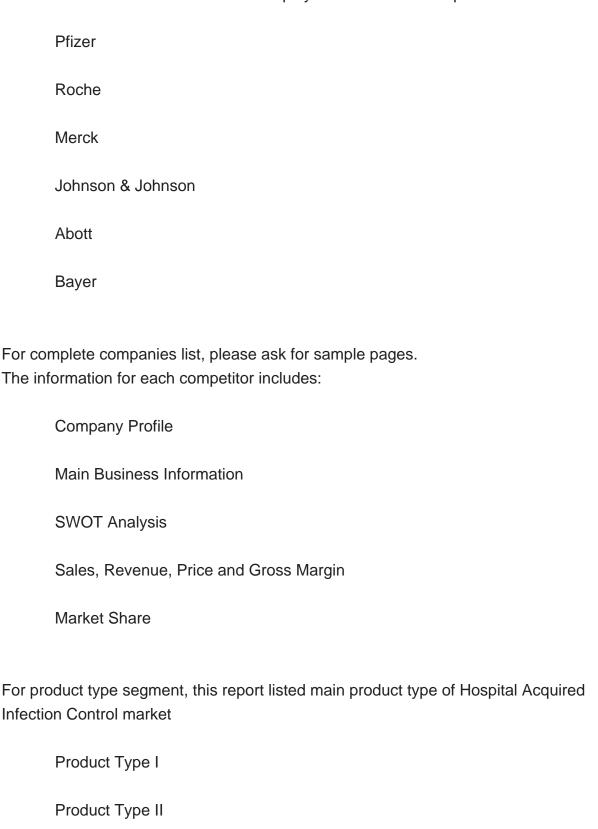
- 1. The report provides key statistics on the market status of the Hospital Acquired Infection Control manufacturers and is a valuable source of guidance and direction for companies and individuals interested in the industry.
- 2. The report provides a basic overview of the industry including its definition, applications and manufacturing technology.
- 3. The report presents the company profile, product specifications, capacity, production value, and 2013-2018 market shares for key vendors.
- 4. The total market is further divided by company, by country, and by application/type for the competitive landscape analysis.
- 5. The report estimates 2019-2024 market development trends of Hospital Acquired Infection Control industry.
- 6. Analysis of upstream raw materials, downstream demand, and current market dynamics is also carried out
- 7. The report makes some important proposals for a new project of Hospital Acquired Infection Control Industry before evaluating its feasibility.

There are 4 key segments covered in this report: competitor segment, product type



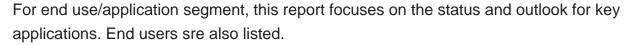
segment, end use/application segment and geography segment.

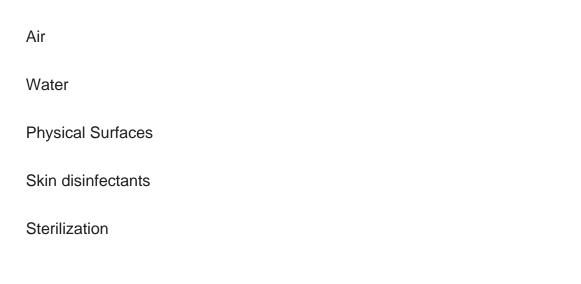
For competitor segment, the report includes global key players of Hospital Acquired Infection Control as well as some small players. At least 10 companies are included:





Product Type III





For geography segment, regional supply, application-wise and type-wise demand, major players, price is presented from 2013 to 2023. This report covers following regions:

North America

South America

Asia & Pacific

Europe

MEA (Middle East and Africa)

The key countries in each region are taken into consideration as well, such as United States, China, Japan, India, Korea, ASEAN, Germany, France, UK, Italy, Spain, CIS, and Brazil etc.

Reasons to Purchase this Report:

Analyzing the outlook of the market with the recent trends and SWOT analysis



Market dynamics scenario, along with growth opportunities of the market in the years to come

Market segmentation analysis including qualitative and quantitative research incorporating the impact of economic and non-economic aspects

Regional and country level analysis integrating the demand and supply forces that are influencing the growth of the market.

Market value (USD Million) and volume (Units Million) data for each segment and sub-segment

Competitive landscape involving the market share of major players, along with the new projects and strategies adopted by players in the past five years

Comprehensive company profiles covering the product offerings, key financial information, recent developments, SWOT analysis, and strategies employed by the major market players

1-year analyst support, along with the data support in excel format.

We also can offer customized report to fulfill special requirements of our clients. Regional and Countries report can be provided as well.



Contents

CHAPTER 1 EXECUTIVE SUMMARY

CHAPTER 2 ABBREVIATION AND ACRONYMS

CHAPTER 3 PREFACE

- 3.1 Research Scope
- 3.2 Research Methodology
 - 3.2.1 Primary Sources
 - 3.2.2 Secondary Sources
 - 3.2.3 Assumptions

CHAPTER 4 MARKET LANDSCAPE

- 4.1 Market Overview
- 4.2 Classification/Types
- 4.3 Application/End Users

CHAPTER 5 MARKET TREND ANALYSIS

- 5.1 Introduction
- 5.2 Drivers
- 5.3 Restraints
- 5.4 Opportunities
- 5.5 Threats

CHAPTER 6 INDUSTRY CHAIN ANALYSIS

- 6.1 Upstream/Suppliers Analysis
- 6.2 Hospital Acquired Infection Control Analysis
 - 6.2.1 Technology Analysis
 - 6.2.2 Cost Analysis
 - 6.2.3 Market Channel Analysis
- 6.3 Downstream Buyers/End Users

CHAPTER 7 LATEST MARKET DYNAMICS



- 7.1 Latest News
- 7.2 Merger and Acquisition
- 7.3 Planned/Future Project
- 7.4 Policy Dynamics

CHAPTER 8 TRADING ANALYSIS

- 8.1 Export of Hospital Acquired Infection Control by Region
- 8.2 Import of Hospital Acquired Infection Control by Region
- 8.3 Balance of Trade

CHAPTER 9 HISTORICAL AND CURRENT HOSPITAL ACQUIRED INFECTION CONTROL IN NORTH AMERICA (2013-2018)

- 9.1 Hospital Acquired Infection Control Supply
- 9.2 Hospital Acquired Infection Control Demand by End Use
- 9.3 Competition by Players/Suppliers
- 9.4 Type Segmentation and Price
- 9.5 Key Countries Analysis
 - 9.5.1 US
 - 9.5.2 Canada
 - 9.5.3 Mexico

CHAPTER 10 HISTORICAL AND CURRENT HOSPITAL ACQUIRED INFECTION CONTROL IN SOUTH AMERICA (2013-2018)

- 10.1 Hospital Acquired Infection Control Supply
- 10.2 Hospital Acquired Infection Control Demand by End Use
- 10.3 Competition by Players/Suppliers
- 10.4 Type Segmentation and Price
- 10.5 Key Countries Analysis
 - 10.5.1 Brazil
 - 10.5.2 Argentina
 - 10.5.3 Chile
 - 10.5.4 Peru

CHAPTER 11 HISTORICAL AND CURRENT HOSPITAL ACQUIRED INFECTION CONTROL IN ASIA & PACIFIC (2013-2018)



- 11.1 Hospital Acquired Infection Control Supply
- 11.2 Hospital Acquired Infection Control Demand by End Use
- 11.3 Competition by Players/Suppliers
- 11.4 Type Segmentation and Price
- 11.5 Key Countries Analysis
 - 11.5.1 China
 - 11.5.2 India
 - 11.5.3 Japan
 - 11.5.4 South Korea
 - 11.5.5 ASEAN
 - 11.5.6 Australia

CHAPTER 12 HISTORICAL AND CURRENT HOSPITAL ACQUIRED INFECTION CONTROL IN EUROPE (2013-2018)

- 12.1 Hospital Acquired Infection Control Supply
- 12.2 Hospital Acquired Infection Control Demand by End Use
- 12.3 Competition by Players/Suppliers
- 12.4 Type Segmentation and Price
- 12.5 Key Countries Analysis
 - 12.5.1 Germany
 - 12.5.2 France
 - 12.5.3 UK
 - 12.5.4 Italy
 - 12.5.5 Spain
 - 12.5.6 Belgium
 - 12.5.7 Netherlands
 - 12.5.8 Austria
 - 12.5.9 Poland
 - 12.5.10 Russia

CHAPTER 13 HISTORICAL AND CURRENT HOSPITAL ACQUIRED INFECTION CONTROL IN MEA (2013-2018)

- 13.1 Hospital Acquired Infection Control Supply
- 13.2 Hospital Acquired Infection Control Demand by End Use
- 13.3 Competition by Players/Suppliers
- 13.4 Type Segmentation and Price
- 13.5 Key Countries Analysis



- 13.5.1 Egypt
- 13.5.2 Iran
- 13.5.3 Israel
- 13.5.4 South Africa
- 13.5.5 GCC
- 13.5.6 Turkey

CHAPTER 14 SUMMARY FOR GLOBAL HOSPITAL ACQUIRED INFECTION CONTROL (2013-2018)

- 14.1 Hospital Acquired Infection Control Supply
- 14.2 Hospital Acquired Infection Control Demand by End Use
- 14.3 Competition by Players/Suppliers
- 14.4 Type Segmentation and Price

CHAPTER 15 GLOBAL HOSPITAL ACQUIRED INFECTION CONTROL FORECAST (2019-2023)

- 15.1 Hospital Acquired Infection Control Supply Forecast
- 15.2 Hospital Acquired Infection Control Demand Forecast
- 15.3 Competition by Players/Suppliers
- 15.4 Type Segmentation and Price Forecast

CHAPTER 16 ANALYSIS OF GLOBAL KEY VENDORS

- 16.1 Pfizer
 - 16.1.1 Company Profile
 - 16.1.2 Main Business and Hospital Acquired Infection Control Information
 - 16.1.3 SWOT Analysis of Pfizer
- 16.1.4 Pfizer Hospital Acquired Infection Control Sales, Revenue, Price and Gross Margin (2014-2019)
- 16.2 Roche
 - 16.2.1 Company Profile
 - 16.2.2 Main Business and Hospital Acquired Infection Control Information
 - 16.2.3 SWOT Analysis of Roche
- 16.2.4 Roche Hospital Acquired Infection Control Sales, Revenue, Price and Gross Margin (2014-2019)
- 16.3 Merck
 - 16.3.1 Company Profile



- 16.3.2 Main Business and Hospital Acquired Infection Control Information
- 16.3.3 SWOT Analysis of Merck
- 16.3.4 Merck Hospital Acquired Infection Control Sales, Revenue, Price and Gross Margin (2014-2019)
- 16.4 Johnson & Johnson
 - 16.4.1 Company Profile
 - 16.4.2 Main Business and Hospital Acquired Infection Control Information
 - 16.4.3 SWOT Analysis of Johnson & Johnson
- 16.4.4 Johnson & Johnson Hospital Acquired Infection Control Sales, Revenue, Price and Gross Margin (2014-2019)
- 16.5 Abott
- 16.5.1 Company Profile
- 16.5.2 Main Business and Hospital Acquired Infection Control Information
- 16.5.3 SWOT Analysis of Abott
- 16.5.4 Abott Hospital Acquired Infection Control Sales, Revenue, Price and Gross Margin (2014-2019)
- 16.6 Bayer
 - 16.6.1 Company Profile
 - 16.6.2 Main Business and Hospital Acquired Infection Control Information
 - 16.6.3 SWOT Analysis of Bayer
- 16.6.4 Bayer Hospital Acquired Infection Control Sales, Revenue, Price and Gross Margin (2014-2019)
- 16.7 BD
 - 16.7.1 Company Profile
 - 16.7.2 Main Business and Hospital Acquired Infection Control Information
 - 16.7.3 SWOT Analysis of BD
- 16.7.4 BD Hospital Acquired Infection Control Sales, Revenue, Price and Gross Margin (2014-2019)



Tables & Figures

TABLES AND FIGURES

Table Abbreviation and Acronyms List

Table Research Scope of Hospital Acquired Infection Control Report

Table Primary Sources of Hospital Acquired Infection Control Report

Table Secondary Sources of Hospital Acquired Infection Control Report

Table Major Assumptions of Hospital Acquired Infection Control Report

Figure Hospital Acquired Infection Control Picture

Table Hospital Acquired Infection Control Classification

Table Hospital Acquired Infection Control Applications List

Table Drivers of Hospital Acquired Infection Control Market

Table Restraints of Hospital Acquired Infection Control Market

Table Opportunities of Hospital Acquired Infection Control Market

Table Threats of Hospital Acquired Infection Control Market

Table Raw Materials Suppliers List

Table Different Production Methods of Hospital Acquired Infection Control

Table Cost Structure Analysis of Hospital Acquired Infection Control

Table Key End Users List

Table Latest News of Hospital Acquired Infection Control Market

Table Merger and Acquisition List

Table Planned/Future Project of Hospital Acquired Infection Control Market

Table Policy of Hospital Acquired Infection Control Market

Table 2014-2024 Regional Export of Hospital Acquired Infection Control

Table 2014-2024 Regional Import of Hospital Acquired Infection Control

Table 2014-2024 Regional Trade Balance

Figure 2014-2024 Regional Trade Balance

Table 2014-2024 North America Hospital Acquired Infection Control Market Size (M

USD) and Market Volume (Tons) List

Figure 2014-2024 North America Hospital Acquired Infection Control Market Size (M

USD) and CAGR

Figure 2014-2024 North America Hospital Acquired Infection Control Market Volume (Tons) and CAGR

Table 2014-2024 North America Hospital Acquired Infection Control Demand (Tons) List by Application

Table 2014-2019 North America Hospital Acquired Infection Control Key Players Sales (Tons) List

Table 2014-2019 North America Hospital Acquired Infection Control Key Players Market



Share List

Table 2014-2024 North America Hospital Acquired Infection Control Demand (Tons) List by Type

Table 2014-2019 North America Hospital Acquired Infection Control Price (USD/Ton) List by Type

Table 2014-2024 US Hospital Acquired Infection Control Market Size (M USD) and Market Volume (Tons) List

Table 2014-2024 US Hospital Acquired Infection Control Import & Export (Tons) List Table 2014-2024 Canada Hospital Acquired Infection Control Market Size (M USD) and Market Volume (Tons) List

Table 2014-2024 Canada Hospital Acquired Infection Control Import & Export (Tons) List

Table 2014-2024 Mexico Hospital Acquired Infection Control Market Size (M USD) and Market Volume (Tons) List

Table 2014-2024 Mexico Hospital Acquired Infection Control Import & Export (Tons) List Table 2014-2024 South America Hospital Acquired Infection Control Market Size (M USD) and Market Volume (Tons) List

Figure 2014-2024 South America Hospital Acquired Infection Control Market Size (M USD) and CAGR

Figure 2014-2024 South America Hospital Acquired Infection Control Market Volume (Tons) and CAGR

Table 2014-2024 South America Hospital Acquired Infection Control Demand (Tons) List by Application

Table 2014-2019 South America Hospital Acquired Infection Control Key Players Sales (Tons) List

Table 2014-2019 South America Hospital Acquired Infection Control Key Players Market Share List

Table 2014-2024 South America Hospital Acquired Infection Control Demand (Tons) List by Type

Table 2014-2019 South America Hospital Acquired Infection Control Price (USD/Ton) List by Type

Table 2014-2024 Brazil Hospital Acquired Infection Control Market Size (M USD) and Market Volume (Tons) List

Table 2014-2024 Brazil Hospital Acquired Infection Control Import & Export (Tons) List Table 2014-2024 Argentina Hospital Acquired Infection Control Market Size (M USD) and Market Volume (Tons) List

Table 2014-2024 Argentina Hospital Acquired Infection Control Import & Export (Tons) List

Table 2014-2024 Chile Hospital Acquired Infection Control Market Size (M USD) and



Market Volume (Tons) List

Table 2014-2024 Chile Hospital Acquired Infection Control Import & Export (Tons) List Table 2014-2024 Peru Hospital Acquired Infection Control Market Size (M USD) and Market Volume (Tons) List

Table 2014-2024 Peru Hospital Acquired Infection Control Import & Export (Tons) List Table 2014-2024 Asia & Pacific Hospital Acquired Infection Control Market Size (M USD) and Market Volume (Tons) List

Figure 2014-2024 Asia & Pacific Hospital Acquired Infection Control Market Size (M USD) and CAGR

Figure 2014-2024 Asia & Pacific Hospital Acquired Infection Control Market Volume (Tons) and CAGR

Table 2014-2024 Asia & Pacific Hospital Acquired Infection Control Demand (Tons) List by Application

Table 2014-2019 Asia & Pacific Hospital Acquired Infection Control Key Players Sales (Tons) List

Table 2014-2019 Asia & Pacific Hospital Acquired Infection Control Key Players Market Share List

Table 2014-2024 Asia & Pacific Hospital Acquired Infection Control Demand (Tons) List by Type

Table 2014-2019 Asia & Pacific Hospital Acquired Infection Control Price (USD/Ton) List by Type

Table 2014-2024 China Hospital Acquired Infection Control Market Size (M USD) and Market Volume (Tons) List

Table 2014-2024 China Hospital Acquired Infection Control Import & Export (Tons) List Table 2014-2024 India Hospital Acquired Infection Control Market Size (M USD) and Market Volume (Tons) List

Table 2014-2024 India Hospital Acquired Infection Control Import & Export (Tons) List Table 2014-2024 Japan Hospital Acquired Infection Control Market Size (M USD) and Market Volume (Tons) List

Table 2014-2024 Japan Hospital Acquired Infection Control Import & Export (Tons) List Table 2014-2024 South Korea Hospital Acquired Infection Control Market Size (M USD) and Market Volume (Tons) List

Table 2014-2024 South Korea Hospital Acquired Infection Control Import & Export (Tons) List

Table 2014-2024 ASEAN Hospital Acquired Infection Control Market Size (M USD) List

Table 2014-2024 ASEAN Hospital Acquired Infection Control Market Volume (Tons) List

Table 2014-2024 ASEAN Hospital Acquired Infection Control Import (Tons) List

Table 2014-2024 ASEAN Hospital Acquired Infection Control Export (Tons) List

Table 2014-2024 Australia Hospital Acquired Infection Control Market Size (M USD)



and Market Volume (Tons) List

Table 2014-2024 Australia Hospital Acquired Infection Control Import & Export (Tons) List

Table 2014-2024 Europe Hospital Acquired Infection Control Market Size (M USD) and Market Volume (Tons) List

Figure 2014-2024 Europe Hospital Acquired Infection Control Market Size (M USD) and CAGR

Figure 2014-2024 Europe Hospital Acquired Infection Control Market Volume (Tons) and CAGR

Table 2014-2024 Europe Hospital Acquired Infection Control Demand (Tons) List by Application

Table 2014-2019 Europe Hospital Acquired Infection Control Key Players Sales (Tons) List

Table 2014-2019 Europe Hospital Acquired Infection Control Key Players Market Share List

Table 2014-2024 Europe Hospital Acquired Infection Control Demand (Tons) List by Type

Table 2014-2019 Europe Hospital Acquired Infection Control Price (USD/Ton) List by Type

Table 2014-2024 Germany Hospital Acquired Infection Control Market Size (M USD) and Market Volume (Tons) List

Table 2014-2024 Germany Hospital Acquired Infection Control Import & Export (Tons) List

Table 2014-2024 France Hospital Acquired Infection Control Market Size (M USD) and Market Volume (Tons) List

Table 2014-2024 France Hospital Acquired Infection Control Import & Export (Tons) List Table 2014-2024 UK Hospital Acquired Infection Control Market Size (M USD) and Market Volume (Tons) List

Table 2014-2024 UK Hospital Acquired Infection Control Import & Export (Tons) List Table 2014-2024 Italy Hospital Acquired Infection Control Market Size (M USD) and Market Volume (Tons) List

Table 2014-2024 Italy Hospital Acquired Infection Control Import & Export (Tons) List Table 2014-2024 Spain Hospital Acquired Infection Control Market Size (M USD) and Market Volume (Tons) List

Table 2014-2024 Spain Hospital Acquired Infection Control Import & Export (Tons) List Table 2014-2024 Belgium Hospital Acquired Infection Control Market Size (M USD) and Market Volume (Tons) List

Table 2014-2024 Belgium Hospital Acquired Infection Control Import & Export (Tons) List



Table 2014-2024 Netherlands Hospital Acquired Infection Control Market Size (M USD) and Market Volume (Tons) List

Table 2014-2024 Netherlands Hospital Acquired Infection Control Import & Export (Tons) List

Table 2014-2024 Austria Hospital Acquired Infection Control Market Size (M USD) and Market Volume (Tons) List

Table 2014-2024 Austria Hospital Acquired Infection Control Import & Export (Tons) List Table 2014-2024 Poland Hospital Acquired Infection Control Market Size (M USD) and Market Volume (Tons) List

Table 2014-2024 Poland Hospital Acquired Infection Control Import & Export (Tons) List Table 2014-2024 Russia Hospital Acquired Infection Control Market Size (M USD) and Market Volume (Tons) List

Table 2014-2024 Russia Hospital Acquired Infection Control Import & Export (Tons) List Table 2014-2024 MEA Hospital Acquired Infection Control Market Size (M USD) and Market Volume (Tons) List

Figure 2014-2024 MEA Hospital Acquired Infection Control Market Size (M USD) and CAGR

Figure 2014-2024 MEA Hospital Acquired Infection Control Market Volume (Tons) and CAGR

Table 2014-2024 MEA Hospital Acquired Infection Control Demand (Tons) List by Application

Table 2014-2019 MEA Hospital Acquired Infection Control Key Players Sales (Tons) List

Table 2014-2019 MEA Hospital Acquired Infection Control Key Players Market Share List

Table 2014-2024 MEA Hospital Acquired Infection Control Demand (Tons) List by Type Table 2014-2019 MEA Hospital Acquired Infection Control Price (USD/Ton) List by Type Table 2014-2024 Egypt Hospital Acquired Infection Control Market Size (M USD) and Market Volume (Tons) List

Table 2014-2024 Egypt Hospital Acquired Infection Control Import & Export (Tons) List Table 2014-2024 Iran Hospital Acquired Infection Control Market Size (M USD) and Market Volume (Tons) List

Table 2014-2024 Iran Hospital Acquired Infection Control Import & Export (Tons) List Table 2014-2024 Israel Hospital Acquired Infection Control Market Size (M USD) and Market Volume (Tons) List

Table 2014-2024 Israel Hospital Acquired Infection Control Import & Export (Tons) List Table 2014-2024 South Africa Hospital Acquired Infection Control Market Size (M USD) and Market Volume (Tons) List

Table 2014-2024 South Africa Hospital Acquired Infection Control Import & Export



(Tons) List

Table 2014-2024 GCC Hospital Acquired Infection Control Market Size (M USD) and Market Volume (Tons) List

Table 2014-2024 GCC Hospital Acquired Infection Control Import & Export (Tons) List Table 2014-2024 Turkey Hospital Acquired Infection Control Market Size (M USD) and Market Volume (Tons) List

Table 2014-2024 Turkey Hospital Acquired Infection Control Import & Export (Tons) List Table 2014-2019 Global Hospital Acquired Infection Control Market Size (M USD) List by Region

Table 2014-2019 Global Hospital Acquired Infection Control Market Size Share List by Region

Table 2014-2019 Global Hospital Acquired Infection Control Market Volume (Tons) List by Region

Table 2014-2019 Global Hospital Acquired Infection Control Market Volume Share List by Region

Table 2014-2019 Global Hospital Acquired Infection Control Demand (Tons) List by Application

Table 2014-2019 Global Hospital Acquired Infection Control Demand Market Share List by Application

Table 2014-2019 Global Hospital Acquired Infection Control Capacity (Tons) List Table 2014-2019 Global Hospital Acquired Infection Control Key Vendors Capacity Share List

Table 2014-2019 Global Hospital Acquired Infection Control Key Vendors Production (Tons) List

Table 2014-2019 Global Hospital Acquired Infection Control Key Vendors Production Share List

Figure 2014-2019 Global Hospital Acquired Infection Control Capacity Production and Growth Rate

Table 2014-2019 Global Hospital Acquired Infection Control Key Vendors Production Value (M USD) List

Figure 2014-2019 Global Hospital Acquired Infection Control Production Value (M USD) and Growth Rate

Table 2014-2019 Global Hospital Acquired Infection Control Key Vendors Production Value Share List

Table 2014-2019 Global Hospital Acquired Infection Control Demand (Tons) List by Type

Table 2014-2019 Global Hospital Acquired Infection Control Demand Market Share List by Type

Table 2014-2019 Regional Hospital Acquired Infection Control Price (USD/Ton) List



Table 2019-2024 Global Hospital Acquired Infection Control Market Size (M USD) List by Region

Table 2019-2024 Global Hospital Acquired Infection Control Market Size Share List by Region

Table 2019-2024 Global Hospital Acquired Infection Control Market Volume (Tons) List by Region

Table 2019-2024 Global Hospital Acquired Infection Control Market Volume Share List by Region

Table 2019-2024 Global Hospital Acquired Infection Control Demand (Tons) List by Application

Table 2019-2024 Global Hospital Acquired Infection Control Demand Market Share List by Application

Table 2019-2024 Global Hospital Acquired Infection Control Capacity (Tons) List Table 2019-2024 Global Hospital Acquired Infection Control Key Vendors Capacity Share List

Table 2019-2024 Global Hospital Acquired Infection Control Key Vendors Production (Tons) List

Table 2019-2024 Global Hospital Acquired Infection Control Key Vendors Production Share List

Figure 2019-2024 Global Hospital Acquired Infection Control Capacity Production and Growth Rate

Table 2019-2024 Global Hospital Acquired Infection Control Key Vendors Production Value (M USD) List

Figure 2019-2024 Global Hospital Acquired Infection Control Production Value (M USD) and Growth Rate

Table 2019-2024 Global Hospital Acquired Infection Control Key Vendors Production Value Share List

Table 2019-2024 Global Hospital Acquired Infection Control Demand (Tons) List by Type

Table 2019-2024 Global Hospital Acquired Infection Control Demand Market Share List by Type

Table 2019-2024 Regional Hospital Acquired Infection Control Price (USD/Ton) List Table Pfizer Information List

Table SWOT Analysis of Pfizer

Table 2014-2019 Pfizer Hospital Acquired Infection Control Product Capacity

Production (Tons) Price Cost (USD/Ton) Production Value (M USD) List

Figure 2014-2019 Pfizer Hospital Acquired Infection Control Capacity Production (Tons) and Growth Rate

Figure 2014-2019 Pfizer Hospital Acquired Infection Control Market Share



Table Roche Information List

Table SWOT Analysis of Roche

Table 2014-2019 Roche Hospital Acquired Infection Control Product Capacity

Production (Tons) Price Cost (USD/Ton) Production Value (M USD) List

Figure 2014-2019 Roche Hospital Acquired Infection Control Capacity Production

(Tons) and Growth Rate

Figure 2014-2019 Roche Hospital Acquired Infection Control Market Share

Table Merck Information List

Table SWOT Analysis of Merck

Table 2014-2019 Merck Hospital Acquired Infection Control Product Capacity

Production (Tons) Price Cost (USD/Ton) Production Value (M USD) List

Figure 2014-2019 Merck Hospital Acquired Infection Control Capacity Production (Tons)

and Growth Rate

Figure 2014-2019 Merck Hospital Acquired Infection Control Market Share

Table Johnson & Johnson Information List

Table SWOT Analysis of Johnson & Johnson

Table 2014-2019 Johnson & Johnson Hospital Acquired Infection Control Product

Capacity Production (Tons) Price Cost (USD/Ton) Production Value (M USD) List

Figure 2014-2019 Johnson & Johnson Hospital Acquired Infection Control Capacity

Production (Tons) and Growth Rate

Figure 2014-2019 Johnson & Johnson Hospital Acquired Infection Control Market Share

Table Abott Information List

Table SWOT Analysis of Abott

Table 2014-2019 Abott Hospital Acquired Infection Control Product Capacity Production

(Tons) Price Cost (USD/Ton) Production Value (M USD) List

Figure 2014-2019 Abott Hospital Acquired Infection Control Capacity Production (Tons)

and Growth Rate

Figure 2014-2019 Abott Hospital Acquired Infection Control Market Share

Table Bayer Information List

Table SWOT Analysis of Bayer

Table 2014-2019 Bayer Hospital Acquired Infection Control Product Capacity

Production (Tons) Price Cost (USD/Ton) Production Value (M USD) List

Figure 2014-2019 Bayer Hospital Acquired Infection Control Capacity Production (Tons)

and Growth Rate

Figure 2014-2019 Bayer Hospital Acquired Infection Control Market Share

Table BD Information List

Table SWOT Analysis of BD

Table 2014-2019 BD Hospital Acquired Infection Control Product Capacity Production

(Tons) Price Cost (USD/Ton) Production Value (M USD) List



Figure 2014-2019 BD Hospital Acquired Infection Control Capacity Production (Tons) and Growth Rate

Figure 2014-2019 BD Hospital Acquired Infection Control Market Share



I would like to order

Product name: Global Hospital Acquired Infection Control Market Report 2019 - Market Size, Share,

Price, Trend and Forecast

Product link: https://marketpublishers.com/r/G96968111D94PEN.html

Price: US\$ 4,000.00 (Single User License / Electronic Delivery)

If you want to order Corporate License or Hard Copy, please, contact our Customer

Service:

info@marketpublishers.com

Payment

To pay by Credit Card (Visa, MasterCard, American Express, PayPal), please, click button on product page https://marketpublishers.com/r/G96968111D94PEN.html

To pay by Wire Transfer, please, fill in your contact details in the form below:

First name:	
Last name:	
Email:	
Company:	
Address:	
City:	
Zip code:	
Country:	
Tel:	
Fax:	
Your message:	
	**All fields are required
	Custumer signature

Please, note that by ordering from marketpublishers.com you are agreeing to our Terms & Conditions at https://marketpublishers.com/docs/terms.html

To place an order via fax simply print this form, fill in the information below and fax the completed form to +44 20 7900 3970

