

Global Helical Gearmotors Market Report 2019 - Market Size, Share, Price, Trend and Forecast

https://marketpublishers.com/r/G5F04E36D11GEN.html

Date: January 2019

Pages: 144

Price: US\$ 4,000.00 (Single User License)

ID: G5F04E36D11GEN

Abstracts

The global market size of Helical Gearmotors is \$XX million in 2018 with XX CAGR from 2014 to 2018, and it is expected to reach \$XX million by the end of 2024 with a CAGR of XX% from 2019 to 2024.

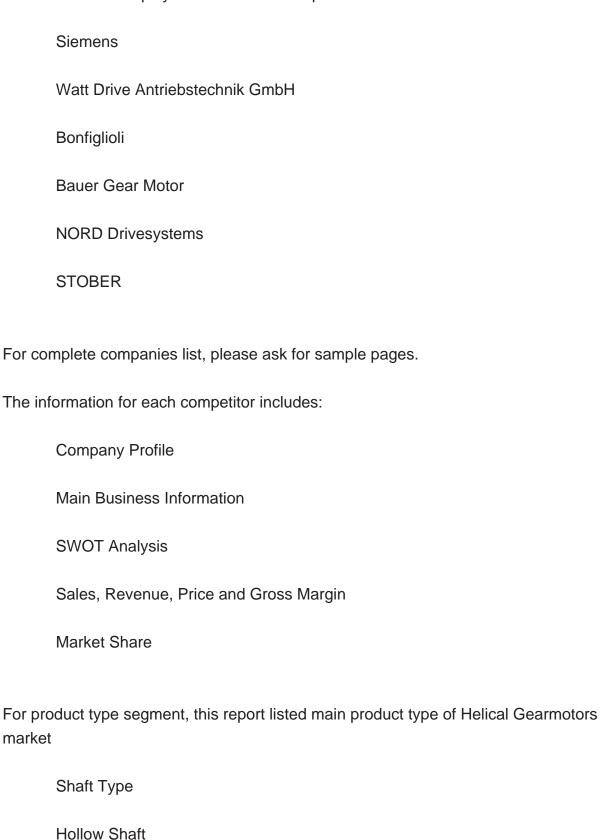
Global Helical Gearmotors Market Report 2019 - Market Size, Share, Price, Trend and Forecast is a professional and in-depth study on the current state of the global Helical Gearmotors industry. The key insights of the report:

- 1. The report provides key statistics on the market status of the Helical Gearmotors manufacturers and is a valuable source of guidance and direction for companies and individuals interested in the industry.
- 2. The report provides a basic overview of the industry including its definition, applications and manufacturing technology.
- 3. The report presents the company profile, product specifications, capacity, production value, and 2013-2018 market shares for key vendors.
- 4. The total market is further divided by company, by country, and by application/type for the competitive landscape analysis.
- 5. The report estimates 2019-2024 market development trends of Helical Gearmotors industry.
- 6. Analysis of upstream raw materials, downstream demand, and current market dynamics is also carried out
- 7. The report makes some important proposals for a new project of Helical Gearmotors Industry before evaluating its feasibility.

There are 4 key segments covered in this report: competitor segment, product type segment, end use/application segment and geography segment.

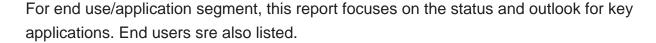


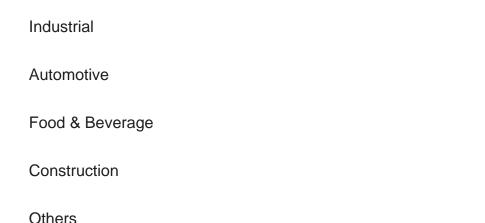
For competitor segment, the report includes global key players of Helical Gearmotors as well as some small players. At least 15 companies are included:





Solid Shaft





For geography segment, regional supply, application-wise and type-wise demand, major players, price is presented from 2013 to 2023. This report covers following regions:

North America

South America

Asia & Pacific

Europe

MEA (Middle East and Africa)

The key countries in each region are taken into consideration as well, such as United States, China, Japan, India, Korea, ASEAN, Germany, France, UK, Italy, Spain, CIS, and Brazil etc.

REASONS TO PURCHASE THIS REPORT:

Analyzing the outlook of the market with the recent trends and SWOT analysis



Market dynamics scenario, along with growth opportunities of the market in the years to come

Market segmentation analysis including qualitative and quantitative research incorporating the impact of economic and non-economic aspects

Regional and country level analysis integrating the demand and supply forces that are influencing the growth of the market.

Market value (USD Million) and volume (Units Million) data for each segment and sub-segment

Competitive landscape involving the market share of major players, along with the new projects and strategies adopted by players in the past five years

Comprehensive company profiles covering the product offerings, key financial information, recent developments, SWOT analysis, and strategies employed by the major market players

1-year analyst support, along with the data support in excel format.

We also can offer customized report to fulfill special requirements of our clients. Regional and Countries report can be provided as well.



Contents

CHAPTER 1 EXECUTIVE SUMMARY

CHAPTER 2 ABBREVIATION AND ACRONYMS

CHAPTER 3 PREFACE

- 3.1 Research Scope
- 3.2 Research Methodology
 - 3.2.1 Primary Sources
 - 3.2.2 Secondary Sources
 - 3.2.3 Assumptions

CHAPTER 4 MARKET LANDSCAPE

- 4.1 Market Overview
- 4.2 Classification/Types
- 4.3 Application/End Users

CHAPTER 5 MARKET TREND ANALYSIS

- 5.1 Introduction
- 5.2 Drivers
- 5.3 Restraints
- 5.4 Opportunities
- 5.5 Threats

CHAPTER 6 INDUSTRY CHAIN ANALYSIS

- 6.1 Upstream/Suppliers Analysis
- 6.2 Helical Gearmotors Analysis
 - 6.2.1 Technology Analysis
 - 6.2.2 Cost Analysis
 - 6.2.3 Market Channel Analysis
- 6.3 Downstream Buyers/End Users

CHAPTER 7 LATEST MARKET DYNAMICS



- 7.1 Latest News
- 7.2 Merger and Acquisition
- 7.3 Planned/Future Project
- 7.4 Policy Dynamics

CHAPTER 8 TRADING ANALYSIS

- 8.1 Export of 3D-Enabled Smartphones by Region
- 8.2 Import of 3D-Enabled Smartphones by Region
- 8.3 Balance of Trade

CHAPTER 9 HISTORICAL AND CURRENT HELICAL GEARMOTORS IN NORTH AMERICA (2013-2018)

- 9.1 3D-Enabled Smartphones Supply
- 9.2 3D-Enabled Smartphones Demand by End Use
- 9.3 Competition by Players/Suppliers
- 9.4 Type Segmentation and Price
- 9.5 Key Countries Analysis
 - 9.5.1 US
 - 9.5.2 Canada
 - 9.5.3 Mexico

CHAPTER 10 HISTORICAL AND CURRENT HELICAL GEARMOTORS IN SOUTH AMERICA (2013-2018)

- 10.1 3D-Enabled Smartphones Supply
- 10.2 3D-Enabled Smartphones Demand by End Use
- 10.3 Competition by Players/Suppliers
- 10.4 Type Segmentation and Price
- 10.5 Key Countries Analysis
 - 10.5.1 Brazil
 - 10.5.2 Argentina
 - 10.5.3 Chile
 - 10.5.4 Peru

CHAPTER 11 HISTORICAL AND CURRENT HELICAL GEARMOTORS IN ASIA & PACIFIC (2013-2018)



- 11.1 3D-Enabled Smartphones Supply
- 11.2 3D-Enabled Smartphones Demand by End Use
- 11.3 Competition by Players/Suppliers
- 11.4 Type Segmentation and Price
- 11.5 Key Countries Analysis
 - 11.5.1 China
 - 11.5.2 India
 - 11.5.3 Japan
 - 11.5.4 South Korea
 - 11.5.5 ASEAN
 - 11.5.6 Australia

CHAPTER 12 HISTORICAL AND CURRENT HELICAL GEARMOTORS IN EUROPE (2013-2018)

- 12.1 3D-Enabled Smartphones Supply
- 12.2 3D-Enabled Smartphones Demand by End Use
- 12.3 Competition by Players/Suppliers
- 12.4 Type Segmentation and Price
- 12.5 Key Countries Analysis
 - 12.5.1 Germany
 - 12.5.2 France
 - 12.5.3 UK
 - 12.5.4 Italy
 - 12.5.5 Spain
 - 12.5.6 Belgium
 - 12.5.7 Netherlands
 - 12.5.8 Austria
 - 12.5.9 Poland
 - 12.5.10 Russia

CHAPTER 13 HISTORICAL AND CURRENT HELICAL GEARMOTORS IN MEA (2013-2018)

- 13.1 3D-Enabled Smartphones Supply
- 13.2 3D-Enabled Smartphones Demand by End Use
- 13.3 Competition by Players/Suppliers
- 13.4 Type Segmentation and Price
- 13.5 Key Countries Analysis



- 13.5.1 Egypt
- 13.5.2 Iran
- 13.5.3 Israel
- 13.5.4 South Africa
- 13.5.5 GCC
- 13.5.6 Turkey

CHAPTER 14 SUMMARY FOR GLOBAL HELICAL GEARMOTORS (2013-2018)

- 14.1 3D-Enabled Smartphones Supply
- 14.2 3D-Enabled Smartphones Demand by End Use
- 14.3 Competition by Players/Suppliers
- 14.4 Type Segmentation and Price

CHAPTER 15 GLOBAL HELICAL GEARMOTORS FORECAST (2019-2023)

- 15.1 3D-Enabled Smartphones Supply Forecast
- 15.2 3D-Enabled Smartphones Demand Forecast
- 15.3 Competition by Players/Suppliers
- 15.4 Type Segmentation and Price Forecast

CHAPTER 16 ANALYSIS OF GLOBAL KEY VENDORS

- 16.1 Siemens
 - 16.1.1 Company Profile
 - 16.1.2 Main Business and Helical Gearmotors Information
 - 16.1.3 SWOT Analysis of Siemens
- 16.1.4 Siemens Helical Gearmotors Sales, Revenue, Price and Gross Margin (2014-2019)
- 16.2 Watt Drive Antriebstechnik GmbH
 - 16.2.1 Company Profile
 - 16.2.2 Main Business and Helical Gearmotors Information
 - 16.2.3 SWOT Analysis of Watt Drive Antriebstechnik GmbH
- 16.2.4 Watt Drive Antriebstechnik GmbH Helical Gearmotors Sales, Revenue, Price and Gross Margin (2014-2019)
- 16.3 Bonfiglioli
 - 16.3.1 Company Profile
 - 16.3.2 Main Business and Helical Gearmotors Information
 - 16.3.3 SWOT Analysis of Bonfiglioli



- 16.3.4 Bonfiglioli Helical Gearmotors Sales, Revenue, Price and Gross Margin (2014-2019)
- 16.4 Bauer Gear Motor
 - 16.4.1 Company Profile
 - 16.4.2 Main Business and Helical Gearmotors Information
 - 16.4.3 SWOT Analysis of Bauer Gear Motor
- 16.4.4 Bauer Gear Motor Helical Gearmotors Sales, Revenue, Price and Gross Margin (2014-2019)
- 16.5 NORD Drivesystems
- 16.5.1 Company Profile
- 16.5.2 Main Business and Helical Gearmotors Information
- 16.5.3 SWOT Analysis of NORD Drivesystems
- 16.5.4 NORD Drivesystems Helical Gearmotors Sales, Revenue, Price and Gross Margin (2014-2019)
- 16.6 STOBER
 - 16.6.1 Company Profile
 - 16.6.2 Main Business and Helical Gearmotors Information
 - 16.6.3 SWOT Analysis of STOBER
- 16.6.4 STOBER Helical Gearmotors Sales, Revenue, Price and Gross Margin (2014-2019)
- 16.7 ZAE AntriebsSysteme
 - 16.7.1 Company Profile
 - 16.7.2 Main Business and Helical Gearmotors Information
 - 16.7.3 SWOT Analysis of ZAE AntriebsSysteme
- 16.7.4 ZAE AntriebsSysteme Helical Gearmotors Sales, Revenue, Price and Gross Margin (2014-2019)



Tables & Figures

TABLES AND FIGURES

Table Abbreviation and Acronyms List

Table Research Scope of Helical Gearmotors Report

Table Primary Sources of Helical Gearmotors Report

Table Secondary Sources of Helical Gearmotors Report

Table Major Assumptions of Helical Gearmotors Report

Figure Helical Gearmotors Picture

Table Helical Gearmotors Classification

Table Helical Gearmotors Applications List

Table Drivers of Helical Gearmotors Market

Table Restraints of Helical Gearmotors Market

Table Opportunities of Helical Gearmotors Market

Table Threats of Helical Gearmotors Market

Table Raw Materials Suppliers List

Table Different Production Methods of Helical Gearmotors

Table Cost Structure Analysis of Helical Gearmotors

Table Key End Users List

Table Latest News of Helical Gearmotors Market

Table Merger and Acquisition List

Table Planned/Future Project of Helical Gearmotors Market

Table Policy of Helical Gearmotors Market

Table 2014-2024 Regional Export of Helical Gearmotors

Table 2014-2024 Regional Import of Helical Gearmotors

Table 2014-2024 Regional Trade Balance

Figure 2014-2024 Regional Trade Balance

Table 2014-2024 North America Helical Gearmotors Market Size (M USD) and Market Volume (Tons) List

Figure 2014-2024 North America Helical Gearmotors Market Size (M USD) and CAGR

Figure 2014-2024 North America Helical Gearmotors Market Volume (Tons) and CAGR

Table 2014-2024 North America Helical Gearmotors Demand (Tons) List by Application

Table 2014-2019 North America Helical Gearmotors Key Players Sales (Tons) List

Table 2014-2019 North America Helical Gearmotors Key Players Market Share List

Table 2014-2024 North America Helical Gearmotors Demand (Tons) List by Type

Table 2014-2019 North America Helical Gearmotors Price (USD/Ton) List by Type

Table 2014-2024 US Helical Gearmotors Market Size (M USD) and Market Volume (Tons) List



Table 2014-2024 US Helical Gearmotors Import & Export (Tons) List

Table 2014-2024 Canada Helical Gearmotors Market Size (M USD) and Market Volume (Tons) List

Table 2014-2024 Canada Helical Gearmotors Import & Export (Tons) List

Table 2014-2024 Mexico Helical Gearmotors Market Size (M USD) and Market Volume (Tons) List

Table 2014-2024 Mexico Helical Gearmotors Import & Export (Tons) List

Table 2014-2024 South America Helical Gearmotors Market Size (M USD) and Market Volume (Tons) List

Figure 2014-2024 South America Helical Gearmotors Market Size (M USD) and CAGR

Figure 2014-2024 South America Helical Gearmotors Market Volume (Tons) and CAGR

Table 2014-2024 South America Helical Gearmotors Demand (Tons) List by Application

Table 2014-2019 South America Helical Gearmotors Key Players Sales (Tons) List

Table 2014-2019 South America Helical Gearmotors Key Players Market Share List

Table 2014-2024 South America Helical Gearmotors Demand (Tons) List by Type

Table 2014-2019 South America Helical Gearmotors Price (USD/Ton) List by Type

Table 2014-2024 Brazil Helical Gearmotors Market Size (M USD) and Market Volume (Tons) List

Table 2014-2024 Brazil Helical Gearmotors Import & Export (Tons) List

Table 2014-2024 Argentina Helical Gearmotors Market Size (M USD) and Market Volume (Tons) List

Table 2014-2024 Argentina Helical Gearmotors Import & Export (Tons) List

Table 2014-2024 Chile Helical Gearmotors Market Size (M USD) and Market Volume (Tons) List

Table 2014-2024 Chile Helical Gearmotors Import & Export (Tons) List

Table 2014-2024 Peru Helical Gearmotors Market Size (M USD) and Market Volume (Tons) List

Table 2014-2024 Peru Helical Gearmotors Import & Export (Tons) List

Table 2014-2024 Asia & Pacific Helical Gearmotors Market Size (M USD) and Market Volume (Tons) List

Figure 2014-2024 Asia & Pacific Helical Gearmotors Market Size (M USD) and CAGR

Figure 2014-2024 Asia & Pacific Helical Gearmotors Market Volume (Tons) and CAGR

Table 2014-2024 Asia & Pacific Helical Gearmotors Demand (Tons) List by Application

Table 2014-2019 Asia & Pacific Helical Gearmotors Key Players Sales (Tons) List

Table 2014-2019 Asia & Pacific Helical Gearmotors Key Players Market Share List

Table 2014-2024 Asia & Pacific Helical Gearmotors Demand (Tons) List by Type

Table 2014-2019 Asia & Pacific Helical Gearmotors Price (USD/Ton) List by Type

Table 2014-2024 China Helical Gearmotors Market Size (M USD) and Market Volume (Tons) List



Table 2014-2024 China Helical Gearmotors Import & Export (Tons) List

Table 2014-2024 India Helical Gearmotors Market Size (M USD) and Market Volume (Tons) List

Table 2014-2024 India Helical Gearmotors Import & Export (Tons) List

Table 2014-2024 Japan Helical Gearmotors Market Size (M USD) and Market Volume (Tons) List

Table 2014-2024 Japan Helical Gearmotors Import & Export (Tons) List

Table 2014-2024 South Korea Helical Gearmotors Market Size (M USD) and Market Volume (Tons) List

Table 2014-2024 South Korea Helical Gearmotors Import & Export (Tons) List

Table 2014-2024 ASEAN Helical Gearmotors Market Size (M USD) List

Table 2014-2024 ASEAN Helical Gearmotors Market Volume (Tons) List

Table 2014-2024 ASEAN Helical Gearmotors Import (Tons) List

Table 2014-2024 ASEAN Helical Gearmotors Export (Tons) List

Table 2014-2024 Australia Helical Gearmotors Market Size (M USD) and Market Volume (Tons) List

Table 2014-2024 Australia Helical Gearmotors Import & Export (Tons) List

Table 2014-2024 Europe Helical Gearmotors Market Size (M USD) and Market Volume (Tons) List

Figure 2014-2024 Europe Helical Gearmotors Market Size (M USD) and CAGR

Figure 2014-2024 Europe Helical Gearmotors Market Volume (Tons) and CAGR

Table 2014-2024 Europe Helical Gearmotors Demand (Tons) List by Application

Table 2014-2019 Europe Helical Gearmotors Key Players Sales (Tons) List

Table 2014-2019 Europe Helical Gearmotors Key Players Market Share List

Table 2014-2024 Europe Helical Gearmotors Demand (Tons) List by Type

Table 2014-2019 Europe Helical Gearmotors Price (USD/Ton) List by Type

Table 2014-2024 Germany Helical Gearmotors Market Size (M USD) and Market Volume (Tons) List

Table 2014-2024 Germany Helical Gearmotors Import & Export (Tons) List

Table 2014-2024 France Helical Gearmotors Market Size (M USD) and Market Volume (Tons) List

Table 2014-2024 France Helical Gearmotors Import & Export (Tons) List

Table 2014-2024 UK Helical Gearmotors Market Size (M USD) and Market Volume (Tons) List

Table 2014-2024 UK Helical Gearmotors Import & Export (Tons) List

Table 2014-2024 Italy Helical Gearmotors Market Size (M USD) and Market Volume (Tons) List

Table 2014-2024 Italy Helical Gearmotors Import & Export (Tons) List

Table 2014-2024 Spain Helical Gearmotors Market Size (M USD) and Market Volume



(Tons) List

Table 2014-2024 Spain Helical Gearmotors Import & Export (Tons) List

Table 2014-2024 Belgium Helical Gearmotors Market Size (M USD) and Market Volume (Tons) List

Table 2014-2024 Belgium Helical Gearmotors Import & Export (Tons) List

Table 2014-2024 Netherlands Helical Gearmotors Market Size (M USD) and Market Volume (Tons) List

Table 2014-2024 Netherlands Helical Gearmotors Import & Export (Tons) List

Table 2014-2024 Austria Helical Gearmotors Market Size (M USD) and Market Volume (Tons) List

Table 2014-2024 Austria Helical Gearmotors Import & Export (Tons) List

Table 2014-2024 Poland Helical Gearmotors Market Size (M USD) and Market Volume (Tons) List

Table 2014-2024 Poland Helical Gearmotors Import & Export (Tons) List

Table 2014-2024 Russia Helical Gearmotors Market Size (M USD) and Market Volume (Tons) List

Table 2014-2024 Russia Helical Gearmotors Import & Export (Tons) List

Table 2014-2024 MEA Helical Gearmotors Market Size (M USD) and Market Volume (Tons) List

Figure 2014-2024 MEA Helical Gearmotors Market Size (M USD) and CAGR

Figure 2014-2024 MEA Helical Gearmotors Market Volume (Tons) and CAGR

Table 2014-2024 MEA Helical Gearmotors Demand (Tons) List by Application

Table 2014-2019 MEA Helical Gearmotors Key Players Sales (Tons) List

Table 2014-2019 MEA Helical Gearmotors Key Players Market Share List

Table 2014-2024 MEA Helical Gearmotors Demand (Tons) List by Type

Table 2014-2019 MEA Helical Gearmotors Price (USD/Ton) List by Type

Table 2014-2024 Egypt Helical Gearmotors Market Size (M USD) and Market Volume (Tons) List

Table 2014-2024 Egypt Helical Gearmotors Import & Export (Tons) List

Table 2014-2024 Iran Helical Gearmotors Market Size (M USD) and Market Volume (Tons) List

Table 2014-2024 Iran Helical Gearmotors Import & Export (Tons) List

Table 2014-2024 Israel Helical Gearmotors Market Size (M USD) and Market Volume (Tons) List

Table 2014-2024 Israel Helical Gearmotors Import & Export (Tons) List

Table 2014-2024 South Africa Helical Gearmotors Market Size (M USD) and Market Volume (Tons) List

Table 2014-2024 South Africa Helical Gearmotors Import & Export (Tons) List

Table 2014-2024 GCC Helical Gearmotors Market Size (M USD) and Market Volume



(Tons) List

Table 2014-2024 GCC Helical Gearmotors Import & Export (Tons) List

Table 2014-2024 Turkey Helical Gearmotors Market Size (M USD) and Market Volume (Tons) List

Table 2014-2024 Turkey Helical Gearmotors Import & Export (Tons) List

Table 2014-2019 Global Helical Gearmotors Market Size (M USD) List by Region

Table 2014-2019 Global Helical Gearmotors Market Size Share List by Region

Table 2014-2019 Global Helical Gearmotors Market Volume (Tons) List by Region

Table 2014-2019 Global Helical Gearmotors Market Volume Share List by Region

Table 2014-2019 Global Helical Gearmotors Demand (Tons) List by Application

Table 2014-2019 Global Helical Gearmotors Demand Market Share List by Application

Table 2014-2019 Global Helical Gearmotors Capacity (Tons) List

Table 2014-2019 Global Helical Gearmotors Key Vendors Capacity Share List

Table 2014-2019 Global Helical Gearmotors Key Vendors Production (Tons) List

Table 2014-2019 Global Helical Gearmotors Key Vendors Production Share List

Figure 2014-2019 Global Helical Gearmotors Capacity Production and Growth Rate

Table 2014-2019 Global Helical Gearmotors Key Vendors Production Value (M USD) List

Figure 2014-2019 Global Helical Gearmotors Production Value (M USD) and Growth Rate

Table 2014-2019 Global Helical Gearmotors Key Vendors Production Value Share List

Table 2014-2019 Global Helical Gearmotors Demand (Tons) List by Type

Table 2014-2019 Global Helical Gearmotors Demand Market Share List by Type

Table 2014-2019 Regional Helical Gearmotors Price (USD/Ton) List

Table 2019-2024 Global Helical Gearmotors Market Size (M USD) List by Region

Table 2019-2024 Global Helical Gearmotors Market Size Share List by Region

Table 2019-2024 Global Helical Gearmotors Market Volume (Tons) List by Region

Table 2019-2024 Global Helical Gearmotors Market Volume Share List by Region

Table 2019-2024 Global Helical Gearmotors Demand (Tons) List by Application

Table 2019-2024 Global Helical Gearmotors Demand Market Share List by Application

Table 2019-2024 Global Helical Gearmotors Capacity (Tons) List

Table 2019-2024 Global Helical Gearmotors Key Vendors Capacity Share List

Table 2019-2024 Global Helical Gearmotors Key Vendors Production (Tons) List

Table 2019-2024 Global Helical Gearmotors Key Vendors Production Share List

Figure 2019-2024 Global Helical Gearmotors Capacity Production and Growth Rate

Table 2019-2024 Global Helical Gearmotors Key Vendors Production Value (M USD)

List

Figure 2019-2024 Global Helical Gearmotors Production Value (M USD) and Growth Rate



Table 2019-2024 Global Helical Gearmotors Key Vendors Production Value Share List

Table 2019-2024 Global Helical Gearmotors Demand (Tons) List by Type

Table 2019-2024 Global Helical Gearmotors Demand Market Share List by Type

Table 2019-2024 Regional Helical Gearmotors Price (USD/Ton) List

Table Siemens Information List

Table SWOT Analysis of Siemens

Table 2014-2019 Siemens Helical Gearmotors Product Capacity Production (Tons)

Price Cost (USD/Ton) Production Value (M USD) List

Figure 2014-2019 Siemens Helical Gearmotors Capacity Production (Tons) and Growth Rate

Figure 2014-2019 Siemens Helical Gearmotors Market Share

Table Watt Drive Antriebstechnik GmbH Information List

Table SWOT Analysis of Watt Drive Antriebstechnik GmbH

Table 2014-2019 Watt Drive Antriebstechnik GmbH Helical Gearmotors Product

Capacity Production (Tons) Price Cost (USD/Ton) Production Value (M USD) List

Figure 2014-2019 Watt Drive Antriebstechnik GmbH Helical Gearmotors Capacity

Production (Tons) and Growth Rate

Figure 2014-2019 Watt Drive Antriebstechnik GmbH Helical Gearmotors Market Share

Table Bonfiglioli Information List

Table SWOT Analysis of Bonfiglioli

Table 2014-2019 Bonfiglioli Helical Gearmotors Product Capacity Production (Tons)

Price Cost (USD/Ton) Production Value (M USD) List

Figure 2014-2019 Bonfiglioli Helical Gearmotors Capacity Production (Tons) and Growth Rate

Figure 2014-2019 Bonfiglioli Helical Gearmotors Market Share

Table Bauer Gear Motor Information List

Table SWOT Analysis of Bauer Gear Motor

Table 2014-2019 Bauer Gear Motor Helical Gearmotors Product Capacity Production

(Tons) Price Cost (USD/Ton) Production Value (M USD) List

Figure 2014-2019 Bauer Gear Motor Helical Gearmotors Capacity Production (Tons)

and Growth Rate

Figure 2014-2019 Bauer Gear Motor Helical Gearmotors Market Share

Table NORD Drivesystems Information List

Table SWOT Analysis of NORD Drivesystems

Table 2014-2019 NORD Drivesystems Helical Gearmotors Product Capacity Production

(Tons) Price Cost (USD/Ton) Production Value (M USD) List

Figure 2014-2019 NORD Drivesystems Helical Gearmotors Capacity Production (Tons)

and Growth Rate

Figure 2014-2019 NORD Drivesystems Helical Gearmotors Market Share



Table STOBER Information List

Table SWOT Analysis of STOBER

Table 2014-2019 STOBER Helical Gearmotors Product Capacity Production (Tons)

Price Cost (USD/Ton) Production Value (M USD) List

Figure 2014-2019 STOBER Helical Gearmotors Capacity Production (Tons) and Growth Rate

Figure 2014-2019 STOBER Helical Gearmotors Market Share

Table ZAE AntriebsSysteme Information List

Table SWOT Analysis of ZAE AntriebsSysteme

Table 2014-2019 ZAE AntriebsSysteme Helical Gearmotors Product Capacity

Production (Tons) Price Cost (USD/Ton) Production Value (M USD) List

Figure 2014-2019 ZAE AntriebsSysteme Helical Gearmotors Capacity Production

(Tons) and Growth Rate

Figure 2014-2019 ZAE AntriebsSysteme Helical Gearmotors Market Share%%



I would like to order

Product name: Global Helical Gearmotors Market Report 2019 - Market Size, Share, Price, Trend and

Forecast

Product link: https://marketpublishers.com/r/G5F04E36D11GEN.html

Price: US\$ 4,000.00 (Single User License / Electronic Delivery)

If you want to order Corporate License or Hard Copy, please, contact our Customer

Service:

info@marketpublishers.com

Payment

First name:

To pay by Credit Card (Visa, MasterCard, American Express, PayPal), please, click button on product page https://marketpublishers.com/r/G5F04E36D11GEN.html

To pay by Wire Transfer, please, fill in your contact details in the form below:

Last name:	
Email:	
Company:	
Address:	
City:	
Zip code:	
Country:	
Tel:	
Fax:	
Your message:	
	**All fields are required
	Custumer signature

Please, note that by ordering from marketpublishers.com you are agreeing to our Terms & Conditions at https://marketpublishers.com/docs/terms.html

To place an order via fax simply print this form, fill in the information below and fax the completed form to +44 20 7900 3970



