

Global Four Point Probe Head Market Report 2019 - Market Size, Share, Price, Trend and Forecast

https://marketpublishers.com/r/GE7337F6EBDFPEN.html

Date: May 2019

Pages: 150

Price: US\$ 4,000.00 (Single User License)

ID: GE7337F6EBDFPEN

Abstracts

The global market size of Four Point Probe Head is \$XX million in 2018 with XX CAGR from 2014 to 2018, and it is expected to reach \$XX million by the end of 2024 with a CAGR of XX% from 2019 to 2024.

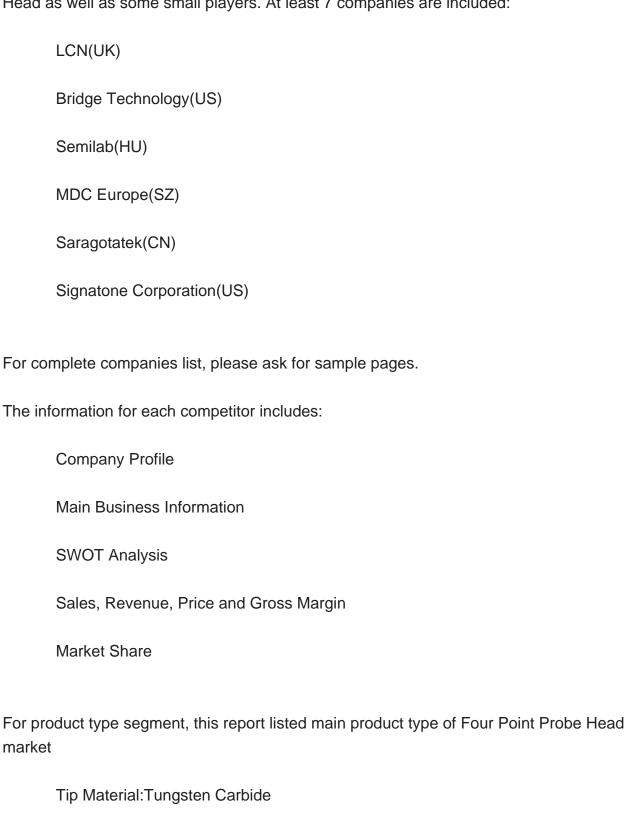
Global Four Point Probe Head Market Report 2019 - Market Size, Share, Price, Trend and Forecast is a professional and in-depth study on the current state of the global Four Point Probe Head industry. The key insights of the report:

- 1. The report provides key statistics on the market status of the Four Point Probe Head manufacturers and is a valuable source of guidance and direction for companies and individuals interested in the industry.
- 2. The report provides a basic overview of the industry including its definition, applications and manufacturing technology.
- 3. The report presents the company profile, product specifications, capacity, production value, and 2013-2018 market shares for key vendors.
- 4. The total market is further divided by company, by country, and by application/type for the competitive landscape analysis.
- 5. The report estimates 2019-2024 market development trends of Four Point Probe Head industry.
- 6. Analysis of upstream raw materials, downstream demand, and current market dynamics is also carried out
- 7. The report makes some important proposals for a new project of Four Point Probe Head Industry before evaluating its feasibility.

There are 4 key segments covered in this report: competitor segment, product type segment, end use/application segment and geography segment.



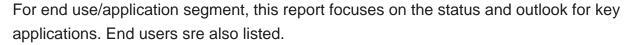
For competitor segment, the report includes global key players of Four Point Probe Head as well as some small players. At least 7 companies are included:




Tip Material:Osmium



Tip Material:Others





For geography segment, regional supply, application-wise and type-wise demand, major players, price is presented from 2013 to 2023. This report covers following regions:

North America

South America

Asia & Pacific

Europe

MEA (Middle East and Africa)

The key countries in each region are taken into consideration as well, such as United States, China, Japan, India, Korea, ASEAN, Germany, France, UK, Italy, Spain, CIS, and Brazil etc.

Reasons to Purchase this Report:

Analyzing the outlook of the market with the recent trends and SWOT analysis



Market dynamics scenario, along with growth opportunities of the market in the years to come

Market segmentation analysis including qualitative and quantitative research incorporating the impact of economic and non-economic aspects

Regional and country level analysis integrating the demand and supply forces that are influencing the growth of the market.

Market value (USD Million) and volume (Units Million) data for each segment and sub-segment

Competitive landscape involving the market share of major players, along with the new projects and strategies adopted by players in the past five years

Comprehensive company profiles covering the product offerings, key financial information, recent developments, SWOT analysis, and strategies employed by the major market players

1-year analyst support, along with the data support in excel format.

We also can offer customized report to fulfill special requirements of our clients. Regional and Countries report can be provided as well.



Contents

CHAPTER 1 EXECUTIVE SUMMARY

CHAPTER 2 ABBREVIATION AND ACRONYMS

CHAPTER 3 PREFACE

- 3.1 Research Scope
- 3.2 Research Methodology
 - 3.2.1 Primary Sources
 - 3.2.2 Secondary Sources
 - 3.2.3 Assumptions

CHAPTER 4 MARKET LANDSCAPE

- 4.1 Market Overview
- 4.2 Classification/Types
- 4.3 Application/End Users

CHAPTER 5 MARKET TREND ANALYSIS

- 5.1 Introduction
- 5.2 Drivers
- 5.3 Restraints
- 5.4 Opportunities
- 5.5 Threats

CHAPTER 6 INDUSTRY CHAIN ANALYSIS

- 6.1 Upstream/Suppliers Analysis
- 6.2 Four Point Probe Head Analysis
 - 6.2.1 Technology Analysis
 - 6.2.2 Cost Analysis
 - 6.2.3 Market Channel Analysis
- 6.3 Downstream Buyers/End Users

CHAPTER 7 LATEST MARKET DYNAMICS



- 7.1 Latest News
- 7.2 Merger and Acquisition
- 7.3 Planned/Future Project
- 7.4 Policy Dynamics

CHAPTER 8 TRADING ANALYSIS

- 8.1 Export of Four Point Probe Head by Region
- 8.2 Import of Four Point Probe Head by Region
- 8.3 Balance of Trade

CHAPTER 9 HISTORICAL AND CURRENT FOUR POINT PROBE HEAD IN NORTH AMERICA (2013-2018)

- 9.1 Four Point Probe Head Supply
- 9.2 Four Point Probe Head Demand by End Use
- 9.3 Competition by Players/Suppliers
- 9.4 Type Segmentation and Price
- 9.5 Key Countries Analysis
 - 9.5.1 US
 - 9.5.2 Canada
 - 9.5.3 Mexico

CHAPTER 10 HISTORICAL AND CURRENT FOUR POINT PROBE HEAD IN SOUTH AMERICA (2013-2018)

- 10.1 Four Point Probe Head Supply
- 10.2 Four Point Probe Head Demand by End Use
- 10.3 Competition by Players/Suppliers
- 10.4 Type Segmentation and Price
- 10.5 Key Countries Analysis
 - 10.5.1 Brazil
 - 10.5.2 Argentina
 - 10.5.3 Chile
 - 10.5.4 Peru

CHAPTER 11 HISTORICAL AND CURRENT FOUR POINT PROBE HEAD IN ASIA & PACIFIC (2013-2018)



- 11.1 Four Point Probe Head Supply
- 11.2 Four Point Probe Head Demand by End Use
- 11.3 Competition by Players/Suppliers
- 11.4 Type Segmentation and Price
- 11.5 Key Countries Analysis
 - 11.5.1 China
 - 11.5.2 India
 - 11.5.3 Japan
 - 11.5.4 South Korea
 - 11.5.5 ASEAN
 - 11.5.6 Australia

CHAPTER 12 HISTORICAL AND CURRENT FOUR POINT PROBE HEAD IN EUROPE (2013-2018)

- 12.1 Four Point Probe Head Supply
- 12.2 Four Point Probe Head Demand by End Use
- 12.3 Competition by Players/Suppliers
- 12.4 Type Segmentation and Price
- 12.5 Key Countries Analysis
 - 12.5.1 Germany
 - 12.5.2 France
 - 12.5.3 UK
 - 12.5.4 Italy
 - 12.5.5 Spain
 - 12.5.6 Belgium
 - 12.5.7 Netherlands
 - 12.5.8 Austria
 - 12.5.9 Poland
 - 12.5.10 Russia

CHAPTER 13 HISTORICAL AND CURRENT FOUR POINT PROBE HEAD IN MEA (2013-2018)

- 13.1 Four Point Probe Head Supply
- 13.2 Four Point Probe Head Demand by End Use
- 13.3 Competition by Players/Suppliers
- 13.4 Type Segmentation and Price
- 13.5 Key Countries Analysis



- 13.5.1 Egypt
- 13.5.2 Iran
- 13.5.3 Israel
- 13.5.4 South Africa
- 13.5.5 GCC
- 13.5.6 Turkey

CHAPTER 14 SUMMARY FOR GLOBAL FOUR POINT PROBE HEAD (2013-2018)

- 14.1 Four Point Probe Head Supply
- 14.2 Four Point Probe Head Demand by End Use
- 14.3 Competition by Players/Suppliers
- 14.4 Type Segmentation and Price

CHAPTER 15 GLOBAL FOUR POINT PROBE HEAD FORECAST (2019-2023)

- 15.1 Four Point Probe Head Supply Forecast
- 15.2 Four Point Probe Head Demand Forecast
- 15.3 Competition by Players/Suppliers
- 15.4 Type Segmentation and Price Forecast

CHAPTER 16 ANALYSIS OF GLOBAL KEY VENDORS

- 16.1 LCN(UK)
 - 16.1.1 Company Profile
 - 16.1.2 Main Business and Four Point Probe Head Information
 - 16.1.3 SWOT Analysis of LCN(UK)
- 16.1.4 LCN(UK) Four Point Probe Head Sales, Revenue, Price and Gross Margin (2014-2019)
- 16.2 Bridge Technology(US)
 - 16.2.1 Company Profile
 - 16.2.2 Main Business and Four Point Probe Head Information
 - 16.2.3 SWOT Analysis of Bridge Technology(US)
- 16.2.4 Bridge Technology(US) Four Point Probe Head Sales, Revenue, Price and Gross Margin (2014-2019)
- 16.3 Semilab(HU)
 - 16.3.1 Company Profile
 - 16.3.2 Main Business and Four Point Probe Head Information
- 16.3.3 SWOT Analysis of Semilab(HU)



- 16.3.4 Semilab(HU) Four Point Probe Head Sales, Revenue, Price and Gross Margin (2014-2019)
- 16.4 MDC Europe(SZ)
 - 16.4.1 Company Profile
 - 16.4.2 Main Business and Four Point Probe Head Information
 - 16.4.3 SWOT Analysis of MDC Europe(SZ)
- 16.4.4 MDC Europe(SZ) Four Point Probe Head Sales, Revenue, Price and Gross Margin (2014-2019)
- 16.5 Saragotatek(CN)
- 16.5.1 Company Profile
- 16.5.2 Main Business and Four Point Probe Head Information
- 16.5.3 SWOT Analysis of Saragotatek(CN)
- 16.5.4 Saragotatek(CN) Four Point Probe Head Sales, Revenue, Price and Gross Margin (2014-2019)
- 16.6 Signatone Corporation(US)
 - 16.6.1 Company Profile
 - 16.6.2 Main Business and Four Point Probe Head Information
 - 16.6.3 SWOT Analysis of Signatone Corporation(US)
- 16.6.4 Signatone Corporation(US) Four Point Probe Head Sales, Revenue, Price and Gross Margin (2014-2019)
- 16.7 Jandel Engineering Ltd(UK)
 - 16.7.1 Company Profile
 - 16.7.2 Main Business and Four Point Probe Head Information
 - 16.7.3 SWOT Analysis of Jandel Engineering Ltd(UK)
- 16.7.4 Jandel Engineering Ltd(UK) Four Point Probe Head Sales, Revenue, Price and Gross Margin (2014-2019)



Tables & Figures

TABLES AND FIGURES

Table Abbreviation and Acronyms List

Table Research Scope of Four Point Probe Head Report

Table Primary Sources of Four Point Probe Head Report

Table Secondary Sources of Four Point Probe Head Report

Table Major Assumptions of Four Point Probe Head Report

Figure Four Point Probe Head Picture

Table Four Point Probe Head Classification

Table Four Point Probe Head Applications List

Table Drivers of Four Point Probe Head Market

Table Restraints of Four Point Probe Head Market

Table Opportunities of Four Point Probe Head Market

Table Threats of Four Point Probe Head Market

Table Raw Materials Suppliers List

Table Different Production Methods of Four Point Probe Head

Table Cost Structure Analysis of Four Point Probe Head

Table Key End Users List

Table Latest News of Four Point Probe Head Market

Table Merger and Acquisition List

Table Planned/Future Project of Four Point Probe Head Market

Table Policy of Four Point Probe Head Market

Table 2014-2024 Regional Export of Four Point Probe Head

Table 2014-2024 Regional Import of Four Point Probe Head

Table 2014-2024 Regional Trade Balance

Figure 2014-2024 Regional Trade Balance

Table 2014-2024 North America Four Point Probe Head Market Size (M USD) and Market Volume (Tons) List

Figure 2014-2024 North America Four Point Probe Head Market Size (M USD) and CAGR

Figure 2014-2024 North America Four Point Probe Head Market Volume (Tons) and CAGR

Table 2014-2024 North America Four Point Probe Head Demand (Tons) List by Application

Table 2014-2019 North America Four Point Probe Head Key Players Sales (Tons) List Table 2014-2019 North America Four Point Probe Head Key Players Market Share List Table 2014-2024 North America Four Point Probe Head Demand (Tons) List by Type



Table 2014-2019 North America Four Point Probe Head Price (USD/Ton) List by Type Table 2014-2024 US Four Point Probe Head Market Size (M USD) and Market Volume (Tons) List

Table 2014-2024 US Four Point Probe Head Import & Export (Tons) List Table 2014-2024 Canada Four Point Probe Head Market Size (M USD) and Market Volume (Tons) List

Table 2014-2024 Canada Four Point Probe Head Import & Export (Tons) List Table 2014-2024 Mexico Four Point Probe Head Market Size (M USD) and Market Volume (Tons) List

Table 2014-2024 Mexico Four Point Probe Head Import & Export (Tons) List Table 2014-2024 South America Four Point Probe Head Market Size (M USD) and Market Volume (Tons) List

Figure 2014-2024 South America Four Point Probe Head Market Size (M USD) and CAGR

Figure 2014-2024 South America Four Point Probe Head Market Volume (Tons) and CAGR

Table 2014-2024 South America Four Point Probe Head Demand (Tons) List by Application

Table 2014-2019 South America Four Point Probe Head Key Players Sales (Tons) List Table 2014-2019 South America Four Point Probe Head Key Players Market Share List Table 2014-2024 South America Four Point Probe Head Demand (Tons) List by Type Table 2014-2019 South America Four Point Probe Head Price (USD/Ton) List by Type Table 2014-2024 Brazil Four Point Probe Head Market Size (M USD) and Market Volume (Tons) List

Table 2014-2024 Brazil Four Point Probe Head Import & Export (Tons) List Table 2014-2024 Argentina Four Point Probe Head Market Size (M USD) and Market Volume (Tons) List

Table 2014-2024 Argentina Four Point Probe Head Import & Export (Tons) List Table 2014-2024 Chile Four Point Probe Head Market Size (M USD) and Market Volume (Tons) List

Table 2014-2024 Chile Four Point Probe Head Import & Export (Tons) List Table 2014-2024 Peru Four Point Probe Head Market Size (M USD) and Market Volume (Tons) List

Table 2014-2024 Peru Four Point Probe Head Import & Export (Tons) List Table 2014-2024 Asia & Pacific Four Point Probe Head Market Size (M USD) and Market Volume (Tons) List

Figure 2014-2024 Asia & Pacific Four Point Probe Head Market Size (M USD) and CAGR

Figure 2014-2024 Asia & Pacific Four Point Probe Head Market Volume (Tons) and



CAGR

Table 2014-2024 Asia & Pacific Four Point Probe Head Demand (Tons) List by Application

Table 2014-2019 Asia & Pacific Four Point Probe Head Key Players Sales (Tons) List Table 2014-2019 Asia & Pacific Four Point Probe Head Key Players Market Share List Table 2014-2024 Asia & Pacific Four Point Probe Head Demand (Tons) List by Type Table 2014-2019 Asia & Pacific Four Point Probe Head Price (USD/Ton) List by Type Table 2014-2024 China Four Point Probe Head Market Size (M USD) and Market Volume (Tons) List

Table 2014-2024 China Four Point Probe Head Import & Export (Tons) List Table 2014-2024 India Four Point Probe Head Market Size (M USD) and Market Volume (Tons) List

Table 2014-2024 India Four Point Probe Head Import & Export (Tons) List Table 2014-2024 Japan Four Point Probe Head Market Size (M USD) and Market Volume (Tons) List

Table 2014-2024 Japan Four Point Probe Head Import & Export (Tons) List Table 2014-2024 South Korea Four Point Probe Head Market Size (M USD) and Market Volume (Tons) List

Table 2014-2024 South Korea Four Point Probe Head Import & Export (Tons) List

Table 2014-2024 ASEAN Four Point Probe Head Market Size (M USD) List

Table 2014-2024 ASEAN Four Point Probe Head Market Volume (Tons) List

Table 2014-2024 ASEAN Four Point Probe Head Import (Tons) List

Table 2014-2024 ASEAN Four Point Probe Head Export (Tons) List

Table 2014-2024 Australia Four Point Probe Head Market Size (M USD) and Market Volume (Tons) List

Table 2014-2024 Australia Four Point Probe Head Import & Export (Tons) List Table 2014-2024 Europe Four Point Probe Head Market Size (M USD) and Market Volume (Tons) List

Figure 2014-2024 Europe Four Point Probe Head Market Size (M USD) and CAGR Figure 2014-2024 Europe Four Point Probe Head Market Volume (Tons) and CAGR Table 2014-2024 Europe Four Point Probe Head Demand (Tons) List by Application Table 2014-2019 Europe Four Point Probe Head Key Players Sales (Tons) List Table 2014-2019 Europe Four Point Probe Head Key Players Market Share List Table 2014-2024 Europe Four Point Probe Head Demand (Tons) List by Type Table 2014-2019 Europe Four Point Probe Head Price (USD/Ton) List by Type Table 2014-2024 Germany Four Point Probe Head Market Size (M USD) and Market Volume (Tons) List

Table 2014-2024 Germany Four Point Probe Head Import & Export (Tons) List Table 2014-2024 France Four Point Probe Head Market Size (M USD) and Market



Volume (Tons) List

Table 2014-2024 France Four Point Probe Head Import & Export (Tons) List Table 2014-2024 UK Four Point Probe Head Market Size (M USD) and Market Volume (Tons) List

Table 2014-2024 UK Four Point Probe Head Import & Export (Tons) List Table 2014-2024 Italy Four Point Probe Head Market Size (M USD) and Market Volume (Tons) List

Table 2014-2024 Italy Four Point Probe Head Import & Export (Tons) List Table 2014-2024 Spain Four Point Probe Head Market Size (M USD) and Market Volume (Tons) List

Table 2014-2024 Spain Four Point Probe Head Import & Export (Tons) List Table 2014-2024 Belgium Four Point Probe Head Market Size (M USD) and Market Volume (Tons) List

Table 2014-2024 Belgium Four Point Probe Head Import & Export (Tons) List Table 2014-2024 Netherlands Four Point Probe Head Market Size (M USD) and Market Volume (Tons) List

Table 2014-2024 Netherlands Four Point Probe Head Import & Export (Tons) List Table 2014-2024 Austria Four Point Probe Head Market Size (M USD) and Market Volume (Tons) List

Table 2014-2024 Austria Four Point Probe Head Import & Export (Tons) List Table 2014-2024 Poland Four Point Probe Head Market Size (M USD) and Market Volume (Tons) List

Table 2014-2024 Poland Four Point Probe Head Import & Export (Tons) List Table 2014-2024 Russia Four Point Probe Head Market Size (M USD) and Market Volume (Tons) List

Table 2014-2024 Russia Four Point Probe Head Import & Export (Tons) List Table 2014-2024 MEA Four Point Probe Head Market Size (M USD) and Market Volume (Tons) List

Figure 2014-2024 MEA Four Point Probe Head Market Size (M USD) and CAGR Figure 2014-2024 MEA Four Point Probe Head Market Volume (Tons) and CAGR Table 2014-2024 MEA Four Point Probe Head Demand (Tons) List by Application Table 2014-2019 MEA Four Point Probe Head Key Players Sales (Tons) List Table 2014-2019 MEA Four Point Probe Head Key Players Market Share List Table 2014-2024 MEA Four Point Probe Head Demand (Tons) List by Type Table 2014-2019 MEA Four Point Probe Head Price (USD/Ton) List by Type Table 2014-2024 Egypt Four Point Probe Head Market Size (M USD) and Market Volume (Tons) List

Table 2014-2024 Egypt Four Point Probe Head Import & Export (Tons) List Table 2014-2024 Iran Four Point Probe Head Market Size (M USD) and Market Volume



(Tons) List

Table 2014-2024 Iran Four Point Probe Head Import & Export (Tons) List Table 2014-2024 Israel Four Point Probe Head Market Size (M USD) and Market Volume (Tons) List

Table 2014-2024 Israel Four Point Probe Head Import & Export (Tons) List Table 2014-2024 South Africa Four Point Probe Head Market Size (M USD) and Market Volume (Tons) List

Table 2014-2024 South Africa Four Point Probe Head Import & Export (Tons) List Table 2014-2024 GCC Four Point Probe Head Market Size (M USD) and Market Volume (Tons) List

Table 2014-2024 GCC Four Point Probe Head Import & Export (Tons) List Table 2014-2024 Turkey Four Point Probe Head Market Size (M USD) and Market Volume (Tons) List

Table 2014-2019 Global Four Point Probe Head Import & Export (Tons) List Table 2014-2019 Global Four Point Probe Head Market Size (M USD) List by Region Table 2014-2019 Global Four Point Probe Head Market Size Share List by Region Table 2014-2019 Global Four Point Probe Head Market Volume (Tons) List by Region Table 2014-2019 Global Four Point Probe Head Market Volume Share List by Region Table 2014-2019 Global Four Point Probe Head Demand (Tons) List by Application Table 2014-2019 Global Four Point Probe Head Demand Market Share List by Application

Table 2014-2019 Global Four Point Probe Head Capacity (Tons) List
Table 2014-2019 Global Four Point Probe Head Key Vendors Capacity Share List
Table 2014-2019 Global Four Point Probe Head Key Vendors Production (Tons) List
Table 2014-2019 Global Four Point Probe Head Key Vendors Production Share List
Figure 2014-2019 Global Four Point Probe Head Capacity Production and Growth Rate
Table 2014-2019 Global Four Point Probe Head Key Vendors Production Value (M
USD) List

Figure 2014-2019 Global Four Point Probe Head Production Value (M USD) and Growth Rate

Table 2014-2019 Global Four Point Probe Head Key Vendors Production Value Share List

Table 2014-2019 Global Four Point Probe Head Demand (Tons) List by Type
Table 2014-2019 Global Four Point Probe Head Demand Market Share List by Type
Table 2014-2019 Regional Four Point Probe Head Price (USD/Ton) List
Table 2019-2024 Global Four Point Probe Head Market Size (M USD) List by Region
Table 2019-2024 Global Four Point Probe Head Market Size Share List by Region
Table 2019-2024 Global Four Point Probe Head Market Volume (Tons) List by Region
Table 2019-2024 Global Four Point Probe Head Market Volume Share List by Region



Table 2019-2024 Global Four Point Probe Head Demand (Tons) List by Application Table 2019-2024 Global Four Point Probe Head Demand Market Share List by Application

Table 2019-2024 Global Four Point Probe Head Capacity (Tons) List

Table 2019-2024 Global Four Point Probe Head Key Vendors Capacity Share List

Table 2019-2024 Global Four Point Probe Head Key Vendors Production (Tons) List

Table 2019-2024 Global Four Point Probe Head Key Vendors Production Share List

Figure 2019-2024 Global Four Point Probe Head Capacity Production and Growth Rate

Table 2019-2024 Global Four Point Probe Head Key Vendors Production Value (M USD) List

Figure 2019-2024 Global Four Point Probe Head Production Value (M USD) and Growth Rate

Table 2019-2024 Global Four Point Probe Head Key Vendors Production Value Share List

Table 2019-2024 Global Four Point Probe Head Demand (Tons) List by Type

Table 2019-2024 Global Four Point Probe Head Demand Market Share List by Type

Table 2019-2024 Regional Four Point Probe Head Price (USD/Ton) List

Table LCN(UK) Information List

Table SWOT Analysis of LCN(UK)

Table 2014-2019 LCN(UK) Four Point Probe Head Product Capacity Production (Tons)

Price Cost (USD/Ton) Production Value (M USD) List

Figure 2014-2019 LCN(UK) Four Point Probe Head Capacity Production (Tons) and Growth Rate

Figure 2014-2019 LCN(UK) Four Point Probe Head Market Share

Table Bridge Technology(US) Information List

Table SWOT Analysis of Bridge Technology(US)

Table 2014-2019 Bridge Technology(US) Four Point Probe Head Product Capacity

Production (Tons) Price Cost (USD/Ton) Production Value (M USD) List

Figure 2014-2019 Bridge Technology(US) Four Point Probe Head Capacity Production (Tons) and Growth Rate

Figure 2014-2019 Bridge Technology(US) Four Point Probe Head Market Share

Table Semilab(HU) Information List

Table SWOT Analysis of Semilab(HU)

Table 2014-2019 Semilab(HU) Four Point Probe Head Product Capacity Production

(Tons) Price Cost (USD/Ton) Production Value (M USD) List

Figure 2014-2019 Semilab(HU) Four Point Probe Head Capacity Production (Tons) and Growth Rate

Figure 2014-2019 Semilab(HU) Four Point Probe Head Market Share

Table MDC Europe(SZ) Information List



Table SWOT Analysis of MDC Europe(SZ)

Table 2014-2019 MDC Europe(SZ) Four Point Probe Head Product Capacity

Production (Tons) Price Cost (USD/Ton) Production Value (M USD) List

Figure 2014-2019 MDC Europe(SZ) Four Point Probe Head Capacity Production (Tons) and Growth Rate

Figure 2014-2019 MDC Europe(SZ) Four Point Probe Head Market Share

Table Saragotatek(CN) Information List

Table SWOT Analysis of Saragotatek(CN)

Table 2014-2019 Saragotatek(CN) Four Point Probe Head Product Capacity Production (Tons) Price Cost (USD/Ton) Production Value (M USD) List

Figure 2014-2019 Saragotatek(CN) Four Point Probe Head Capacity Production (Tons) and Growth Rate

Figure 2014-2019 Saragotatek(CN) Four Point Probe Head Market Share

Table Signatone Corporation(US) Information List

Table SWOT Analysis of Signatone Corporation(US)

Table 2014-2019 Signatone Corporation(US) Four Point Probe Head Product Capacity

Production (Tons) Price Cost (USD/Ton) Production Value (M USD) List

Figure 2014-2019 Signatone Corporation(US) Four Point Probe Head Capacity

Production (Tons) and Growth Rate

Figure 2014-2019 Signatone Corporation(US) Four Point Probe Head Market Share

Table Jandel Engineering Ltd(UK) Information List

Table SWOT Analysis of Jandel Engineering Ltd(UK)

Table 2014-2019 Jandel Engineering Ltd(UK) Four Point Probe Head Product Capacity

Production (Tons) Price Cost (USD/Ton) Production Value (M USD) List

Figure 2014-2019 Jandel Engineering Ltd(UK) Four Point Probe Head Capacity

Production (Tons) and Growth Rate

Figure 2014-2019 Jandel Engineering Ltd(UK) Four Point Probe Head Market Share



I would like to order

Product name: Global Four Point Probe Head Market Report 2019 - Market Size, Share, Price, Trend

and Forecast

Product link: https://marketpublishers.com/r/GE7337F6EBDFPEN.html

Price: US\$ 4,000.00 (Single User License / Electronic Delivery)

If you want to order Corporate License or Hard Copy, please, contact our Customer

Service:

info@marketpublishers.com

Payment

First name

To pay by Credit Card (Visa, MasterCard, American Express, PayPal), please, click button on product page https://marketpublishers.com/r/GE7337F6EBDFPEN.html

To pay by Wire Transfer, please, fill in your contact details in the form below:

Last name:	
Email:	
Company:	
Address:	
City:	
Zip code:	
Country:	
Tel:	
Fax:	
Your message:	
	**All fields are required
	Custumer signature
	Custamer signature

Please, note that by ordering from marketpublishers.com you are agreeing to our Terms & Conditions at https://marketpublishers.com/docs/terms.html

To place an order via fax simply print this form, fill in the information below and fax the completed form to +44 20 7900 3970

