

Unattended Ground Sensors (UGS) Market, Global Outlook and Forecast 2022-2028

https://marketpublishers.com/r/UEE0D183C0E9EN.html

Date: March 2022

Pages: 71

Price: US\$ 3,250.00 (Single User License)

ID: UEE0D183C0E9EN

Abstracts

The changing nature of warfare and rise in the terrorism, geopolitical issues, and insurgencies across countries in the world are key factors driving the growth of the unattended ground sensors market.

This report contains market size and forecasts of Unattended Ground Sensors (UGS) in global, including the following market information:

Global Unattended Ground Sensors (UGS) Market Revenue, 2017-2022, 2023-2028, (\$ millions)

Global Unattended Ground Sensors (UGS) Market Sales, 2017-2022, 2023-2028, (K Units)

Global top five Unattended Ground Sensors (UGS) companies in 2021 (%)

The global Unattended Ground Sensors (UGS) market was valued at 1694.1 million in 2021 and is projected to reach US\$ 2380.1 million by 2028, at a CAGR of 5.0% during the forecast period.

The U.S. Market is Estimated at \$ Million in 2021, While China is Forecast to Reach \$ Million by 2028.

Seismic Segment to Reach \$ Million by 2028, with a % CAGR in next six years.

The global key manufacturers of Unattended Ground Sensors (UGS) include Textron, Northrop Grumman, Thales, Lockheed Martin, Raytheon, Elbit Systems, ARA, Harris



and L3 Technologies, etc. In 2021, the global top five players have a share approximately % in terms of revenue.

MARKET MONITOR GLOBAL, INC (MMG) has surveyed the Unattended Ground Sensors (UGS) manufacturers, suppliers, distributors and industry experts on this industry, involving the sales, revenue, demand, price change, product type, recent development and plan, industry trends, drivers, challenges, obstacles, and potential risks.

Total Market by Segment:

Global Unattended Ground Sensors (UGS) Market, by Type, 2017-2022, 2023-2028 (\$ Millions) & (K Units)

Global Unattended Ground Sensors (UGS) Market Segment Percentages, by Type, 2021 (%)

Seismic

Acoustic

Magnetic

Infrared

Global Unattended Ground Sensors (UGS) Market, by Application, 2017-2022, 2023-2028 (\$ Millions) & (K Units)

Global Unattended Ground Sensors (UGS) Market Segment Percentages, by Application, 2021 (%)

Military

Public Security


Utilities

Industrial & Commercial Facilities

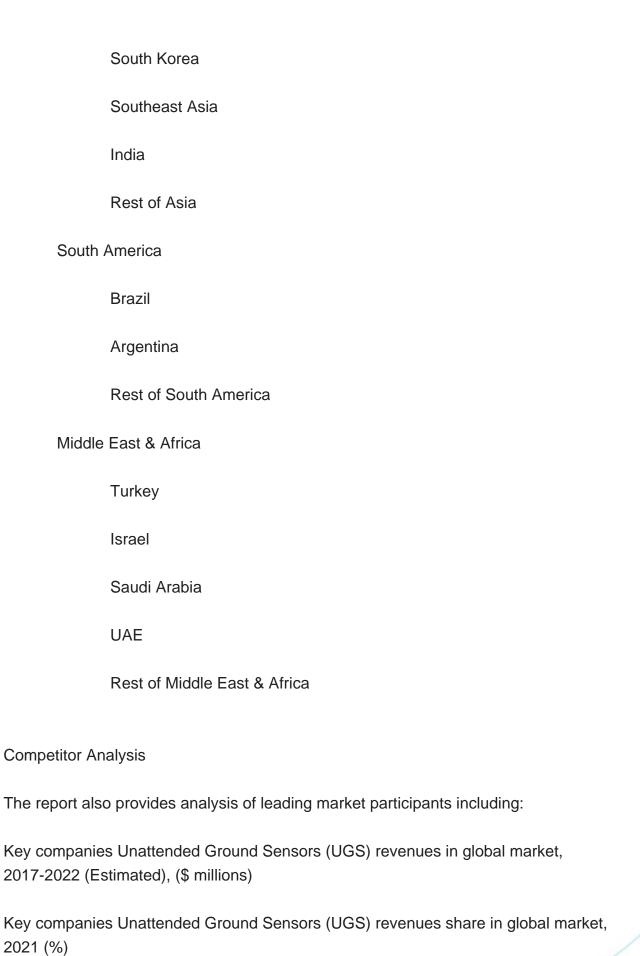


Global Unattended Ground Sensors (UGS) Market, By Region and Country, 2017-2022, 2023-2028 (\$ Millions) & (K Units)

Global Unattended Ground Sensors (UGS) Market Segment Percentages, By Region and Country, 2021 (%)





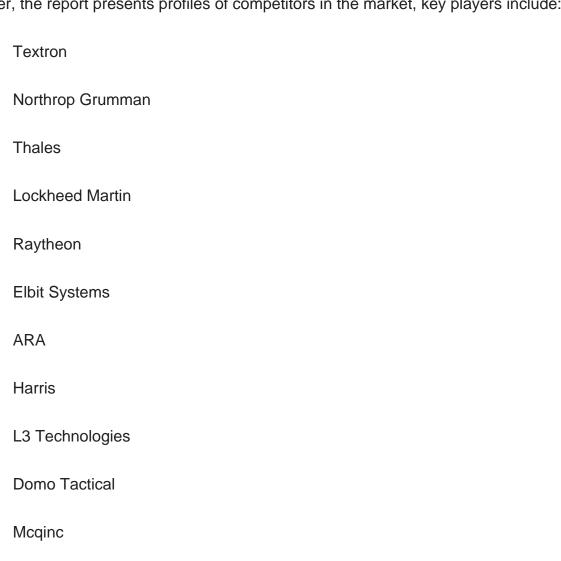




Key companies Unattended Ground Sensors (UGS) sales in global market, 2017-2022 (Estimated), (K Units)

Key companies Unattended Ground Sensors (UGS) sales share in global market, 2021 (%)

Further, the report presents profiles of competitors in the market, key players include:





Contents

1 INTRODUCTION TO RESEARCH & ANALYSIS REPORTS

- 1.1 Unattended Ground Sensors (UGS) Market Definition
- 1.2 Market Segments
 - 1.2.1 Market by Type
 - 1.2.2 Market by Application
- 1.3 Global Unattended Ground Sensors (UGS) Market Overview
- 1.4 Features & Benefits of This Report
- 1.5 Methodology & Sources of Information
 - 1.5.1 Research Methodology
 - 1.5.2 Research Process
 - 1.5.3 Base Year
 - 1.5.4 Report Assumptions & Caveats

2 GLOBAL UNATTENDED GROUND SENSORS (UGS) OVERALL MARKET SIZE

- 2.1 Global Unattended Ground Sensors (UGS) Market Size: 2021 VS 2028
- 2.2 Global Unattended Ground Sensors (UGS) Revenue, Prospects & Forecasts: 2017-2028
- 2.3 Global Unattended Ground Sensors (UGS) Sales: 2017-2028

3 COMPANY LANDSCAPE

- 3.1 Top Unattended Ground Sensors (UGS) Players in Global Market
- 3.2 Top Global Unattended Ground Sensors (UGS) Companies Ranked by Revenue
- 3.3 Global Unattended Ground Sensors (UGS) Revenue by Companies
- 3.4 Global Unattended Ground Sensors (UGS) Sales by Companies
- 3.5 Global Unattended Ground Sensors (UGS) Price by Manufacturer (2017-2022)
- 3.6 Top 3 and Top 5 Unattended Ground Sensors (UGS) Companies in Global Market, by Revenue in 2021
- 3.7 Global Manufacturers Unattended Ground Sensors (UGS) Product Type
- 3.8 Tier 1, Tier 2 and Tier 3 Unattended Ground Sensors (UGS) Players in Global Market
 - 3.8.1 List of Global Tier 1 Unattended Ground Sensors (UGS) Companies
 - 3.8.2 List of Global Tier 2 and Tier 3 Unattended Ground Sensors (UGS) Companies

4 SIGHTS BY PRODUCT



4.1 Overview

- 4.1.1 By Type Global Unattended Ground Sensors (UGS) Market Size Markets, 2021 & 2028
 - 4.1.2 Seismic
 - 4.1.3 Acoustic
 - 4.1.4 Magnetic
 - 4.1.5 Infrared
- 4.2 By Type Global Unattended Ground Sensors (UGS) Revenue & Forecasts
- 4.2.1 By Type Global Unattended Ground Sensors (UGS) Revenue, 2017-2022
- 4.2.2 By Type Global Unattended Ground Sensors (UGS) Revenue, 2023-2028
- 4.2.3 By Type Global Unattended Ground Sensors (UGS) Revenue Market Share, 2017-2028
- 4.3 By Type Global Unattended Ground Sensors (UGS) Sales & Forecasts
 - 4.3.1 By Type Global Unattended Ground Sensors (UGS) Sales, 2017-2022
- 4.3.2 By Type Global Unattended Ground Sensors (UGS) Sales, 2023-2028
- 4.3.3 By Type Global Unattended Ground Sensors (UGS) Sales Market Share, 2017-2028
- 4.4 By Type Global Unattended Ground Sensors (UGS) Price (Manufacturers Selling Prices), 2017-2028

5 SIGHTS BY APPLICATION

5.1 Overview

- 5.1.1 By Application Global Unattended Ground Sensors (UGS) Market Size, 2021 & 2028
 - 5.1.2 Military
 - 5.1.3 Public Security
 - 5.1.4 Utilities
 - 5.1.5 Industrial & Commercial Facilities
- 5.2 By Application Global Unattended Ground Sensors (UGS) Revenue & Forecasts
 - 5.2.1 By Application Global Unattended Ground Sensors (UGS) Revenue, 2017-2022
 - 5.2.2 By Application Global Unattended Ground Sensors (UGS) Revenue, 2023-2028
- 5.2.3 By Application Global Unattended Ground Sensors (UGS) Revenue Market Share, 2017-2028
- 5.3 By Application Global Unattended Ground Sensors (UGS) Sales & Forecasts
 - 5.3.1 By Application Global Unattended Ground Sensors (UGS) Sales, 2017-2022
 - 5.3.2 By Application Global Unattended Ground Sensors (UGS) Sales, 2023-2028
 - 5.3.3 By Application Global Unattended Ground Sensors (UGS) Sales Market Share,



2017-2028

5.4 By Application - Global Unattended Ground Sensors (UGS) Price (Manufacturers Selling Prices), 2017-2028

6 SIGHTS BY REGION

- 6.1 By Region Global Unattended Ground Sensors (UGS) Market Size, 2021 & 2028
- 6.2 By Region Global Unattended Ground Sensors (UGS) Revenue & Forecasts
 - 6.2.1 By Region Global Unattended Ground Sensors (UGS) Revenue, 2017-2022
 - 6.2.2 By Region Global Unattended Ground Sensors (UGS) Revenue, 2023-2028
- 6.2.3 By Region Global Unattended Ground Sensors (UGS) Revenue Market Share, 2017-2028
- 6.3 By Region Global Unattended Ground Sensors (UGS) Sales & Forecasts
 - 6.3.1 By Region Global Unattended Ground Sensors (UGS) Sales, 2017-2022
 - 6.3.2 By Region Global Unattended Ground Sensors (UGS) Sales, 2023-2028
- 6.3.3 By Region Global Unattended Ground Sensors (UGS) Sales Market Share, 2017-2028
- 6.4 North America
- 6.4.1 By Country North America Unattended Ground Sensors (UGS) Revenue, 2017-2028
- 6.4.2 By Country North America Unattended Ground Sensors (UGS) Sales. 2017-2028
 - 6.4.3 US Unattended Ground Sensors (UGS) Market Size, 2017-2028
 - 6.4.4 Canada Unattended Ground Sensors (UGS) Market Size, 2017-2028
- 6.4.5 Mexico Unattended Ground Sensors (UGS) Market Size, 2017-2028 6.5 Europe
- 6.5.1 By Country Europe Unattended Ground Sensors (UGS) Revenue, 2017-2028
- 6.5.2 By Country Europe Unattended Ground Sensors (UGS) Sales, 2017-2028
- 6.5.3 Germany Unattended Ground Sensors (UGS) Market Size, 2017-2028
- 6.5.4 France Unattended Ground Sensors (UGS) Market Size, 2017-2028
- 6.5.5 U.K. Unattended Ground Sensors (UGS) Market Size, 2017-2028
- 6.5.6 Italy Unattended Ground Sensors (UGS) Market Size, 2017-2028
- 6.5.7 Russia Unattended Ground Sensors (UGS) Market Size, 2017-2028
- 6.5.8 Nordic Countries Unattended Ground Sensors (UGS) Market Size, 2017-2028
- 6.5.9 Benelux Unattended Ground Sensors (UGS) Market Size, 2017-2028 6.6 Asia
- 6.6.1 By Region Asia Unattended Ground Sensors (UGS) Revenue, 2017-2028
- 6.6.2 By Region Asia Unattended Ground Sensors (UGS) Sales, 2017-2028
- 6.6.3 China Unattended Ground Sensors (UGS) Market Size, 2017-2028



- 6.6.4 Japan Unattended Ground Sensors (UGS) Market Size, 2017-2028
- 6.6.5 South Korea Unattended Ground Sensors (UGS) Market Size, 2017-2028
- 6.6.6 Southeast Asia Unattended Ground Sensors (UGS) Market Size, 2017-2028
- 6.6.7 India Unattended Ground Sensors (UGS) Market Size, 2017-2028
- 6.7 South America
- 6.7.1 By Country South America Unattended Ground Sensors (UGS) Revenue, 2017-2028
- 6.7.2 By Country South America Unattended Ground Sensors (UGS) Sales, 2017-2028
 - 6.7.3 Brazil Unattended Ground Sensors (UGS) Market Size, 2017-2028
- 6.7.4 Argentina Unattended Ground Sensors (UGS) Market Size, 2017-2028 6.8 Middle East & Africa
- 6.6 Middle East & Africa
- 6.8.1 By Country Middle East & Africa Unattended Ground Sensors (UGS) Revenue, 2017-2028
- 6.8.2 By Country Middle East & Africa Unattended Ground Sensors (UGS) Sales, 2017-2028
 - 6.8.3 Turkey Unattended Ground Sensors (UGS) Market Size, 2017-2028
 - 6.8.4 Israel Unattended Ground Sensors (UGS) Market Size, 2017-2028
 - 6.8.5 Saudi Arabia Unattended Ground Sensors (UGS) Market Size, 2017-2028
- 6.8.6 UAE Unattended Ground Sensors (UGS) Market Size, 2017-2028

7 MANUFACTURERS & BRANDS PROFILES

- 7.1 Textron
 - 7.1.1 Textron Corporate Summary
 - 7.1.2 Textron Business Overview
 - 7.1.3 Textron Unattended Ground Sensors (UGS) Major Product Offerings
- 7.1.4 Textron Unattended Ground Sensors (UGS) Sales and Revenue in Global (2017-2022)
 - 7.1.5 Textron Key News
- 7.2 Northrop Grumman
 - 7.2.1 Northrop Grumman Corporate Summary
 - 7.2.2 Northrop Grumman Business Overview
 - 7.2.3 Northrop Grumman Unattended Ground Sensors (UGS) Major Product Offerings
- 7.2.4 Northrop Grumman Unattended Ground Sensors (UGS) Sales and Revenue in Global (2017-2022)
 - 7.2.5 Northrop Grumman Key News
- 7.3 Thales
- 7.3.1 Thales Corporate Summary



- 7.3.2 Thales Business Overview
- 7.3.3 Thales Unattended Ground Sensors (UGS) Major Product Offerings
- 7.3.4 Thales Unattended Ground Sensors (UGS) Sales and Revenue in Global (2017-2022)
- 7.3.5 Thales Key News
- 7.4 Lockheed Martin
 - 7.4.1 Lockheed Martin Corporate Summary
 - 7.4.2 Lockheed Martin Business Overview
 - 7.4.3 Lockheed Martin Unattended Ground Sensors (UGS) Major Product Offerings
- 7.4.4 Lockheed Martin Unattended Ground Sensors (UGS) Sales and Revenue in Global (2017-2022)
 - 7.4.5 Lockheed Martin Key News
- 7.5 Raytheon
 - 7.5.1 Raytheon Corporate Summary
 - 7.5.2 Raytheon Business Overview
 - 7.5.3 Raytheon Unattended Ground Sensors (UGS) Major Product Offerings
- 7.5.4 Raytheon Unattended Ground Sensors (UGS) Sales and Revenue in Global (2017-2022)
- 7.5.5 Raytheon Key News
- 7.6 Elbit Systems
 - 7.6.1 Elbit Systems Corporate Summary
 - 7.6.2 Elbit Systems Business Overview
 - 7.6.3 Elbit Systems Unattended Ground Sensors (UGS) Major Product Offerings
- 7.6.4 Elbit Systems Unattended Ground Sensors (UGS) Sales and Revenue in Global (2017-2022)
 - 7.6.5 Elbit Systems Key News
- **7.7 ARA**
 - 7.7.1 ARA Corporate Summary
 - 7.7.2 ARA Business Overview
- 7.7.3 ARA Unattended Ground Sensors (UGS) Major Product Offerings
- 7.7.4 ARA Unattended Ground Sensors (UGS) Sales and Revenue in Global (2017-2022)
 - 7.7.5 ARA Key News
- 7.8 Harris
 - 7.8.1 Harris Corporate Summary
 - 7.8.2 Harris Business Overview
 - 7.8.3 Harris Unattended Ground Sensors (UGS) Major Product Offerings
- 7.8.4 Harris Unattended Ground Sensors (UGS) Sales and Revenue in Global (2017-2022)



- 7.8.5 Harris Key News
- 7.9 L3 Technologies
 - 7.9.1 L3 Technologies Corporate Summary
 - 7.9.2 L3 Technologies Business Overview
 - 7.9.3 L3 Technologies Unattended Ground Sensors (UGS) Major Product Offerings
- 7.9.4 L3 Technologies Unattended Ground Sensors (UGS) Sales and Revenue in Global (2017-2022)
 - 7.9.5 L3 Technologies Key News
- 7.10 Domo Tactical
 - 7.10.1 Domo Tactical Corporate Summary
 - 7.10.2 Domo Tactical Business Overview
 - 7.10.3 Domo Tactical Unattended Ground Sensors (UGS) Major Product Offerings
- 7.10.4 Domo Tactical Unattended Ground Sensors (UGS) Sales and Revenue in Global (2017-2022)
 - 7.10.5 Domo Tactical Key News
- 7.11 Mcqinc
- 7.11.1 Mcqinc Corporate Summary
- 7.11.2 Mcqinc Unattended Ground Sensors (UGS) Business Overview
- 7.11.3 Mcqinc Unattended Ground Sensors (UGS) Major Product Offerings
- 7.11.4 Mcqinc Unattended Ground Sensors (UGS) Sales and Revenue in Global (2017-2022)
 - 7.11.5 Mcqinc Key News

8 GLOBAL UNATTENDED GROUND SENSORS (UGS) PRODUCTION CAPACITY, ANALYSIS

- 8.1 Global Unattended Ground Sensors (UGS) Production Capacity, 2017-2028
- 8.2 Unattended Ground Sensors (UGS) Production Capacity of Key Manufacturers in Global Market
- 8.3 Global Unattended Ground Sensors (UGS) Production by Region

9 KEY MARKET TRENDS, OPPORTUNITY, DRIVERS AND RESTRAINTS

- 9.1 Market Opportunities & Trends
- 9.2 Market Drivers
- 9.3 Market Restraints

10 UNATTENDED GROUND SENSORS (UGS) SUPPLY CHAIN ANALYSIS



- 10.1 Unattended Ground Sensors (UGS) Industry Value Chain
- 10.2 Unattended Ground Sensors (UGS) Upstream Market
- 10.3 Unattended Ground Sensors (UGS) Downstream and Clients
- 10.4 Marketing Channels Analysis
 - 10.4.1 Marketing Channels
 - 10.4.2 Unattended Ground Sensors (UGS) Distributors and Sales Agents in Global

11 CONCLUSION

12 APPENDIX

- 12.1 Note
- 12.2 Examples of Clients
- 12.3 Disclaimer



List Of Tables

LIST OF TABLES

Table 1. Key Players of Unattended Ground Sensors (UGS) in Global Market

Table 2. Top Unattended Ground Sensors (UGS) Players in Global Market, Ranking by Revenue (2021)

Table 3. Global Unattended Ground Sensors (UGS) Revenue by Companies, (US\$, Mn), 2017-2022

Table 4. Global Unattended Ground Sensors (UGS) Revenue Share by Companies, 2017-2022

Table 5. Global Unattended Ground Sensors (UGS) Sales by Companies, (K Units), 2017-2022

Table 6. Global Unattended Ground Sensors (UGS) Sales Share by Companies, 2017-2022

Table 7. Key Manufacturers Unattended Ground Sensors (UGS) Price (2017-2022) & (USD/Unit)

Table 8. Global Manufacturers Unattended Ground Sensors (UGS) Product Type

Table 9. List of Global Tier 1 Unattended Ground Sensors (UGS) Companies, Revenue (US\$, Mn) in 2021 and Market Share

Table 10. List of Global Tier 2 and Tier 3 Unattended Ground Sensors (UGS)

Companies, Revenue (US\$, Mn) in 2021 and Market Share

Table 11. By Type – Global Unattended Ground Sensors (UGS) Revenue, (US\$, Mn), 2021 & 2028

Table 12. By Type - Global Unattended Ground Sensors (UGS) Revenue (US\$, Mn), 2017-2022

Table 13. By Type - Global Unattended Ground Sensors (UGS) Revenue (US\$, Mn), 2023-2028

Table 14. By Type - Global Unattended Ground Sensors (UGS) Sales (K Units), 2017-2022

Table 15. By Type - Global Unattended Ground Sensors (UGS) Sales (K Units), 2023-2028

Table 16. By Application – Global Unattended Ground Sensors (UGS) Revenue, (US\$, Mn), 2021 & 2028

Table 17. By Application - Global Unattended Ground Sensors (UGS) Revenue (US\$, Mn), 2017-2022

Table 18. By Application - Global Unattended Ground Sensors (UGS) Revenue (US\$, Mn), 2023-2028

Table 19. By Application - Global Unattended Ground Sensors (UGS) Sales (K Units),



2017-2022

Table 20. By Application - Global Unattended Ground Sensors (UGS) Sales (K Units), 2023-2028

Table 21. By Region – Global Unattended Ground Sensors (UGS) Revenue, (US\$, Mn), 2021 VS 2028

Table 22. By Region - Global Unattended Ground Sensors (UGS) Revenue (US\$, Mn), 2017-2022

Table 23. By Region - Global Unattended Ground Sensors (UGS) Revenue (US\$, Mn), 2023-2028

Table 24. By Region - Global Unattended Ground Sensors (UGS) Sales (K Units), 2017-2022

Table 25. By Region - Global Unattended Ground Sensors (UGS) Sales (K Units), 2023-2028

Table 26. By Country - North America Unattended Ground Sensors (UGS) Revenue, (US\$, Mn), 2017-2022

Table 27. By Country - North America Unattended Ground Sensors (UGS) Revenue, (US\$, Mn), 2023-2028

Table 28. By Country - North America Unattended Ground Sensors (UGS) Sales, (K Units), 2017-2022

Table 29. By Country - North America Unattended Ground Sensors (UGS) Sales, (K Units), 2023-2028

Table 30. By Country - Europe Unattended Ground Sensors (UGS) Revenue, (US\$, Mn), 2017-2022

Table 31. By Country - Europe Unattended Ground Sensors (UGS) Revenue, (US\$, Mn), 2023-2028

Table 32. By Country - Europe Unattended Ground Sensors (UGS) Sales, (K Units), 2017-2022

Table 33. By Country - Europe Unattended Ground Sensors (UGS) Sales, (K Units), 2023-2028

Table 34. By Region - Asia Unattended Ground Sensors (UGS) Revenue, (US\$, Mn), 2017-2022

Table 35. By Region - Asia Unattended Ground Sensors (UGS) Revenue, (US\$, Mn), 2023-2028

Table 36. By Region - Asia Unattended Ground Sensors (UGS) Sales, (K Units), 2017-2022

Table 37. By Region - Asia Unattended Ground Sensors (UGS) Sales, (K Units), 2023-2028

Table 38. By Country - South America Unattended Ground Sensors (UGS) Revenue, (US\$, Mn), 2017-2022



Table 39. By Country - South America Unattended Ground Sensors (UGS) Revenue, (US\$, Mn), 2023-2028

Table 40. By Country - South America Unattended Ground Sensors (UGS) Sales, (K Units), 2017-2022

Table 41. By Country - South America Unattended Ground Sensors (UGS) Sales, (K Units), 2023-2028

Table 42. By Country - Middle East & Africa Unattended Ground Sensors (UGS)

Revenue, (US\$, Mn), 2017-2022

Table 43. By Country - Middle East & Africa Unattended Ground Sensors (UGS)

Revenue, (US\$, Mn), 2023-2028

Table 44. By Country - Middle East & Africa Unattended Ground Sensors (UGS) Sales, (K Units), 2017-2022

Table 45. By Country - Middle East & Africa Unattended Ground Sensors (UGS) Sales, (K Units), 2023-2028

Table 46. Textron Corporate Summary

Table 47. Textron Unattended Ground Sensors (UGS) Product Offerings

Table 48. Textron Unattended Ground Sensors (UGS) Sales (K Units), Revenue (US\$,

Mn) and Average Price (USD/Unit) (2017-2022)

Table 49. Northrop Grumman Corporate Summary

Table 50. Northrop Grumman Unattended Ground Sensors (UGS) Product Offerings

Table 51. Northrop Grumman Unattended Ground Sensors (UGS) Sales (K Units).

Revenue (US\$, Mn) and Average Price (USD/Unit) (2017-2022)

Table 52. Thales Corporate Summary

Table 53. Thales Unattended Ground Sensors (UGS) Product Offerings

Table 54. Thales Unattended Ground Sensors (UGS) Sales (K Units), Revenue (US\$,

Mn) and Average Price (USD/Unit) (2017-2022)

Table 55. Lockheed Martin Corporate Summary

Table 56. Lockheed Martin Unattended Ground Sensors (UGS) Product Offerings

Table 57. Lockheed Martin Unattended Ground Sensors (UGS) Sales (K Units),

Revenue (US\$, Mn) and Average Price (USD/Unit) (2017-2022)

Table 58. Raytheon Corporate Summary

Table 59. Raytheon Unattended Ground Sensors (UGS) Product Offerings

Table 60. Raytheon Unattended Ground Sensors (UGS) Sales (K Units), Revenue

(US\$, Mn) and Average Price (USD/Unit) (2017-2022)

Table 61. Elbit Systems Corporate Summary

Table 62. Elbit Systems Unattended Ground Sensors (UGS) Product Offerings

Table 63. Elbit Systems Unattended Ground Sensors (UGS) Sales (K Units), Revenue

(US\$, Mn) and Average Price (USD/Unit) (2017-2022)

Table 64. ARA Corporate Summary



Table 65. ARA Unattended Ground Sensors (UGS) Product Offerings

Table 66. ARA Unattended Ground Sensors (UGS) Sales (K Units), Revenue (US\$, Mn) and Average Price (USD/Unit) (2017-2022)

Table 67. Harris Corporate Summary

Table 68. Harris Unattended Ground Sensors (UGS) Product Offerings

Table 69. Harris Unattended Ground Sensors (UGS) Sales (K Units), Revenue (US\$,

Mn) and Average Price (USD/Unit) (2017-2022)

Table 70. L3 Technologies Corporate Summary

Table 71. L3 Technologies Unattended Ground Sensors (UGS) Product Offerings

Table 72. L3 Technologies Unattended Ground Sensors (UGS) Sales (K Units),

Revenue (US\$, Mn) and Average Price (USD/Unit) (2017-2022)

Table 73. Domo Tactical Corporate Summary

Table 74. Domo Tactical Unattended Ground Sensors (UGS) Product Offerings

Table 75. Domo Tactical Unattended Ground Sensors (UGS) Sales (K Units), Revenue

(US\$, Mn) and Average Price (USD/Unit) (2017-2022)

Table 76. Mcqinc Corporate Summary

Table 77. Mcqinc Unattended Ground Sensors (UGS) Product Offerings

Table 78. Mcqinc Unattended Ground Sensors (UGS) Sales (K Units), Revenue (US\$,

Mn) and Average Price (USD/Unit) (2017-2022)

Table 79. Unattended Ground Sensors (UGS) Production Capacity (K Units) of Key Manufacturers in Global Market, 2020-2022 (K Units)

Table 80. Global Unattended Ground Sensors (UGS) Capacity Market Share of Key Manufacturers, 2020-2022

Table 81. Global Unattended Ground Sensors (UGS) Production by Region, 2017-2022 (K Units)

Table 82. Global Unattended Ground Sensors (UGS) Production by Region, 2023-2028 (K Units)

Table 83. Unattended Ground Sensors (UGS) Market Opportunities & Trends in Global Market

Table 84. Unattended Ground Sensors (UGS) Market Drivers in Global Market

Table 85. Unattended Ground Sensors (UGS) Market Restraints in Global Market

Table 86. Unattended Ground Sensors (UGS) Raw Materials

Table 87. Unattended Ground Sensors (UGS) Raw Materials Suppliers in Global Market

Table 88. Typical Unattended Ground Sensors (UGS) Downstream

Table 89. Unattended Ground Sensors (UGS) Downstream Clients in Global Market

Table 90. Unattended Ground Sensors (UGS) Distributors and Sales Agents in Global Market



List Of Figures

LIST OF FIGURES

- Figure 1. Unattended Ground Sensors (UGS) Segment by Type
- Figure 2. Unattended Ground Sensors (UGS) Segment by Application
- Figure 3. Global Unattended Ground Sensors (UGS) Market Overview: 2021
- Figure 4. Key Caveats
- Figure 5. Global Unattended Ground Sensors (UGS) Market Size: 2021 VS 2028 (US\$, Mn)
- Figure 6. Global Unattended Ground Sensors (UGS) Revenue, 2017-2028 (US\$, Mn)
- Figure 7. Unattended Ground Sensors (UGS) Sales in Global Market: 2017-2028 (K Units)
- Figure 8. The Top 3 and 5 Players Market Share by Unattended Ground Sensors (UGS) Revenue in 2021
- Figure 9. By Type Global Unattended Ground Sensors (UGS) Sales Market Share, 2017-2028
- Figure 10. By Type Global Unattended Ground Sensors (UGS) Revenue Market Share, 2017-2028
- Figure 11. By Type Global Unattended Ground Sensors (UGS) Price (USD/Unit), 2017-2028
- Figure 12. By Application Global Unattended Ground Sensors (UGS) Sales Market Share, 2017-2028
- Figure 13. By Application Global Unattended Ground Sensors (UGS) Revenue Market Share, 2017-2028
- Figure 14. By Application Global Unattended Ground Sensors (UGS) Price (USD/Unit), 2017-2028
- Figure 15. By Region Global Unattended Ground Sensors (UGS) Sales Market Share, 2017-2028
- Figure 16. By Region Global Unattended Ground Sensors (UGS) Revenue Market Share, 2017-2028
- Figure 17. By Country North America Unattended Ground Sensors (UGS) Revenue Market Share, 2017-2028
- Figure 18. By Country North America Unattended Ground Sensors (UGS) Sales Market Share, 2017-2028
- Figure 19. US Unattended Ground Sensors (UGS) Revenue, (US\$, Mn), 2017-2028
- Figure 20. Canada Unattended Ground Sensors (UGS) Revenue, (US\$, Mn),

2017-2028

Figure 21. Mexico Unattended Ground Sensors (UGS) Revenue, (US\$, Mn), 2017-2028



- Figure 22. By Country Europe Unattended Ground Sensors (UGS) Revenue Market Share, 2017-2028
- Figure 23. By Country Europe Unattended Ground Sensors (UGS) Sales Market Share, 2017-2028
- Figure 24. Germany Unattended Ground Sensors (UGS) Revenue, (US\$, Mn), 2017-2028
- Figure 25. France Unattended Ground Sensors (UGS) Revenue, (US\$, Mn), 2017-2028
- Figure 26. U.K. Unattended Ground Sensors (UGS) Revenue, (US\$, Mn), 2017-2028
- Figure 27. Italy Unattended Ground Sensors (UGS) Revenue, (US\$, Mn), 2017-2028
- Figure 28. Russia Unattended Ground Sensors (UGS) Revenue, (US\$, Mn), 2017-2028
- Figure 29. Nordic Countries Unattended Ground Sensors (UGS) Revenue, (US\$, Mn), 2017-2028
- Figure 30. Benelux Unattended Ground Sensors (UGS) Revenue, (US\$, Mn), 2017-2028
- Figure 31. By Region Asia Unattended Ground Sensors (UGS) Revenue Market Share, 2017-2028
- Figure 32. By Region Asia Unattended Ground Sensors (UGS) Sales Market Share, 2017-2028
- Figure 33. China Unattended Ground Sensors (UGS) Revenue, (US\$, Mn), 2017-2028
- Figure 34. Japan Unattended Ground Sensors (UGS) Revenue, (US\$, Mn), 2017-2028
- Figure 35. South Korea Unattended Ground Sensors (UGS) Revenue, (US\$, Mn), 2017-2028
- Figure 36. Southeast Asia Unattended Ground Sensors (UGS) Revenue, (US\$, Mn), 2017-2028
- Figure 37. India Unattended Ground Sensors (UGS) Revenue, (US\$, Mn), 2017-2028
- Figure 38. By Country South America Unattended Ground Sensors (UGS) Revenue Market Share, 2017-2028
- Figure 39. By Country South America Unattended Ground Sensors (UGS) Sales Market Share, 2017-2028
- Figure 40. Brazil Unattended Ground Sensors (UGS) Revenue, (US\$, Mn), 2017-2028
- Figure 41. Argentina Unattended Ground Sensors (UGS) Revenue, (US\$, Mn), 2017-2028
- Figure 42. By Country Middle East & Africa Unattended Ground Sensors (UGS) Revenue Market Share, 2017-2028
- Figure 43. By Country Middle East & Africa Unattended Ground Sensors (UGS) Sales Market Share, 2017-2028
- Figure 44. Turkey Unattended Ground Sensors (UGS) Revenue, (US\$, Mn), 2017-2028
- Figure 45. Israel Unattended Ground Sensors (UGS) Revenue, (US\$, Mn), 2017-2028
- Figure 46. Saudi Arabia Unattended Ground Sensors (UGS) Revenue, (US\$, Mn),



2017-2028

Figure 47. UAE Unattended Ground Sensors (UGS) Revenue, (US\$, Mn), 2017-2028

Figure 48. Global Unattended Ground Sensors (UGS) Production Capacity (K Units), 2017-2028

Figure 49. The Percentage of Production Unattended Ground Sensors (UGS) by Region, 2021 VS 2028

Figure 50. Unattended Ground Sensors (UGS) Industry Value Chain

Figure 51. Marketing Channels



I would like to order

Product name: Unattended Ground Sensors (UGS) Market, Global Outlook and Forecast 2022-2028

Product link: https://marketpublishers.com/r/UEE0D183C0E9EN.html

Price: US\$ 3,250.00 (Single User License / Electronic Delivery)

If you want to order Corporate License or Hard Copy, please, contact our Customer

Service:

info@marketpublishers.com

Payment

To pay by Credit Card (Visa, MasterCard, American Express, PayPal), please, click button on product page https://marketpublishers.com/r/UEE0D183C0E9EN.html

To pay by Wire Transfer, please, fill in your contact details in the form below:

First name:		
Last name:		
Email:		
Company:		
Address:		
City:		
Zip code:		
Country:		
Tel:		
Fax:		
Your message:		
	**All fields are required	
	Custumer signature	

Please, note that by ordering from marketpublishers.com you are agreeing to our Terms & Conditions at https://marketpublishers.com/docs/terms.html

To place an order via fax simply print this form, fill in the information below and fax the completed form to +44 20 7900 3970