

Ceramic Tile and its Printing Market - Global Outlook and Forecast 2021-2027

https://marketpublishers.com/r/CB46B7B0C630EN.html

Date: March 2021

Pages: 114

Price: US\$ 3,250.00 (Single User License)

ID: CB46B7B0C630EN

Abstracts

This report contains market size and forecasts of Ceramic Tile and its Printing in global, including the following market information:

Global Ceramic Tile and its Printing Market Revenue, 2016-2021, 2022-2027, (\$ millions)

Global Ceramic Tile and its Printing Market Sales, 2016-2021, 2022-2027, (M Sqm)

Global top five Ceramic Tile and its Printing companies in 2020 (%)

The global Ceramic Tile and its Printing market was valued at 102510 million in 2020 and is projected to reach US\$ 123130 million by 2027, at a CAGR of 4.7% during the forecast period.

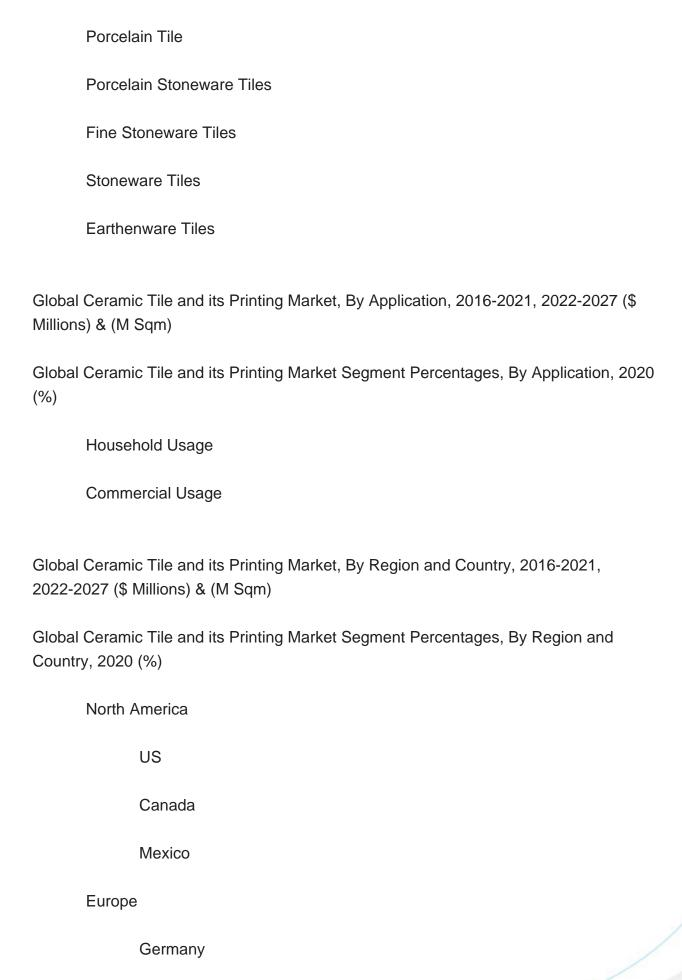
MARKET MONITOR GLOBAL, INC (MMG) has surveyed the Ceramic Tile and its Printing manufacturers, suppliers, distributors and industry experts on this industry, involving the sales, revenue, demand, price change, product type, recent development and plan, industry trends, drivers, challenges, obstacles, and potential risks.

Total Market by Segment:

Global Ceramic Tile and its Printing Market, By Type, 2016-2021, 2022-2027 (\$ Millions) & (M Sqm)

Global Ceramic Tile and its Printing Market Segment Percentages, By Type, 2020 (%)



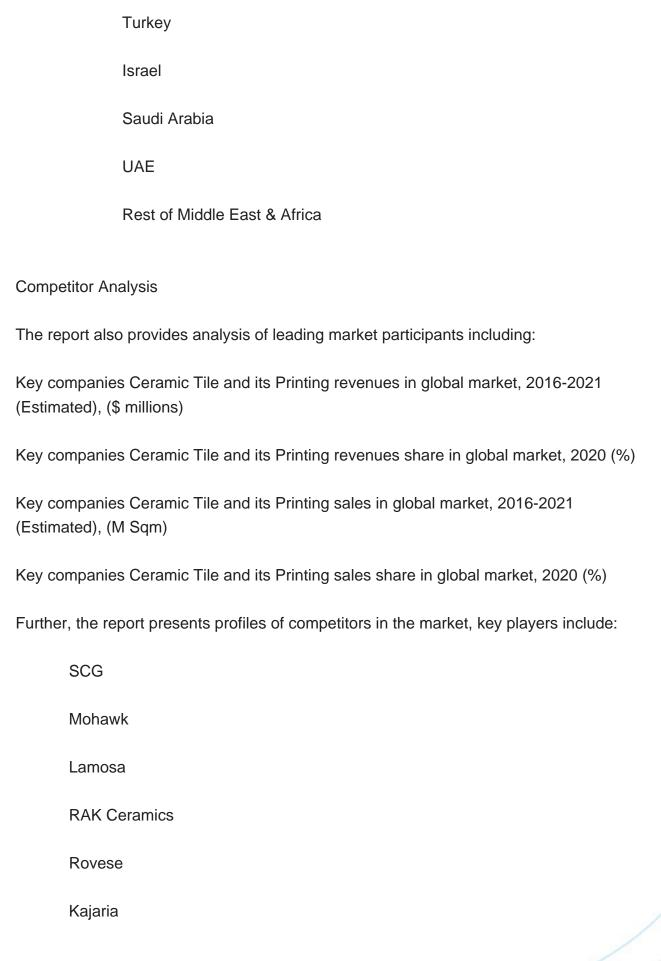




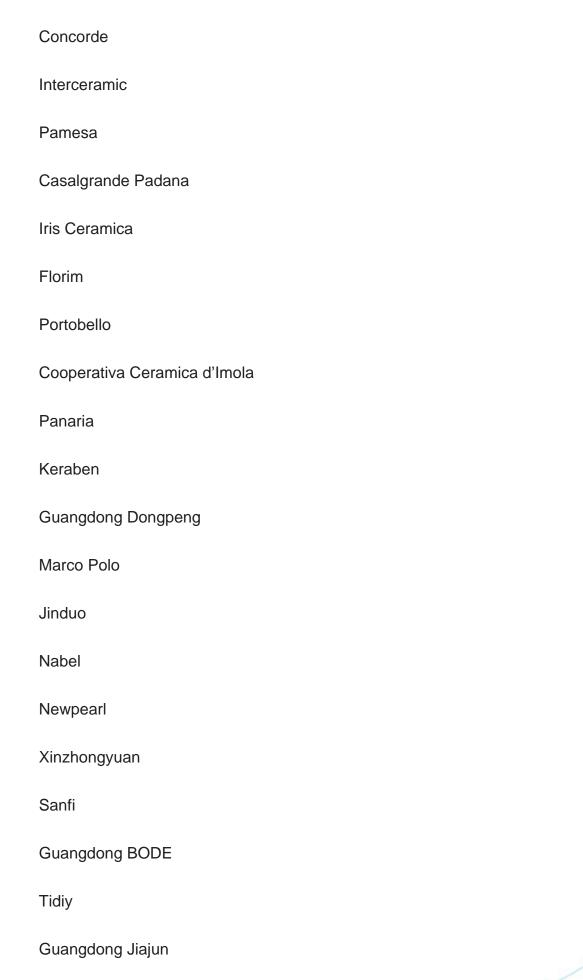
France

	U.K.	
	Italy	
	Russia	
	Nordic Countries	
	Benelux	
	Rest of Europe	
Asia		
	China	
	Japan	
	South Korea	
	Southeast Asia	
	India	
	Rest of Asia	
South America		
	Brazil	
	Argentina	
	Rest of South America	
Middle East & Africa		











Eagle
Monalisa
Guangdong Winto
Champion



Contents

1 INTRODUCTION TO RESEARCH & ANALYSIS REPORTS

- 1.1 Ceramic Tile and its Printing Market Definition
- 1.2 Market Segments
 - 1.2.1 Market by Type
 - 1.2.2 Market by Application
- 1.3 Global Ceramic Tile and its Printing Market Overview
- 1.4 Features & Benefits of This Report
- 1.5 Methodology & Sources of Information
 - 1.5.1 Research Methodology
 - 1.5.2 Research Process
 - 1.5.3 Base Year
 - 1.5.4 Report Assumptions & Caveats

2 GLOBAL CERAMIC TILE AND ITS PRINTING OVERALL MARKET SIZE

- 2.1 Global Ceramic Tile and its Printing Market Size: 2021 VS 2027
- 2.2 Global Ceramic Tile and its Printing Revenue, Prospects & Forecasts: 2016-2027
- 2.3 Global Ceramic Tile and its Printing Sales (Consumption): 2016-2027

3 COMPANY LANDSCAPE

- 3.1 Top Ceramic Tile and its Printing Players in Global Market
- 3.2 Top Global Ceramic Tile and its Printing Companies Ranked by Revenue
- 3.3 Global Ceramic Tile and its Printing Revenue by Companies
- 3.4 Global Ceramic Tile and its Printing Sales by Companies
- 3.5 Global Ceramic Tile and its Printing Price by Manufacturer (2016-2021)
- 3.6 Top 3 and Top 5 Ceramic Tile and its Printing Companies in Global Market, by Revenue in 2020
- 3.7 Global Manufacturers Ceramic Tile and its Printing Product Type
- 3.8 Tier 1, Tier 2 and Tier 3 Ceramic Tile and its Printing Players in Global Market
 - 3.8.1 List of Global Tier 1 Ceramic Tile and its Printing Companies
 - 3.8.2 List of Global Tier 2 and Tier 3 Ceramic Tile and its Printing Companies

4 SIGHTS BY PRODUCT

4.1 Overview



- 4.1.1 By Type Global Ceramic Tile and its Printing Market Size Markets, 2021 & 2027
- 4.1.2 Porcelain Tile
- 4.1.3 Porcelain Stoneware Tiles
- 4.1.4 Fine Stoneware Tiles
- 4.1.5 Stoneware Tiles
- 4.1.6 Earthenware Tiles
- 4.2 By Type Global Ceramic Tile and its Printing Revenue & Forecasts
 - 4.2.1 By Type Global Ceramic Tile and its Printing Revenue, 2016-2021
 - 4.2.2 By Type Global Ceramic Tile and its Printing Revenue, 2022-2027
- 4.2.3 By Type Global Ceramic Tile and its Printing Revenue Market Share, 2016-2027
- 4.3 By Type Global Ceramic Tile and its Printing Sales & Forecasts
- 4.3.1 By Type Global Ceramic Tile and its Printing Sales, 2016-2021
- 4.3.2 By Type Global Ceramic Tile and its Printing Sales, 2022-2027
- 4.3.3 By Type Global Ceramic Tile and its Printing Sales Market Share, 2016-2027
- 4.4 By Type Global Ceramic Tile and its Printing Price (Manufacturers Selling Prices), 2016-2027

5 SIGHTS BY APPLICATION

- 5.1 Overview
 - 5.1.1 By Application Global Ceramic Tile and its Printing Market Size, 2021 & 2027
 - 5.1.2 Household Usage
 - 5.1.3 Commercial Usage
- 5.2 By Application Global Ceramic Tile and its Printing Revenue & Forecasts
 - 5.2.1 By Application Global Ceramic Tile and its Printing Revenue, 2016-2021
 - 5.2.2 By Application Global Ceramic Tile and its Printing Revenue, 2022-2027
- 5.2.3 By Application Global Ceramic Tile and its Printing Revenue Market Share, 2016-2027
- 5.3 By Application Global Ceramic Tile and its Printing Sales & Forecasts
 - 5.3.1 By Application Global Ceramic Tile and its Printing Sales, 2016-2021
- 5.3.2 By Application Global Ceramic Tile and its Printing Sales, 2022-2027
- 5.3.3 By Application Global Ceramic Tile and its Printing Sales Market Share, 2016-2027
- 5.4 By Application Global Ceramic Tile and its Printing Price (Manufacturers Selling Prices), 2016-2027

6 SIGHTS BY REGION



- 6.1 By Region Global Ceramic Tile and its Printing Market Size, 2021 & 2027
- 6.2 By Region Global Ceramic Tile and its Printing Revenue & Forecasts
 - 6.2.1 By Region Global Ceramic Tile and its Printing Revenue, 2016-2021
- 6.2.2 By Region Global Ceramic Tile and its Printing Revenue, 2022-2027
- 6.2.3 By Region Global Ceramic Tile and its Printing Revenue Market Share, 2016-2027
- 6.3 By Region Global Ceramic Tile and its Printing Sales & Forecasts
 - 6.3.1 By Region Global Ceramic Tile and its Printing Sales, 2016-2021
 - 6.3.2 By Region Global Ceramic Tile and its Printing Sales, 2022-2027
- 6.3.3 By Region Global Ceramic Tile and its Printing Sales Market Share, 2016-2027
- 6.4 North America
 - 6.4.1 By Country North America Ceramic Tile and its Printing Revenue, 2016-2027
 - 6.4.2 By Country North America Ceramic Tile and its Printing Sales, 2016-2027
 - 6.4.3 US Ceramic Tile and its Printing Market Size, 2016-2027
 - 6.4.4 Canada Ceramic Tile and its Printing Market Size, 2016-2027
 - 6.4.5 Mexico Ceramic Tile and its Printing Market Size, 2016-2027

6.5 Europe

- 6.5.1 By Country Europe Ceramic Tile and its Printing Revenue, 2016-2027
- 6.5.2 By Country Europe Ceramic Tile and its Printing Sales, 2016-2027
- 6.5.3 Germany Ceramic Tile and its Printing Market Size, 2016-2027
- 6.5.4 France Ceramic Tile and its Printing Market Size, 2016-2027
- 6.5.5 U.K. Ceramic Tile and its Printing Market Size, 2016-2027
- 6.5.6 Italy Ceramic Tile and its Printing Market Size, 2016-2027
- 6.5.7 Russia Ceramic Tile and its Printing Market Size, 2016-2027
- 6.5.8 Nordic Countries Ceramic Tile and its Printing Market Size, 2016-2027
- 6.5.9 Benelux Ceramic Tile and its Printing Market Size, 2016-2027

6.6 Asia

- 6.6.1 By Region Asia Ceramic Tile and its Printing Revenue, 2016-2027
- 6.6.2 By Region Asia Ceramic Tile and its Printing Sales, 2016-2027
- 6.6.3 China Ceramic Tile and its Printing Market Size, 2016-2027
- 6.6.4 Japan Ceramic Tile and its Printing Market Size, 2016-2027
- 6.6.5 South Korea Ceramic Tile and its Printing Market Size, 2016-2027
- 6.6.6 Southeast Asia Ceramic Tile and its Printing Market Size, 2016-2027
- 6.6.7 India Ceramic Tile and its Printing Market Size, 2016-2027

6.7 South America

- 6.7.1 By Country South America Ceramic Tile and its Printing Revenue, 2016-2027
- 6.7.2 By Country South America Ceramic Tile and its Printing Sales, 2016-2027
- 6.7.3 Brazil Ceramic Tile and its Printing Market Size, 2016-2027
- 6.7.4 Argentina Ceramic Tile and its Printing Market Size, 2016-2027



6.8 Middle East & Africa

- 6.8.1 By Country Middle East & Africa Ceramic Tile and its Printing Revenue, 2016-2027
- 6.8.2 By Country Middle East & Africa Ceramic Tile and its Printing Sales, 2016-2027
- 6.8.3 Turkey Ceramic Tile and its Printing Market Size, 2016-2027
- 6.8.4 Israel Ceramic Tile and its Printing Market Size, 2016-2027
- 6.8.5 Saudi Arabia Ceramic Tile and its Printing Market Size, 2016-2027
- 6.8.6 UAE Ceramic Tile and its Printing Market Size, 2016-2027

7 MANUFACTURERS & BRANDS PROFILES

7.1 SCG

- 7.1.1 SCG Corporate Summary
- 7.1.2 SCG Business Overview
- 7.1.3 SCG Ceramic Tile and its Printing Major Product Offerings
- 7.1.4 SCG Ceramic Tile and its Printing Sales and Revenue in Global (2016-2021)
- 7.1.5 SCG Key News

7.2 Mohawk

- 7.2.1 Mohawk Corporate Summary
- 7.2.2 Mohawk Business Overview
- 7.2.3 Mohawk Ceramic Tile and its Printing Major Product Offerings
- 7.2.4 Mohawk Ceramic Tile and its Printing Sales and Revenue in Global (2016-2021)
- 7.2.5 Mohawk Key News

7.3 Lamosa

- 7.3.1 Lamosa Corporate Summary
- 7.3.2 Lamosa Business Overview
- 7.3.3 Lamosa Ceramic Tile and its Printing Major Product Offerings
- 7.3.4 Lamosa Ceramic Tile and its Printing Sales and Revenue in Global (2016-2021)
- 7.3.5 Lamosa Key News

7.4 RAK Ceramics

- 7.4.1 RAK Ceramics Corporate Summary
- 7.4.2 RAK Ceramics Business Overview
- 7.4.3 RAK Ceramics Ceramic Tile and its Printing Major Product Offerings
- 7.4.4 RAK Ceramics Ceramic Tile and its Printing Sales and Revenue in Global (2016-2021)
 - 7.4.5 RAK Ceramics Key News

7.5 Rovese

- 7.5.1 Rovese Corporate Summary
- 7.5.2 Rovese Business Overview



- 7.5.3 Rovese Ceramic Tile and its Printing Major Product Offerings
- 7.5.4 Rovese Ceramic Tile and its Printing Sales and Revenue in Global (2016-2021)
- 7.5.5 Rovese Key News
- 7.6 Kajaria
 - 7.6.1 Kajaria Corporate Summary
 - 7.6.2 Kajaria Business Overview
 - 7.6.3 Kajaria Ceramic Tile and its Printing Major Product Offerings
 - 7.6.4 Kajaria Ceramic Tile and its Printing Sales and Revenue in Global (2016-2021)
 - 7.6.5 Kajaria Key News
- 7.7 Concorde
 - 7.7.1 Concorde Corporate Summary
 - 7.7.2 Concorde Business Overview
 - 7.7.3 Concorde Ceramic Tile and its Printing Major Product Offerings
- 7.4.4 Concorde Ceramic Tile and its Printing Sales and Revenue in Global (2016-2021)
 - 7.7.5 Concorde Key News
- 7.8 Interceramic
 - 7.8.1 Interceramic Corporate Summary
- 7.8.2 Interceramic Business Overview
- 7.8.3 Interceramic Ceramic Tile and its Printing Major Product Offerings
- 7.8.4 Interceramic Ceramic Tile and its Printing Sales and Revenue in Global (2016-2021)
 - 7.8.5 Interceramic Key News
- 7.9 Pamesa
 - 7.9.1 Pamesa Corporate Summary
 - 7.9.2 Pamesa Business Overview
 - 7.9.3 Pamesa Ceramic Tile and its Printing Major Product Offerings
 - 7.9.4 Pamesa Ceramic Tile and its Printing Sales and Revenue in Global (2016-2021)
 - 7.9.5 Pamesa Key News
- 7.10 Casalgrande Padana
 - 7.10.1 Casalgrande Padana Corporate Summary
 - 7.10.2 Casalgrande Padana Business Overview
 - 7.10.3 Casalgrande Padana Ceramic Tile and its Printing Major Product Offerings
- 7.10.4 Casalgrande Padana Ceramic Tile and its Printing Sales and Revenue in Global (2016-2021)
 - 7.10.5 Casalgrande Padana Key News
- 7.11 Iris Ceramica
- 7.11.1 Iris Ceramica Corporate Summary
- 7.11.2 Iris Ceramica Ceramic Tile and its Printing Business Overview



- 7.11.3 Iris Ceramica Ceramic Tile and its Printing Major Product Offerings
- 7.11.4 Iris Ceramica Ceramic Tile and its Printing Sales and Revenue in Global (2016-2021)
 - 7.11.5 Iris Ceramica Key News
- 7.12 Florim
 - 7.12.1 Florim Corporate Summary
 - 7.12.2 Florim Ceramic Tile and its Printing Business Overview
 - 7.12.3 Florim Ceramic Tile and its Printing Major Product Offerings
 - 7.12.4 Florim Ceramic Tile and its Printing Sales and Revenue in Global (2016-2021)
 - 7.12.5 Florim Key News
- 7.13 Portobello
 - 7.13.1 Portobello Corporate Summary
 - 7.13.2 Portobello Ceramic Tile and its Printing Business Overview
 - 7.13.3 Portobello Ceramic Tile and its Printing Major Product Offerings
- 7.13.4 Portobello Ceramic Tile and its Printing Sales and Revenue in Global (2016-2021)
 - 7.13.5 Portobello Key News
- 7.14 Cooperativa Ceramica d'Imola
 - 7.14.1 Cooperativa Ceramica d'Imola Corporate Summary
 - 7.14.2 Cooperativa Ceramica d'Imola Business Overview
- 7.14.3 Cooperativa Ceramica d'Imola Ceramic Tile and its Printing Major Product Offerings
- 7.14.4 Cooperativa Ceramica d'Imola Ceramic Tile and its Printing Sales and Revenue in Global (2016-2021)
- 7.14.5 Cooperativa Ceramica d'Imola Key News
- 7.15 Panaria
 - 7.15.1 Panaria Corporate Summary
 - 7.15.2 Panaria Business Overview
 - 7.15.3 Panaria Ceramic Tile and its Printing Major Product Offerings
 - 7.15.4 Panaria Ceramic Tile and its Printing Sales and Revenue in Global (2016-2021)
 - 7.15.5 Panaria Key News
- 7.16 Keraben
 - 7.16.1 Keraben Corporate Summary
 - 7.16.2 Keraben Business Overview
 - 7.16.3 Keraben Ceramic Tile and its Printing Major Product Offerings
- 7.16.4 Keraben Ceramic Tile and its Printing Sales and Revenue in Global (2016-2021)
 - 7.16.5 Keraben Key News
- 7.17 Guangdong Dongpeng



- 7.17.1 Guangdong Dongpeng Corporate Summary
- 7.17.2 Guangdong Dongpeng Business Overview
- 7.17.3 Guangdong Dongpeng Ceramic Tile and its Printing Major Product Offerings
- 7.17.4 Guangdong Dongpeng Ceramic Tile and its Printing Sales and Revenue in Global (2016-2021)
 - 7.17.5 Guangdong Dongpeng Key News
- 7.18 Marco Polo
 - 7.18.1 Marco Polo Corporate Summary
 - 7.18.2 Marco Polo Business Overview
 - 7.18.3 Marco Polo Ceramic Tile and its Printing Major Product Offerings
- 7.18.4 Marco Polo Ceramic Tile and its Printing Sales and Revenue in Global (2016-2021)
- 7.18.5 Marco Polo Key News
- 7.19 Jinduo
 - 7.19.1 Jinduo Corporate Summary
 - 7.19.2 Jinduo Business Overview
 - 7.19.3 Jinduo Ceramic Tile and its Printing Major Product Offerings
 - 7.19.4 Jinduo Ceramic Tile and its Printing Sales and Revenue in Global (2016-2021)
 - 7.19.5 Jinduo Key News
- 7.20 Nabel
 - 7.20.1 Nabel Corporate Summary
 - 7.20.2 Nabel Business Overview
 - 7.20.3 Nabel Ceramic Tile and its Printing Major Product Offerings
 - 7.20.4 Nabel Ceramic Tile and its Printing Sales and Revenue in Global (2016-2021)
 - 7.20.5 Nabel Key News
- 7.21 Newpearl
 - 7.21.1 Newpearl Corporate Summary
 - 7.21.2 Newpearl Business Overview
 - 7.21.3 Newpearl Ceramic Tile and its Printing Major Product Offerings
- 7.21.4 Newpearl Ceramic Tile and its Printing Sales and Revenue in Global (2016-2021)
- 7.21.5 Newpearl Key News
- 7.22 Xinzhongyuan
 - 7.22.1 Xinzhongyuan Corporate Summary
 - 7.22.2 Xinzhongyuan Business Overview
 - 7.22.3 Xinzhongyuan Ceramic Tile and its Printing Major Product Offerings
- 7.22.4 Xinzhongyuan Ceramic Tile and its Printing Sales and Revenue in Global (2016-2021)
- 7.22.5 Xinzhongyuan Key News



7.23 Sanfi

- 7.23.1 Sanfi Corporate Summary
- 7.23.2 Sanfi Business Overview
- 7.23.3 Sanfi Ceramic Tile and its Printing Major Product Offerings
- 7.23.4 Sanfi Ceramic Tile and its Printing Sales and Revenue in Global (2016-2021)
- 7.23.5 Sanfi Key News
- 7.24 Guangdong BODE
 - 7.24.1 Guangdong BODE Corporate Summary
 - 7.24.2 Guangdong BODE Business Overview
 - 7.24.3 Guangdong BODE Ceramic Tile and its Printing Major Product Offerings
- 7.24.4 Guangdong BODE Ceramic Tile and its Printing Sales and Revenue in Global (2016-2021)
 - 7.24.5 Guangdong BODE Key News
- 7.25 Tidiy
 - 7.25.1 Tidiy Corporate Summary
 - 7.25.2 Tidiy Business Overview
 - 7.25.3 Tidiy Ceramic Tile and its Printing Major Product Offerings
 - 7.25.4 Tidiy Ceramic Tile and its Printing Sales and Revenue in Global (2016-2021)
 - 7.25.5 Tidiy Key News
- 7.26 Guangdong Jiajun
 - 7.26.1 Guangdong Jiajun Corporate Summary
 - 7.26.2 Guangdong Jiajun Business Overview
 - 7.26.3 Guangdong Jiajun Ceramic Tile and its Printing Major Product Offerings
- 7.26.4 Guangdong Jiajun Ceramic Tile and its Printing Sales and Revenue in Global (2016-2021)
 - 7.26.5 Guangdong Jiajun Key News

7.27 Eagle

- 7.27.1 Eagle Corporate Summary
- 7.27.2 Eagle Business Overview
- 7.27.3 Eagle Ceramic Tile and its Printing Major Product Offerings
- 7.27.4 Eagle Ceramic Tile and its Printing Sales and Revenue in Global (2016-2021)
- 7.27.5 Eagle Key News
- 7.28 Monalisa
 - 7.28.1 Monalisa Corporate Summary
 - 7.28.2 Monalisa Business Overview
 - 7.28.3 Monalisa Ceramic Tile and its Printing Major Product Offerings
- 7.28.4 Monalisa Ceramic Tile and its Printing Sales and Revenue in Global (2016-2021)
- 7.28.5 Monalisa Key News



- 7.29 Guangdong Winto
 - 7.29.1 Guangdong Winto Corporate Summary
 - 7.29.2 Guangdong Winto Business Overview
 - 7.29.3 Guangdong Winto Ceramic Tile and its Printing Major Product Offerings
- 7.29.4 Guangdong Winto Ceramic Tile and its Printing Sales and Revenue in Global (2016-2021)
 - 7.29.5 Guangdong Winto Key News
- 7.30 Champion
 - 7.30.1 Champion Corporate Summary
 - 7.30.2 Champion Business Overview
 - 7.30.3 Champion Ceramic Tile and its Printing Major Product Offerings
- 7.30.4 Champion Ceramic Tile and its Printing Sales and Revenue in Global (2016-2021)
 - 7.30.5 Champion Key News

8 GLOBAL CERAMIC TILE AND ITS PRINTING PRODUCTION CAPACITY, ANALYSIS

- 8.1 Global Ceramic Tile and its Printing Production Capacity, 2016-2027
- 8.2 Ceramic Tile and its Printing Production Capacity of Key Manufacturers in Global Market
- 8.3 Global Ceramic Tile and its Printing Production by Region

9 KEY MARKET TRENDS, OPPORTUNITY, DRIVERS AND RESTRAINTS

- 9.1 Market Opportunities & Trends
- 9.2 Market Drivers
- 9.3 Market Restraints

10 CERAMIC TILE AND ITS PRINTING SUPPLY CHAIN ANALYSIS

- 10.1 Ceramic Tile and its Printing Industry Value Chain
- 10.2 Ceramic Tile and its Printing Upstream Market
- 10.3 Ceramic Tile and its Printing Downstream and Clients
- 10.4 Marketing Channels Analysis
 - 10.4.1 Marketing Channels
 - 10.4.2 Ceramic Tile and its Printing Distributors and Sales Agents in Global

11 CONCLUSION



12 APPENDIX

- 12.1 Note
- 12.2 Examples of Clients
- 12.3 Disclaimer



List Of Tables

LIST OF TABLES

- Table 1. Key Players of Ceramic Tile and its Printing in Global Market
- Table 2. Top Ceramic Tile and its Printing Players in Global Market, Ranking by Revenue (2019)
- Table 3. Global Ceramic Tile and its Printing Revenue by Companies, (US\$, Mn), 2016-2021
- Table 4. Global Ceramic Tile and its Printing Revenue Share by Companies, 2016-2021
- Table 5. Global Ceramic Tile and its Printing Sales by Companies, (M Sqm), 2016-2021
- Table 6. Global Ceramic Tile and its Printing Sales Share by Companies, 2016-2021
- Table 7. Key Manufacturers Ceramic Tile and its Printing Price (2016-2021) & (USD/Sqm)
- Table 8. Global Manufacturers Ceramic Tile and its Printing Product Type
- Table 9. List of Global Tier 1 Ceramic Tile and its Printing Companies, Revenue (US\$, Mn) in 2020 and Market Share
- Table 10. List of Global Tier 2 and Tier 3 Ceramic Tile and its Printing Companies, Revenue (US\$, Mn) in 2020 and Market Share
- Table 11. By Type Global Ceramic Tile and its Printing Revenue, (US\$, Mn), 2021 VS 2027
- Table 12. By Type Global Ceramic Tile and its Printing Revenue (US\$, Mn), 2016-2021
- Table 13. By Type Global Ceramic Tile and its Printing Revenue (US\$, Mn), 2022-2027
- Table 14. By Type Global Ceramic Tile and its Printing Sales (M Sqm), 2016-2021
- Table 15. By Type Global Ceramic Tile and its Printing Sales (M Sqm), 2022-2027
- Table 16. By Application Global Ceramic Tile and its Printing Revenue, (US\$, Mn), 2021 VS 2027
- Table 17. By Application Global Ceramic Tile and its Printing Revenue (US\$, Mn), 2016-2021
- Table 18. By Application Global Ceramic Tile and its Printing Revenue (US\$, Mn), 2022-2027
- Table 19. By Application Global Ceramic Tile and its Printing Sales (M Sqm), 2016-2021
- Table 20. By Application Global Ceramic Tile and its Printing Sales (M Sqm), 2022-2027
- Table 21. By Region Global Ceramic Tile and its Printing Revenue, (US\$, Mn), 2021 VS 2027



Table 22. By Region - Global Ceramic Tile and its Printing Revenue (US\$, Mn), 2016-2021

Table 23. By Region - Global Ceramic Tile and its Printing Revenue (US\$, Mn), 2022-2027

Table 24. By Region - Global Ceramic Tile and its Printing Sales (M Sqm), 2016-2021

Table 25. By Region - Global Ceramic Tile and its Printing Sales (M Sqm), 2022-2027

Table 26. By Country - North America Ceramic Tile and its Printing Revenue, (US\$, Mn), 2016-2021

Table 27. By Country - North America Ceramic Tile and its Printing Revenue, (US\$, Mn), 2022-2027

Table 28. By Country - North America Ceramic Tile and its Printing Sales, (M Sqm), 2016-2021

Table 29. By Country - North America Ceramic Tile and its Printing Sales, (M Sqm), 2022-2027

Table 30. By Country - Europe Ceramic Tile and its Printing Revenue, (US\$, Mn), 2016-2021

Table 31. By Country - Europe Ceramic Tile and its Printing Revenue, (US\$, Mn), 2022-2027

Table 32. By Country - Europe Ceramic Tile and its Printing Sales, (M Sqm), 2016-2021

Table 33. By Country - Europe Ceramic Tile and its Printing Sales, (M Sqm), 2022-2027

Table 34. By Region - Asia Ceramic Tile and its Printing Revenue, (US\$, Mn), 2016-2021

Table 35. By Region - Asia Ceramic Tile and its Printing Revenue, (US\$, Mn), 2022-2027

Table 36. By Region - Asia Ceramic Tile and its Printing Sales, (M Sqm), 2016-2021

Table 37. By Region - Asia Ceramic Tile and its Printing Sales, (M Sqm), 2022-2027

Table 38. By Country - South America Ceramic Tile and its Printing Revenue, (US\$, Mn), 2016-2021

Table 39. By Country - South America Ceramic Tile and its Printing Revenue, (US\$, Mn), 2022-2027

Table 40. By Country - South America Ceramic Tile and its Printing Sales, (M Sqm), 2016-2021

Table 41. By Country - South America Ceramic Tile and its Printing Sales, (M Sqm), 2022-2027

Table 42. By Country - Middle East & Africa Ceramic Tile and its Printing Revenue, (US\$, Mn), 2016-2021

Table 43. By Country - Middle East & Africa Ceramic Tile and its Printing Revenue, (US\$, Mn), 2022-2027

Table 44. By Country - Middle East & Africa Ceramic Tile and its Printing Sales, (M.



Sqm), 2016-2021

Table 45. By Country - Middle East & Africa Ceramic Tile and its Printing Sales, (M

Sqm), 2022-2027

Table 46. SCG Corporate Summary

Table 47. SCG Ceramic Tile and its Printing Product Offerings

Table 48. SCG Ceramic Tile and its Printing Sales (M Sgm), Revenue (US\$, Mn) and

Average Price (USD/Sqm) (2016-2021)

Table 49. Mohawk Corporate Summary

Table 50. Mohawk Ceramic Tile and its Printing Product Offerings

Table 51. Mohawk Ceramic Tile and its Printing Sales (M Sqm), Revenue (US\$, Mn)

and Average Price (USD/Sqm) (2016-2021)

Table 52. Lamosa Corporate Summary

Table 53. Lamosa Ceramic Tile and its Printing Product Offerings

Table 54. Lamosa Ceramic Tile and its Printing Sales (M Sgm), Revenue (US\$, Mn)

and Average Price (USD/Sqm) (2016-2021)

Table 55. RAK Ceramics Corporate Summary

Table 56. RAK Ceramics Ceramic Tile and its Printing Product Offerings

Table 57. RAK Ceramics Ceramic Tile and its Printing Sales (M Sgm), Revenue (US\$,

Mn) and Average Price (USD/Sqm) (2016-2021)

Table 58. Rovese Corporate Summary

Table 59. Rovese Ceramic Tile and its Printing Product Offerings

Table 60. Rovese Ceramic Tile and its Printing Sales (M Sqm), Revenue (US\$, Mn) and

Average Price (USD/Sqm) (2016-2021)

Table 61. Kajaria Corporate Summary

Table 62. Kajaria Ceramic Tile and its Printing Product Offerings

Table 63. Kajaria Ceramic Tile and its Printing Sales (M Sqm), Revenue (US\$, Mn) and

Average Price (USD/Sqm) (2016-2021)

Table 64. Concorde Corporate Summary

Table 65. Concorde Ceramic Tile and its Printing Product Offerings

Table 66. Concorde Ceramic Tile and its Printing Sales (M Sqm), Revenue (US\$, Mn)

and Average Price (USD/Sqm) (2016-2021)

Table 67. Interceramic Corporate Summary

Table 68. Interceramic Ceramic Tile and its Printing Product Offerings

Table 69. Interceramic Ceramic Tile and its Printing Sales (M Sgm), Revenue (US\$,

Mn) and Average Price (USD/Sqm) (2016-2021)

Table 70. Pamesa Corporate Summary

Table 71. Pamesa Ceramic Tile and its Printing Product Offerings

Table 72. Pamesa Ceramic Tile and its Printing Sales (M Sqm), Revenue (US\$, Mn)

and Average Price (USD/Sqm) (2016-2021)



- Table 73. Casalgrande Padana Corporate Summary
- Table 74. Casalgrande Padana Ceramic Tile and its Printing Product Offerings
- Table 75. Casalgrande Padana Ceramic Tile and its Printing Sales (M Sqm), Revenue

(US\$, Mn) and Average Price (USD/Sqm) (2016-2021)

- Table 76. Iris Ceramica Corporate Summary
- Table 77. Iris Ceramica Ceramic Tile and its Printing Product Offerings
- Table 78. Iris Ceramica Ceramic Tile and its Printing Sales (M Sqm), Revenue (US\$,

Mn) and Average Price (USD/Sqm) (2016-2021)

- Table 79. Florim Corporate Summary
- Table 80. Florim Ceramic Tile and its Printing Product Offerings
- Table 81. Florim Ceramic Tile and its Printing Sales (M Sqm), Revenue (US\$, Mn) and Average Price (USD/Sqm) (2016-2021)
- Table 82. Portobello Corporate Summary
- Table 83. Portobello Ceramic Tile and its Printing Product Offerings
- Table 84. Portobello Ceramic Tile and its Printing Sales (M Sqm), Revenue (US\$, Mn) and Average Price (USD/Sqm) (2016-2021)
- Table 85. Cooperativa Ceramica d'Imola Corporate Summary
- Table 86. Cooperativa Ceramica d'Imola Ceramic Tile and its Printing Product Offerings
- Table 87. Cooperativa Ceramica d'Imola Ceramic Tile and its Printing Sales (M Sqm),

Revenue (US\$, Mn) and Average Price (USD/Sqm) (2016-2021)

- Table 88. Panaria Corporate Summary
- Table 89. Panaria Ceramic Tile and its Printing Product Offerings
- Table 90. Panaria Ceramic Tile and its Printing Sales (M Sqm), Revenue (US\$, Mn) and Average Price (USD/Sqm) (2016-2021)
- Table 91. Keraben Corporate Summary
- Table 92. Keraben Ceramic Tile and its Printing Product Offerings
- Table 93. Keraben Ceramic Tile and its Printing Sales (M Sqm), Revenue (US\$, Mn) and Average Price (USD/Sqm) (2016-2021)
- Table 94. Guangdong Dongpeng Corporate Summary
- Table 95. Guangdong Dongpeng Ceramic Tile and its Printing Product Offerings
- Table 96. Guangdong Dongpeng Ceramic Tile and its Printing Sales (M Sqm), Revenue
- (US\$, Mn) and Average Price (USD/Sqm) (2016-2021)
- Table 97. Marco Polo Corporate Summary
- Table 98. Marco Polo Ceramic Tile and its Printing Product Offerings
- Table 99. Marco Polo Ceramic Tile and its Printing Sales (M Sqm), Revenue (US\$, Mn) and Average Price (USD/Sqm) (2016-2021)
- Table 100. Jinduo Corporate Summary
- Table 101. Jinduo Ceramic Tile and its Printing Product Offerings



Table 102. Jinduo Ceramic Tile and its Printing Sales (M Sqm), Revenue (US\$, Mn) and Average Price (USD/Sqm) (2016-2021)

Table 103. Nabel Corporate Summary

Table 104. Nabel Ceramic Tile and its Printing Product Offerings

Table 105. Nabel Ceramic Tile and its Printing Sales (M Sqm), Revenue (US\$, Mn) and Average Price (USD/Sqm) (2016-2021)

Table 106. Newpearl Corporate Summary

Table 107. Newpearl Ceramic Tile and its Printing Product Offerings

Table 108. Newpearl Ceramic Tile and its Printing Sales (M Sqm), Revenue (US\$, Mn) and Average Price (USD/Sqm) (2016-2021)

Table 109. Xinzhongyuan Corporate Summary

Table 110. Xinzhongyuan Ceramic Tile and its Printing Product Offerings

Table 111. Xinzhongyuan Ceramic Tile and its Printing Sales (M Sqm), Revenue (US\$,

Mn) and Average Price (USD/Sqm) (2016-2021)

Table 112. Sanfi Corporate Summary

Table 113. Sanfi Ceramic Tile and its Printing Product Offerings

Table 114. Sanfi Ceramic Tile and its Printing Sales (M Sqm), Revenue (US\$, Mn) and Average Price (USD/Sqm) (2016-2021)

Table 115. Guangdong BODE Corporate Summary

Table 116. Guangdong BODE Ceramic Tile and its Printing Product Offerings

Table 117. Guangdong BODE Ceramic Tile and its Printing Sales (M Sgm), Revenue

(US\$, Mn) and Average Price (USD/Sqm) (2016-2021)

Table 118. Tidiy Corporate Summary

Table 119. Tidiy Ceramic Tile and its Printing Product Offerings

Table 120. Tidiy Ceramic Tile and its Printing Sales (M Sqm), Revenue (US\$, Mn) and Average Price (USD/Sqm) (2016-2021)

Table 121. Guangdong Jiajun Corporate Summary

Table 122. Guangdong Jiajun Ceramic Tile and its Printing Product Offerings

Table 123. Guangdong Jiajun Ceramic Tile and its Printing Sales (M Sqm), Revenue

(US\$, Mn) and Average Price (USD/Sqm) (2016-2021)

Table 124. Eagle Corporate Summary

Table 125. Eagle Ceramic Tile and its Printing Product Offerings

Table 126. Eagle Ceramic Tile and its Printing Sales (M Sqm), Revenue (US\$, Mn) and Average Price (USD/Sqm) (2016-2021)

Table 127. Monalisa Corporate Summary

Table 128. Monalisa Ceramic Tile and its Printing Product Offerings

Table 129. Monalisa Ceramic Tile and its Printing Sales (M Sqm), Revenue (US\$, Mn) and Average Price (USD/Sqm) (2016-2021)

Table 130. Guangdong Winto Corporate Summary



- Table 131. Guangdong Winto Ceramic Tile and its Printing Product Offerings
- Table 132. Guangdong Winto Ceramic Tile and its Printing Sales (M Sqm), Revenue
- (US\$, Mn) and Average Price (USD/Sqm) (2016-2021)
- Table 133. Champion Corporate Summary
- Table 134. Champion Ceramic Tile and its Printing Product Offerings
- Table 135. Champion Ceramic Tile and its Printing Sales (M Sqm), Revenue (US\$, Mn) and Average Price (USD/Sqm) (2016-2021)
- Table 136. Ceramic Tile and its Printing Production Capacity (M Sqm) of Key Manufacturers in Global Market, 2019-2021 (M Sqm)
- Table 137. Global Ceramic Tile and its Printing Capacity Market Share of Key Manufacturers, 2019-2021
- Table 138. Global Ceramic Tile and its Printing Production by Region, 2016-2021 (M Sqm)
- Table 139. Global Ceramic Tile and its Printing Production by Region, 2022-2027 (M Sqm)
- Table 140. Ceramic Tile and its Printing Market Opportunities & Trends in Global Market
- Table 141. Ceramic Tile and its Printing Market Drivers in Global Market
- Table 142. Ceramic Tile and its Printing Market Restraints in Global Market
- Table 143. Ceramic Tile and its Printing Raw Materials
- Table 144. Ceramic Tile and its Printing Raw Materials Suppliers in Global Market
- Table 145. Typical Ceramic Tile and its Printing Downstream
- Table 146. Ceramic Tile and its Printing Downstream Clients in Global Market
- Table 147. Ceramic Tile and its Printing Distributors and Sales Agents in Global Market



List Of Figures

LIST OF FIGURES

- Figure 1. Ceramic Tile and its Printing Segment by Type
- Figure 2. Ceramic Tile and its Printing Segment by Application
- Figure 3. Global Ceramic Tile and its Printing Market Overview: 2020
- Figure 4. Key Caveats
- Figure 5. Global Ceramic Tile and its Printing Market Size: 2021 VS 2027 (US\$, Mn)
- Figure 6. Global Ceramic Tile and its Printing Revenue, 2016-2027 (US\$, Mn)
- Figure 7. Ceramic Tile and its Printing Sales in Global Market: 2016-2027 (M Sqm)
- Figure 8. The Top 3 and 5 Players Market Share by Ceramic Tile and its Printing Revenue in 2020
- Figure 9. By Type Global Ceramic Tile and its Printing Sales Market Share, 2016-2027
- Figure 10. By Type Global Ceramic Tile and its Printing Revenue Market Share, 2016-2027
- Figure 11. By Type Global Ceramic Tile and its Printing Price (USD/Sqm), 2016-2027
- Figure 12. By Application Global Ceramic Tile and its Printing Sales Market Share, 2016-2027
- Figure 13. By Application Global Ceramic Tile and its Printing Revenue Market Share, 2016-2027
- Figure 14. By Application Global Ceramic Tile and its Printing Price (USD/Sqm), 2016-2027
- Figure 15. By Region Global Ceramic Tile and its Printing Sales Market Share, 2016-2027
- Figure 16. By Region Global Ceramic Tile and its Printing Revenue Market Share, 2016-2027
- Figure 17. By Country North America Ceramic Tile and its Printing Revenue Market Share, 2016-2027
- Figure 18. By Country North America Ceramic Tile and its Printing Sales Market Share, 2016-2027
- Figure 19. US Ceramic Tile and its Printing Revenue, (US\$, Mn), 2016-2027
- Figure 20. Canada Ceramic Tile and its Printing Revenue, (US\$, Mn), 2016-2027
- Figure 21. Mexico Ceramic Tile and its Printing Revenue, (US\$, Mn), 2016-2027
- Figure 22. By Country Europe Ceramic Tile and its Printing Revenue Market Share, 2016-2027
- Figure 23. By Country Europe Ceramic Tile and its Printing Sales Market Share, 2016-2027
- Figure 24. Germany Ceramic Tile and its Printing Revenue, (US\$, Mn), 2016-2027



- Figure 25. France Ceramic Tile and its Printing Revenue, (US\$, Mn), 2016-2027
- Figure 26. U.K. Ceramic Tile and its Printing Revenue, (US\$, Mn), 2016-2027
- Figure 27. Italy Ceramic Tile and its Printing Revenue, (US\$, Mn), 2016-2027
- Figure 28. Russia Ceramic Tile and its Printing Revenue, (US\$, Mn), 2016-2027
- Figure 29. Nordic Countries Ceramic Tile and its Printing Revenue, (US\$, Mn), 2016-2027
- Figure 30. Benelux Ceramic Tile and its Printing Revenue, (US\$, Mn), 2016-2027
- Figure 31. By Region Asia Ceramic Tile and its Printing Revenue Market Share, 2016-2027
- Figure 32. By Region Asia Ceramic Tile and its Printing Sales Market Share, 2016-2027
- Figure 33. China Ceramic Tile and its Printing Revenue, (US\$, Mn), 2016-2027
- Figure 34. Japan Ceramic Tile and its Printing Revenue, (US\$, Mn), 2016-2027
- Figure 35. South Korea Ceramic Tile and its Printing Revenue, (US\$, Mn), 2016-2027
- Figure 36. Southeast Asia Ceramic Tile and its Printing Revenue, (US\$, Mn), 2016-2027
- Figure 37. India Ceramic Tile and its Printing Revenue, (US\$, Mn), 2016-2027
- Figure 38. By Country South America Ceramic Tile and its Printing Revenue Market Share, 2016-2027
- Figure 39. By Country South America Ceramic Tile and its Printing Sales Market Share, 2016-2027
- Figure 40. Brazil Ceramic Tile and its Printing Revenue, (US\$, Mn), 2016-2027
- Figure 41. Argentina Ceramic Tile and its Printing Revenue, (US\$, Mn), 2016-2027
- Figure 42. By Country Middle East & Africa Ceramic Tile and its Printing Revenue Market Share, 2016-2027
- Figure 43. By Country Middle East & Africa Ceramic Tile and its Printing Sales Market Share, 2016-2027
- Figure 44. Turkey Ceramic Tile and its Printing Revenue, (US\$, Mn), 2016-2027
- Figure 45. Israel Ceramic Tile and its Printing Revenue, (US\$, Mn), 2016-2027
- Figure 46. Saudi Arabia Ceramic Tile and its Printing Revenue, (US\$, Mn), 2016-2027
- Figure 47. UAE Ceramic Tile and its Printing Revenue, (US\$, Mn), 2016-2027
- Figure 48. Global Ceramic Tile and its Printing Production Capacity (M Sqm), 2016-2027
- Figure 49. The Percentage of Production Ceramic Tile and its Printing by Region, 2020 VS 2027
- Figure 50. Ceramic Tile and its Printing Industry Value Chain
- Figure 51. Marketing Channels



I would like to order

Product name: Ceramic Tile and its Printing Market - Global Outlook and Forecast 2021-2027

Product link: https://marketpublishers.com/r/CB46B7B0C630EN.html

Price: US\$ 3,250.00 (Single User License / Electronic Delivery)

If you want to order Corporate License or Hard Copy, please, contact our Customer

Service:

info@marketpublishers.com

Payment

To pay by Credit Card (Visa, MasterCard, American Express, PayPal), please, click button on product page https://marketpublishers.com/r/CB46B7B0C630EN.html

To pay by Wire Transfer, please, fill in your contact details in the form below:

First name:	
Last name:	
Email:	
Company:	
Address:	
City:	
Zip code:	
Country:	
Tel:	
Fax:	
Your message:	
	**All fields are required
	Custumer signature

Please, note that by ordering from marketpublishers.com you are agreeing to our Terms & Conditions at https://marketpublishers.com/docs/terms.html

To place an order via fax simply print this form, fill in the information below and fax the completed form to +44 20 7900 3970