

Global Saas-based Enterprise Resource Planning Market Growth (Status and Outlook) 2020-2025

https://marketpublishers.com/r/SCCA370DD648EN.html

Date: December 2020

Pages: 139

Price: US\$ 3,660.00 (Single User License)

ID: SCCA370DD648EN

Abstracts

The report requires updating with new data and is sent in 48 hours after order is placed.

According to this study, over the next five years the Saas-based Enterprise Resource Planning market will register a xx%% CAGR in terms of revenue, the global market size will reach \$ xx million by 2025, from \$ xx million in 2019. In particular, this report presents the global revenue market share of key companies in Saas-based Enterprise Resource Planning business, shared in Chapter 3.

This report presents a comprehensive overview, market shares, and growth opportunities of Saas-based Enterprise Resource Planning market by product type, application, key manufacturers and key regions and countries.

This study specially analyses the impact of Covid-19 outbreak on the Saas-based Enterprise Resource Planning, covering the supply chain analysis, impact assessment to the Saas-based Enterprise Resource Planning market size growth rate in several scenarios, and the measures to be undertaken by Saas-based Enterprise Resource Planning companies in response to the COVID-19 epidemic.

Segmentation by type: breakdown data from 2015 to 2020 in Section 2.3; and forecast to 2025 in section 10.7.

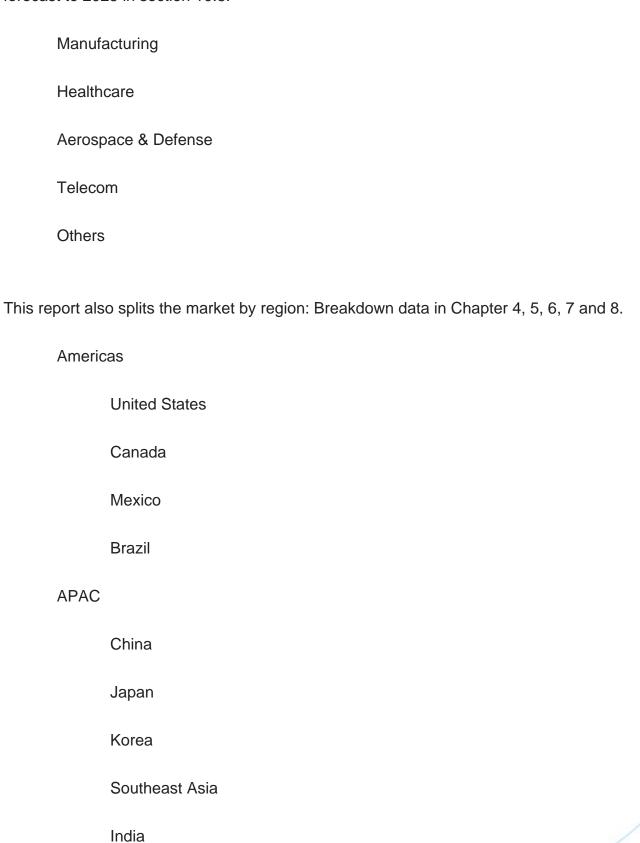
Finance ERP

HR ERP

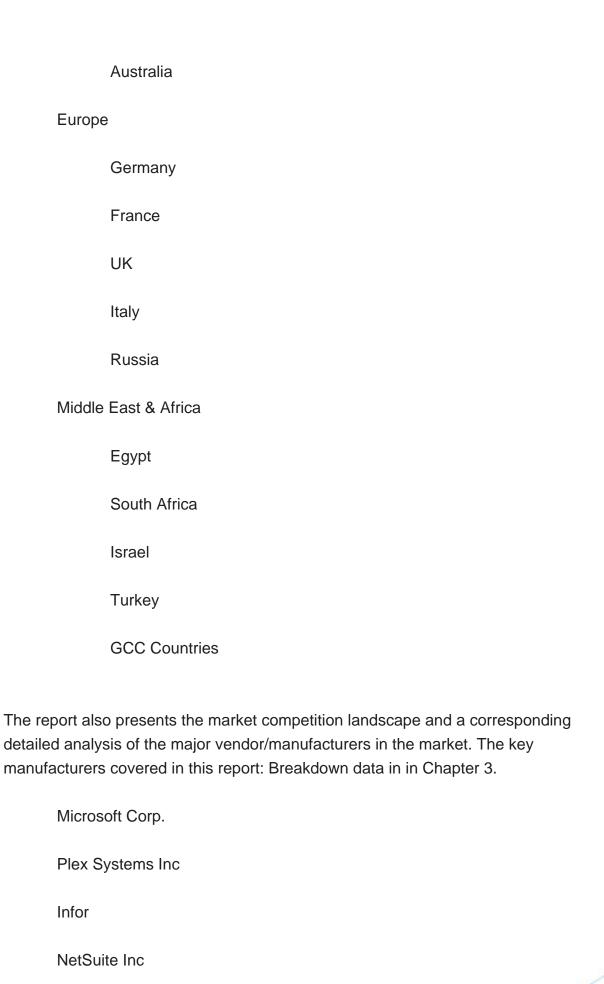
Supply Chain ERP



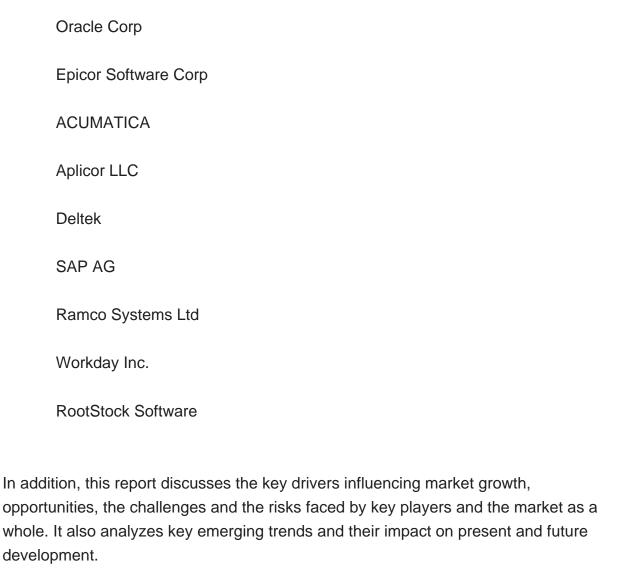
Segmentation by application: breakdown data from 2015 to 2020, in Section 2.4; and forecast to 2025 in section 10.8.











Research objectives

To study and analyze the global Saas-based Enterprise Resource Planning market size by key regions/countries, type and application, history data from 2015 to 2019, and forecast to 2025.

To understand the structure of Saas-based Enterprise Resource Planning market by identifying its various subsegments.

Focuses on the key global Saas-based Enterprise Resource Planning players, to define, describe and analyze the value, market share, market competition landscape, SWOT analysis and development plans in next few years.

To analyze the Saas-based Enterprise Resource Planning with respect to



individual growth trends, future prospects, and their contribution to the total market.

To share detailed information about the key factors influencing the growth of the market (growth potential, opportunities, drivers, industry-specific challenges and risks).

To project the size of Saas-based Enterprise Resource Planning submarkets, with respect to key regions (along with their respective key countries).

To analyze competitive developments such as expansions, agreements, new product launches and acquisitions in the market.

To strategically profile the key players and comprehensively analyze their growth strategies.



Contents

1 SCOPE OF THE REPORT

- 1.1 Market Introduction
- 1.2 Research Objectives
- 1.3 Years Considered
- 1.4 Market Research Methodology
- 1.5 Economic Indicators
- 1.6 Currency Considered

2 EXECUTIVE SUMMARY

- 2.1 World Market Overview
 - 2.1.1 Global Saas-based Enterprise Resource Planning Market Size 2015-2025
 - 2.1.2 Saas-based Enterprise Resource Planning Market Size CAGR by Region
- 2.2 Saas-based Enterprise Resource Planning Segment by Type
 - 2.2.1 Finance ERP
 - 2.2.2 Finance ERP
 - 2.2.3 Supply Chain ERP
- 2.3 Saas-based Enterprise Resource Planning Market Size by Type
- 2.3.1 Global Saas-based Enterprise Resource Planning Market Size Market Share by Type (2015-2020)
- 2.3.2 Global Saas-based Enterprise Resource Planning Market Size Growth Rate by Type (2015-2020)
- 2.4 Saas-based Enterprise Resource Planning Segment by Application
 - 2.4.1 Manufacturing
 - 2.4.2 Healthcare
 - 2.4.3 Aerospace & Defense
 - 2.4.4 Telecom
 - 2.4.5 Others
- 2.5 Saas-based Enterprise Resource Planning Market Size by Application
- 2.5.1 Global Saas-based Enterprise Resource Planning Market Size Market Share by Application (2015-2020)
- 2.5.2 Global Saas-based Enterprise Resource Planning Market Size Growth Rate by Application (2015-2020)

3 GLOBAL SAAS-BASED ENTERPRISE RESOURCE PLANNING BY PLAYERS



- 3.1 Global Saas-based Enterprise Resource Planning Market Size Market Share by Players
- 3.1.1 Global Saas-based Enterprise Resource Planning Market Size by Players (2018-2020)
- 3.1.2 Global Saas-based Enterprise Resource Planning Market Size Market Share by Players (2018-2020)
- 3.2 Global Saas-based Enterprise Resource Planning Key Players Head office and Products Offered
- 3.3 Market Concentration Rate Analysis
 - 3.3.1 Competition Landscape Analysis
 - 3.3.2 Concentration Ratio (CR3, CR5 and CR10) (2018-2020)
- 3.4 New Products and Potential Entrants
- 3.5 Mergers & Acquisitions, Expansion

4 SAAS-BASED ENTERPRISE RESOURCE PLANNING BY REGIONS

- 4.1 Saas-based Enterprise Resource Planning Market Size by Regions
- 4.2 Americas Saas-based Enterprise Resource Planning Market Size Growth
- 4.3 APAC Saas-based Enterprise Resource Planning Market Size Growth
- 4.4 Europe Saas-based Enterprise Resource Planning Market Size Growth
- 4.5 Middle East & Africa Saas-based Enterprise Resource Planning Market Size Growth

5 AMERICAS

- 5.1 Americas Saas-based Enterprise Resource Planning Market Size by Countries
- 5.2 Americas Saas-based Enterprise Resource Planning Market Size by Type
- 5.3 Americas Saas-based Enterprise Resource Planning Market Size by Application
- 5.4 United States
- 5.5 Canada
- 5.6 Mexico
- 5.7 Key Economic Indicators of Few Americas Countries

6 APAC

- 6.1 APAC Saas-based Enterprise Resource Planning Market Size by Regions
- 6.2 APAC Saas-based Enterprise Resource Planning Market Size by Type
- 6.3 APAC Saas-based Enterprise Resource Planning Market Size by Application
- 6.4 China
- 6.5 Japan



- 6.6 Korea
- 6.7 Southeast Asia
- 6.8 India
- 6.9 Australia
- 6.10 Key Economic Indicators of Few APAC Regions

7 EUROPE

- 7.1 Europe Saas-based Enterprise Resource Planning by Countries
- 7.2 Europe Saas-based Enterprise Resource Planning Market Size by Type
- 7.3 Europe Saas-based Enterprise Resource Planning Market Size by Application
- 7.4 Germany
- 7.5 France
- 7.6 UK
- 7.7 Italy
- 7.8 Russia
- 7.9 Key Economic Indicators of Few Europe Countries

8 MIDDLE EAST & AFRICA

- 8.1 Middle East & Africa Saas-based Enterprise Resource Planning by Countries
- 8.2 Middle East & Africa Saas-based Enterprise Resource Planning Market Size by Type
- 8.3 Middle East & Africa Saas-based Enterprise Resource Planning Market Size by Application
- 8.4 Egypt
- 8.5 South Africa
- 8.6 Israel
- 8.7 Turkey
- 8.8 GCC Countries

9 MARKET DRIVERS, CHALLENGES AND TRENDS

- 9.1 Market Drivers and Impact
 - 9.1.1 Growing Demand from Key Regions
 - 9.1.2 Growing Demand from Key Applications and Potential Industries
- 9.2 Market Challenges and Impact
- 9.3 Market Trends



10 GLOBAL SAAS-BASED ENTERPRISE RESOURCE PLANNING MARKET FORECAST

- 10.1 Global Saas-based Enterprise Resource Planning Market Size Forecast (2021-2025)
- 10.2 Global Saas-based Enterprise Resource Planning Forecast by Regions 10.2.1 Global Saas-based Enterprise Resource Planning Forecast by Regions (2021-2025)
 - 10.2.2 Americas Market Forecast
 - 10.2.3 APAC Market Forecast
 - 10.2.4 Europe Market Forecast
 - 10.2.5 Middle East & Africa Market Forecast
- 10.3 Americas Forecast by Countries
 - 10.3.1 United States Market Forecast
 - 10.3.2 Canada Market Forecast
 - 10.3.3 Mexico Market Forecast
 - 10.3.4 Brazil Market Forecast
- 10.4 APAC Forecast by Countries
 - 10.4.1 China Market Forecast
 - 10.4.2 Japan Market Forecast
 - 10.4.3 Korea Market Forecast
 - 10.4.4 Southeast Asia Market Forecast
 - 10.4.5 India Market Forecast
- 10.4.6 Australia Market Forecast
- 10.5 Europe Forecast by Countries
 - 10.5.1 Germany Market Forecast
 - 10.5.2 France Market Forecast
 - 10.5.3 UK Market Forecast
- 10.5.4 Italy Market Forecast
- 10.5.5 Russia Market Forecast
- 10.5.6 Spain Market Forecast
- 10.6 Middle East & Africa Forecast by Countries
 - 10.6.1 Egypt Market Forecast
 - 10.6.2 South Africa Market Forecast
 - 10.6.3 Israel Market Forecast
 - 10.6.4 Turkey Market Forecast
- 10.6.5 GCC Countries Market Forecast
- 10.7 Global Saas-based Enterprise Resource Planning Forecast by Type
- 10.8 Global Saas-based Enterprise Resource Planning Forecast by Application



11 KEY PLAYERS ANALYSIS

- 11.1 Microsoft Corp.
 - 11.1.1 Company Details
 - 11.1.2 Saas-based Enterprise Resource Planning Product Offered
- 11.1.3 Microsoft Corp. Saas-based Enterprise Resource Planning Revenue, Gross Margin and Market Share (2018-2020)
 - 11.1.4 Main Business Overview
 - 11.1.5 Microsoft Corp. News
- 11.2 Plex Systems Inc
 - 11.2.1 Company Details
 - 11.2.2 Saas-based Enterprise Resource Planning Product Offered
- 11.2.3 Plex Systems Inc Saas-based Enterprise Resource Planning Revenue, Gross Margin and Market Share (2018-2020)
 - 11.2.4 Main Business Overview
 - 11.2.5 Plex Systems Inc News
- 11.3 Infor
 - 11.3.1 Company Details
 - 11.3.2 Saas-based Enterprise Resource Planning Product Offered
- 11.3.3 Infor Saas-based Enterprise Resource Planning Revenue, Gross Margin and Market Share (2018-2020)
 - 11.3.4 Main Business Overview
 - 11.3.5 Infor News
- 11.4 NetSuite Inc
 - 11.4.1 Company Details
 - 11.4.2 Saas-based Enterprise Resource Planning Product Offered
 - 11.4.3 NetSuite Inc Saas-based Enterprise Resource Planning Revenue, Gross
- Margin and Market Share (2018-2020)
 - 11.4.4 Main Business Overview
- 11.4.5 NetSuite Inc News
- 11.5 Oracle Corp
 - 11.5.1 Company Details
 - 11.5.2 Saas-based Enterprise Resource Planning Product Offered
 - 11.5.3 Oracle Corp Saas-based Enterprise Resource Planning Revenue, Gross
- Margin and Market Share (2018-2020)
 - 11.5.4 Main Business Overview
 - 11.5.5 Oracle Corp News
- 11.6 Epicor Software Corp



- 11.6.1 Company Details
- 11.6.2 Saas-based Enterprise Resource Planning Product Offered
- 11.6.3 Epicor Software Corp Saas-based Enterprise Resource Planning Revenue,

Gross Margin and Market Share (2018-2020)

- 11.6.4 Main Business Overview
- 11.6.5 Epicor Software Corp News
- 11.7 ACUMATICA
 - 11.7.1 Company Details
 - 11.7.2 Saas-based Enterprise Resource Planning Product Offered
- 11.7.3 ACUMATICA Saas-based Enterprise Resource Planning Revenue, Gross

Margin and Market Share (2018-2020)

- 11.7.4 Main Business Overview
- 11.7.5 ACUMATICA News
- 11.8 Aplicor LLC
 - 11.8.1 Company Details
 - 11.8.2 Saas-based Enterprise Resource Planning Product Offered
- 11.8.3 Aplicor LLC Saas-based Enterprise Resource Planning Revenue, Gross Margin and Market Share (2018-2020)
 - 11.8.4 Main Business Overview
 - 11.8.5 Aplicor LLC News
- 11.9 Deltek
 - 11.9.1 Company Details
 - 11.9.2 Saas-based Enterprise Resource Planning Product Offered
- 11.9.3 Deltek Saas-based Enterprise Resource Planning Revenue, Gross Margin and Market Share (2018-2020)
 - 11.9.4 Main Business Overview
 - 11.9.5 Deltek News
- 11.10 SAP AG
 - 11.10.1 Company Details
 - 11.10.2 Saas-based Enterprise Resource Planning Product Offered
- 11.10.3 SAP AG Saas-based Enterprise Resource Planning Revenue, Gross Margin and Market Share (2018-2020)
 - 11.10.4 Main Business Overview
 - 11.10.5 SAP AG News
- 11.11 Ramco Systems Ltd
- 11.12 Workday Inc.
- 11.13 RootStock Software

12 RESEARCH FINDINGS AND CONCLUSION







List Of Tables

LIST OF TABLES

- Table 1. Research Methodology
- Table 2. Data Source
- Table 3. Saas-based Enterprise Resource Planning Market Size CAGR by Region 2015-2025 (\$ Millions)
- Table 4. Major Players of Finance ERP
- Table 5. Major Players of HR ERP
- Table 6. Major Players of Supply Chain ERP
- Table 7. Saas-based Enterprise Resource Planning Market Size by Type (2014-2019) (\$ Millions)
- Table 8. Global Saas-based Enterprise Resource Planning Market Size Market Share by Type (2015-2020)
- Table 9. Global Saas-based Enterprise Resource Planning Market Size by Application (2015-2020) (\$ Millions)
- Table 10. Global Saas-based Enterprise Resource Planning Market Size Market Share by Application (2015-2020)
- Table 11. Global Saas-based Enterprise Resource Planning Revenue by Players (2018-2020) (\$ Millions)
- Table 12. Global Saas-based Enterprise Resource Planning Revenue Market Share by Players (2018-2020)
- Table 13. Global Saas-based Enterprise Resource Planning Key Players Head office and Products Offered
- Table 14. Saas-based Enterprise Resource Planning Concentration Ratio (CR3, CR5 and CR10) (2018-2020)
- Table 15. New Products and Potential Entrants
- Table 16. Mergers & Acquisitions, Expansion
- Table 17. Global Saas-based Enterprise Resource Planning Market Size by Regions 2015-2020 (\$ Millions)
- Table 18. Global Saas-based Enterprise Resource Planning Market Size Market Share by Regions 2015-2020
- Table 19. Americas Saas-based Enterprise Resource Planning Market Size by Countries (2015-2020) (\$ Millions)
- Table 20. Americas Saas-based Enterprise Resource Planning Market Size Market Share by Countries (2015-2020)
- Table 21. Americas Saas-based Enterprise Resource Planning Market Size by Type (2015-2020) (\$ Millions)



- Table 22. Americas Saas-based Enterprise Resource Planning Market Size Market Share by Type (2015-2020)
- Table 23. Americas Saas-based Enterprise Resource Planning Market Size by Application (2015-2020) (\$ Millions)
- Table 24. Americas Saas-based Enterprise Resource Planning Market Size Market Share by Application (2015-2020)
- Table 25. APAC Saas-based Enterprise Resource Planning Market Size by Regions (2015-2020) (\$ Millions)
- Table 26. APAC Saas-based Enterprise Resource Planning Market Size Market Share by Regions (2015-2020)
- Table 27. APAC Saas-based Enterprise Resource Planning Market Size by Type (2015-2020) (\$ Millions)
- Table 28. APAC Saas-based Enterprise Resource Planning Market Size Market Share by Type (2015-2020)
- Table 29. APAC Saas-based Enterprise Resource Planning Market Size by Application (2015-2020) (\$ Millions)
- Table 30. APAC Saas-based Enterprise Resource Planning Market Size Market Share by Application (2015-2020)
- Table 31. Europe Saas-based Enterprise Resource Planning Market Size by Countries (2015-2020) (\$ Millions)
- Table 32. Europe Saas-based Enterprise Resource Planning Market Size Market Share by Countries (2015-2020)
- Table 33. Europe Saas-based Enterprise Resource Planning Market Size by Type (2015-2020) (\$ Millions)
- Table 34. Europe Saas-based Enterprise Resource Planning Market Size Market Share by Type (2015-2020)
- Table 35. Europe Saas-based Enterprise Resource Planning Market Size by Application (2015-2020) (\$ Millions)
- Table 36. Europe Saas-based Enterprise Resource Planning Market Size Market Share by Application (2015-2020)
- Table 37. Middle East & Africa Saas-based Enterprise Resource Planning Market Size by Countries (2015-2020) (\$ Millions)
- Table 38. Middle East & Africa Saas-based Enterprise Resource Planning Market Size Market Share by Countries (2015-2020)
- Table 39. Middle East & Africa Saas-based Enterprise Resource Planning Market Size by Type (2015-2020) (\$ Millions)
- Table 40. Middle East & Africa Saas-based Enterprise Resource Planning Market Size Market Share by Type (2015-2020)
- Table 41. Middle East & Africa Saas-based Enterprise Resource Planning Market Size



by Application (2015-2020) (\$ Millions)

Table 42. Middle East & Africa Saas-based Enterprise Resource Planning Market Size Market Share by Application (2015-2020)

Table 43. Key and Potential Regions of Saas-based Enterprise Resource Planning

Table 44. Key Application and Potential Industries of Saas-based Enterprise Resource Planning

Table 45. Key Challenges of Saas-based Enterprise Resource Planning

Table 46. Key Trends of Saas-based Enterprise Resource Planning

Table 47. Global Saas-based Enterprise Resource Planning Market Size Forecast by Regions (2021-2025) (\$ Millions)

Table 48. Global Saas-based Enterprise Resource Planning Market Size Market Share Forecast by Regions

Table 49. Global Saas-based Enterprise Resource Planning Market Size Forecast by Type (2021-2025) (\$ Millions)

Table 50. Global Saas-based Enterprise Resource Planning Market Size Market Share Forecast by Type (2021-2025)

Table 51. Global Saas-based Enterprise Resource Planning Market Size Forecast by Application (2021-2025) (\$ Millions)

Table 52. Global Saas-based Enterprise Resource Planning Market Size Market Share Forecast by Application (2021-2025)

Table 53. Microsoft Corp. Details, Company Total Revenue (in \$ million), Head Office, Saas-based Enterprise Resource Planning Major Market Areas and Its Competitors

Table 54. Microsoft Corp. Saas-based Enterprise Resource Planning Product Offered

Table 55. Microsoft Corp. Saas-based Enterprise Resource Planning Revenue and Gross Margin (2018-2020E)

Table 56. Microsoft Corp. Main Business

Table 57. Microsoft Corp. Latest Developments

Table 58. Plex Systems Inc Details, Company Total Revenue (in \$ million), Head Office,

Saas-based Enterprise Resource Planning Major Market Areas and Its Competitors

Table 59. Plex Systems Inc Saas-based Enterprise Resource Planning Product Offered

Table 60. Plex Systems Inc Main Business

Table 61. Plex Systems Inc Saas-based Enterprise Resource Planning Revenue and Gross Margin (2018-2020E)

Table 62. Plex Systems Inc Latest Developments

Table 63. Infor Details, Company Total Revenue (in \$ million), Head Office, Saas-based Enterprise Resource Planning Major Market Areas and Its Competitors

Table 64. Infor Saas-based Enterprise Resource Planning Product Offered

Table 65. Infor Main Business

Table 66. Infor Saas-based Enterprise Resource Planning Revenue and Gross Margin



(2018-2020E)

Table 67. Infor Latest Developments

Table 68. NetSuite Inc Details, Company Total Revenue (in \$ million), Head Office,

Saas-based Enterprise Resource Planning Major Market Areas and Its Competitors

Table 69. NetSuite Inc Saas-based Enterprise Resource Planning Product Offered

Table 70. NetSuite Inc Main Business

Table 71. NetSuite Inc Saas-based Enterprise Resource Planning Revenue and Gross Margin (2018-2020E)

Table 72. NetSuite Inc Latest Developments

Table 73. Oracle Corp Details, Company Total Revenue (in \$ million), Head Office,

Saas-based Enterprise Resource Planning Major Market Areas and Its Competitors

Table 74. Oracle Corp Saas-based Enterprise Resource Planning Product Offered

Table 75. Oracle Corp Main Business

Table 76. Oracle Corp Saas-based Enterprise Resource Planning Revenue and Gross Margin (2018-2020E)

Table 77. Oracle Corp Latest Developments

Table 78. Epicor Software Corp Details, Company Total Revenue (in \$ million), Head Office, Saas-based Enterprise Resource Planning Major Market Areas and Its Competitors

Table 79. Epicor Software Corp Saas-based Enterprise Resource Planning Product Offered

Table 80. Epicor Software Corp Main Business

Table 81. Epicor Software Corp Saas-based Enterprise Resource Planning Revenue and Gross Margin (2018-2020E)

Table 82. Epicor Software Corp Latest Developments

Table 83. ACUMATICA Details, Company Total Revenue (in \$ million), Head Office,

Saas-based Enterprise Resource Planning Major Market Areas and Its Competitors

Table 84. ACUMATICA Saas-based Enterprise Resource Planning Product Offered

Table 85. ACUMATICA Main Business

Table 86. ACUMATICA Saas-based Enterprise Resource Planning Revenue and Gross Margin (2018-2020E)

Table 87. ACUMATICA Latest Developments

Table 88. Aplicor LLC Details, Company Total Revenue (in \$ million), Head Office, Saas-

based Enterprise Resource Planning Major Market Areas and Its Competitors

Table 89. Aplicor LLC Saas-based Enterprise Resource Planning Product Offered

Table 90. Aplicor LLC Main Business

Table 91. Aplicor LLC Saas-based Enterprise Resource Planning Revenue and Gross Margin (2018-2020E)

Table 92. Aplicor LLC Latest Developments



Table 93. Deltek Details, Company Total Revenue (in \$ million), Head Office, Saas-

based Enterprise Resource Planning Major Market Areas and Its Competitors

Table 94. Deltek Saas-based Enterprise Resource Planning Product Offered

Table 95. Deltek Main Business

Table 96. Deltek Saas-based Enterprise Resource Planning Revenue and Gross Margin (2018-2020E)

Table 97. Deltek Latest Developments

Table 98. SAP AG Details, Company Total Revenue (in \$ million), Head Office, Saas-

based Enterprise Resource Planning Major Market Areas and Its Competitors

Table 99. SAP AG Saas-based Enterprise Resource Planning Product Offered

Table 100. SAP AG Main Business

Table 101. SAP AG Saas-based Enterprise Resource Planning Revenue and Gross Margin (2018-2020E)

Table 102. SAP AG Latest Developments

Table 103. Ramco Systems Ltd Details, Company Total Revenue (in \$ million), Head Office, Saas-based Enterprise Resource Planning Major Market Areas and Its Competitors

Table 104. Workday Inc. Details, Company Total Revenue (in \$ million), Head Office, Saas-based Enterprise Resource Planning Major Market Areas and Its Competitors Table 105. RootStock Software Details, Company Total Revenue (in \$ million), Head Office, Saas-based Enterprise Resource Planning Major Market Areas and Its Competitors



List Of Figures

LIST OF FIGURES

- Figure 1. Saas-based Enterprise Resource Planning Report Years Considered
- Figure 2. Market Research Methodology
- Figure 3. Global Saas-based Enterprise Resource Planning Market Size Growth Rate 2015-2025 (\$ Millions)
- Figure 4. Global Saas-based Enterprise Resource Planning Market Size Market Share by Type (2015-2020)
- Figure 5. Global Finance ERP Market Size Growth Rate
- Figure 6. Global HR ERP Market Size Growth Rate
- Figure 7. Global Supply Chain ERP Market Size Growth Rate
- Figure 8. Saas-based Enterprise Resource Planning in Manufacturing
- Figure 9. Global Saas-based Enterprise Resource Planning Market: Manufacturing (2015-2020) (\$ Millions)
- Figure 10. Saas-based Enterprise Resource Planning in Healthcare
- Figure 11. Global Saas-based Enterprise Resource Planning Market: Healthcare (2015-2020) (\$ Millions)
- Figure 12. Saas-based Enterprise Resource Planning in Aerospace & Defense
- Figure 13. Global Saas-based Enterprise Resource Planning Market: Aerospace & Defense (2015-2020) (\$ Millions)
- Figure 14. Global Aerospace & Defense YoY Growth (\$ Millions)
- Figure 15. Saas-based Enterprise Resource Planning in Telecom
- Figure 16. Global Saas-based Enterprise Resource Planning Market: Telecom (2015-2020) (\$ Millions)
- Figure 17. Global Telecom YoY Growth (\$ Millions)
- Figure 18. Saas-based Enterprise Resource Planning in Others
- Figure 19. Global Saas-based Enterprise Resource Planning Market: Others (2015-2020) (\$ Millions)
- Figure 20. Global Others YoY Growth (\$ Millions)
- Figure 21. Global Saas-based Enterprise Resource Planning Market Size Market Share by Application in 2019
- Figure 22. Global Saas-based Enterprise Resource Planning Market Size Market Share by Regions 2015-2020
- Figure 23. Americas Saas-based Enterprise Resource Planning Market Size 2015-2020 (\$ Millions)
- Figure 24. APAC Saas-based Enterprise Resource Planning Market Size 2015-2020 (\$ Millions)



Figure 25. Europe Saas-based Enterprise Resource Planning Market Size 2015-2020 (\$ Millions)

Figure 26. Middle East & Africa Saas-based Enterprise Resource Planning Market Size 2015-2020 (\$ Millions)

Figure 27. Americas Saas-based Enterprise Resource Planning Market Size Market Share by Countries in 2019

Figure 28. Americas Saas-based Enterprise Resource Planning Market Size Market Share by Type in 2019

Figure 29. Americas Saas-based Enterprise Resource Planning Market Size Market Share by Application in 2019

Figure 30. United States Saas-based Enterprise Resource Planning Market Size Growth 2015-2020 (\$ Millions)

Figure 31. Canada Saas-based Enterprise Resource Planning Market Size Growth 2015-2020 (\$ Millions)

Figure 32. Mexico Saas-based Enterprise Resource Planning Market Size Growth 2015-2020 (\$ Millions)

Figure 33. APAC Saas-based Enterprise Resource Planning Market Size Market Share by Regions in 2019

Figure 34. APAC Saas-based Enterprise Resource Planning Market Size Market Share by Type in 2019

Figure 35. APAC Saas-based Enterprise Resource Planning Market Size Market Share by Application in 2019

Figure 36. China Saas-based Enterprise Resource Planning Market Size Growth 2015-2020 (\$ Millions)

Figure 37. Japan Saas-based Enterprise Resource Planning Market Size Growth 2015-2020 (\$ Millions)

Figure 38. Korea Saas-based Enterprise Resource Planning Market Size Growth 2015-2020 (\$ Millions)

Figure 39. Southeast Asia Saas-based Enterprise Resource Planning Market Size Growth 2015-2020 (\$ Millions)

Figure 40. India Saas-based Enterprise Resource Planning Market Size Growth 2015-2020 (\$ Millions)

Figure 41. Australia Saas-based Enterprise Resource Planning Market Size Growth 2015-2020 (\$ Millions)

Figure 42. Europe Saas-based Enterprise Resource Planning Market Size Market Share by Countries in 2019

Figure 43. Europe Saas-based Enterprise Resource Planning Market Size Market Share by Type in 2019

Figure 44. Europe Saas-based Enterprise Resource Planning Market Size Market



Share by Application in 2019

Figure 45. Germany Saas-based Enterprise Resource Planning Market Size Growth 2015-2020 (\$ Millions)

Figure 46. France Saas-based Enterprise Resource Planning Market Size Growth 2015-2020 (\$ Millions)

Figure 47. UK Saas-based Enterprise Resource Planning Market Size Growth 2015-2020 (\$ Millions)

Figure 48. Italy Saas-based Enterprise Resource Planning Market Size Growth 2015-2020 (\$ Millions)

Figure 49. Russia Saas-based Enterprise Resource Planning Market Size Growth 2015-2020 (\$ Millions)

Figure 50. Spain Saas-based Enterprise Resource Planning Market Size Growth 2015-2020 (\$ Millions)

Figure 51. Middle East & Africa Saas-based Enterprise Resource Planning Market Size Market Share by Countries in 2019

Figure 52. Middle East & Africa Saas-based Enterprise Resource Planning Market Size Market Share by Type in 2019

Figure 53. Middle East & Africa Saas-based Enterprise Resource Planning Market Size Market Share by Application in 2019

Figure 54. Egypt Saas-based Enterprise Resource Planning Market Size Growth 2015-2020 (\$ Millions)

Figure 55. South Africa Saas-based Enterprise Resource Planning Market Size Growth 2015-2020 (\$ Millions)

Figure 56. Israel Saas-based Enterprise Resource Planning Market Size Growth 2015-2020 (\$ Millions)

Figure 57. Turkey Saas-based Enterprise Resource Planning Market Size Growth 2015-2020 (\$ Millions)

Figure 58. GCC Countries Saas-based Enterprise Resource Planning Market Size Growth 2015-2020 (\$ Millions)

Figure 59. Global Saas-based Enterprise Resource Planning arket Size Forecast (2021-2025) (\$ Millions)

Figure 60. Americas Saas-based Enterprise Resource Planning Market Size 2021-2025 (\$ Millions)

Figure 61. APAC Saas-based Enterprise Resource Planning Market Size 2021-2025 (\$ Millions)

Figure 62. Europe Saas-based Enterprise Resource Planning Market Size 2021-2025 (\$ Millions)

Figure 63. Middle East & Africa Saas-based Enterprise Resource Planning Market Size 2021-2025 (\$ Millions)



- Figure 64. United States Saas-based Enterprise Resource Planning Market Size 2021-2025 (\$ Millions)
- Figure 65. Canada Saas-based Enterprise Resource Planning Market Size 2021-2025 (\$ Millions)
- Figure 66. Mexico Saas-based Enterprise Resource Planning Market Size 2021-2025 (\$ Millions)
- Figure 67. Brazil Saas-based Enterprise Resource Planning Market Size 2021-2025 (\$ Millions)
- Figure 68. China Saas-based Enterprise Resource Planning Market Size 2021-2025 (\$ Millions)
- Figure 69. Japan Saas-based Enterprise Resource Planning Market Size 2021-2025 (\$ Millions)
- Figure 70. Korea Saas-based Enterprise Resource Planning Market Size 2021-2025 (\$ Millions)
- Figure 71. Southeast Asia Saas-based Enterprise Resource Planning Market Size 2021-2025 (\$ Millions)
- Figure 72. India Saas-based Enterprise Resource Planning Market Size 2021-2025 (\$ Millions)
- Figure 73. Australia Saas-based Enterprise Resource Planning Market Size 2021-2025 (\$ Millions)
- Figure 74. Germany Saas-based Enterprise Resource Planning Market Size 2021-2025 (\$ Millions)
- Figure 75. France Saas-based Enterprise Resource Planning Market Size 2021-2025 (\$ Millions)
- Figure 76. UK Saas-based Enterprise Resource Planning Market Size 2021-2025 (\$ Millions)
- Figure 77. Italy Saas-based Enterprise Resource Planning Market Size 2021-2025 (\$ Millions)
- Figure 78. Russia Saas-based Enterprise Resource Planning Market Size 2021-2025 (\$ Millions)
- Figure 79. Spain Saas-based Enterprise Resource Planning Market Size 2021-2025 (\$ Millions)
- Figure 80. Egypt Saas-based Enterprise Resource Planning Market Size 2021-2025 (\$ Millions)
- Figure 81. South Africa Saas-based Enterprise Resource Planning Market Size 2021-2025 (\$ Millions)
- Figure 82. Israel Saas-based Enterprise Resource Planning Market Size 2021-2025 (\$ Millions)
- Figure 83. Turkey Saas-based Enterprise Resource Planning Market Size 2021-2025 (\$



Millions)

Figure 84. GCC Countries Saas-based Enterprise Resource Planning Market Size 2021-2025 (\$ Millions)



I would like to order

Product name: Global Saas-based Enterprise Resource Planning Market Growth (Status and Outlook)

2020-2025

Product link: https://marketpublishers.com/r/SCCA370DD648EN.html

Price: US\$ 3,660.00 (Single User License / Electronic Delivery)

If you want to order Corporate License or Hard Copy, please, contact our Customer

Service:

info@marketpublishers.com

Payment

First name:

To pay by Credit Card (Visa, MasterCard, American Express, PayPal), please, click button on product page https://marketpublishers.com/r/SCCA370DD648EN.html

To pay by Wire Transfer, please, fill in your contact details in the form below:

Last name:	
Email:	
Company:	
Address:	
City:	
Zip code:	
Country:	
Tel:	
Fax:	
Your message:	
	**All fields are required
	Custumer signature

Please, note that by ordering from marketpublishers.com you are agreeing to our Terms & Conditions at https://marketpublishers.com/docs/terms.html

To place an order via fax simply print this form, fill in the information below and fax the completed form to +44 20 7900 3970



