

Global Modular Data Centre Market Growth (Status and Outlook) 2020-2025

https://marketpublishers.com/r/M54449154DB8EN.html

Date: December 2020

Pages: 137

Price: US\$ 3,660.00 (Single User License)

ID: M54449154DB8EN

Abstracts

The report requires updating with new data and is sent in 48 hours after order is placed.

According to this study, over the next five years the Modular Data Centre market will register a xx%% CAGR in terms of revenue, the global market size will reach \$ xx million by 2025, from \$ xx million in 2019. In particular, this report presents the global revenue market share of key companies in Modular Data Centre business, shared in Chapter 3.

This report presents a comprehensive overview, market shares, and growth opportunities of Modular Data Centre market by product type, application, key manufacturers and key regions and countries.

This study specially analyses the impact of Covid-19 outbreak on the Modular Data Centre, covering the supply chain analysis, impact assessment to the Modular Data Centre market size growth rate in several scenarios, and the measures to be undertaken by Modular Data Centre companies in response to the COVID-19 epidemic.

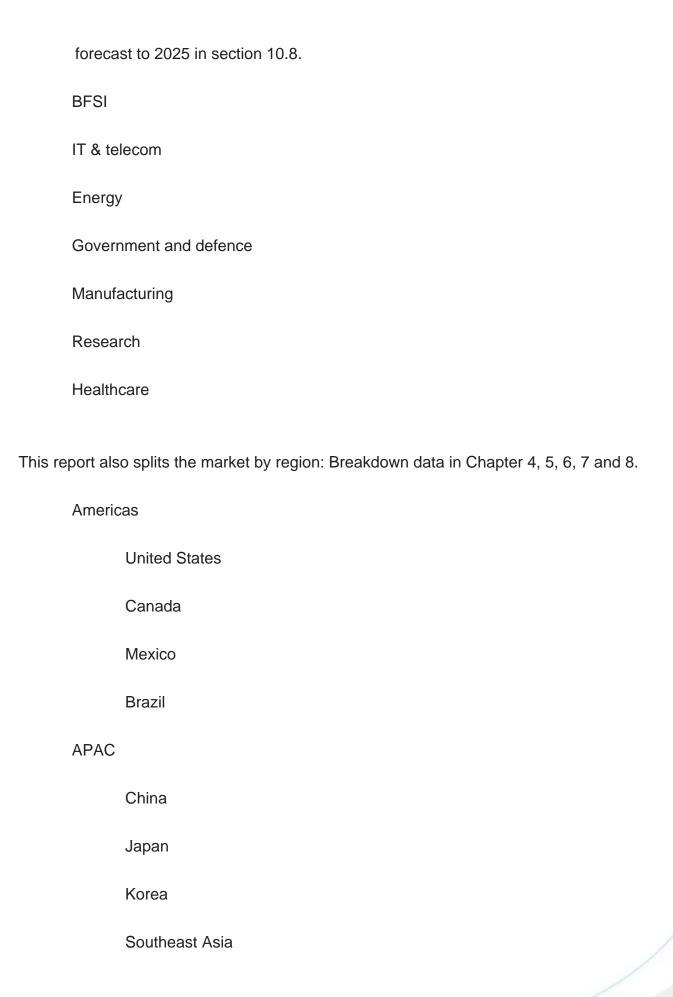
Segmentation by type: breakdown data from 2015 to 2020 in Section 2.3; and forecast to 2025 in section 10.7.

All-in-one Functional Module

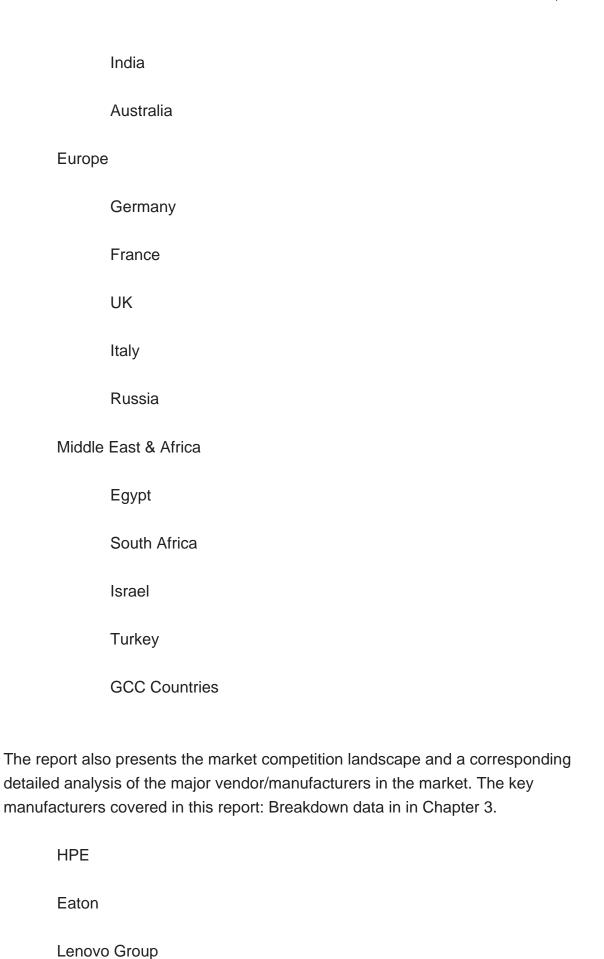
Individual Functional Module

Segmentation by application: breakdown data from 2015 to 2020, in Section 2.4; and

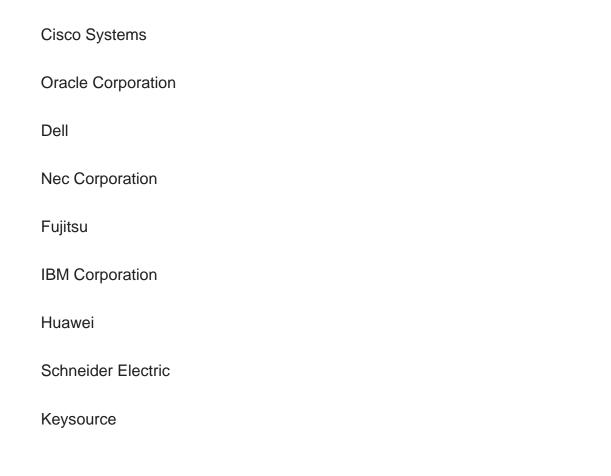












In addition, this report discusses the key drivers influencing market growth, opportunities, the challenges and the risks faced by key players and the market as a whole. It also analyzes key emerging trends and their impact on present and future development.

Research objectives

To study and analyze the global Modular Data Centre market size by key regions/countries, type and application, history data from 2015 to 2019, and forecast to 2025.

To understand the structure of Modular Data Centre market by identifying its various subsegments.

Focuses on the key global Modular Data Centre players, to define, describe and analyze the value, market share, market competition landscape, SWOT analysis and development plans in next few years.

To analyze the Modular Data Centre with respect to individual growth trends, future prospects, and their contribution to the total market.



To share detailed information about the key factors influencing the growth of the market (growth potential, opportunities, drivers, industry-specific challenges and risks).

To project the size of Modular Data Centre submarkets, with respect to key regions (along with their respective key countries).

To analyze competitive developments such as expansions, agreements, new product launches and acquisitions in the market.

To strategically profile the key players and comprehensively analyze their growth strategies.



Contents

1 SCOPE OF THE REPORT

- 1.1 Market Introduction
- 1.2 Research Objectives
- 1.3 Years Considered
- 1.4 Market Research Methodology
- 1.5 Economic Indicators
- 1.6 Currency Considered

2 EXECUTIVE SUMMARY

- 2.1 World Market Overview
 - 2.1.1 Global Modular Data Centre Market Size 2015-2025
 - 2.1.2 Modular Data Centre Market Size CAGR by Region
- 2.2 Modular Data Centre Segment by Type
 - 2.2.1 All-in-one Functional Module
 - 2.2.2 All-in-one Functional Module
- 2.3 Modular Data Centre Market Size by Type
 - 2.3.1 Global Modular Data Centre Market Size Market Share by Type (2015-2020)
 - 2.3.2 Global Modular Data Centre Market Size Growth Rate by Type (2015-2020)
- 2.4 Modular Data Centre Segment by Application
 - 2.4.1 BFSI
 - 2.4.2 IT & telecom
 - 2.4.3 Energy
 - 2.4.4 Government and defence
 - 2.4.5 Manufacturing
 - 2.4.6 Research
- 2.4.7 Healthcare
- 2.5 Modular Data Centre Market Size by Application
- 2.5.1 Global Modular Data Centre Market Size Market Share by Application (2015-2020)
- 2.5.2 Global Modular Data Centre Market Size Growth Rate by Application (2015-2020)

3 GLOBAL MODULAR DATA CENTRE BY PLAYERS

3.1 Global Modular Data Centre Market Size Market Share by Players



- 3.1.1 Global Modular Data Centre Market Size by Players (2018-2020)
- 3.1.2 Global Modular Data Centre Market Size Market Share by Players (2018-2020)
- 3.2 Global Modular Data Centre Key Players Head office and Products Offered
- 3.3 Market Concentration Rate Analysis
 - 3.3.1 Competition Landscape Analysis
 - 3.3.2 Concentration Ratio (CR3, CR5 and CR10) (2018-2020)
- 3.4 New Products and Potential Entrants
- 3.5 Mergers & Acquisitions, Expansion

4 MODULAR DATA CENTRE BY REGIONS

- 4.1 Modular Data Centre Market Size by Regions
- 4.2 Americas Modular Data Centre Market Size Growth
- 4.3 APAC Modular Data Centre Market Size Growth
- 4.4 Europe Modular Data Centre Market Size Growth
- 4.5 Middle East & Africa Modular Data Centre Market Size Growth

5 AMERICAS

- 5.1 Americas Modular Data Centre Market Size by Countries
- 5.2 Americas Modular Data Centre Market Size by Type
- 5.3 Americas Modular Data Centre Market Size by Application
- 5.4 United States
- 5.5 Canada
- 5.6 Mexico
- 5.7 Key Economic Indicators of Few Americas Countries

6 APAC

- 6.1 APAC Modular Data Centre Market Size by Regions
- 6.2 APAC Modular Data Centre Market Size by Type
- 6.3 APAC Modular Data Centre Market Size by Application
- 6.4 China
- 6.5 Japan
- 6.6 Korea
- 6.7 Southeast Asia
- 6.8 India
- 6.9 Australia
- 6.10 Key Economic Indicators of Few APAC Regions



7 EUROPE

- 7.1 Europe Modular Data Centre by Countries
- 7.2 Europe Modular Data Centre Market Size by Type
- 7.3 Europe Modular Data Centre Market Size by Application
- 7.4 Germany
- 7.5 France
- 7.6 UK
- 7.7 Italy
- 7.8 Russia
- 7.9 Key Economic Indicators of Few Europe Countries

8 MIDDLE EAST & AFRICA

- 8.1 Middle East & Africa Modular Data Centre by Countries
- 8.2 Middle East & Africa Modular Data Centre Market Size by Type
- 8.3 Middle East & Africa Modular Data Centre Market Size by Application
- 8.4 Egypt
- 8.5 South Africa
- 8.6 Israel
- 8.7 Turkey
- 8.8 GCC Countries

9 MARKET DRIVERS, CHALLENGES AND TRENDS

- 9.1 Market Drivers and Impact
 - 9.1.1 Growing Demand from Key Regions
 - 9.1.2 Growing Demand from Key Applications and Potential Industries
- 9.2 Market Challenges and Impact
- 9.3 Market Trends

10 GLOBAL MODULAR DATA CENTRE MARKET FORECAST

- 10.1 Global Modular Data Centre Market Size Forecast (2021-2025)
- 10.2 Global Modular Data Centre Forecast by Regions
 - 10.2.1 Global Modular Data Centre Forecast by Regions (2021-2025)
 - 10.2.2 Americas Market Forecast
 - 10.2.3 APAC Market Forecast



- 10.2.4 Europe Market Forecast
- 10.2.5 Middle East & Africa Market Forecast
- 10.3 Americas Forecast by Countries
 - 10.3.1 United States Market Forecast
 - 10.3.2 Canada Market Forecast
 - 10.3.3 Mexico Market Forecast
 - 10.3.4 Brazil Market Forecast
- 10.4 APAC Forecast by Countries
 - 10.4.1 China Market Forecast
 - 10.4.2 Japan Market Forecast
 - 10.4.3 Korea Market Forecast
 - 10.4.4 Southeast Asia Market Forecast
 - 10.4.5 India Market Forecast
 - 10.4.6 Australia Market Forecast
- 10.5 Europe Forecast by Countries
 - 10.5.1 Germany Market Forecast
 - 10.5.2 France Market Forecast
 - 10.5.3 UK Market Forecast
 - 10.5.4 Italy Market Forecast
 - 10.5.5 Russia Market Forecast
 - 10.5.6 Spain Market Forecast
- 10.6 Middle East & Africa Forecast by Countries
 - 10.6.1 Egypt Market Forecast
 - 10.6.2 South Africa Market Forecast
 - 10.6.3 Israel Market Forecast
 - 10.6.4 Turkey Market Forecast
 - 10.6.5 GCC Countries Market Forecast
- 10.7 Global Modular Data Centre Forecast by Type
- 10.8 Global Modular Data Centre Forecast by Application

11 KEY PLAYERS ANALYSIS

- 11.1 HPE
 - 11.1.1 Company Details
 - 11.1.2 Modular Data Centre Product Offered
- 11.1.3 HPE Modular Data Centre Revenue, Gross Margin and Market Share (2018-2020)
- 11.1.4 Main Business Overview
- 11.1.5 HPE News



- 11.2 Eaton
 - 11.2.1 Company Details
 - 11.2.2 Modular Data Centre Product Offered
- 11.2.3 Eaton Modular Data Centre Revenue, Gross Margin and Market Share (2018-2020)
 - 11.2.4 Main Business Overview
 - 11.2.5 Eaton News
- 11.3 Lenovo Group
 - 11.3.1 Company Details
 - 11.3.2 Modular Data Centre Product Offered
- 11.3.3 Lenovo Group Modular Data Centre Revenue, Gross Margin and Market Share (2018-2020)
 - 11.3.4 Main Business Overview
 - 11.3.5 Lenovo Group News
- 11.4 Cisco Systems
 - 11.4.1 Company Details
 - 11.4.2 Modular Data Centre Product Offered
- 11.4.3 Cisco Systems Modular Data Centre Revenue, Gross Margin and Market Share (2018-2020)
 - 11.4.4 Main Business Overview
 - 11.4.5 Cisco Systems News
- 11.5 Oracle Corporation
 - 11.5.1 Company Details
 - 11.5.2 Modular Data Centre Product Offered
- 11.5.3 Oracle Corporation Modular Data Centre Revenue, Gross Margin and Market Share (2018-2020)
 - 11.5.4 Main Business Overview
 - 11.5.5 Oracle Corporation News
- 11.6 Dell
 - 11.6.1 Company Details
 - 11.6.2 Modular Data Centre Product Offered
- 11.6.3 Dell Modular Data Centre Revenue, Gross Margin and Market Share (2018-2020)
 - 11.6.4 Main Business Overview
 - 11.6.5 Dell News
- 11.7 Nec Corporation
 - 11.7.1 Company Details
- 11.7.2 Modular Data Centre Product Offered
- 11.7.3 Nec Corporation Modular Data Centre Revenue, Gross Margin and Market



Share (2018-2020)

- 11.7.4 Main Business Overview
- 11.7.5 Nec Corporation News
- 11.8 Fujitsu
 - 11.8.1 Company Details
 - 11.8.2 Modular Data Centre Product Offered
- 11.8.3 Fujitsu Modular Data Centre Revenue, Gross Margin and Market Share (2018-2020)
 - 11.8.4 Main Business Overview
 - 11.8.5 Fujitsu News
- 11.9 IBM Corporation
 - 11.9.1 Company Details
 - 11.9.2 Modular Data Centre Product Offered
- 11.9.3 IBM Corporation Modular Data Centre Revenue, Gross Margin and Market Share (2018-2020)
- 11.9.4 Main Business Overview
- 11.9.5 IBM Corporation News
- 11.10 Huawei
 - 11.10.1 Company Details
 - 11.10.2 Modular Data Centre Product Offered
- 11.10.3 Huawei Modular Data Centre Revenue, Gross Margin and Market Share (2018-2020)
 - 11.10.4 Main Business Overview
 - 11.10.5 Huawei News
- 11.11 Schneider Electric
- 11.12 Keysource

12 RESEARCH FINDINGS AND CONCLUSION



List Of Tables

LIST OF TABLES

- Table 1. Research Methodology
- Table 2. Data Source
- Table 3. Modular Data Centre Market Size CAGR by Region 2015-2025 (\$ Millions)
- Table 4. Major Players of All-in-one Functional Module
- Table 5. Major Players of Individual Functional Module
- Table 6. Modular Data Centre Market Size by Type (2014-2019) (\$ Millions)
- Table 7. Global Modular Data Centre Market Size Market Share by Type (2015-2020)
- Table 8. Global Modular Data Centre Market Size by Application (2015-2020) (\$ Millions)
- Table 9. Global Modular Data Centre Market Size Market Share by Application (2015-2020)
- Table 10. Global Modular Data Centre Revenue by Players (2018-2020) (\$ Millions)
- Table 11. Global Modular Data Centre Revenue Market Share by Players (2018-2020)
- Table 12. Global Modular Data Centre Key Players Head office and Products Offered
- Table 13. Modular Data Centre Concentration Ratio (CR3, CR5 and CR10) (2018-2020)
- Table 14. New Products and Potential Entrants
- Table 15. Mergers & Acquisitions, Expansion
- Table 16. Global Modular Data Centre Market Size by Regions 2015-2020 (\$ Millions)
- Table 17. Global Modular Data Centre Market Size Market Share by Regions 2015-2020
- Table 18. Americas Modular Data Centre Market Size by Countries (2015-2020) (\$ Millions)
- Table 19. Americas Modular Data Centre Market Size Market Share by Countries (2015-2020)
- Table 20. Americas Modular Data Centre Market Size by Type (2015-2020) (\$ Millions)
- Table 21. Americas Modular Data Centre Market Size Market Share by Type (2015-2020)
- Table 22. Americas Modular Data Centre Market Size by Application (2015-2020) (\$ Millions)
- Table 23. Americas Modular Data Centre Market Size Market Share by Application (2015-2020)
- Table 24. APAC Modular Data Centre Market Size by Regions (2015-2020) (\$ Millions)
- Table 25. APAC Modular Data Centre Market Size Market Share by Regions (2015-2020)
- Table 26. APAC Modular Data Centre Market Size by Type (2015-2020) (\$ Millions)



- Table 27. APAC Modular Data Centre Market Size Market Share by Type (2015-2020)
- Table 28. APAC Modular Data Centre Market Size by Application (2015-2020) (\$ Millions)
- Table 29. APAC Modular Data Centre Market Size Market Share by Application (2015-2020)
- Table 30. Europe Modular Data Centre Market Size by Countries (2015-2020) (\$ Millions)
- Table 31. Europe Modular Data Centre Market Size Market Share by Countries (2015-2020)
- Table 32. Europe Modular Data Centre Market Size by Type (2015-2020) (\$ Millions)
- Table 33. Europe Modular Data Centre Market Size Market Share by Type (2015-2020)
- Table 34. Europe Modular Data Centre Market Size by Application (2015-2020) (\$ Millions)
- Table 35. Europe Modular Data Centre Market Size Market Share by Application (2015-2020)
- Table 36. Middle East & Africa Modular Data Centre Market Size by Countries (2015-2020) (\$ Millions)
- Table 37. Middle East & Africa Modular Data Centre Market Size Market Share by Countries (2015-2020)
- Table 38. Middle East & Africa Modular Data Centre Market Size by Type (2015-2020) (\$ Millions)
- Table 39. Middle East & Africa Modular Data Centre Market Size Market Share by Type (2015-2020)
- Table 40. Middle East & Africa Modular Data Centre Market Size by Application (2015-2020) (\$ Millions)
- Table 41. Middle East & Africa Modular Data Centre Market Size Market Share by Application (2015-2020)
- Table 42. Key and Potential Regions of Modular Data Centre
- Table 43. Key Application and Potential Industries of Modular Data Centre
- Table 44. Key Challenges of Modular Data Centre
- Table 45. Key Trends of Modular Data Centre
- Table 46. Global Modular Data Centre Market Size Forecast by Regions (2021-2025) (\$ Millions)
- Table 47. Global Modular Data Centre Market Size Market Share Forecast by Regions
- Table 48. Global Modular Data Centre Market Size Forecast by Type (2021-2025) (\$ Millions)
- Table 49. Global Modular Data Centre Market Size Market Share Forecast by Type (2021-2025)
- Table 50. Global Modular Data Centre Market Size Forecast by Application (2021-2025)



(\$ Millions)

Table 51. Global Modular Data Centre Market Size Market Share Forecast by Application (2021-2025)

Table 52. HPE Details, Company Total Revenue (in \$ million), Head Office, Modular Data Centre Major Market Areas and Its Competitors

Table 53. HPE Modular Data Centre Product Offered

Table 54. HPE Modular Data Centre Revenue and Gross Margin (2018-2020E)

Table 55. HPE Main Business

Table 56. HPE Latest Developments

Table 57. Eaton Details, Company Total Revenue (in \$ million), Head Office, Modular

Data Centre Major Market Areas and Its Competitors

Table 58. Eaton Modular Data Centre Product Offered

Table 59. Eaton Main Business

Table 60. Eaton Modular Data Centre Revenue and Gross Margin (2018-2020E)

Table 61. Eaton Latest Developments

Table 62. Lenovo Group Details, Company Total Revenue (in \$ million), Head Office,

Modular Data Centre Major Market Areas and Its Competitors

Table 63. Lenovo Group Modular Data Centre Product Offered

Table 64. Lenovo Group Main Business

Table 65. Lenovo Group Modular Data Centre Revenue and Gross Margin (2018-2020E)

Table 66. Lenovo Group Latest Developments

Table 67. Cisco Systems Details, Company Total Revenue (in \$ million), Head Office,

Modular Data Centre Major Market Areas and Its Competitors

Table 68. Cisco Systems Modular Data Centre Product Offered

Table 69. Cisco Systems Main Business

Table 70. Cisco Systems Modular Data Centre Revenue and Gross Margin (2018-2020E)

Table 71. Cisco Systems Latest Developments

Table 72. Oracle Corporation Details, Company Total Revenue (in \$ million), Head

Office, Modular Data Centre Major Market Areas and Its Competitors

Table 73. Oracle Corporation Modular Data Centre Product Offered

Table 74. Oracle Corporation Main Business

Table 75. Oracle Corporation Modular Data Centre Revenue and Gross Margin (2018-2020E)

Table 76. Oracle Corporation Latest Developments

Table 77. Dell Details, Company Total Revenue (in \$ million), Head Office, Modular

Data Centre Major Market Areas and Its Competitors

Table 78. Dell Modular Data Centre Product Offered



Table 79. Dell Main Business

Table 80. Dell Modular Data Centre Revenue and Gross Margin (2018-2020E)

Table 81. Dell Latest Developments

Table 82. Nec Corporation Details, Company Total Revenue (in \$ million), Head Office,

Modular Data Centre Major Market Areas and Its Competitors

Table 83. Nec Corporation Modular Data Centre Product Offered

Table 84. Nec Corporation Main Business

Table 85. Nec Corporation Modular Data Centre Revenue and Gross Margin (2018-2020E)

Table 86. Nec Corporation Latest Developments

Table 87. Fujitsu Details, Company Total Revenue (in \$ million), Head Office, Modular

Data Centre Major Market Areas and Its Competitors

Table 88. Fujitsu Modular Data Centre Product Offered

Table 89. Fujitsu Main Business

Table 90. Fujitsu Modular Data Centre Revenue and Gross Margin (2018-2020E)

Table 91. Fujitsu Latest Developments

Table 92. IBM Corporation Details, Company Total Revenue (in \$ million), Head Office,

Modular Data Centre Major Market Areas and Its Competitors

Table 93. IBM Corporation Modular Data Centre Product Offered

Table 94. IBM Corporation Main Business

Table 95. IBM Corporation Modular Data Centre Revenue and Gross Margin (2018-2020E)

Table 96. IBM Corporation Latest Developments

Table 97. Huawei Details, Company Total Revenue (in \$ million), Head Office, Modular

Data Centre Major Market Areas and Its Competitors

Table 98. Huawei Modular Data Centre Product Offered

Table 99. Huawei Main Business

Table 100. Huawei Modular Data Centre Revenue and Gross Margin (2018-2020E)

Table 101. Huawei Latest Developments

Table 102. Schneider Electric Details, Company Total Revenue (in \$ million), Head

Office, Modular Data Centre Major Market Areas and Its Competitors

Table 103. Keysource Details, Company Total Revenue (in \$ million), Head Office,

Modular Data Centre Major Market Areas and Its Competitors



List Of Figures

LIST OF FIGURES

- Figure 1. Modular Data Centre Report Years Considered
- Figure 2. Market Research Methodology
- Figure 3. Global Modular Data Centre Market Size Growth Rate 2015-2025 (\$ Millions)
- Figure 4. Global Modular Data Centre Market Size Market Share by Type (2015-2020)
- Figure 5. Global All-in-one Functional Module Market Size Growth Rate
- Figure 6. Global Individual Functional Module Market Size Growth Rate
- Figure 7. Modular Data Centre in BFSI
- Figure 8. Global Modular Data Centre Market: BFSI (2015-2020) (\$ Millions)
- Figure 9. Modular Data Centre in IT & telecom
- Figure 10. Global Modular Data Centre Market: IT & telecom (2015-2020) (\$ Millions)
- Figure 11. Modular Data Centre in Energy
- Figure 12. Global Modular Data Centre Market: Energy (2015-2020) (\$ Millions)
- Figure 13. Global Energy YoY Growth (\$ Millions)
- Figure 14. Modular Data Centre in Government and defence
- Figure 15. Global Modular Data Centre Market: Government and defence (2015-2020) (\$ Millions)
- Figure 16. Global Government and defence YoY Growth (\$ Millions)
- Figure 17. Modular Data Centre in Manufacturing
- Figure 18. Global Modular Data Centre Market: Manufacturing (2015-2020) (\$ Millions)
- Figure 19. Global Manufacturing YoY Growth (\$ Millions)
- Figure 20. Global Modular Data Centre Market Size Market Share by Application in 2019
- Figure 21. Global Modular Data Centre Market Size Market Share by Regions 2015-2020
- Figure 22. Americas Modular Data Centre Market Size 2015-2020 (\$ Millions)
- Figure 23. APAC Modular Data Centre Market Size 2015-2020 (\$ Millions)
- Figure 24. Europe Modular Data Centre Market Size 2015-2020 (\$ Millions)
- Figure 25. Middle East & Africa Modular Data Centre Market Size 2015-2020 (\$ Millions)
- Figure 26. Americas Modular Data Centre Market Size Market Share by Countries in 2019
- Figure 27. Americas Modular Data Centre Market Size Market Share by Type in 2019
- Figure 28. Americas Modular Data Centre Market Size Market Share by Application in 2019
- Figure 29. United States Modular Data Centre Market Size Growth 2015-2020 (\$



Millions)

- Figure 30. Canada Modular Data Centre Market Size Growth 2015-2020 (\$ Millions)
- Figure 31. Mexico Modular Data Centre Market Size Growth 2015-2020 (\$ Millions)
- Figure 32. APAC Modular Data Centre Market Size Market Share by Regions in 2019
- Figure 33. APAC Modular Data Centre Market Size Market Share by Type in 2019
- Figure 34. APAC Modular Data Centre Market Size Market Share by Application in 2019
- Figure 35. China Modular Data Centre Market Size Growth 2015-2020 (\$ Millions)
- Figure 36. Japan Modular Data Centre Market Size Growth 2015-2020 (\$ Millions)
- Figure 37. Korea Modular Data Centre Market Size Growth 2015-2020 (\$ Millions)
- Figure 38. Southeast Asia Modular Data Centre Market Size Growth 2015-2020 (\$ Millions)
- Figure 39. India Modular Data Centre Market Size Growth 2015-2020 (\$ Millions)
- Figure 40. Australia Modular Data Centre Market Size Growth 2015-2020 (\$ Millions)
- Figure 41. Europe Modular Data Centre Market Size Market Share by Countries in 2019
- Figure 42. Europe Modular Data Centre Market Size Market Share by Type in 2019
- Figure 43. Europe Modular Data Centre Market Size Market Share by Application in 2019
- Figure 44. Germany Modular Data Centre Market Size Growth 2015-2020 (\$ Millions)
- Figure 45. France Modular Data Centre Market Size Growth 2015-2020 (\$ Millions)
- Figure 46. UK Modular Data Centre Market Size Growth 2015-2020 (\$ Millions)
- Figure 47. Italy Modular Data Centre Market Size Growth 2015-2020 (\$ Millions)
- Figure 48. Russia Modular Data Centre Market Size Growth 2015-2020 (\$ Millions)
- Figure 49. Spain Modular Data Centre Market Size Growth 2015-2020 (\$ Millions)
- Figure 50. Middle East & Africa Modular Data Centre Market Size Market Share by Countries in 2019
- Figure 51. Middle East & Africa Modular Data Centre Market Size Market Share by Type in 2019
- Figure 52. Middle East & Africa Modular Data Centre Market Size Market Share by Application in 2019
- Figure 53. Egypt Modular Data Centre Market Size Growth 2015-2020 (\$ Millions)
- Figure 54. South Africa Modular Data Centre Market Size Growth 2015-2020 (\$ Millions)
- Figure 55. Israel Modular Data Centre Market Size Growth 2015-2020 (\$ Millions)
- Figure 56. Turkey Modular Data Centre Market Size Growth 2015-2020 (\$ Millions)
- Figure 57. GCC Countries Modular Data Centre Market Size Growth 2015-2020 (\$ Millions)
- Figure 58. Global Modular Data Centre arket Size Forecast (2021-2025) (\$ Millions)
- Figure 59. Americas Modular Data Centre Market Size 2021-2025 (\$ Millions)
- Figure 60. APAC Modular Data Centre Market Size 2021-2025 (\$ Millions)



- Figure 61. Europe Modular Data Centre Market Size 2021-2025 (\$ Millions)
- Figure 62. Middle East & Africa Modular Data Centre Market Size 2021-2025 (\$ Millions)
- Figure 63. United States Modular Data Centre Market Size 2021-2025 (\$ Millions)
- Figure 64. Canada Modular Data Centre Market Size 2021-2025 (\$ Millions)
- Figure 65. Mexico Modular Data Centre Market Size 2021-2025 (\$ Millions)
- Figure 66. Brazil Modular Data Centre Market Size 2021-2025 (\$ Millions)
- Figure 67. China Modular Data Centre Market Size 2021-2025 (\$ Millions)
- Figure 68. Japan Modular Data Centre Market Size 2021-2025 (\$ Millions)
- Figure 69. Korea Modular Data Centre Market Size 2021-2025 (\$ Millions)
- Figure 70. Southeast Asia Modular Data Centre Market Size 2021-2025 (\$ Millions)
- Figure 71. India Modular Data Centre Market Size 2021-2025 (\$ Millions)
- Figure 72. Australia Modular Data Centre Market Size 2021-2025 (\$ Millions)
- Figure 73. Germany Modular Data Centre Market Size 2021-2025 (\$ Millions)
- Figure 74. France Modular Data Centre Market Size 2021-2025 (\$ Millions)
- Figure 75. UK Modular Data Centre Market Size 2021-2025 (\$ Millions)
- Figure 76. Italy Modular Data Centre Market Size 2021-2025 (\$ Millions)
- Figure 77. Russia Modular Data Centre Market Size 2021-2025 (\$ Millions)
- Figure 78. Spain Modular Data Centre Market Size 2021-2025 (\$ Millions)
- Figure 79. Egypt Modular Data Centre Market Size 2021-2025 (\$ Millions)
- Figure 80. South Africa Modular Data Centre Market Size 2021-2025 (\$ Millions)
- Figure 81. Israel Modular Data Centre Market Size 2021-2025 (\$ Millions)
- Figure 82. Turkey Modular Data Centre Market Size 2021-2025 (\$ Millions)
- Figure 83. GCC Countries Modular Data Centre Market Size 2021-2025 (\$ Millions)



I would like to order

Product name: Global Modular Data Centre Market Growth (Status and Outlook) 2020-2025

Product link: https://marketpublishers.com/r/M54449154DB8EN.html

Price: US\$ 3,660.00 (Single User License / Electronic Delivery)

If you want to order Corporate License or Hard Copy, please, contact our Customer

Service:

info@marketpublishers.com

Payment

To pay by Credit Card (Visa, MasterCard, American Express, PayPal), please, click button on product page https://marketpublishers.com/r/M54449154DB8EN.html

To pay by Wire Transfer, please, fill in your contact details in the form below:

First name:	
Last name:	
Email:	
Company:	
Address:	
City:	
Zip code:	
Country:	
Tel:	
Fax:	
Your message:	
	**All fields are required
	Custumer signature

Please, note that by ordering from marketpublishers.com you are agreeing to our Terms & Conditions at https://marketpublishers.com/docs/terms.html

To place an order via fax simply print this form, fill in the information below and fax the completed form to +44 20 7900 3970