

Global Infrared Search & Track (IRST) Systems Market Growth (Status and Outlook) 2020-2025

https://marketpublishers.com/r/I1BC463CBE61EN.html

Date: December 2020

Pages: 115

Price: US\$ 3,660.00 (Single User License)

ID: I1BC463CBE61EN

Abstracts

The report requires updating with new data and is sent in 48 hours after order is placed.

According to this study, over the next five years the Infrared Search & Track (IRST) Systems market will register a xx%% CAGR in terms of revenue, the global market size will reach \$ xx million by 2025, from \$ xx million in 2019. In particular, this report presents the global revenue market share of key companies in Infrared Search & Track (IRST) Systems business, shared in Chapter 3.

This report presents a comprehensive overview, market shares, and growth opportunities of Infrared Search & Track (IRST) Systems market by product type, application, key manufacturers and key regions and countries.

This study specially analyses the impact of Covid-19 outbreak on the Infrared Search & Track (IRST) Systems, covering the supply chain analysis, impact assessment to the Infrared Search & Track (IRST) Systems market size growth rate in several scenarios, and the measures to be undertaken by Infrared Search & Track (IRST) Systems companies in response to the COVID-19 epidemic.

Segmentation by type: breakdown data from 2015 to 2020 in Section 2.3; and forecast to 2025 in section 10.7.

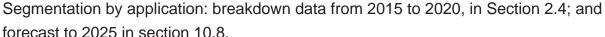
Airborne Platform

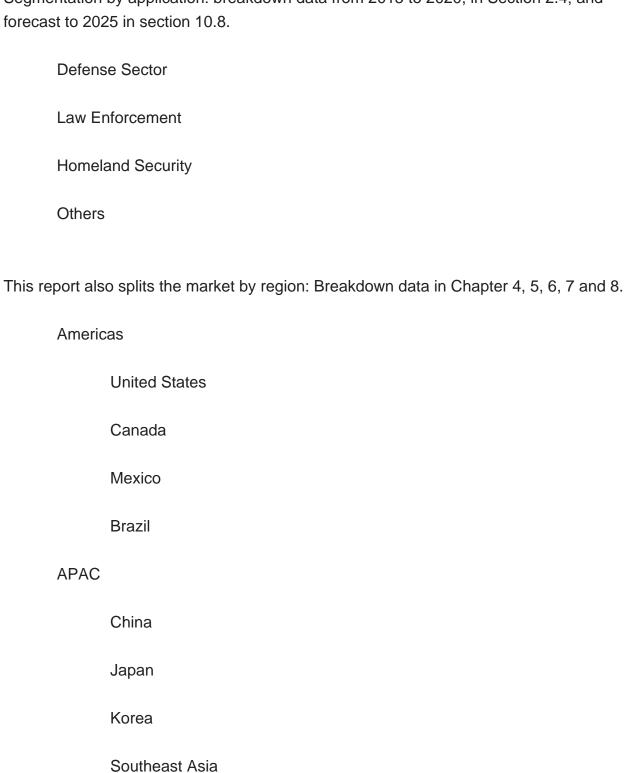
Naval Platform

Land Platform



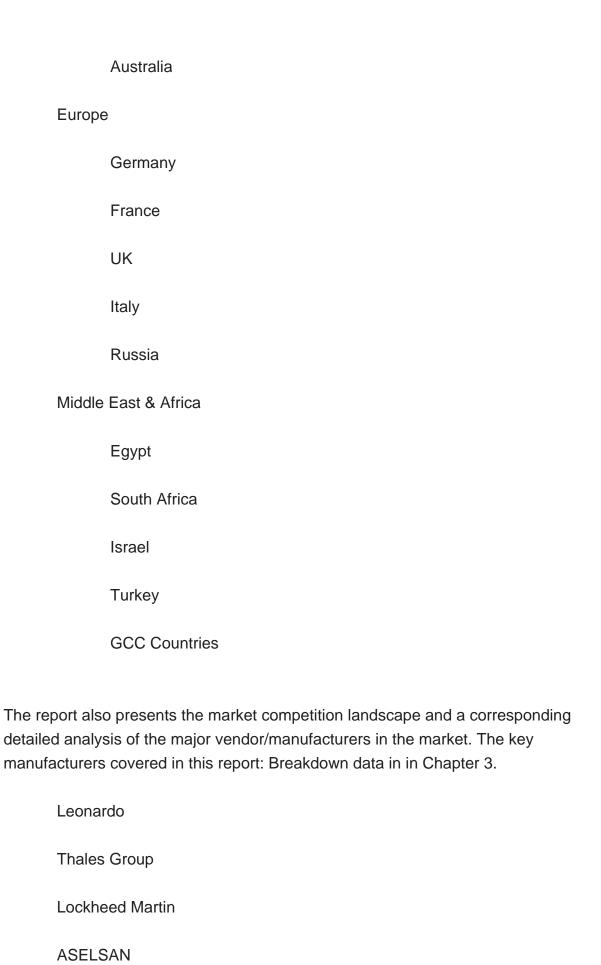
Others





India







Rheinmetall Defence

Safran

Tonbo Imaging

In addition, this report discusses the key drivers influencing market growth, opportunities, the challenges and the risks faced by key players and the market as a whole. It also analyzes key emerging trends and their impact on present and future development.

Research objectives

To study and analyze the global Infrared Search & Track (IRST) Systems market size by key regions/countries, type and application, history data from 2015 to 2019, and forecast to 2025.

To understand the structure of Infrared Search & Track (IRST) Systems market by identifying its various subsegments.

Focuses on the key global Infrared Search & Track (IRST) Systems players, to define, describe and analyze the value, market share, market competition landscape, SWOT analysis and development plans in next few years.

To analyze the Infrared Search & Track (IRST) Systems with respect to individual growth trends, future prospects, and their contribution to the total market.

To share detailed information about the key factors influencing the growth of the market (growth potential, opportunities, drivers, industry-specific challenges and risks).

To project the size of Infrared Search & Track (IRST) Systems submarkets, with respect to key regions (along with their respective key countries).

To analyze competitive developments such as expansions, agreements, new product launches and acquisitions in the market.



To strategically profile the key players and comprehensively analyze their growth strategies.



Contents

1 SCOPE OF THE REPORT

- 1.1 Market Introduction
- 1.2 Research Objectives
- 1.3 Years Considered
- 1.4 Market Research Methodology
- 1.5 Economic Indicators
- 1.6 Currency Considered

2 EXECUTIVE SUMMARY

- 2.1 World Market Overview
 - 2.1.1 Global Infrared Search & Track (IRST) Systems Market Size 2015-2025
 - 2.1.2 Infrared Search & Track (IRST) Systems Market Size CAGR by Region
- 2.2 Infrared Search & Track (IRST) Systems Segment by Type
 - 2.2.1 Airborne Platform
 - 2.2.2 Airborne Platform
 - 2.2.3 Land Platform
 - 2.2.4 Others
- 2.3 Infrared Search & Track (IRST) Systems Market Size by Type
- 2.3.1 Global Infrared Search & Track (IRST) Systems Market Size Market Share by Type (2015-2020)
- 2.3.2 Global Infrared Search & Track (IRST) Systems Market Size Growth Rate by Type (2015-2020)
- 2.4 Infrared Search & Track (IRST) Systems Segment by Application
 - 2.4.1 Defense Sector
 - 2.4.2 Law Enforcement
 - 2.4.3 Homeland Security
 - 2.4.4 Others
- 2.5 Infrared Search & Track (IRST) Systems Market Size by Application
- 2.5.1 Global Infrared Search & Track (IRST) Systems Market Size Market Share by Application (2015-2020)
- 2.5.2 Global Infrared Search & Track (IRST) Systems Market Size Growth Rate by Application (2015-2020)

3 GLOBAL INFRARED SEARCH & TRACK (IRST) SYSTEMS BY PLAYERS



- 3.1 Global Infrared Search & Track (IRST) Systems Market Size Market Share by Players
- 3.1.1 Global Infrared Search & Track (IRST) Systems Market Size by Players (2018-2020)
- 3.1.2 Global Infrared Search & Track (IRST) Systems Market Size Market Share by Players (2018-2020)
- 3.2 Global Infrared Search & Track (IRST) Systems Key Players Head office and Products Offered
- 3.3 Market Concentration Rate Analysis
 - 3.3.1 Competition Landscape Analysis
 - 3.3.2 Concentration Ratio (CR3, CR5 and CR10) (2018-2020)
- 3.4 New Products and Potential Entrants
- 3.5 Mergers & Acquisitions, Expansion

4 INFRARED SEARCH & TRACK (IRST) SYSTEMS BY REGIONS

- 4.1 Infrared Search & Track (IRST) Systems Market Size by Regions
- 4.2 Americas Infrared Search & Track (IRST) Systems Market Size Growth
- 4.3 APAC Infrared Search & Track (IRST) Systems Market Size Growth
- 4.4 Europe Infrared Search & Track (IRST) Systems Market Size Growth
- 4.5 Middle East & Africa Infrared Search & Track (IRST) Systems Market Size Growth

5 AMERICAS

- 5.1 Americas Infrared Search & Track (IRST) Systems Market Size by Countries
- 5.2 Americas Infrared Search & Track (IRST) Systems Market Size by Type
- 5.3 Americas Infrared Search & Track (IRST) Systems Market Size by Application
- 5.4 United States
- 5.5 Canada
- 5.6 Mexico
- 5.7 Key Economic Indicators of Few Americas Countries

6 APAC

- 6.1 APAC Infrared Search & Track (IRST) Systems Market Size by Regions
- 6.2 APAC Infrared Search & Track (IRST) Systems Market Size by Type
- 6.3 APAC Infrared Search & Track (IRST) Systems Market Size by Application
- 6.4 China
- 6.5 Japan



- 6.6 Korea
- 6.7 Southeast Asia
- 6.8 India
- 6.9 Australia
- 6.10 Key Economic Indicators of Few APAC Regions

7 EUROPE

- 7.1 Europe Infrared Search & Track (IRST) Systems by Countries
- 7.2 Europe Infrared Search & Track (IRST) Systems Market Size by Type
- 7.3 Europe Infrared Search & Track (IRST) Systems Market Size by Application
- 7.4 Germany
- 7.5 France
- 7.6 UK
- 7.7 Italy
- 7.8 Russia
- 7.9 Key Economic Indicators of Few Europe Countries

8 MIDDLE EAST & AFRICA

- 8.1 Middle East & Africa Infrared Search & Track (IRST) Systems by Countries
- 8.2 Middle East & Africa Infrared Search & Track (IRST) Systems Market Size by Type
- 8.3 Middle East & Africa Infrared Search & Track (IRST) Systems Market Size by Application
- 8.4 Egypt
- 8.5 South Africa
- 8.6 Israel
- 8.7 Turkey
- 8.8 GCC Countries

9 MARKET DRIVERS, CHALLENGES AND TRENDS

- 9.1 Market Drivers and Impact
 - 9.1.1 Growing Demand from Key Regions
 - 9.1.2 Growing Demand from Key Applications and Potential Industries
- 9.2 Market Challenges and Impact
- 9.3 Market Trends

10 GLOBAL INFRARED SEARCH & TRACK (IRST) SYSTEMS MARKET FORECAST



- 10.1 Global Infrared Search & Track (IRST) Systems Market Size Forecast (2021-2025)
- 10.2 Global Infrared Search & Track (IRST) Systems Forecast by Regions
- 10.2.1 Global Infrared Search & Track (IRST) Systems Forecast by Regions (2021-2025)
 - 10.2.2 Americas Market Forecast
 - 10.2.3 APAC Market Forecast
 - 10.2.4 Europe Market Forecast
 - 10.2.5 Middle East & Africa Market Forecast
- 10.3 Americas Forecast by Countries
 - 10.3.1 United States Market Forecast
 - 10.3.2 Canada Market Forecast
 - 10.3.3 Mexico Market Forecast
 - 10.3.4 Brazil Market Forecast
- 10.4 APAC Forecast by Countries
- 10.4.1 China Market Forecast
- 10.4.2 Japan Market Forecast
- 10.4.3 Korea Market Forecast
- 10.4.4 Southeast Asia Market Forecast
- 10.4.5 India Market Forecast
- 10.4.6 Australia Market Forecast
- 10.5 Europe Forecast by Countries
 - 10.5.1 Germany Market Forecast
 - 10.5.2 France Market Forecast
 - 10.5.3 UK Market Forecast
 - 10.5.4 Italy Market Forecast
 - 10.5.5 Russia Market Forecast
 - 10.5.6 Spain Market Forecast
- 10.6 Middle East & Africa Forecast by Countries
 - 10.6.1 Egypt Market Forecast
 - 10.6.2 South Africa Market Forecast
 - 10.6.3 Israel Market Forecast
 - 10.6.4 Turkey Market Forecast
 - 10.6.5 GCC Countries Market Forecast
- 10.7 Global Infrared Search & Track (IRST) Systems Forecast by Type
- 10.8 Global Infrared Search & Track (IRST) Systems Forecast by Application

11 KEY PLAYERS ANALYSIS



- 11.1 Leonardo
 - 11.1.1 Company Details
 - 11.1.2 Infrared Search & Track (IRST) Systems Product Offered
- 11.1.3 Leonardo Infrared Search & Track (IRST) Systems Revenue, Gross Margin and Market Share (2018-2020)
 - 11.1.4 Main Business Overview
 - 11.1.5 Leonardo News
- 11.2 Thales Group
 - 11.2.1 Company Details
 - 11.2.2 Infrared Search & Track (IRST) Systems Product Offered
- 11.2.3 Thales Group Infrared Search & Track (IRST) Systems Revenue, Gross Margin and Market Share (2018-2020)
 - 11.2.4 Main Business Overview
 - 11.2.5 Thales Group News
- 11.3 Lockheed Martin
 - 11.3.1 Company Details
 - 11.3.2 Infrared Search & Track (IRST) Systems Product Offered
- 11.3.3 Lockheed Martin Infrared Search & Track (IRST) Systems Revenue, Gross Margin and Market Share (2018-2020)
 - 11.3.4 Main Business Overview
 - 11.3.5 Lockheed Martin News
- 11.4 ASELSAN
 - 11.4.1 Company Details
 - 11.4.2 Infrared Search & Track (IRST) Systems Product Offered
- 11.4.3 ASELSAN Infrared Search & Track (IRST) Systems Revenue, Gross Margin and Market Share (2018-2020)
 - 11.4.4 Main Business Overview
 - 11.4.5 ASELSAN News
- 11.5 Rheinmetall Defence
 - 11.5.1 Company Details
 - 11.5.2 Infrared Search & Track (IRST) Systems Product Offered
- 11.5.3 Rheinmetall Defence Infrared Search & Track (IRST) Systems Revenue, Gross Margin and Market Share (2018-2020)
 - 11.5.4 Main Business Overview
 - 11.5.5 Rheinmetall Defence News
- 11.6 Safran
 - 11.6.1 Company Details
 - 11.6.2 Infrared Search & Track (IRST) Systems Product Offered
- 11.6.3 Safran Infrared Search & Track (IRST) Systems Revenue, Gross Margin and



Market Share (2018-2020)

- 11.6.4 Main Business Overview
- 11.6.5 Safran News
- 11.7 Tonbo Imaging
 - 11.7.1 Company Details
 - 11.7.2 Infrared Search & Track (IRST) Systems Product Offered
- 11.7.3 Tonbo Imaging Infrared Search & Track (IRST) Systems Revenue, Gross Margin and Market Share (2018-2020)
 - 11.7.4 Main Business Overview
 - 11.7.5 Tonbo Imaging News

...

12 RESEARCH FINDINGS AND CONCLUSION



List Of Tables

LIST OF TABLES

- Table 1. Research Methodology
- Table 2. Data Source
- Table 3. Infrared Search & Track (IRST) Systems Market Size CAGR by Region 2015-2025 (\$ Millions)
- Table 4. Major Players of Airborne Platform
- Table 5. Major Players of Naval Platform
- Table 6. Major Players of Land Platform
- Table 7. Major Players of Others
- Table 8. Infrared Search & Track (IRST) Systems Market Size by Type (2014-2019) (\$ Millions)
- Table 9. Global Infrared Search & Track (IRST) Systems Market Size Market Share by Type (2015-2020)
- Table 10. Global Infrared Search & Track (IRST) Systems Market Size by Application (2015-2020) (\$ Millions)
- Table 11. Global Infrared Search & Track (IRST) Systems Market Size Market Share by Application (2015-2020)
- Table 12. Global Infrared Search & Track (IRST) Systems Revenue by Players (2018-2020) (\$ Millions)
- Table 13. Global Infrared Search & Track (IRST) Systems Revenue Market Share by Players (2018-2020)
- Table 14. Global Infrared Search & Track (IRST) Systems Key Players Head office and Products Offered
- Table 15. Infrared Search & Track (IRST) Systems Concentration Ratio (CR3, CR5 and CR10) (2018-2020)
- Table 16. New Products and Potential Entrants
- Table 17. Mergers & Acquisitions, Expansion
- Table 18. Global Infrared Search & Track (IRST) Systems Market Size by Regions 2015-2020 (\$ Millions)
- Table 19. Global Infrared Search & Track (IRST) Systems Market Size Market Share by Regions 2015-2020
- Table 20. Americas Infrared Search & Track (IRST) Systems Market Size by Countries (2015-2020) (\$ Millions)
- Table 21. Americas Infrared Search & Track (IRST) Systems Market Size Market Share by Countries (2015-2020)
- Table 22. Americas Infrared Search & Track (IRST) Systems Market Size by Type



(2015-2020) (\$ Millions)

Table 23. Americas Infrared Search & Track (IRST) Systems Market Size Market Share by Type (2015-2020)

Table 24. Americas Infrared Search & Track (IRST) Systems Market Size by Application (2015-2020) (\$ Millions)

Table 25. Americas Infrared Search & Track (IRST) Systems Market Size Market Share by Application (2015-2020)

Table 26. APAC Infrared Search & Track (IRST) Systems Market Size by Regions (2015-2020) (\$ Millions)

Table 27. APAC Infrared Search & Track (IRST) Systems Market Size Market Share by Regions (2015-2020)

Table 28. APAC Infrared Search & Track (IRST) Systems Market Size by Type (2015-2020) (\$ Millions)

Table 29. APAC Infrared Search & Track (IRST) Systems Market Size Market Share by Type (2015-2020)

Table 30. APAC Infrared Search & Track (IRST) Systems Market Size by Application (2015-2020) (\$ Millions)

Table 31. APAC Infrared Search & Track (IRST) Systems Market Size Market Share by Application (2015-2020)

Table 32. Europe Infrared Search & Track (IRST) Systems Market Size by Countries (2015-2020) (\$ Millions)

Table 33. Europe Infrared Search & Track (IRST) Systems Market Size Market Share by Countries (2015-2020)

Table 34. Europe Infrared Search & Track (IRST) Systems Market Size by Type (2015-2020) (\$ Millions)

Table 35. Europe Infrared Search & Track (IRST) Systems Market Size Market Share by Type (2015-2020)

Table 36. Europe Infrared Search & Track (IRST) Systems Market Size by Application (2015-2020) (\$ Millions)

Table 37. Europe Infrared Search & Track (IRST) Systems Market Size Market Share by Application (2015-2020)

Table 38. Middle East & Africa Infrared Search & Track (IRST) Systems Market Size by Countries (2015-2020) (\$ Millions)

Table 39. Middle East & Africa Infrared Search & Track (IRST) Systems Market Size Market Share by Countries (2015-2020)

Table 40. Middle East & Africa Infrared Search & Track (IRST) Systems Market Size by Type (2015-2020) (\$ Millions)

Table 41. Middle East & Africa Infrared Search & Track (IRST) Systems Market Size Market Share by Type (2015-2020)



- Table 42. Middle East & Africa Infrared Search & Track (IRST) Systems Market Size by Application (2015-2020) (\$ Millions)
- Table 43. Middle East & Africa Infrared Search & Track (IRST) Systems Market Size Market Share by Application (2015-2020)
- Table 44. Key and Potential Regions of Infrared Search & Track (IRST) Systems
- Table 45. Key Application and Potential Industries of Infrared Search & Track (IRST) Systems
- Table 46. Key Challenges of Infrared Search & Track (IRST) Systems
- Table 47. Key Trends of Infrared Search & Track (IRST) Systems
- Table 48. Global Infrared Search & Track (IRST) Systems Market Size Forecast by Regions (2021-2025) (\$ Millions)
- Table 49. Global Infrared Search & Track (IRST) Systems Market Size Market Share Forecast by Regions
- Table 50. Global Infrared Search & Track (IRST) Systems Market Size Forecast by Type (2021-2025) (\$ Millions)
- Table 51. Global Infrared Search & Track (IRST) Systems Market Size Market Share Forecast by Type (2021-2025)
- Table 52. Global Infrared Search & Track (IRST) Systems Market Size Forecast by Application (2021-2025) (\$ Millions)
- Table 53. Global Infrared Search & Track (IRST) Systems Market Size Market Share Forecast by Application (2021-2025)
- Table 54. Leonardo Details, Company Total Revenue (in \$ million), Head Office, Infrared Search & Track (IRST) Systems Major Market Areas and Its Competitors
- Table 55. Leonardo Infrared Search & Track (IRST) Systems Product Offered
- Table 56. Leonardo Infrared Search & Track (IRST) Systems Revenue and Gross Margin (2018-2020E)
- Table 57. Leonardo Main Business
- Table 58. Leonardo Latest Developments
- Table 59. Thales Group Details, Company Total Revenue (in \$ million), Head Office,
- Infrared Search & Track (IRST) Systems Major Market Areas and Its Competitors
- Table 60. Thales Group Infrared Search & Track (IRST) Systems Product Offered
- Table 61. Thales Group Main Business
- Table 62. Thales Group Infrared Search & Track (IRST) Systems Revenue and Gross Margin (2018-2020E)
- Table 63. Thales Group Latest Developments
- Table 64. Lockheed Martin Details, Company Total Revenue (in \$ million), Head Office,
- Infrared Search & Track (IRST) Systems Major Market Areas and Its Competitors
- Table 65. Lockheed Martin Infrared Search & Track (IRST) Systems Product Offered
- Table 66. Lockheed Martin Main Business



Table 67. Lockheed Martin Infrared Search & Track (IRST) Systems Revenue and Gross Margin (2018-2020E)

Table 68. Lockheed Martin Latest Developments

Table 69. ASELSAN Details, Company Total Revenue (in \$ million), Head Office, Infrared Search & Track (IRST) Systems Major Market Areas and Its Competitors

Table 70. ASELSAN Infrared Search & Track (IRST) Systems Product Offered

Table 71. ASELSAN Main Business

Table 72. ASELSAN Infrared Search & Track (IRST) Systems Revenue and Gross Margin (2018-2020E)

Table 73. ASELSAN Latest Developments

Table 74. Rheinmetall Defence Details, Company Total Revenue (in \$ million), Head Office, Infrared Search & Track (IRST) Systems Major Market Areas and Its Competitors

Table 75. Rheinmetall Defence Infrared Search & Track (IRST) Systems Product Offered

Table 76. Rheinmetall Defence Main Business

Table 77. Rheinmetall Defence Infrared Search & Track (IRST) Systems Revenue and Gross Margin (2018-2020E)

Table 78. Rheinmetall Defence Latest Developments

Table 79. Safran Details, Company Total Revenue (in \$ million), Head Office, Infrared

Search & Track (IRST) Systems Major Market Areas and Its Competitors

Table 80. Safran Infrared Search & Track (IRST) Systems Product Offered

Table 81. Safran Main Business

Table 82. Safran Infrared Search & Track (IRST) Systems Revenue and Gross Margin (2018-2020E)

Table 83. Safran Latest Developments

Table 84. Tonbo Imaging Details, Company Total Revenue (in \$ million), Head Office, Infrared Search & Track (IRST) Systems Major Market Areas and Its Competitors

Table 85. Tonbo Imaging Infrared Search & Track (IRST) Systems Product Offered

Table 86. Tonbo Imaging Main Business

Table 87. Tonbo Imaging Infrared Search & Track (IRST) Systems Revenue and Gross Margin (2018-2020E)

Table 88. Tonbo Imaging Latest Developments



List Of Figures

LIST OF FIGURES

- Figure 1. Infrared Search & Track (IRST) Systems Report Years Considered
- Figure 2. Market Research Methodology
- Figure 3. Global Infrared Search & Track (IRST) Systems Market Size Growth Rate 2015-2025 (\$ Millions)
- Figure 4. Global Infrared Search & Track (IRST) Systems Market Size Market Share by Type (2015-2020)
- Figure 5. Global Airborne Platform Market Size Growth Rate
- Figure 6. Global Naval Platform Market Size Growth Rate
- Figure 7. Global Land Platform Market Size Growth Rate
- Figure 8. Global Others Market Size Growth Rate
- Figure 9. Infrared Search & Track (IRST) Systems in Defense Sector
- Figure 10. Global Infrared Search & Track (IRST) Systems Market: Defense Sector (2015-2020) (\$ Millions)
- Figure 11. Infrared Search & Track (IRST) Systems in Law Enforcement
- Figure 12. Global Infrared Search & Track (IRST) Systems Market: Law Enforcement (2015-2020) (\$ Millions)
- Figure 13. Infrared Search & Track (IRST) Systems in Homeland Security
- Figure 14. Global Infrared Search & Track (IRST) Systems Market: Homeland Security (2015-2020) (\$ Millions)
- Figure 15. Global Homeland Security YoY Growth (\$ Millions)
- Figure 16. Infrared Search & Track (IRST) Systems in Others
- Figure 17. Global Infrared Search & Track (IRST) Systems Market: Others (2015-2020) (\$ Millions)
- Figure 18. Global Others YoY Growth (\$ Millions)
- Figure 19. Global Infrared Search & Track (IRST) Systems Market Size Market Share by Application in 2019
- Figure 20. Global Infrared Search & Track (IRST) Systems Market Size Market Share by Regions 2015-2020
- Figure 21. Americas Infrared Search & Track (IRST) Systems Market Size 2015-2020 (\$ Millions)
- Figure 22. APAC Infrared Search & Track (IRST) Systems Market Size 2015-2020 (\$ Millions)
- Figure 23. Europe Infrared Search & Track (IRST) Systems Market Size 2015-2020 (\$ Millions)
- Figure 24. Middle East & Africa Infrared Search & Track (IRST) Systems Market Size



2015-2020 (\$ Millions)

Figure 25. Americas Infrared Search & Track (IRST) Systems Market Size Market Share by Countries in 2019

Figure 26. Americas Infrared Search & Track (IRST) Systems Market Size Market Share by Type in 2019

Figure 27. Americas Infrared Search & Track (IRST) Systems Market Size Market Share by Application in 2019

Figure 28. United States Infrared Search & Track (IRST) Systems Market Size Growth 2015-2020 (\$ Millions)

Figure 29. Canada Infrared Search & Track (IRST) Systems Market Size Growth 2015-2020 (\$ Millions)

Figure 30. Mexico Infrared Search & Track (IRST) Systems Market Size Growth 2015-2020 (\$ Millions)

Figure 31. APAC Infrared Search & Track (IRST) Systems Market Size Market Share by Regions in 2019

Figure 32. APAC Infrared Search & Track (IRST) Systems Market Size Market Share by Type in 2019

Figure 33. APAC Infrared Search & Track (IRST) Systems Market Size Market Share by Application in 2019

Figure 34. China Infrared Search & Track (IRST) Systems Market Size Growth 2015-2020 (\$ Millions)

Figure 35. Japan Infrared Search & Track (IRST) Systems Market Size Growth 2015-2020 (\$ Millions)

Figure 36. Korea Infrared Search & Track (IRST) Systems Market Size Growth 2015-2020 (\$ Millions)

Figure 37. Southeast Asia Infrared Search & Track (IRST) Systems Market Size Growth 2015-2020 (\$ Millions)

Figure 38. India Infrared Search & Track (IRST) Systems Market Size Growth 2015-2020 (\$ Millions)

Figure 39. Australia Infrared Search & Track (IRST) Systems Market Size Growth 2015-2020 (\$ Millions)

Figure 40. Europe Infrared Search & Track (IRST) Systems Market Size Market Share by Countries in 2019

Figure 41. Europe Infrared Search & Track (IRST) Systems Market Size Market Share by Type in 2019

Figure 42. Europe Infrared Search & Track (IRST) Systems Market Size Market Share by Application in 2019

Figure 43. Germany Infrared Search & Track (IRST) Systems Market Size Growth 2015-2020 (\$ Millions)



Figure 44. France Infrared Search & Track (IRST) Systems Market Size Growth 2015-2020 (\$ Millions)

Figure 45. UK Infrared Search & Track (IRST) Systems Market Size Growth 2015-2020 (\$ Millions)

Figure 46. Italy Infrared Search & Track (IRST) Systems Market Size Growth 2015-2020 (\$ Millions)

Figure 47. Russia Infrared Search & Track (IRST) Systems Market Size Growth 2015-2020 (\$ Millions)

Figure 48. Spain Infrared Search & Track (IRST) Systems Market Size Growth 2015-2020 (\$ Millions)

Figure 49. Middle East & Africa Infrared Search & Track (IRST) Systems Market Size Market Share by Countries in 2019

Figure 50. Middle East & Africa Infrared Search & Track (IRST) Systems Market Size Market Share by Type in 2019

Figure 51. Middle East & Africa Infrared Search & Track (IRST) Systems Market Size Market Share by Application in 2019

Figure 52. Egypt Infrared Search & Track (IRST) Systems Market Size Growth 2015-2020 (\$ Millions)

Figure 53. South Africa Infrared Search & Track (IRST) Systems Market Size Growth 2015-2020 (\$ Millions)

Figure 54. Israel Infrared Search & Track (IRST) Systems Market Size Growth 2015-2020 (\$ Millions)

Figure 55. Turkey Infrared Search & Track (IRST) Systems Market Size Growth 2015-2020 (\$ Millions)

Figure 56. GCC Countries Infrared Search & Track (IRST) Systems Market Size Growth 2015-2020 (\$ Millions)

Figure 57. Global Infrared Search & Track (IRST) Systems arket Size Forecast (2021-2025) (\$ Millions)

Figure 58. Americas Infrared Search & Track (IRST) Systems Market Size 2021-2025 (\$ Millions)

Figure 59. APAC Infrared Search & Track (IRST) Systems Market Size 2021-2025 (\$ Millions)

Figure 60. Europe Infrared Search & Track (IRST) Systems Market Size 2021-2025 (\$ Millions)

Figure 61. Middle East & Africa Infrared Search & Track (IRST) Systems Market Size 2021-2025 (\$ Millions)

Figure 62. United States Infrared Search & Track (IRST) Systems Market Size 2021-2025 (\$ Millions)

Figure 63. Canada Infrared Search & Track (IRST) Systems Market Size 2021-2025 (\$



Millions)

- Figure 64. Mexico Infrared Search & Track (IRST) Systems Market Size 2021-2025 (\$ Millions)
- Figure 65. Brazil Infrared Search & Track (IRST) Systems Market Size 2021-2025 (\$ Millions)
- Figure 66. China Infrared Search & Track (IRST) Systems Market Size 2021-2025 (\$ Millions)
- Figure 67. Japan Infrared Search & Track (IRST) Systems Market Size 2021-2025 (\$ Millions)
- Figure 68. Korea Infrared Search & Track (IRST) Systems Market Size 2021-2025 (\$ Millions)
- Figure 69. Southeast Asia Infrared Search & Track (IRST) Systems Market Size 2021-2025 (\$ Millions)
- Figure 70. India Infrared Search & Track (IRST) Systems Market Size 2021-2025 (\$ Millions)
- Figure 71. Australia Infrared Search & Track (IRST) Systems Market Size 2021-2025 (\$ Millions)
- Figure 72. Germany Infrared Search & Track (IRST) Systems Market Size 2021-2025 (\$ Millions)
- Figure 73. France Infrared Search & Track (IRST) Systems Market Size 2021-2025 (\$ Millions)
- Figure 74. UK Infrared Search & Track (IRST) Systems Market Size 2021-2025 (\$ Millions)
- Figure 75. Italy Infrared Search & Track (IRST) Systems Market Size 2021-2025 (\$ Millions)
- Figure 76. Russia Infrared Search & Track (IRST) Systems Market Size 2021-2025 (\$ Millions)
- Figure 77. Spain Infrared Search & Track (IRST) Systems Market Size 2021-2025 (\$ Millions)
- Figure 78. Egypt Infrared Search & Track (IRST) Systems Market Size 2021-2025 (\$ Millions)
- Figure 79. South Africa Infrared Search & Track (IRST) Systems Market Size 2021-2025 (\$ Millions)
- Figure 80. Israel Infrared Search & Track (IRST) Systems Market Size 2021-2025 (\$ Millions)
- Figure 81. Turkey Infrared Search & Track (IRST) Systems Market Size 2021-2025 (\$ Millions)
- Figure 82. GCC Countries Infrared Search & Track (IRST) Systems Market Size 2021-2025 (\$ Millions)



I would like to order

Product name: Global Infrared Search & Track (IRST) Systems Market Growth (Status and Outlook)

2020-2025

Product link: https://marketpublishers.com/r/I1BC463CBE61EN.html

Price: US\$ 3,660.00 (Single User License / Electronic Delivery)

If you want to order Corporate License or Hard Copy, please, contact our Customer

Service:

info@marketpublishers.com

Payment

First name:

To pay by Credit Card (Visa, MasterCard, American Express, PayPal), please, click button on product page https://marketpublishers.com/r/l1BC463CBE61EN.html

To pay by Wire Transfer, please, fill in your contact details in the form below:

Last name:	
Email:	
Company:	
Address:	
City:	
Zip code:	
Country:	
Tel:	
Fax:	
Your message:	
	**All fields are required
	Custumer signature

Please, note that by ordering from marketpublishers.com you are agreeing to our Terms & Conditions at https://marketpublishers.com/docs/terms.html

To place an order via fax simply print this form, fill in the information below and fax the completed form to +44 20 7900 3970



