

# **Global Ziprasidone Market Growth 2024-2030**

https://marketpublishers.com/r/GB8BBE8F931EN.html

Date: February 2024

Pages: 105

Price: US\$ 3,660.00 (Single User License)

ID: GB8BBE8F931EN

## **Abstracts**

The report requires updating with new data and is sent in 48 hours after order is placed.

According to our LPI (LP Information) latest study, the global Ziprasidone market size was valued at US\$ million in 2023. With growing demand in downstream market, the Ziprasidone is forecast to a readjusted size of US\$ million by 2030 with a CAGR of % during review period.

The research report highlights the growth potential of the global Ziprasidone market. Ziprasidone are expected to show stable growth in the future market. However, product differentiation, reducing costs, and supply chain optimization remain crucial for the widespread adoption of Ziprasidone. Market players need to invest in research and development, forge strategic partnerships, and align their offerings with evolving consumer preferences to capitalize on the immense opportunities presented by the Ziprasidone market.

Ziprasidone, sold under the brand name Geodon among others, is an atypical antipsychotic that is used for the treatment of schizophrenia as well as acute mania and mixed states associated with bipolar disorder. Its immediate release intramuscular injection form is approved for acute agitation in people with schizophrenia.

#### Key Features:

The report on Ziprasidone market reflects various aspects and provide valuable insights into the industry.

Market Size and Growth: The research report provide an overview of the current size and growth of the Ziprasidone market. It may include historical data, market segmentation by Type (e.g., Oral Capsule, Injection), and regional breakdowns.



Market Drivers and Challenges: The report can identify and analyse the factors driving the growth of the Ziprasidone market, such as government regulations, environmental concerns, technological advancements, and changing consumer preferences. It can also highlight the challenges faced by the industry, including infrastructure limitations, range anxiety, and high upfront costs.

Competitive Landscape: The research report provides analysis of the competitive landscape within the Ziprasidone market. It includes profiles of key players, their market share, strategies, and product offerings. The report can also highlight emerging players and their potential impact on the market.

Technological Developments: The research report can delve into the latest technological developments in the Ziprasidone industry. This include advancements in Ziprasidone technology, Ziprasidone new entrants, Ziprasidone new investment, and other innovations that are shaping the future of Ziprasidone.

Downstream Procumbent Preference: The report can shed light on customer procumbent behaviour and adoption trends in the Ziprasidone market. It includes factors influencing customer 'purchasing decisions, preferences for Ziprasidone product.

Government Policies and Incentives: The research report analyse the impact of government policies and incentives on the Ziprasidone market. This may include an assessment of regulatory frameworks, subsidies, tax incentives, and other measures aimed at promoting Ziprasidone market. The report also evaluates the effectiveness of these policies in driving market growth.

Environmental Impact and Sustainability: The research report assess the environmental impact and sustainability aspects of the Ziprasidone market.

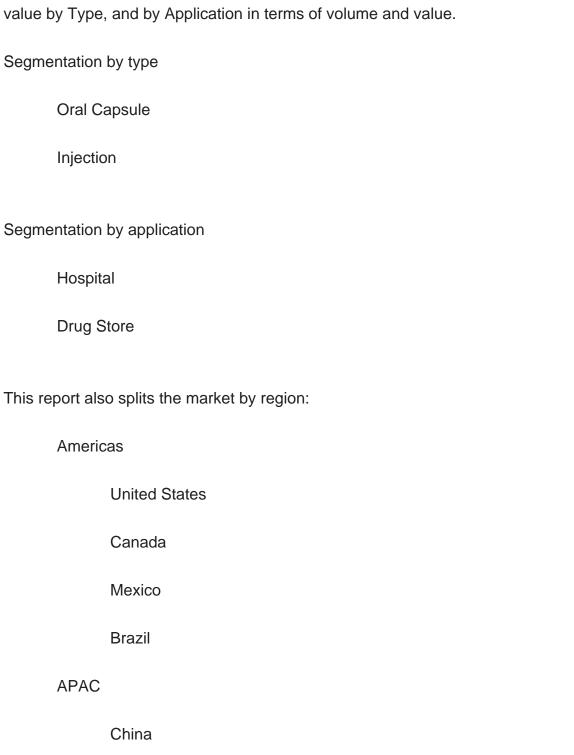
Market Forecasts and Future Outlook: Based on the analysis conducted, the research report provide market forecasts and outlook for the Ziprasidone industry. This includes projections of market size, growth rates, regional trends, and predictions on technological advancements and policy developments.

Recommendations and Opportunities: The report conclude with recommendations for industry stakeholders, policymakers, and investors. It highlights potential opportunities for market players to capitalize on emerging trends, overcome challenges, and contribute to the growth and development of the Ziprasidone market.



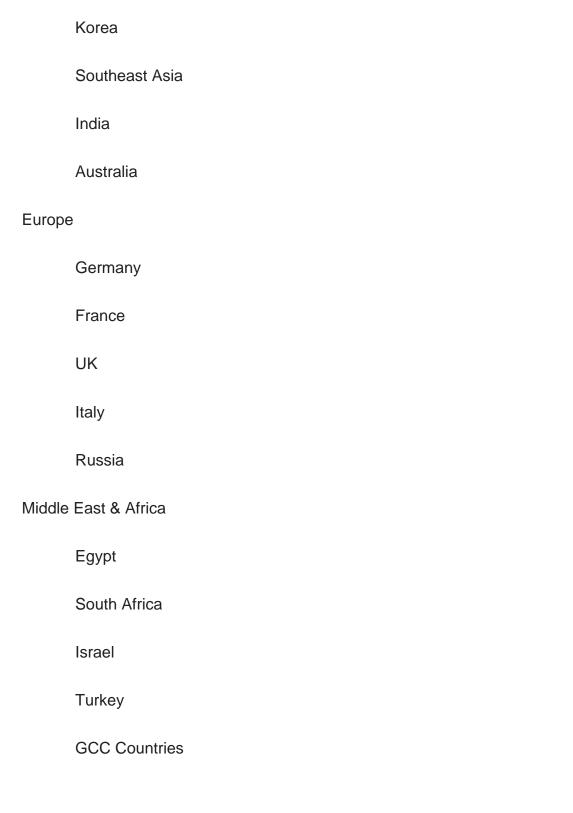
## Market Segmentation:

Ziprasidone market is split by Type and by Application. For the period 2019-2030, the growth among segments provides accurate calculations and forecasts for consumption value by Type, and by Application in terms of volume and value.



Japan

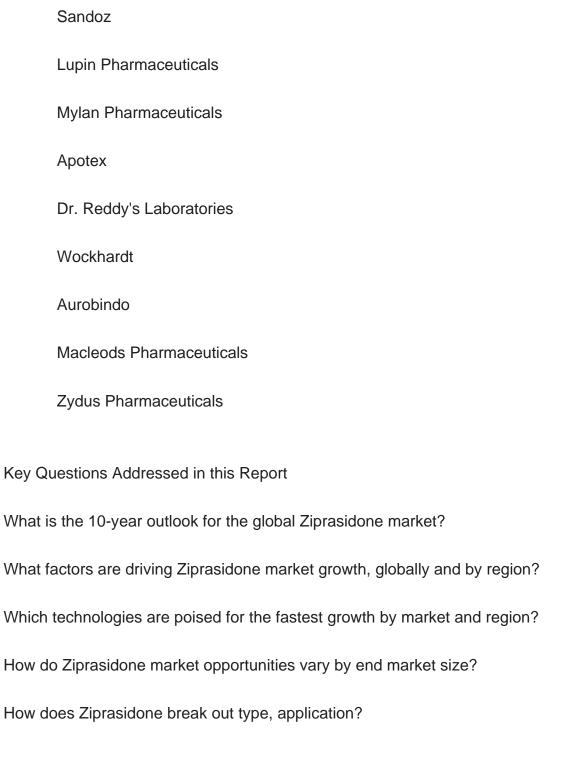




The below companies that are profiled have been selected based on inputs gathered from primary experts and analyzing the company's coverage, product portfolio, its market penetration.

Pfizer







## **Contents**

#### 1 SCOPE OF THE REPORT

- 1.1 Market Introduction
- 1.2 Years Considered
- 1.3 Research Objectives
- 1.4 Market Research Methodology
- 1.5 Research Process and Data Source
- 1.6 Economic Indicators
- 1.7 Currency Considered
- 1.8 Market Estimation Caveats

#### **2 EXECUTIVE SUMMARY**

- 2.1 World Market Overview
  - 2.1.1 Global Ziprasidone Annual Sales 2019-2030
- 2.1.2 World Current & Future Analysis for Ziprasidone by Geographic Region, 2019, 2023 & 2030
- 2.1.3 World Current & Future Analysis for Ziprasidone by Country/Region, 2019, 2023 & 2030
- 2.2 Ziprasidone Segment by Type
  - 2.2.1 Oral Capsule
  - 2.2.2 Injection
- 2.3 Ziprasidone Sales by Type
  - 2.3.1 Global Ziprasidone Sales Market Share by Type (2019-2024)
  - 2.3.2 Global Ziprasidone Revenue and Market Share by Type (2019-2024)
  - 2.3.3 Global Ziprasidone Sale Price by Type (2019-2024)
- 2.4 Ziprasidone Segment by Application
  - 2.4.1 Hospital
  - 2.4.2 Drug Store
- 2.5 Ziprasidone Sales by Application
  - 2.5.1 Global Ziprasidone Sale Market Share by Application (2019-2024)
  - 2.5.2 Global Ziprasidone Revenue and Market Share by Application (2019-2024)
  - 2.5.3 Global Ziprasidone Sale Price by Application (2019-2024)

#### **3 GLOBAL ZIPRASIDONE BY COMPANY**

3.1 Global Ziprasidone Breakdown Data by Company



- 3.1.1 Global Ziprasidone Annual Sales by Company (2019-2024)
- 3.1.2 Global Ziprasidone Sales Market Share by Company (2019-2024)
- 3.2 Global Ziprasidone Annual Revenue by Company (2019-2024)
  - 3.2.1 Global Ziprasidone Revenue by Company (2019-2024)
  - 3.2.2 Global Ziprasidone Revenue Market Share by Company (2019-2024)
- 3.3 Global Ziprasidone Sale Price by Company
- 3.4 Key Manufacturers Ziprasidone Producing Area Distribution, Sales Area, Product Type
  - 3.4.1 Key Manufacturers Ziprasidone Product Location Distribution
  - 3.4.2 Players Ziprasidone Products Offered
- 3.5 Market Concentration Rate Analysis
  - 3.5.1 Competition Landscape Analysis
  - 3.5.2 Concentration Ratio (CR3, CR5 and CR10) & (2019-2024)
- 3.6 New Products and Potential Entrants
- 3.7 Mergers & Acquisitions, Expansion

#### 4 WORLD HISTORIC REVIEW FOR ZIPRASIDONE BY GEOGRAPHIC REGION

- 4.1 World Historic Ziprasidone Market Size by Geographic Region (2019-2024)
- 4.1.1 Global Ziprasidone Annual Sales by Geographic Region (2019-2024)
- 4.1.2 Global Ziprasidone Annual Revenue by Geographic Region (2019-2024)
- 4.2 World Historic Ziprasidone Market Size by Country/Region (2019-2024)
- 4.2.1 Global Ziprasidone Annual Sales by Country/Region (2019-2024)
- 4.2.2 Global Ziprasidone Annual Revenue by Country/Region (2019-2024)
- 4.3 Americas Ziprasidone Sales Growth
- 4.4 APAC Ziprasidone Sales Growth
- 4.5 Europe Ziprasidone Sales Growth
- 4.6 Middle East & Africa Ziprasidone Sales Growth

#### **5 AMERICAS**

- 5.1 Americas Ziprasidone Sales by Country
  - 5.1.1 Americas Ziprasidone Sales by Country (2019-2024)
  - 5.1.2 Americas Ziprasidone Revenue by Country (2019-2024)
- 5.2 Americas Ziprasidone Sales by Type
- 5.3 Americas Ziprasidone Sales by Application
- 5.4 United States
- 5.5 Canada
- 5.6 Mexico



#### 5.7 Brazil

#### 6 APAC

- 6.1 APAC Ziprasidone Sales by Region
  - 6.1.1 APAC Ziprasidone Sales by Region (2019-2024)
  - 6.1.2 APAC Ziprasidone Revenue by Region (2019-2024)
- 6.2 APAC Ziprasidone Sales by Type
- 6.3 APAC Ziprasidone Sales by Application
- 6.4 China
- 6.5 Japan
- 6.6 South Korea
- 6.7 Southeast Asia
- 6.8 India
- 6.9 Australia
- 6.10 China Taiwan

#### **7 EUROPE**

- 7.1 Europe Ziprasidone by Country
  - 7.1.1 Europe Ziprasidone Sales by Country (2019-2024)
  - 7.1.2 Europe Ziprasidone Revenue by Country (2019-2024)
- 7.2 Europe Ziprasidone Sales by Type
- 7.3 Europe Ziprasidone Sales by Application
- 7.4 Germany
- 7.5 France
- 7.6 UK
- 7.7 Italy
- 7.8 Russia

#### **8 MIDDLE EAST & AFRICA**

- 8.1 Middle East & Africa Ziprasidone by Country
  - 8.1.1 Middle East & Africa Ziprasidone Sales by Country (2019-2024)
  - 8.1.2 Middle East & Africa Ziprasidone Revenue by Country (2019-2024)
- 8.2 Middle East & Africa Ziprasidone Sales by Type
- 8.3 Middle East & Africa Ziprasidone Sales by Application
- 8.4 Egypt
- 8.5 South Africa



- 8.6 Israel
- 8.7 Turkey
- 8.8 GCC Countries

## 9 MARKET DRIVERS, CHALLENGES AND TRENDS

- 9.1 Market Drivers & Growth Opportunities
- 9.2 Market Challenges & Risks
- 9.3 Industry Trends

#### 10 MANUFACTURING COST STRUCTURE ANALYSIS

- 10.1 Raw Material and Suppliers
- 10.2 Manufacturing Cost Structure Analysis of Ziprasidone
- 10.3 Manufacturing Process Analysis of Ziprasidone
- 10.4 Industry Chain Structure of Ziprasidone

## 11 MARKETING, DISTRIBUTORS AND CUSTOMER

- 11.1 Sales Channel
  - 11.1.1 Direct Channels
  - 11.1.2 Indirect Channels
- 11.2 Ziprasidone Distributors
- 11.3 Ziprasidone Customer

#### 12 WORLD FORECAST REVIEW FOR ZIPRASIDONE BY GEOGRAPHIC REGION

- 12.1 Global Ziprasidone Market Size Forecast by Region
  - 12.1.1 Global Ziprasidone Forecast by Region (2025-2030)
- 12.1.2 Global Ziprasidone Annual Revenue Forecast by Region (2025-2030)
- 12.2 Americas Forecast by Country
- 12.3 APAC Forecast by Region
- 12.4 Europe Forecast by Country
- 12.5 Middle East & Africa Forecast by Country
- 12.6 Global Ziprasidone Forecast by Type
- 12.7 Global Ziprasidone Forecast by Application

#### 13 KEY PLAYERS ANALYSIS



- 13.1 Pfizer
  - 13.1.1 Pfizer Company Information
  - 13.1.2 Pfizer Ziprasidone Product Portfolios and Specifications
  - 13.1.3 Pfizer Ziprasidone Sales, Revenue, Price and Gross Margin (2019-2024)
  - 13.1.4 Pfizer Main Business Overview
  - 13.1.5 Pfizer Latest Developments
- 13.2 Sandoz
  - 13.2.1 Sandoz Company Information
  - 13.2.2 Sandoz Ziprasidone Product Portfolios and Specifications
  - 13.2.3 Sandoz Ziprasidone Sales, Revenue, Price and Gross Margin (2019-2024)
  - 13.2.4 Sandoz Main Business Overview
  - 13.2.5 Sandoz Latest Developments
- 13.3 Lupin Pharmaceuticals
  - 13.3.1 Lupin Pharmaceuticals Company Information
  - 13.3.2 Lupin Pharmaceuticals Ziprasidone Product Portfolios and Specifications
- 13.3.3 Lupin Pharmaceuticals Ziprasidone Sales, Revenue, Price and Gross Margin (2019-2024)
  - 13.3.4 Lupin Pharmaceuticals Main Business Overview
  - 13.3.5 Lupin Pharmaceuticals Latest Developments
- 13.4 Mylan Pharmaceuticals
  - 13.4.1 Mylan Pharmaceuticals Company Information
  - 13.4.2 Mylan Pharmaceuticals Ziprasidone Product Portfolios and Specifications
- 13.4.3 Mylan Pharmaceuticals Ziprasidone Sales, Revenue, Price and Gross Margin (2019-2024)
  - 13.4.4 Mylan Pharmaceuticals Main Business Overview
  - 13.4.5 Mylan Pharmaceuticals Latest Developments
- 13.5 Apotex
  - 13.5.1 Apotex Company Information
  - 13.5.2 Apotex Ziprasidone Product Portfolios and Specifications
  - 13.5.3 Apotex Ziprasidone Sales, Revenue, Price and Gross Margin (2019-2024)
  - 13.5.4 Apotex Main Business Overview
  - 13.5.5 Apotex Latest Developments
- 13.6 Dr. Reddy's Laboratories
  - 13.6.1 Dr. Reddy's Laboratories Company Information
  - 13.6.2 Dr. Reddy's Laboratories Ziprasidone Product Portfolios and Specifications
- 13.6.3 Dr. Reddy's Laboratories Ziprasidone Sales, Revenue, Price and Gross Margin (2019-2024)
  - 13.6.4 Dr. Reddy's Laboratories Main Business Overview
  - 13.6.5 Dr. Reddy's Laboratories Latest Developments



#### 13.7 Wockhardt

- 13.7.1 Wockhardt Company Information
- 13.7.2 Wockhardt Ziprasidone Product Portfolios and Specifications
- 13.7.3 Wockhardt Ziprasidone Sales, Revenue, Price and Gross Margin (2019-2024)
- 13.7.4 Wockhardt Main Business Overview
- 13.7.5 Wockhardt Latest Developments

#### 13.8 Aurobindo

- 13.8.1 Aurobindo Company Information
- 13.8.2 Aurobindo Ziprasidone Product Portfolios and Specifications
- 13.8.3 Aurobindo Ziprasidone Sales, Revenue, Price and Gross Margin (2019-2024)
- 13.8.4 Aurobindo Main Business Overview
- 13.8.5 Aurobindo Latest Developments
- 13.9 Macleods Pharmaceuticals
  - 13.9.1 Macleods Pharmaceuticals Company Information
  - 13.9.2 Macleods Pharmaceuticals Ziprasidone Product Portfolios and Specifications
- 13.9.3 Macleods Pharmaceuticals Ziprasidone Sales, Revenue, Price and Gross Margin (2019-2024)
  - 13.9.4 Macleods Pharmaceuticals Main Business Overview
  - 13.9.5 Macleods Pharmaceuticals Latest Developments
- 13.10 Zydus Pharmaceuticals
  - 13.10.1 Zydus Pharmaceuticals Company Information
  - 13.10.2 Zydus Pharmaceuticals Ziprasidone Product Portfolios and Specifications
- 13.10.3 Zydus Pharmaceuticals Ziprasidone Sales, Revenue, Price and Gross Margin (2019-2024)
  - 13.10.4 Zydus Pharmaceuticals Main Business Overview
  - 13.10.5 Zydus Pharmaceuticals Latest Developments

#### 14 RESEARCH FINDINGS AND CONCLUSION



## **List Of Tables**

#### LIST OF TABLES

- Table 1. Ziprasidone Annual Sales CAGR by Geographic Region (2019, 2023 & 2030) & (\$ millions)
- Table 2. Ziprasidone Annual Sales CAGR by Country/Region (2019, 2023 & 2030) & (\$ millions)
- Table 3. Major Players of Oral Capsule
- Table 4. Major Players of Injection
- Table 5. Global Ziprasidone Sales by Type (2019-2024) & (K Units)
- Table 6. Global Ziprasidone Sales Market Share by Type (2019-2024)
- Table 7. Global Ziprasidone Revenue by Type (2019-2024) & (\$ million)
- Table 8. Global Ziprasidone Revenue Market Share by Type (2019-2024)
- Table 9. Global Ziprasidone Sale Price by Type (2019-2024) & (USD/Unit)
- Table 10. Global Ziprasidone Sales by Application (2019-2024) & (K Units)
- Table 11. Global Ziprasidone Sales Market Share by Application (2019-2024)
- Table 12. Global Ziprasidone Revenue by Application (2019-2024)
- Table 13. Global Ziprasidone Revenue Market Share by Application (2019-2024)
- Table 14. Global Ziprasidone Sale Price by Application (2019-2024) & (USD/Unit)
- Table 15. Global Ziprasidone Sales by Company (2019-2024) & (K Units)
- Table 16. Global Ziprasidone Sales Market Share by Company (2019-2024)
- Table 17. Global Ziprasidone Revenue by Company (2019-2024) (\$ Millions)
- Table 18. Global Ziprasidone Revenue Market Share by Company (2019-2024)
- Table 19. Global Ziprasidone Sale Price by Company (2019-2024) & (USD/Unit)
- Table 20. Key Manufacturers Ziprasidone Producing Area Distribution and Sales Area
- Table 21. Players Ziprasidone Products Offered
- Table 22. Ziprasidone Concentration Ratio (CR3, CR5 and CR10) & (2019-2024)
- Table 23. New Products and Potential Entrants
- Table 24. Mergers & Acquisitions, Expansion
- Table 25. Global Ziprasidone Sales by Geographic Region (2019-2024) & (K Units)
- Table 26. Global Ziprasidone Sales Market Share Geographic Region (2019-2024)
- Table 27. Global Ziprasidone Revenue by Geographic Region (2019-2024) & (\$ millions)
- Table 28. Global Ziprasidone Revenue Market Share by Geographic Region (2019-2024)
- Table 29. Global Ziprasidone Sales by Country/Region (2019-2024) & (K Units)
- Table 30. Global Ziprasidone Sales Market Share by Country/Region (2019-2024)
- Table 31. Global Ziprasidone Revenue by Country/Region (2019-2024) & (\$ millions)



- Table 32. Global Ziprasidone Revenue Market Share by Country/Region (2019-2024)
- Table 33. Americas Ziprasidone Sales by Country (2019-2024) & (K Units)
- Table 34. Americas Ziprasidone Sales Market Share by Country (2019-2024)
- Table 35. Americas Ziprasidone Revenue by Country (2019-2024) & (\$ Millions)
- Table 36. Americas Ziprasidone Revenue Market Share by Country (2019-2024)
- Table 37. Americas Ziprasidone Sales by Type (2019-2024) & (K Units)
- Table 38. Americas Ziprasidone Sales by Application (2019-2024) & (K Units)
- Table 39. APAC Ziprasidone Sales by Region (2019-2024) & (K Units)
- Table 40. APAC Ziprasidone Sales Market Share by Region (2019-2024)
- Table 41. APAC Ziprasidone Revenue by Region (2019-2024) & (\$ Millions)
- Table 42. APAC Ziprasidone Revenue Market Share by Region (2019-2024)
- Table 43. APAC Ziprasidone Sales by Type (2019-2024) & (K Units)
- Table 44. APAC Ziprasidone Sales by Application (2019-2024) & (K Units)
- Table 45. Europe Ziprasidone Sales by Country (2019-2024) & (K Units)
- Table 46. Europe Ziprasidone Sales Market Share by Country (2019-2024)
- Table 47. Europe Ziprasidone Revenue by Country (2019-2024) & (\$ Millions)
- Table 48. Europe Ziprasidone Revenue Market Share by Country (2019-2024)
- Table 49. Europe Ziprasidone Sales by Type (2019-2024) & (K Units)
- Table 50. Europe Ziprasidone Sales by Application (2019-2024) & (K Units)
- Table 51. Middle East & Africa Ziprasidone Sales by Country (2019-2024) & (K Units)
- Table 52. Middle East & Africa Ziprasidone Sales Market Share by Country (2019-2024)
- Table 53. Middle East & Africa Ziprasidone Revenue by Country (2019-2024) & (\$ Millions)
- Table 54. Middle East & Africa Ziprasidone Revenue Market Share by Country (2019-2024)
- Table 55. Middle East & Africa Ziprasidone Sales by Type (2019-2024) & (K Units)
- Table 56. Middle East & Africa Ziprasidone Sales by Application (2019-2024) & (K Units)
- Table 57. Key Market Drivers & Growth Opportunities of Ziprasidone
- Table 58. Key Market Challenges & Risks of Ziprasidone
- Table 59. Key Industry Trends of Ziprasidone
- Table 60. Ziprasidone Raw Material
- Table 61. Key Suppliers of Raw Materials
- Table 62. Ziprasidone Distributors List
- Table 63. Ziprasidone Customer List
- Table 64. Global Ziprasidone Sales Forecast by Region (2025-2030) & (K Units)
- Table 65. Global Ziprasidone Revenue Forecast by Region (2025-2030) & (\$ millions)
- Table 66. Americas Ziprasidone Sales Forecast by Country (2025-2030) & (K Units)
- Table 67. Americas Ziprasidone Revenue Forecast by Country (2025-2030) & (\$



### millions)

- Table 68. APAC Ziprasidone Sales Forecast by Region (2025-2030) & (K Units)
- Table 69. APAC Ziprasidone Revenue Forecast by Region (2025-2030) & (\$ millions)
- Table 70. Europe Ziprasidone Sales Forecast by Country (2025-2030) & (K Units)
- Table 71. Europe Ziprasidone Revenue Forecast by Country (2025-2030) & (\$ millions)
- Table 72. Middle East & Africa Ziprasidone Sales Forecast by Country (2025-2030) & (K Units)
- Table 73. Middle East & Africa Ziprasidone Revenue Forecast by Country (2025-2030) & (\$ millions)
- Table 74. Global Ziprasidone Sales Forecast by Type (2025-2030) & (K Units)
- Table 75. Global Ziprasidone Revenue Forecast by Type (2025-2030) & (\$ Millions)
- Table 76. Global Ziprasidone Sales Forecast by Application (2025-2030) & (K Units)
- Table 77. Global Ziprasidone Revenue Forecast by Application (2025-2030) & (\$ Millions)
- Table 78. Pfizer Basic Information, Ziprasidone Manufacturing Base, Sales Area and Its Competitors
- Table 79. Pfizer Ziprasidone Product Portfolios and Specifications
- Table 80. Pfizer Ziprasidone Sales (K Units), Revenue (\$ Million), Price (USD/Unit) and Gross Margin (2019-2024)
- Table 81. Pfizer Main Business
- Table 82. Pfizer Latest Developments
- Table 83. Sandoz Basic Information, Ziprasidone Manufacturing Base, Sales Area and Its Competitors
- Table 84. Sandoz Ziprasidone Product Portfolios and Specifications
- Table 85. Sandoz Ziprasidone Sales (K Units), Revenue (\$ Million), Price (USD/Unit) and Gross Margin (2019-2024)
- Table 86. Sandoz Main Business
- Table 87. Sandoz Latest Developments
- Table 88. Lupin Pharmaceuticals Basic Information, Ziprasidone Manufacturing Base, Sales Area and Its Competitors
- Table 89. Lupin Pharmaceuticals Ziprasidone Product Portfolios and Specifications
- Table 90. Lupin Pharmaceuticals Ziprasidone Sales (K Units), Revenue (\$ Million),
- Price (USD/Unit) and Gross Margin (2019-2024)
- Table 91. Lupin Pharmaceuticals Main Business
- Table 92. Lupin Pharmaceuticals Latest Developments
- Table 93. Mylan Pharmaceuticals Basic Information, Ziprasidone Manufacturing Base,
- Sales Area and Its Competitors
- Table 94. Mylan Pharmaceuticals Ziprasidone Product Portfolios and Specifications
- Table 95. Mylan Pharmaceuticals Ziprasidone Sales (K Units), Revenue (\$ Million),



Price (USD/Unit) and Gross Margin (2019-2024)

Table 96. Mylan Pharmaceuticals Main Business

Table 97. Mylan Pharmaceuticals Latest Developments

Table 98. Apotex Basic Information, Ziprasidone Manufacturing Base, Sales Area and Its Competitors

Table 99. Apotex Ziprasidone Product Portfolios and Specifications

Table 100. Apotex Ziprasidone Sales (K Units), Revenue (\$ Million), Price (USD/Unit) and Gross Margin (2019-2024)

Table 101. Apotex Main Business

Table 102. Apotex Latest Developments

Table 103. Dr. Reddy's Laboratories Basic Information, Ziprasidone Manufacturing

Base, Sales Area and Its Competitors

Table 104. Dr. Reddy's Laboratories Ziprasidone Product Portfolios and Specifications

Table 105. Dr. Reddy's Laboratories Ziprasidone Sales (K Units), Revenue (\$ Million),

Price (USD/Unit) and Gross Margin (2019-2024)

Table 106. Dr. Reddy's Laboratories Main Business

Table 107. Dr. Reddy's Laboratories Latest Developments

Table 108. Wockhardt Basic Information, Ziprasidone Manufacturing Base, Sales Area and Its Competitors

Table 109. Wockhardt Ziprasidone Product Portfolios and Specifications

Table 110. Wockhardt Ziprasidone Sales (K Units), Revenue (\$ Million), Price

(USD/Unit) and Gross Margin (2019-2024)

Table 111. Wockhardt Main Business

Table 112. Wockhardt Latest Developments

Table 113. Aurobindo Basic Information, Ziprasidone Manufacturing Base, Sales Area and Its Competitors

Table 114. Aurobindo Ziprasidone Product Portfolios and Specifications

Table 115. Aurobindo Ziprasidone Sales (K Units), Revenue (\$ Million), Price

(USD/Unit) and Gross Margin (2019-2024)

Table 116. Aurobindo Main Business

Table 117. Aurobindo Latest Developments

Table 118. Macleods Pharmaceuticals Basic Information, Ziprasidone Manufacturing

Base, Sales Area and Its Competitors

Table 119. Macleods Pharmaceuticals Ziprasidone Product Portfolios and Specifications

Table 120. Macleods Pharmaceuticals Ziprasidone Sales (K Units), Revenue (\$ Million),

Price (USD/Unit) and Gross Margin (2019-2024)

Table 121. Macleods Pharmaceuticals Main Business

Table 122. Macleods Pharmaceuticals Latest Developments



Table 123. Zydus Pharmaceuticals Basic Information, Ziprasidone Manufacturing Base, Sales Area and Its Competitors

Table 124. Zydus Pharmaceuticals Ziprasidone Product Portfolios and Specifications

Table 125. Zydus Pharmaceuticals Ziprasidone Sales (K Units), Revenue (\$ Million),

Price (USD/Unit) and Gross Margin (2019-2024)

Table 126. Zydus Pharmaceuticals Main Business

Table 127. Zydus Pharmaceuticals Latest Developments



## **List Of Figures**

#### LIST OF FIGURES

- Figure 1. Picture of Ziprasidone
- Figure 2. Ziprasidone Report Years Considered
- Figure 3. Research Objectives
- Figure 4. Research Methodology
- Figure 5. Research Process and Data Source
- Figure 6. Global Ziprasidone Sales Growth Rate 2019-2030 (K Units)
- Figure 7. Global Ziprasidone Revenue Growth Rate 2019-2030 (\$ Millions)
- Figure 8. Ziprasidone Sales by Region (2019, 2023 & 2030) & (\$ Millions)
- Figure 9. Product Picture of Oral Capsule
- Figure 10. Product Picture of Injection
- Figure 11. Global Ziprasidone Sales Market Share by Type in 2023
- Figure 12. Global Ziprasidone Revenue Market Share by Type (2019-2024)
- Figure 13. Ziprasidone Consumed in Hospital
- Figure 14. Global Ziprasidone Market: Hospital (2019-2024) & (K Units)
- Figure 15. Ziprasidone Consumed in Drug Store
- Figure 16. Global Ziprasidone Market: Drug Store (2019-2024) & (K Units)
- Figure 17. Global Ziprasidone Sales Market Share by Application (2023)
- Figure 18. Global Ziprasidone Revenue Market Share by Application in 2023
- Figure 19. Ziprasidone Sales Market by Company in 2023 (K Units)
- Figure 20. Global Ziprasidone Sales Market Share by Company in 2023
- Figure 21. Ziprasidone Revenue Market by Company in 2023 (\$ Million)
- Figure 22. Global Ziprasidone Revenue Market Share by Company in 2023
- Figure 23. Global Ziprasidone Sales Market Share by Geographic Region (2019-2024)
- Figure 24. Global Ziprasidone Revenue Market Share by Geographic Region in 2023
- Figure 25. Americas Ziprasidone Sales 2019-2024 (K Units)
- Figure 26. Americas Ziprasidone Revenue 2019-2024 (\$ Millions)
- Figure 27. APAC Ziprasidone Sales 2019-2024 (K Units)
- Figure 28. APAC Ziprasidone Revenue 2019-2024 (\$ Millions)
- Figure 29. Europe Ziprasidone Sales 2019-2024 (K Units)
- Figure 30. Europe Ziprasidone Revenue 2019-2024 (\$ Millions)
- Figure 31. Middle East & Africa Ziprasidone Sales 2019-2024 (K Units)
- Figure 32. Middle East & Africa Ziprasidone Revenue 2019-2024 (\$ Millions)
- Figure 33. Americas Ziprasidone Sales Market Share by Country in 2023
- Figure 34. Americas Ziprasidone Revenue Market Share by Country in 2023
- Figure 35. Americas Ziprasidone Sales Market Share by Type (2019-2024)



- Figure 36. Americas Ziprasidone Sales Market Share by Application (2019-2024)
- Figure 37. United States Ziprasidone Revenue Growth 2019-2024 (\$ Millions)
- Figure 38. Canada Ziprasidone Revenue Growth 2019-2024 (\$ Millions)
- Figure 39. Mexico Ziprasidone Revenue Growth 2019-2024 (\$ Millions)
- Figure 40. Brazil Ziprasidone Revenue Growth 2019-2024 (\$ Millions)
- Figure 41. APAC Ziprasidone Sales Market Share by Region in 2023
- Figure 42. APAC Ziprasidone Revenue Market Share by Regions in 2023
- Figure 43. APAC Ziprasidone Sales Market Share by Type (2019-2024)
- Figure 44. APAC Ziprasidone Sales Market Share by Application (2019-2024)
- Figure 45. China Ziprasidone Revenue Growth 2019-2024 (\$ Millions)
- Figure 46. Japan Ziprasidone Revenue Growth 2019-2024 (\$ Millions)
- Figure 47. South Korea Ziprasidone Revenue Growth 2019-2024 (\$ Millions)
- Figure 48. Southeast Asia Ziprasidone Revenue Growth 2019-2024 (\$ Millions)
- Figure 49. India Ziprasidone Revenue Growth 2019-2024 (\$ Millions)
- Figure 50. Australia Ziprasidone Revenue Growth 2019-2024 (\$ Millions)
- Figure 51. China Taiwan Ziprasidone Revenue Growth 2019-2024 (\$ Millions)
- Figure 52. Europe Ziprasidone Sales Market Share by Country in 2023
- Figure 53. Europe Ziprasidone Revenue Market Share by Country in 2023
- Figure 54. Europe Ziprasidone Sales Market Share by Type (2019-2024)
- Figure 55. Europe Ziprasidone Sales Market Share by Application (2019-2024)
- Figure 56. Germany Ziprasidone Revenue Growth 2019-2024 (\$ Millions)
- Figure 57. France Ziprasidone Revenue Growth 2019-2024 (\$ Millions)
- Figure 58. UK Ziprasidone Revenue Growth 2019-2024 (\$ Millions)
- Figure 59. Italy Ziprasidone Revenue Growth 2019-2024 (\$ Millions)
- Figure 60. Russia Ziprasidone Revenue Growth 2019-2024 (\$ Millions)
- Figure 61. Middle East & Africa Ziprasidone Sales Market Share by Country in 2023
- Figure 62. Middle East & Africa Ziprasidone Revenue Market Share by Country in 2023
- Figure 63. Middle East & Africa Ziprasidone Sales Market Share by Type (2019-2024)
- Figure 64. Middle East & Africa Ziprasidone Sales Market Share by Application (2019-2024)
- Figure 65. Egypt Ziprasidone Revenue Growth 2019-2024 (\$ Millions)
- Figure 66. South Africa Ziprasidone Revenue Growth 2019-2024 (\$ Millions)
- Figure 67. Israel Ziprasidone Revenue Growth 2019-2024 (\$ Millions)
- Figure 68. Turkey Ziprasidone Revenue Growth 2019-2024 (\$ Millions)
- Figure 69. GCC Country Ziprasidone Revenue Growth 2019-2024 (\$ Millions)
- Figure 70. Manufacturing Cost Structure Analysis of Ziprasidone in 2023
- Figure 71. Manufacturing Process Analysis of Ziprasidone
- Figure 72. Industry Chain Structure of Ziprasidone
- Figure 73. Channels of Distribution



- Figure 74. Global Ziprasidone Sales Market Forecast by Region (2025-2030)
- Figure 75. Global Ziprasidone Revenue Market Share Forecast by Region (2025-2030)
- Figure 76. Global Ziprasidone Sales Market Share Forecast by Type (2025-2030)
- Figure 77. Global Ziprasidone Revenue Market Share Forecast by Type (2025-2030)
- Figure 78. Global Ziprasidone Sales Market Share Forecast by Application (2025-2030)
- Figure 79. Global Ziprasidone Revenue Market Share Forecast by Application (2025-2030)



#### I would like to order

Product name: Global Ziprasidone Market Growth 2024-2030

Product link: https://marketpublishers.com/r/GB8BBE8F931EN.html

Price: US\$ 3,660.00 (Single User License / Electronic Delivery)

If you want to order Corporate License or Hard Copy, please, contact our Customer

Service:

info@marketpublishers.com

## **Payment**

To pay by Credit Card (Visa, MasterCard, American Express, PayPal), please, click button on product page <a href="https://marketpublishers.com/r/GB8BBE8F931EN.html">https://marketpublishers.com/r/GB8BBE8F931EN.html</a>

To pay by Wire Transfer, please, fill in your contact details in the form below:

First name:		
Last name:		
Email:		
Company:		
Address:		
City:		
Zip code:		
Country:		
Tel:		
Fax:		
Your message:		
	**All fields are required	
	Custumer signature	

Please, note that by ordering from marketpublishers.com you are agreeing to our Terms & Conditions at <a href="https://marketpublishers.com/docs/terms.html">https://marketpublishers.com/docs/terms.html</a>

To place an order via fax simply print this form, fill in the information below and fax the completed form to +44 20 7900 3970