

# Global Zinc Glycinate Market Growth 2024-2030

https://marketpublishers.com/r/G761303AB8BEEN.html

Date: June 2024

Pages: 129

Price: US\$ 3,660.00 (Single User License)

ID: G761303AB8BEEN

# **Abstracts**

The report requires updating with new data and is sent in 48 hours after order is placed.

According to our LPI (LP Information) latest study, the global Zinc Glycinate market size was valued at US\$ million in 2023. With growing demand in downstream market, the Zinc Glycinate is forecast to a readjusted size of US\$ million by 2030 with a CAGR of % during review period.

The research report highlights the growth potential of the global Zinc Glycinate market. Zinc Glycinate are expected to show stable growth in the future market. However, product differentiation, reducing costs, and supply chain optimization remain crucial for the widespread adoption of Zinc Glycinate. Market players need to invest in research and development, forge strategic partnerships, and align their offerings with evolving consumer preferences to capitalize on the immense opportunities presented by the Zinc Glycinate market.

# Key Features:

The report on Zinc Glycinate market reflects various aspects and provide valuable insights into the industry.

Market Size and Growth: The research report provide an overview of the current size and growth of the Zinc Glycinate market. It may include historical data, market segmentation by Type (e.g., Zinc Glycinate 20mg/Tablet, Zinc Glycinate 25mg/Tablet), and regional breakdowns.

Market Drivers and Challenges: The report can identify and analyse the factors driving the growth of the Zinc Glycinate market, such as government regulations, environmental concerns, technological advancements, and changing consumer preferences. It can



also highlight the challenges faced by the industry, including infrastructure limitations, range anxiety, and high upfront costs.

Competitive Landscape: The research report provides analysis of the competitive landscape within the Zinc Glycinate market. It includes profiles of key players, their market share, strategies, and product offerings. The report can also highlight emerging players and their potential impact on the market.

Technological Developments: The research report can delve into the latest technological developments in the Zinc Glycinate industry. This include advancements in Zinc Glycinate technology, Zinc Glycinate new entrants, Zinc Glycinate new investment, and other innovations that are shaping the future of Zinc Glycinate.

Downstream Procumbent Preference: The report can shed light on customer procumbent behaviour and adoption trends in the Zinc Glycinate market. It includes factors influencing customer 'purchasing decisions, preferences for Zinc Glycinate product.

Government Policies and Incentives: The research report analyse the impact of government policies and incentives on the Zinc Glycinate market. This may include an assessment of regulatory frameworks, subsidies, tax incentives, and other measures aimed at promoting Zinc Glycinate market. The report also evaluates the effectiveness of these policies in driving market growth.

Environmental Impact and Sustainability: The research report assess the environmental impact and sustainability aspects of the Zinc Glycinate market.

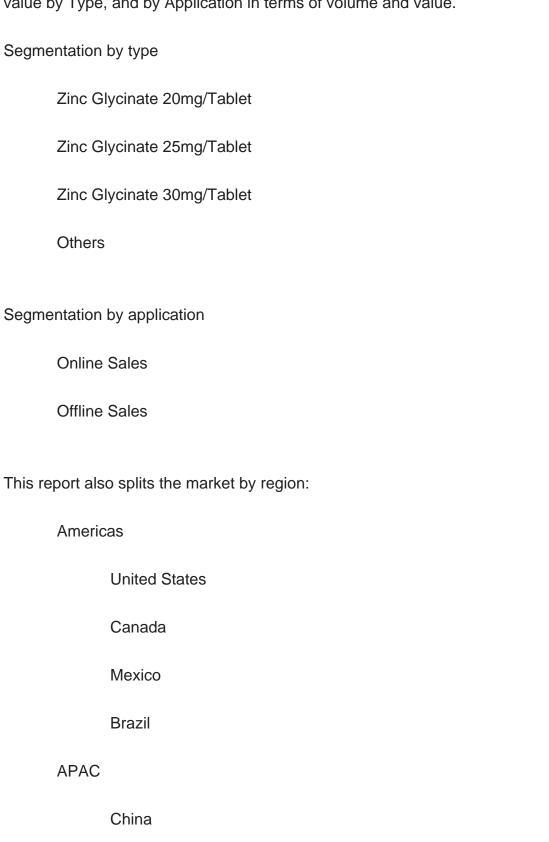
Market Forecasts and Future Outlook: Based on the analysis conducted, the research report provide market forecasts and outlook for the Zinc Glycinate industry. This includes projections of market size, growth rates, regional trends, and predictions on technological advancements and policy developments.

Recommendations and Opportunities: The report conclude with recommendations for industry stakeholders, policymakers, and investors. It highlights potential opportunities for market players to capitalize on emerging trends, overcome challenges, and contribute to the growth and development of the Zinc Glycinate market.

Market Segmentation:

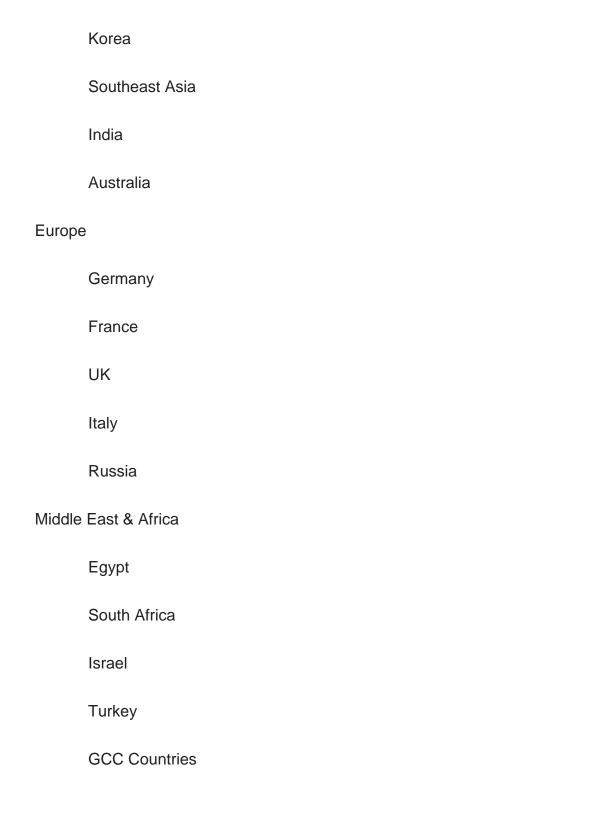


Zinc Glycinate market is split by Type and by Application. For the period 2019-2030, the growth among segments provides accurate calculations and forecasts for consumption value by Type, and by Application in terms of volume and value.



Japan

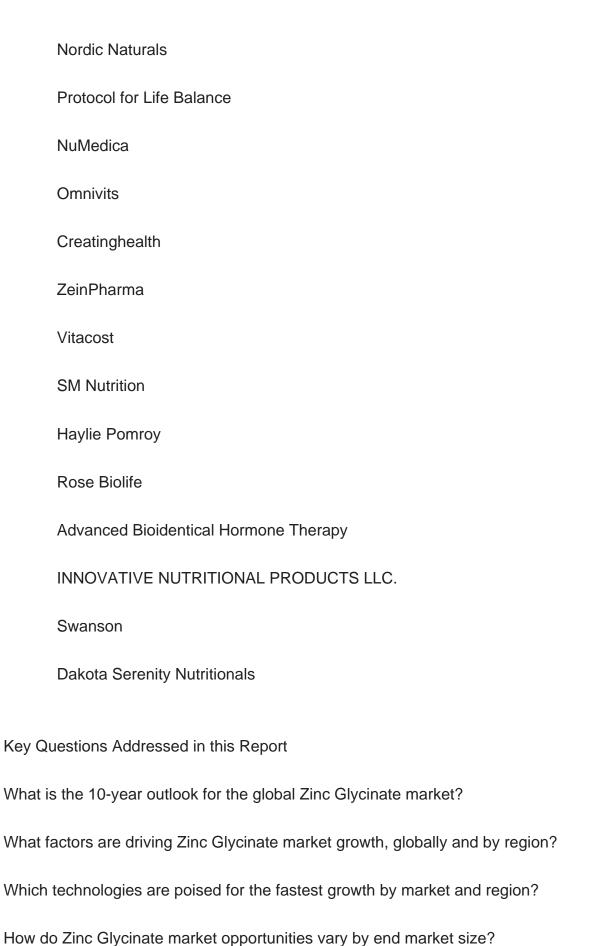




The below companies that are profiled have been selected based on inputs gathered from primary experts and analyzing the company's coverage, product portfolio, its market penetration.

Now Foods







How does Zinc Glycinate break out type, application?



# **Contents**

#### 1 SCOPE OF THE REPORT

- 1.1 Market Introduction
- 1.2 Years Considered
- 1.3 Research Objectives
- 1.4 Market Research Methodology
- 1.5 Research Process and Data Source
- 1.6 Economic Indicators
- 1.7 Currency Considered
- 1.8 Market Estimation Caveats

#### **2 EXECUTIVE SUMMARY**

- 2.1 World Market Overview
  - 2.1.1 Global Zinc Glycinate Annual Sales 2019-2030
- 2.1.2 World Current & Future Analysis for Zinc Glycinate by Geographic Region, 2019, 2023 & 2030
- 2.1.3 World Current & Future Analysis for Zinc Glycinate by Country/Region, 2019, 2023 & 2030
- 2.2 Zinc Glycinate Segment by Type
  - 2.2.1 Zinc Glycinate 20mg/Tablet
  - 2.2.2 Zinc Glycinate 25mg/Tablet
  - 2.2.3 Zinc Glycinate 30mg/Tablet
  - 2.2.4 Others
- 2.3 Zinc Glycinate Sales by Type
  - 2.3.1 Global Zinc Glycinate Sales Market Share by Type (2019-2024)
  - 2.3.2 Global Zinc Glycinate Revenue and Market Share by Type (2019-2024)
  - 2.3.3 Global Zinc Glycinate Sale Price by Type (2019-2024)
- 2.4 Zinc Glycinate Segment by Application
  - 2.4.1 Online Sales
  - 2.4.2 Offline Sales
- 2.5 Zinc Glycinate Sales by Application
  - 2.5.1 Global Zinc Glycinate Sale Market Share by Application (2019-2024)
  - 2.5.2 Global Zinc Glycinate Revenue and Market Share by Application (2019-2024)
  - 2.5.3 Global Zinc Glycinate Sale Price by Application (2019-2024)

## **3 GLOBAL ZINC GLYCINATE BY COMPANY**



- 3.1 Global Zinc Glycinate Breakdown Data by Company
  - 3.1.1 Global Zinc Glycinate Annual Sales by Company (2019-2024)
- 3.1.2 Global Zinc Glycinate Sales Market Share by Company (2019-2024)
- 3.2 Global Zinc Glycinate Annual Revenue by Company (2019-2024)
  - 3.2.1 Global Zinc Glycinate Revenue by Company (2019-2024)
  - 3.2.2 Global Zinc Glycinate Revenue Market Share by Company (2019-2024)
- 3.3 Global Zinc Glycinate Sale Price by Company
- 3.4 Key Manufacturers Zinc Glycinate Producing Area Distribution, Sales Area, Product Type
- 3.4.1 Key Manufacturers Zinc Glycinate Product Location Distribution
- 3.4.2 Players Zinc Glycinate Products Offered
- 3.5 Market Concentration Rate Analysis
  - 3.5.1 Competition Landscape Analysis
  - 3.5.2 Concentration Ratio (CR3, CR5 and CR10) & (2019-2024)
- 3.6 New Products and Potential Entrants
- 3.7 Mergers & Acquisitions, Expansion

#### 4 WORLD HISTORIC REVIEW FOR ZINC GLYCINATE BY GEOGRAPHIC REGION

- 4.1 World Historic Zinc Glycinate Market Size by Geographic Region (2019-2024)
  - 4.1.1 Global Zinc Glycinate Annual Sales by Geographic Region (2019-2024)
- 4.1.2 Global Zinc Glycinate Annual Revenue by Geographic Region (2019-2024)
- 4.2 World Historic Zinc Glycinate Market Size by Country/Region (2019-2024)
  - 4.2.1 Global Zinc Glycinate Annual Sales by Country/Region (2019-2024)
  - 4.2.2 Global Zinc Glycinate Annual Revenue by Country/Region (2019-2024)
- 4.3 Americas Zinc Glycinate Sales Growth
- 4.4 APAC Zinc Glycinate Sales Growth
- 4.5 Europe Zinc Glycinate Sales Growth
- 4.6 Middle East & Africa Zinc Glycinate Sales Growth

#### **5 AMERICAS**

- 5.1 Americas Zinc Glycinate Sales by Country
  - 5.1.1 Americas Zinc Glycinate Sales by Country (2019-2024)
  - 5.1.2 Americas Zinc Glycinate Revenue by Country (2019-2024)
- 5.2 Americas Zinc Glycinate Sales by Type
- 5.3 Americas Zinc Glycinate Sales by Application
- 5.4 United States



- 5.5 Canada
- 5.6 Mexico
- 5.7 Brazil

#### 6 APAC

- 6.1 APAC Zinc Glycinate Sales by Region
  - 6.1.1 APAC Zinc Glycinate Sales by Region (2019-2024)
  - 6.1.2 APAC Zinc Glycinate Revenue by Region (2019-2024)
- 6.2 APAC Zinc Glycinate Sales by Type
- 6.3 APAC Zinc Glycinate Sales by Application
- 6.4 China
- 6.5 Japan
- 6.6 South Korea
- 6.7 Southeast Asia
- 6.8 India
- 6.9 Australia
- 6.10 China Taiwan

#### **7 EUROPE**

- 7.1 Europe Zinc Glycinate by Country
  - 7.1.1 Europe Zinc Glycinate Sales by Country (2019-2024)
  - 7.1.2 Europe Zinc Glycinate Revenue by Country (2019-2024)
- 7.2 Europe Zinc Glycinate Sales by Type
- 7.3 Europe Zinc Glycinate Sales by Application
- 7.4 Germany
- 7.5 France
- 7.6 UK
- 7.7 Italy
- 7.8 Russia

## **8 MIDDLE EAST & AFRICA**

- 8.1 Middle East & Africa Zinc Glycinate by Country
  - 8.1.1 Middle East & Africa Zinc Glycinate Sales by Country (2019-2024)
  - 8.1.2 Middle East & Africa Zinc Glycinate Revenue by Country (2019-2024)
- 8.2 Middle East & Africa Zinc Glycinate Sales by Type
- 8.3 Middle East & Africa Zinc Glycinate Sales by Application



- 8.4 Egypt
- 8.5 South Africa
- 8.6 Israel
- 8.7 Turkey
- 8.8 GCC Countries

# 9 MARKET DRIVERS, CHALLENGES AND TRENDS

- 9.1 Market Drivers & Growth Opportunities
- 9.2 Market Challenges & Risks
- 9.3 Industry Trends

#### 10 MANUFACTURING COST STRUCTURE ANALYSIS

- 10.1 Raw Material and Suppliers
- 10.2 Manufacturing Cost Structure Analysis of Zinc Glycinate
- 10.3 Manufacturing Process Analysis of Zinc Glycinate
- 10.4 Industry Chain Structure of Zinc Glycinate

## 11 MARKETING, DISTRIBUTORS AND CUSTOMER

- 11.1 Sales Channel
  - 11.1.1 Direct Channels
  - 11.1.2 Indirect Channels
- 11.2 Zinc Glycinate Distributors
- 11.3 Zinc Glycinate Customer

# 12 WORLD FORECAST REVIEW FOR ZINC GLYCINATE BY GEOGRAPHIC REGION

- 12.1 Global Zinc Glycinate Market Size Forecast by Region
  - 12.1.1 Global Zinc Glycinate Forecast by Region (2025-2030)
  - 12.1.2 Global Zinc Glycinate Annual Revenue Forecast by Region (2025-2030)
- 12.2 Americas Forecast by Country
- 12.3 APAC Forecast by Region
- 12.4 Europe Forecast by Country
- 12.5 Middle East & Africa Forecast by Country
- 12.6 Global Zinc Glycinate Forecast by Type
- 12.7 Global Zinc Glycinate Forecast by Application



#### 13 KEY PLAYERS ANALYSIS

- 13.1 Now Foods
  - 13.1.1 Now Foods Company Information
  - 13.1.2 Now Foods Zinc Glycinate Product Portfolios and Specifications
- 13.1.3 Now Foods Zinc Glycinate Sales, Revenue, Price and Gross Margin (2019-2024)
  - 13.1.4 Now Foods Main Business Overview
  - 13.1.5 Now Foods Latest Developments
- 13.2 Nordic Naturals
- 13.2.1 Nordic Naturals Company Information
- 13.2.2 Nordic Naturals Zinc Glycinate Product Portfolios and Specifications
- 13.2.3 Nordic Naturals Zinc Glycinate Sales, Revenue, Price and Gross Margin (2019-2024)
  - 13.2.4 Nordic Naturals Main Business Overview
  - 13.2.5 Nordic Naturals Latest Developments
- 13.3 Protocol for Life Balance
  - 13.3.1 Protocol for Life Balance Company Information
  - 13.3.2 Protocol for Life Balance Zinc Glycinate Product Portfolios and Specifications
- 13.3.3 Protocol for Life Balance Zinc Glycinate Sales, Revenue, Price and Gross Margin (2019-2024)
  - 13.3.4 Protocol for Life Balance Main Business Overview
  - 13.3.5 Protocol for Life Balance Latest Developments
- 13.4 NuMedica
  - 13.4.1 NuMedica Company Information
  - 13.4.2 NuMedica Zinc Glycinate Product Portfolios and Specifications
  - 13.4.3 NuMedica Zinc Glycinate Sales, Revenue, Price and Gross Margin (2019-2024)
  - 13.4.4 NuMedica Main Business Overview
  - 13.4.5 NuMedica Latest Developments
- 13.5 Omnivits
  - 13.5.1 Omnivits Company Information
  - 13.5.2 Omnivits Zinc Glycinate Product Portfolios and Specifications
  - 13.5.3 Omnivits Zinc Glycinate Sales, Revenue, Price and Gross Margin (2019-2024)
  - 13.5.4 Omnivits Main Business Overview
  - 13.5.5 Omnivits Latest Developments
- 13.6 Creatinghealth
  - 13.6.1 Creatinghealth Company Information
  - 13.6.2 Creatinghealth Zinc Glycinate Product Portfolios and Specifications



- 13.6.3 Creatinghealth Zinc Glycinate Sales, Revenue, Price and Gross Margin (2019-2024)
  - 13.6.4 Creatinghealth Main Business Overview
  - 13.6.5 Creatinghealth Latest Developments
- 13.7 ZeinPharma
- 13.7.1 ZeinPharma Company Information
- 13.7.2 ZeinPharma Zinc Glycinate Product Portfolios and Specifications
- 13.7.3 ZeinPharma Zinc Glycinate Sales, Revenue, Price and Gross Margin (2019-2024)
  - 13.7.4 ZeinPharma Main Business Overview
  - 13.7.5 ZeinPharma Latest Developments
- 13.8 Vitacost
- 13.8.1 Vitacost Company Information
- 13.8.2 Vitacost Zinc Glycinate Product Portfolios and Specifications
- 13.8.3 Vitacost Zinc Glycinate Sales, Revenue, Price and Gross Margin (2019-2024)
- 13.8.4 Vitacost Main Business Overview
- 13.8.5 Vitacost Latest Developments
- 13.9 SM Nutrition
  - 13.9.1 SM Nutrition Company Information
  - 13.9.2 SM Nutrition Zinc Glycinate Product Portfolios and Specifications
- 13.9.3 SM Nutrition Zinc Glycinate Sales, Revenue, Price and Gross Margin (2019-2024)
  - 13.9.4 SM Nutrition Main Business Overview
  - 13.9.5 SM Nutrition Latest Developments
- 13.10 Haylie Pomroy
  - 13.10.1 Haylie Pomroy Company Information
  - 13.10.2 Haylie Pomroy Zinc Glycinate Product Portfolios and Specifications
- 13.10.3 Haylie Pomroy Zinc Glycinate Sales, Revenue, Price and Gross Margin (2019-2024)
  - 13.10.4 Haylie Pomroy Main Business Overview
  - 13.10.5 Haylie Pomroy Latest Developments
- 13.11 Rose Biolife
  - 13.11.1 Rose Biolife Company Information
  - 13.11.2 Rose Biolife Zinc Glycinate Product Portfolios and Specifications
- 13.11.3 Rose Biolife Zinc Glycinate Sales, Revenue, Price and Gross Margin (2019-2024)
  - 13.11.4 Rose Biolife Main Business Overview
  - 13.11.5 Rose Biolife Latest Developments
- 13.12 Advanced Bioidentical Hormone Therapy



- 13.12.1 Advanced Bioidentical Hormone Therapy Company Information
- 13.12.2 Advanced Bioidentical Hormone Therapy Zinc Glycinate Product Portfolios and Specifications
- 13.12.3 Advanced Bioidentical Hormone Therapy Zinc Glycinate Sales, Revenue, Price and Gross Margin (2019-2024)
- 13.12.4 Advanced Bioidentical Hormone Therapy Main Business Overview
- 13.12.5 Advanced Bioidentical Hormone Therapy Latest Developments
- 13.13 INNOVATIVE NUTRITIONAL PRODUCTS LLC.
  - 13.13.1 INNOVATIVE NUTRITIONAL PRODUCTS LLC. Company Information
- 13.13.2 INNOVATIVE NUTRITIONAL PRODUCTS LLC. Zinc Glycinate Product Portfolios and Specifications
- 13.13.3 INNOVATIVE NUTRITIONAL PRODUCTS LLC. Zinc Glycinate Sales, Revenue, Price and Gross Margin (2019-2024)
  - 13.13.4 INNOVATIVE NUTRITIONAL PRODUCTS LLC. Main Business Overview
- 13.13.5 INNOVATIVE NUTRITIONAL PRODUCTS LLC. Latest Developments
- 13.14 Swanson
  - 13.14.1 Swanson Company Information
  - 13.14.2 Swanson Zinc Glycinate Product Portfolios and Specifications
- 13.14.3 Swanson Zinc Glycinate Sales, Revenue, Price and Gross Margin (2019-2024)
  - 13.14.4 Swanson Main Business Overview
  - 13.14.5 Swanson Latest Developments
- 13.15 Dakota Serenity Nutritionals
  - 13.15.1 Dakota Serenity Nutritionals Company Information
- 13.15.2 Dakota Serenity Nutritionals Zinc Glycinate Product Portfolios and Specifications
- 13.15.3 Dakota Serenity Nutritionals Zinc Glycinate Sales, Revenue, Price and Gross Margin (2019-2024)
  - 13.15.4 Dakota Serenity Nutritionals Main Business Overview
  - 13.15.5 Dakota Serenity Nutritionals Latest Developments

#### 14 RESEARCH FINDINGS AND CONCLUSION



# **List Of Tables**

#### LIST OF TABLES

- Table 1. Zinc Glycinate Annual Sales CAGR by Geographic Region (2019, 2023 &
- 2030) & (\$ millions)
- Table 2. Zinc Glycinate Annual Sales CAGR by Country/Region (2019, 2023 & 2030) & (\$ millions)
- Table 3. Major Players of Zinc Glycinate 20mg/Tablet
- Table 4. Major Players of Zinc Glycinate 25mg/Tablet
- Table 5. Major Players of Zinc Glycinate 30mg/Tablet
- Table 6. Major Players of Others
- Table 7. Global Zinc Glycinate Sales by Type (2019-2024) & (K Units)
- Table 8. Global Zinc Glycinate Sales Market Share by Type (2019-2024)
- Table 9. Global Zinc Glycinate Revenue by Type (2019-2024) & (\$ million)
- Table 10. Global Zinc Glycinate Revenue Market Share by Type (2019-2024)
- Table 11. Global Zinc Glycinate Sale Price by Type (2019-2024) & (USD/Unit)
- Table 12. Global Zinc Glycinate Sales by Application (2019-2024) & (K Units)
- Table 13. Global Zinc Glycinate Sales Market Share by Application (2019-2024)
- Table 14. Global Zinc Glycinate Revenue by Application (2019-2024)
- Table 15. Global Zinc Glycinate Revenue Market Share by Application (2019-2024)
- Table 16. Global Zinc Glycinate Sale Price by Application (2019-2024) & (USD/Unit)
- Table 17. Global Zinc Glycinate Sales by Company (2019-2024) & (K Units)
- Table 18. Global Zinc Glycinate Sales Market Share by Company (2019-2024)
- Table 19. Global Zinc Glycinate Revenue by Company (2019-2024) (\$ Millions)
- Table 20. Global Zinc Glycinate Revenue Market Share by Company (2019-2024)
- Table 21. Global Zinc Glycinate Sale Price by Company (2019-2024) & (USD/Unit)
- Table 22. Key Manufacturers Zinc Glycinate Producing Area Distribution and Sales Area
- Table 23. Players Zinc Glycinate Products Offered
- Table 24. Zinc Glycinate Concentration Ratio (CR3, CR5 and CR10) & (2019-2024)
- Table 25. New Products and Potential Entrants
- Table 26. Mergers & Acquisitions, Expansion
- Table 27. Global Zinc Glycinate Sales by Geographic Region (2019-2024) & (K Units)
- Table 28. Global Zinc Glycinate Sales Market Share Geographic Region (2019-2024)
- Table 29. Global Zinc Glycinate Revenue by Geographic Region (2019-2024) & (\$ millions)
- Table 30. Global Zinc Glycinate Revenue Market Share by Geographic Region (2019-2024)



- Table 31. Global Zinc Glycinate Sales by Country/Region (2019-2024) & (K Units)
- Table 32. Global Zinc Glycinate Sales Market Share by Country/Region (2019-2024)
- Table 33. Global Zinc Glycinate Revenue by Country/Region (2019-2024) & (\$ millions)
- Table 34. Global Zinc Glycinate Revenue Market Share by Country/Region (2019-2024)
- Table 35. Americas Zinc Glycinate Sales by Country (2019-2024) & (K Units)
- Table 36. Americas Zinc Glycinate Sales Market Share by Country (2019-2024)
- Table 37. Americas Zinc Glycinate Revenue by Country (2019-2024) & (\$ Millions)
- Table 38. Americas Zinc Glycinate Revenue Market Share by Country (2019-2024)
- Table 39. Americas Zinc Glycinate Sales by Type (2019-2024) & (K Units)
- Table 40. Americas Zinc Glycinate Sales by Application (2019-2024) & (K Units)
- Table 41. APAC Zinc Glycinate Sales by Region (2019-2024) & (K Units)
- Table 42. APAC Zinc Glycinate Sales Market Share by Region (2019-2024)
- Table 43. APAC Zinc Glycinate Revenue by Region (2019-2024) & (\$ Millions)
- Table 44. APAC Zinc Glycinate Revenue Market Share by Region (2019-2024)
- Table 45. APAC Zinc Glycinate Sales by Type (2019-2024) & (K Units)
- Table 46. APAC Zinc Glycinate Sales by Application (2019-2024) & (K Units)
- Table 47. Europe Zinc Glycinate Sales by Country (2019-2024) & (K Units)
- Table 48. Europe Zinc Glycinate Sales Market Share by Country (2019-2024)
- Table 49. Europe Zinc Glycinate Revenue by Country (2019-2024) & (\$ Millions)
- Table 50. Europe Zinc Glycinate Revenue Market Share by Country (2019-2024)
- Table 51. Europe Zinc Glycinate Sales by Type (2019-2024) & (K Units)
- Table 52. Europe Zinc Glycinate Sales by Application (2019-2024) & (K Units)
- Table 53. Middle East & Africa Zinc Glycinate Sales by Country (2019-2024) & (K Units)
- Table 54. Middle East & Africa Zinc Glycinate Sales Market Share by Country (2019-2024)
- Table 55. Middle East & Africa Zinc Glycinate Revenue by Country (2019-2024) & (\$ Millions)
- Table 56. Middle East & Africa Zinc Glycinate Revenue Market Share by Country (2019-2024)
- Table 57. Middle East & Africa Zinc Glycinate Sales by Type (2019-2024) & (K Units)
- Table 58. Middle East & Africa Zinc Glycinate Sales by Application (2019-2024) & (K Units)
- Table 59. Key Market Drivers & Growth Opportunities of Zinc Glycinate
- Table 60. Key Market Challenges & Risks of Zinc Glycinate
- Table 61. Key Industry Trends of Zinc Glycinate
- Table 62. Zinc Glycinate Raw Material
- Table 63. Key Suppliers of Raw Materials
- Table 64. Zinc Glycinate Distributors List
- Table 65. Zinc Glycinate Customer List



- Table 66. Global Zinc Glycinate Sales Forecast by Region (2025-2030) & (K Units)
- Table 67. Global Zinc Glycinate Revenue Forecast by Region (2025-2030) & (\$ millions)
- Table 68. Americas Zinc Glycinate Sales Forecast by Country (2025-2030) & (K Units)
- Table 69. Americas Zinc Glycinate Revenue Forecast by Country (2025-2030) & (\$ millions)
- Table 70. APAC Zinc Glycinate Sales Forecast by Region (2025-2030) & (K Units)
- Table 71. APAC Zinc Glycinate Revenue Forecast by Region (2025-2030) & (\$ millions)
- Table 72. Europe Zinc Glycinate Sales Forecast by Country (2025-2030) & (K Units)
- Table 73. Europe Zinc Glycinate Revenue Forecast by Country (2025-2030) & (\$ millions)
- Table 74. Middle East & Africa Zinc Glycinate Sales Forecast by Country (2025-2030) & (K Units)
- Table 75. Middle East & Africa Zinc Glycinate Revenue Forecast by Country (2025-2030) & (\$ millions)
- Table 76. Global Zinc Glycinate Sales Forecast by Type (2025-2030) & (K Units)
- Table 77. Global Zinc Glycinate Revenue Forecast by Type (2025-2030) & (\$ Millions)
- Table 78. Global Zinc Glycinate Sales Forecast by Application (2025-2030) & (K Units)
- Table 79. Global Zinc Glycinate Revenue Forecast by Application (2025-2030) & (\$ Millions)
- Table 80. Now Foods Basic Information, Zinc Glycinate Manufacturing Base, Sales Area and Its Competitors
- Table 81. Now Foods Zinc Glycinate Product Portfolios and Specifications
- Table 82. Now Foods Zinc Glycinate Sales (K Units), Revenue (\$ Million), Price (USD/Unit) and Gross Margin (2019-2024)
- Table 83. Now Foods Main Business
- Table 84. Now Foods Latest Developments
- Table 85. Nordic Naturals Basic Information, Zinc Glycinate Manufacturing Base, Sales Area and Its Competitors
- Table 86. Nordic Naturals Zinc Glycinate Product Portfolios and Specifications
- Table 87. Nordic Naturals Zinc Glycinate Sales (K Units), Revenue (\$ Million), Price (USD/Unit) and Gross Margin (2019-2024)
- Table 88. Nordic Naturals Main Business
- Table 89. Nordic Naturals Latest Developments
- Table 90. Protocol for Life Balance Basic Information, Zinc Glycinate Manufacturing Base, Sales Area and Its Competitors
- Table 91. Protocol for Life Balance Zinc Glycinate Product Portfolios and Specifications
- Table 92. Protocol for Life Balance Zinc Glycinate Sales (K Units), Revenue (\$ Million),
- Price (USD/Unit) and Gross Margin (2019-2024)
- Table 93. Protocol for Life Balance Main Business



Table 94. Protocol for Life Balance Latest Developments

Table 95. NuMedica Basic Information, Zinc Glycinate Manufacturing Base, Sales Area and Its Competitors

Table 96. NuMedica Zinc Glycinate Product Portfolios and Specifications

Table 97. NuMedica Zinc Glycinate Sales (K Units), Revenue (\$ Million), Price

(USD/Unit) and Gross Margin (2019-2024)

Table 98. NuMedica Main Business

Table 99. NuMedica Latest Developments

Table 100. Omnivits Basic Information, Zinc Glycinate Manufacturing Base, Sales Area and Its Competitors

Table 101. Omnivits Zinc Glycinate Product Portfolios and Specifications

Table 102. Omnivits Zinc Glycinate Sales (K Units), Revenue (\$ Million), Price

(USD/Unit) and Gross Margin (2019-2024)

Table 103. Omnivits Main Business

Table 104. Omnivits Latest Developments

Table 105. Creatinghealth Basic Information, Zinc Glycinate Manufacturing Base, Sales Area and Its Competitors

Table 106. Creatinghealth Zinc Glycinate Product Portfolios and Specifications

Table 107. Creatinghealth Zinc Glycinate Sales (K Units), Revenue (\$ Million), Price

(USD/Unit) and Gross Margin (2019-2024)

Table 108. Creatinghealth Main Business

Table 109. Creatinghealth Latest Developments

Table 110. ZeinPharma Basic Information, Zinc Glycinate Manufacturing Base, Sales Area and Its Competitors

Table 111. ZeinPharma Zinc Glycinate Product Portfolios and Specifications

Table 112. ZeinPharma Zinc Glycinate Sales (K Units), Revenue (\$ Million), Price

(USD/Unit) and Gross Margin (2019-2024)

Table 113. ZeinPharma Main Business

Table 114. ZeinPharma Latest Developments

Table 115. Vitacost Basic Information, Zinc Glycinate Manufacturing Base, Sales Area and Its Competitors

Table 116. Vitacost Zinc Glycinate Product Portfolios and Specifications

Table 117. Vitacost Zinc Glycinate Sales (K Units), Revenue (\$ Million), Price

(USD/Unit) and Gross Margin (2019-2024)

Table 118. Vitacost Main Business

Table 119. Vitacost Latest Developments

Table 120. SM Nutrition Basic Information, Zinc Glycinate Manufacturing Base, Sales Area and Its Competitors

Table 121. SM Nutrition Zinc Glycinate Product Portfolios and Specifications



Table 122. SM Nutrition Zinc Glycinate Sales (K Units), Revenue (\$ Million), Price (USD/Unit) and Gross Margin (2019-2024)

Table 123. SM Nutrition Main Business

Table 124. SM Nutrition Latest Developments

Table 125. Haylie Pomroy Basic Information, Zinc Glycinate Manufacturing Base, Sales Area and Its Competitors

Table 126. Haylie Pomroy Zinc Glycinate Product Portfolios and Specifications

Table 127. Haylie Pomroy Zinc Glycinate Sales (K Units), Revenue (\$ Million), Price (USD/Unit) and Gross Margin (2019-2024)

Table 128. Haylie Pomroy Main Business

Table 129. Haylie Pomroy Latest Developments

Table 130. Rose Biolife Basic Information, Zinc Glycinate Manufacturing Base, Sales Area and Its Competitors

Table 131. Rose Biolife Zinc Glycinate Product Portfolios and Specifications

Table 132. Rose Biolife Zinc Glycinate Sales (K Units), Revenue (\$ Million), Price (USD/Unit) and Gross Margin (2019-2024)

Table 133. Rose Biolife Main Business

Table 134. Rose Biolife Latest Developments

Table 135. Advanced Bioidentical Hormone Therapy Basic Information, Zinc Glycinate Manufacturing Base, Sales Area and Its Competitors

Table 136. Advanced Bioidentical Hormone Therapy Zinc Glycinate Product Portfolios and Specifications

Table 137. Advanced Bioidentical Hormone Therapy Zinc Glycinate Sales (K Units),

Revenue (\$ Million), Price (USD/Unit) and Gross Margin (2019-2024)

Table 138. Advanced Bioidentical Hormone Therapy Main Business

Table 139. Advanced Bioidentical Hormone Therapy Latest Developments

Table 140. INNOVATIVE NUTRITIONAL PRODUCTS LLC. Basic Information, Zinc Chroinete Manufacturing Base, Sales Area and Ita Competitore

Glycinate Manufacturing Base, Sales Area and Its Competitors

Table 141. INNOVATIVE NUTRITIONAL PRODUCTS LLC. Zinc Glycinate Product Portfolios and Specifications

Table 142. INNOVATIVE NUTRITIONAL PRODUCTS LLC. Zinc Glycinate Sales (K

Units), Revenue (\$ Million), Price (USD/Unit) and Gross Margin (2019-2024)

Table 143. INNOVATIVE NUTRITIONAL PRODUCTS LLC. Main Business

Table 144. INNOVATIVE NUTRITIONAL PRODUCTS LLC. Latest Developments

Table 145. Swanson Basic Information, Zinc Glycinate Manufacturing Base, Sales Area and Its Competitors

Table 146. Swanson Zinc Glycinate Product Portfolios and Specifications

Table 147. Swanson Zinc Glycinate Sales (K Units), Revenue (\$ Million), Price (USD/Unit) and Gross Margin (2019-2024)



Table 148. Swanson Main Business

Table 149. Swanson Latest Developments

Table 150. Dakota Serenity Nutritionals Basic Information, Zinc Glycinate Manufacturing

Base, Sales Area and Its Competitors

Table 151. Dakota Serenity Nutritionals Zinc Glycinate Product Portfolios and

Specifications

Table 152. Dakota Serenity Nutritionals Zinc Glycinate Sales (K Units), Revenue (\$

Million), Price (USD/Unit) and Gross Margin (2019-2024)

Table 153. Dakota Serenity Nutritionals Main Business

Table 154. Dakota Serenity Nutritionals Latest Developments



# **List Of Figures**

#### LIST OF FIGURES

- Figure 1. Picture of Zinc Glycinate
- Figure 2. Zinc Glycinate Report Years Considered
- Figure 3. Research Objectives
- Figure 4. Research Methodology
- Figure 5. Research Process and Data Source
- Figure 6. Global Zinc Glycinate Sales Growth Rate 2019-2030 (K Units)
- Figure 7. Global Zinc Glycinate Revenue Growth Rate 2019-2030 (\$ Millions)
- Figure 8. Zinc Glycinate Sales by Region (2019, 2023 & 2030) & (\$ Millions)
- Figure 9. Product Picture of Zinc Glycinate 20mg/Tablet
- Figure 10. Product Picture of Zinc Glycinate 25mg/Tablet
- Figure 11. Product Picture of Zinc Glycinate 30mg/Tablet
- Figure 12. Product Picture of Others
- Figure 13. Global Zinc Glycinate Sales Market Share by Type in 2023
- Figure 14. Global Zinc Glycinate Revenue Market Share by Type (2019-2024)
- Figure 15. Zinc Glycinate Consumed in Online Sales
- Figure 16. Global Zinc Glycinate Market: Online Sales (2019-2024) & (K Units)
- Figure 17. Zinc Glycinate Consumed in Offline Sales
- Figure 18. Global Zinc Glycinate Market: Offline Sales (2019-2024) & (K Units)
- Figure 19. Global Zinc Glycinate Sales Market Share by Application (2023)
- Figure 20. Global Zinc Glycinate Revenue Market Share by Application in 2023
- Figure 21. Zinc Glycinate Sales Market by Company in 2023 (K Units)
- Figure 22. Global Zinc Glycinate Sales Market Share by Company in 2023
- Figure 23. Zinc Glycinate Revenue Market by Company in 2023 (\$ Million)
- Figure 24. Global Zinc Glycinate Revenue Market Share by Company in 2023
- Figure 25. Global Zinc Glycinate Sales Market Share by Geographic Region (2019-2024)
- Figure 26. Global Zinc Glycinate Revenue Market Share by Geographic Region in 2023
- Figure 27. Americas Zinc Glycinate Sales 2019-2024 (K Units)
- Figure 28. Americas Zinc Glycinate Revenue 2019-2024 (\$ Millions)
- Figure 29. APAC Zinc Glycinate Sales 2019-2024 (K Units)
- Figure 30. APAC Zinc Glycinate Revenue 2019-2024 (\$ Millions)
- Figure 31. Europe Zinc Glycinate Sales 2019-2024 (K Units)
- Figure 32. Europe Zinc Glycinate Revenue 2019-2024 (\$ Millions)
- Figure 33. Middle East & Africa Zinc Glycinate Sales 2019-2024 (K Units)
- Figure 34. Middle East & Africa Zinc Glycinate Revenue 2019-2024 (\$ Millions)



- Figure 35. Americas Zinc Glycinate Sales Market Share by Country in 2023
- Figure 36. Americas Zinc Glycinate Revenue Market Share by Country in 2023
- Figure 37. Americas Zinc Glycinate Sales Market Share by Type (2019-2024)
- Figure 38. Americas Zinc Glycinate Sales Market Share by Application (2019-2024)
- Figure 39. United States Zinc Glycinate Revenue Growth 2019-2024 (\$ Millions)
- Figure 40. Canada Zinc Glycinate Revenue Growth 2019-2024 (\$ Millions)
- Figure 41. Mexico Zinc Glycinate Revenue Growth 2019-2024 (\$ Millions)
- Figure 42. Brazil Zinc Glycinate Revenue Growth 2019-2024 (\$ Millions)
- Figure 43. APAC Zinc Glycinate Sales Market Share by Region in 2023
- Figure 44. APAC Zinc Glycinate Revenue Market Share by Regions in 2023
- Figure 45. APAC Zinc Glycinate Sales Market Share by Type (2019-2024)
- Figure 46. APAC Zinc Glycinate Sales Market Share by Application (2019-2024)
- Figure 47. China Zinc Glycinate Revenue Growth 2019-2024 (\$ Millions)
- Figure 48. Japan Zinc Glycinate Revenue Growth 2019-2024 (\$ Millions)
- Figure 49. South Korea Zinc Glycinate Revenue Growth 2019-2024 (\$ Millions)
- Figure 50. Southeast Asia Zinc Glycinate Revenue Growth 2019-2024 (\$ Millions)
- Figure 51. India Zinc Glycinate Revenue Growth 2019-2024 (\$ Millions)
- Figure 52. Australia Zinc Glycinate Revenue Growth 2019-2024 (\$ Millions)
- Figure 53. China Taiwan Zinc Glycinate Revenue Growth 2019-2024 (\$ Millions)
- Figure 54. Europe Zinc Glycinate Sales Market Share by Country in 2023
- Figure 55. Europe Zinc Glycinate Revenue Market Share by Country in 2023
- Figure 56. Europe Zinc Glycinate Sales Market Share by Type (2019-2024)
- Figure 57. Europe Zinc Glycinate Sales Market Share by Application (2019-2024)
- Figure 58. Germany Zinc Glycinate Revenue Growth 2019-2024 (\$ Millions)
- Figure 59. France Zinc Glycinate Revenue Growth 2019-2024 (\$ Millions)
- Figure 60. UK Zinc Glycinate Revenue Growth 2019-2024 (\$ Millions)
- Figure 61. Italy Zinc Glycinate Revenue Growth 2019-2024 (\$ Millions)
- Figure 62. Russia Zinc Glycinate Revenue Growth 2019-2024 (\$ Millions)
- Figure 63. Middle East & Africa Zinc Glycinate Sales Market Share by Country in 2023
- Figure 64. Middle East & Africa Zinc Glycinate Revenue Market Share by Country in 2023
- Figure 65. Middle East & Africa Zinc Glycinate Sales Market Share by Type (2019-2024)
- Figure 66. Middle East & Africa Zinc Glycinate Sales Market Share by Application (2019-2024)
- Figure 67. Egypt Zinc Glycinate Revenue Growth 2019-2024 (\$ Millions)
- Figure 68. South Africa Zinc Glycinate Revenue Growth 2019-2024 (\$ Millions)
- Figure 69. Israel Zinc Glycinate Revenue Growth 2019-2024 (\$ Millions)
- Figure 70. Turkey Zinc Glycinate Revenue Growth 2019-2024 (\$ Millions)



- Figure 71. GCC Country Zinc Glycinate Revenue Growth 2019-2024 (\$ Millions)
- Figure 72. Manufacturing Cost Structure Analysis of Zinc Glycinate in 2023
- Figure 73. Manufacturing Process Analysis of Zinc Glycinate
- Figure 74. Industry Chain Structure of Zinc Glycinate
- Figure 75. Channels of Distribution
- Figure 76. Global Zinc Glycinate Sales Market Forecast by Region (2025-2030)
- Figure 77. Global Zinc Glycinate Revenue Market Share Forecast by Region (2025-2030)
- Figure 78. Global Zinc Glycinate Sales Market Share Forecast by Type (2025-2030)
- Figure 79. Global Zinc Glycinate Revenue Market Share Forecast by Type (2025-2030)
- Figure 80. Global Zinc Glycinate Sales Market Share Forecast by Application (2025-2030)
- Figure 81. Global Zinc Glycinate Revenue Market Share Forecast by Application (2025-2030)



## I would like to order

Product name: Global Zinc Glycinate Market Growth 2024-2030

Product link: https://marketpublishers.com/r/G761303AB8BEEN.html

Price: US\$ 3,660.00 (Single User License / Electronic Delivery)

If you want to order Corporate License or Hard Copy, please, contact our Customer

Service:

info@marketpublishers.com

# **Payment**

To pay by Credit Card (Visa, MasterCard, American Express, PayPal), please, click button on product page <a href="https://marketpublishers.com/r/G761303AB8BEEN.html">https://marketpublishers.com/r/G761303AB8BEEN.html</a>

To pay by Wire Transfer, please, fill in your contact details in the form below:

First name:	
Last name:	
Email:	
Company:	
Address:	
City:	
Zip code:	
Country:	
Tel:	
Fax:	
Your message:	
	**All fields are required
	Custumer signature

Please, note that by ordering from marketpublishers.com you are agreeing to our Terms & Conditions at <a href="https://marketpublishers.com/docs/terms.html">https://marketpublishers.com/docs/terms.html</a>

To place an order via fax simply print this form, fill in the information below and fax the completed form to +44 20 7900 3970