

Global Zigzag Transformer Market Growth 2023-2029

https://marketpublishers.com/r/G18B4AC2A603EN.html

Date: August 2023

Pages: 109

Price: US\$ 3,660.00 (Single User License)

ID: G18B4AC2A603EN

Abstracts

The report requires updating with new data and is sent in 48 hours after order is placed.

According to our (LP Info Research) latest study, the global Zigzag Transformer market size was valued at US\$ million in 2022. With growing demand in downstream market and recovery from influence of COVID-19 and the Russia-Ukraine War, the Zigzag Transformer is forecast to a readjusted size of US\$ million by 2029 with a CAGR of % during review period.

The research report highlights the growth potential of the global Zigzag Transformer market. With recovery from influence of COVID-19 and the Russia-Ukraine War, Zigzag Transformer are expected to show stable growth in the future market. However, product differentiation, reducing costs, and supply chain optimization remain crucial for the widespread adoption of Zigzag Transformer. Market players need to invest in research and development, forge strategic partnerships, and align their offerings with evolving consumer preferences to capitalize on the immense opportunities presented by the Zigzag Transformer market.

Key Features:

The report on Zigzag Transformer market reflects various aspects and provide valuable insights into the industry.

Market Size and Growth: The research report provide an overview of the current size and growth of the Zigzag Transformer market. It may include historical data, market segmentation by Type (e.g., Oil Cooled Transformer, Air Cooled Transformer), and regional breakdowns.

Market Drivers and Challenges: The report can identify and analyse the factors driving



the growth of the Zigzag Transformer market, such as government regulations, environmental concerns, technological advancements, and changing consumer preferences. It can also highlight the challenges faced by the industry, including infrastructure limitations, range anxiety, and high upfront costs.

Competitive Landscape: The research report provides analysis of the competitive landscape within the Zigzag Transformer market. It includes profiles of key players, their market share, strategies, and product offerings. The report can also highlight emerging players and their potential impact on the market.

Technological Developments: The research report can delve into the latest technological developments in the Zigzag Transformer industry. This include advancements in Zigzag Transformer technology, Zigzag Transformer new entrants, Zigzag Transformer new investment, and other innovations that are shaping the future of Zigzag Transformer.

Downstream Procumbent Preference: The report can shed light on customer procumbent behaviour and adoption trends in the Zigzag Transformer market. It includes factors influencing customer 'purchasing decisions, preferences for Zigzag Transformer product.

Government Policies and Incentives: The research report analyse the impact of government policies and incentives on the Zigzag Transformer market. This may include an assessment of regulatory frameworks, subsidies, tax incentives, and other measures aimed at promoting Zigzag Transformer market. The report also evaluates the effectiveness of these policies in driving market growth.

Environmental Impact and Sustainability: The research report assess the environmental impact and sustainability aspects of the Zigzag Transformer market.

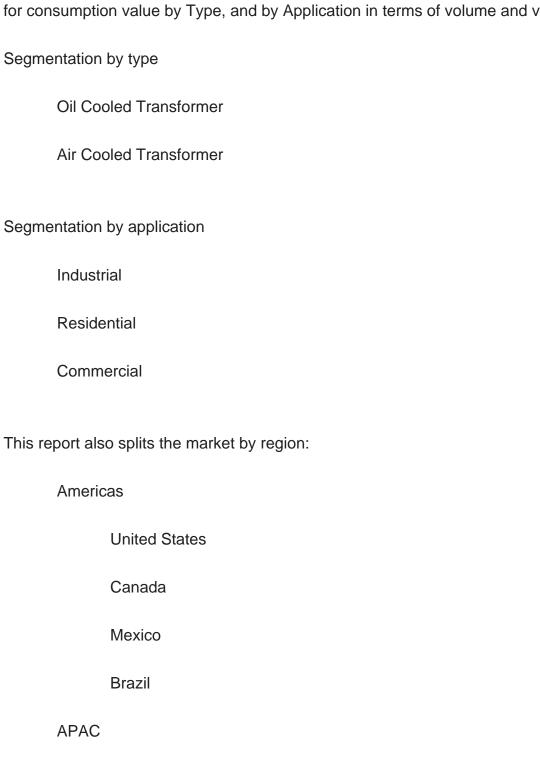
Market Forecasts and Future Outlook: Based on the analysis conducted, the research report provide market forecasts and outlook for the Zigzag Transformer industry. This includes projections of market size, growth rates, regional trends, and predictions on technological advancements and policy developments.

Recommendations and Opportunities: The report conclude with recommendations for industry stakeholders, policymakers, and investors. It highlights potential opportunities for market players to capitalize on emerging trends, overcome challenges, and contribute to the growth and development of the Zigzag Transformer market.



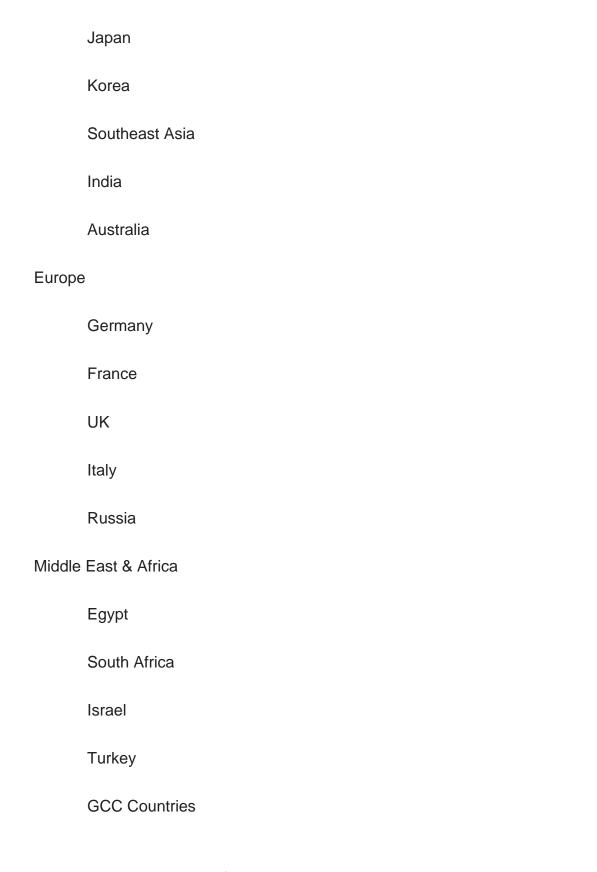
Market Segmentation:

Zigzag Transformer market is split by Type and by Application. For the period 2018-2029, the growth among segments provides accurate calculations and forecasts for consumption value by Type, and by Application in terms of volume and value.



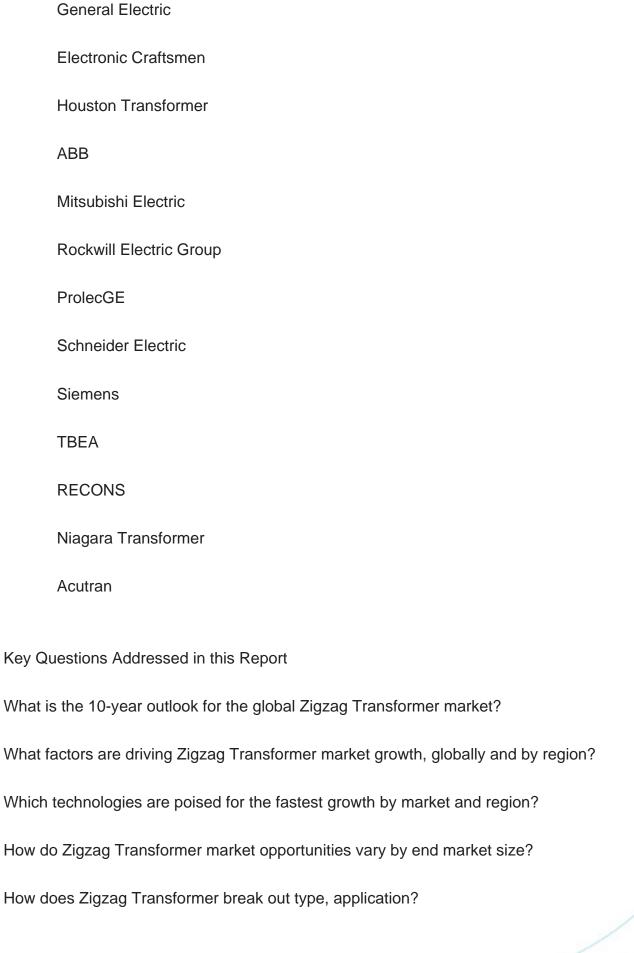
China





The below companies that are profiled have been selected based on inputs gathered from primary experts and analyzing the company's coverage, product portfolio, its market penetration.







What are the influences of COVID-19 and Russia-Ukraine war?



Contents

1 SCOPE OF THE REPORT

- 1.1 Market Introduction
- 1.2 Years Considered
- 1.3 Research Objectives
- 1.4 Market Research Methodology
- 1.5 Research Process and Data Source
- 1.6 Economic Indicators
- 1.7 Currency Considered
- 1.8 Market Estimation Caveats

2 EXECUTIVE SUMMARY

- 2.1 World Market Overview
 - 2.1.1 Global Zigzag Transformer Annual Sales 2018-2029
- 2.1.2 World Current & Future Analysis for Zigzag Transformer by Geographic Region, 2018, 2022 & 2029
- 2.1.3 World Current & Future Analysis for Zigzag Transformer by Country/Region, 2018, 2022 & 2029
- 2.2 Zigzag Transformer Segment by Type
 - 2.2.1 Oil Cooled Transformer
 - 2.2.2 Air Cooled Transformer
- 2.3 Zigzag Transformer Sales by Type
 - 2.3.1 Global Zigzag Transformer Sales Market Share by Type (2018-2023)
 - 2.3.2 Global Zigzag Transformer Revenue and Market Share by Type (2018-2023)
 - 2.3.3 Global Zigzag Transformer Sale Price by Type (2018-2023)
- 2.4 Zigzag Transformer Segment by Application
 - 2.4.1 Industrial
 - 2.4.2 Residential
 - 2.4.3 Commercial
- 2.5 Zigzag Transformer Sales by Application
 - 2.5.1 Global Zigzag Transformer Sale Market Share by Application (2018-2023)
- 2.5.2 Global Zigzag Transformer Revenue and Market Share by Application (2018-2023)
 - 2.5.3 Global Zigzag Transformer Sale Price by Application (2018-2023)

3 GLOBAL ZIGZAG TRANSFORMER BY COMPANY



- 3.1 Global Zigzag Transformer Breakdown Data by Company
- 3.1.1 Global Zigzag Transformer Annual Sales by Company (2018-2023)
- 3.1.2 Global Zigzag Transformer Sales Market Share by Company (2018-2023)
- 3.2 Global Zigzag Transformer Annual Revenue by Company (2018-2023)
 - 3.2.1 Global Zigzag Transformer Revenue by Company (2018-2023)
 - 3.2.2 Global Zigzag Transformer Revenue Market Share by Company (2018-2023)
- 3.3 Global Zigzag Transformer Sale Price by Company
- 3.4 Key Manufacturers Zigzag Transformer Producing Area Distribution, Sales Area, Product Type
 - 3.4.1 Key Manufacturers Zigzag Transformer Product Location Distribution
 - 3.4.2 Players Zigzag Transformer Products Offered
- 3.5 Market Concentration Rate Analysis
 - 3.5.1 Competition Landscape Analysis
 - 3.5.2 Concentration Ratio (CR3, CR5 and CR10) & (2018-2023)
- 3.6 New Products and Potential Entrants
- 3.7 Mergers & Acquisitions, Expansion

4 WORLD HISTORIC REVIEW FOR ZIGZAG TRANSFORMER BY GEOGRAPHIC REGION

- 4.1 World Historic Zigzag Transformer Market Size by Geographic Region (2018-2023)
 - 4.1.1 Global Zigzag Transformer Annual Sales by Geographic Region (2018-2023)
- 4.1.2 Global Zigzag Transformer Annual Revenue by Geographic Region (2018-2023)
- 4.2 World Historic Zigzag Transformer Market Size by Country/Region (2018-2023)
 - 4.2.1 Global Zigzag Transformer Annual Sales by Country/Region (2018-2023)
 - 4.2.2 Global Zigzag Transformer Annual Revenue by Country/Region (2018-2023)
- 4.3 Americas Zigzag Transformer Sales Growth
- 4.4 APAC Zigzag Transformer Sales Growth
- 4.5 Europe Zigzag Transformer Sales Growth
- 4.6 Middle East & Africa Zigzag Transformer Sales Growth

5 AMERICAS

- 5.1 Americas Zigzag Transformer Sales by Country
 - 5.1.1 Americas Zigzag Transformer Sales by Country (2018-2023)
- 5.1.2 Americas Zigzag Transformer Revenue by Country (2018-2023)
- 5.2 Americas Zigzag Transformer Sales by Type
- 5.3 Americas Zigzag Transformer Sales by Application



- 5.4 United States
- 5.5 Canada
- 5.6 Mexico
- 5.7 Brazil

6 APAC

- 6.1 APAC Zigzag Transformer Sales by Region
 - 6.1.1 APAC Zigzag Transformer Sales by Region (2018-2023)
 - 6.1.2 APAC Zigzag Transformer Revenue by Region (2018-2023)
- 6.2 APAC Zigzag Transformer Sales by Type
- 6.3 APAC Zigzag Transformer Sales by Application
- 6.4 China
- 6.5 Japan
- 6.6 South Korea
- 6.7 Southeast Asia
- 6.8 India
- 6.9 Australia
- 6.10 China Taiwan

7 EUROPE

- 7.1 Europe Zigzag Transformer by Country
 - 7.1.1 Europe Zigzag Transformer Sales by Country (2018-2023)
 - 7.1.2 Europe Zigzag Transformer Revenue by Country (2018-2023)
- 7.2 Europe Zigzag Transformer Sales by Type
- 7.3 Europe Zigzag Transformer Sales by Application
- 7.4 Germany
- 7.5 France
- 7.6 UK
- 7.7 Italy
- 7.8 Russia

8 MIDDLE EAST & AFRICA

- 8.1 Middle East & Africa Zigzag Transformer by Country
 - 8.1.1 Middle East & Africa Zigzag Transformer Sales by Country (2018-2023)
 - 8.1.2 Middle East & Africa Zigzag Transformer Revenue by Country (2018-2023)
- 8.2 Middle East & Africa Zigzag Transformer Sales by Type



- 8.3 Middle East & Africa Zigzag Transformer Sales by Application
- 8.4 Egypt
- 8.5 South Africa
- 8.6 Israel
- 8.7 Turkey
- 8.8 GCC Countries

9 MARKET DRIVERS, CHALLENGES AND TRENDS

- 9.1 Market Drivers & Growth Opportunities
- 9.2 Market Challenges & Risks
- 9.3 Industry Trends

10 MANUFACTURING COST STRUCTURE ANALYSIS

- 10.1 Raw Material and Suppliers
- 10.2 Manufacturing Cost Structure Analysis of Zigzag Transformer
- 10.3 Manufacturing Process Analysis of Zigzag Transformer
- 10.4 Industry Chain Structure of Zigzag Transformer

11 MARKETING, DISTRIBUTORS AND CUSTOMER

- 11.1 Sales Channel
 - 11.1.1 Direct Channels
 - 11.1.2 Indirect Channels
- 11.2 Zigzag Transformer Distributors
- 11.3 Zigzag Transformer Customer

12 WORLD FORECAST REVIEW FOR ZIGZAG TRANSFORMER BY GEOGRAPHIC REGION

- 12.1 Global Zigzag Transformer Market Size Forecast by Region
 - 12.1.1 Global Zigzag Transformer Forecast by Region (2024-2029)
- 12.1.2 Global Zigzag Transformer Annual Revenue Forecast by Region (2024-2029)
- 12.2 Americas Forecast by Country
- 12.3 APAC Forecast by Region
- 12.4 Europe Forecast by Country
- 12.5 Middle East & Africa Forecast by Country
- 12.6 Global Zigzag Transformer Forecast by Type



12.7 Global Zigzag Transformer Forecast by Application

13 KEY PLAYERS ANALYSIS

1	3	1	General	I FIG	ctric

- 13.1.1 General Electric Company Information
- 13.1.2 General Electric Zigzag Transformer Product Portfolios and Specifications
- 13.1.3 General Electric Zigzag Transformer Sales, Revenue, Price and Gross Margin (2018-2023)
 - 13.1.4 General Electric Main Business Overview
 - 13.1.5 General Electric Latest Developments
- 13.2 Electronic Craftsmen
 - 13.2.1 Electronic Craftsmen Company Information
 - 13.2.2 Electronic Craftsmen Zigzag Transformer Product Portfolios and Specifications
- 13.2.3 Electronic Craftsmen Zigzag Transformer Sales, Revenue, Price and Gross Margin (2018-2023)
 - 13.2.4 Electronic Craftsmen Main Business Overview
 - 13.2.5 Electronic Craftsmen Latest Developments
- 13.3 Houston Transformer
 - 13.3.1 Houston Transformer Company Information
 - 13.3.2 Houston Transformer Zigzag Transformer Product Portfolios and Specifications
- 13.3.3 Houston Transformer Zigzag Transformer Sales, Revenue, Price and Gross Margin (2018-2023)
 - 13.3.4 Houston Transformer Main Business Overview
 - 13.3.5 Houston Transformer Latest Developments
- 13.4 ABB
 - 13.4.1 ABB Company Information
 - 13.4.2 ABB Zigzag Transformer Product Portfolios and Specifications
- 13.4.3 ABB Zigzag Transformer Sales, Revenue, Price and Gross Margin (2018-2023)
- 13.4.4 ABB Main Business Overview
- 13.4.5 ABB Latest Developments
- 13.5 Mitsubishi Electric
 - 13.5.1 Mitsubishi Electric Company Information
 - 13.5.2 Mitsubishi Electric Zigzag Transformer Product Portfolios and Specifications
- 13.5.3 Mitsubishi Electric Zigzag Transformer Sales, Revenue, Price and Gross Margin (2018-2023)
- 13.5.4 Mitsubishi Electric Main Business Overview
- 13.5.5 Mitsubishi Electric Latest Developments
- 13.6 Rockwill Electric Group



- 13.6.1 Rockwill Electric Group Company Information
- 13.6.2 Rockwill Electric Group Zigzag Transformer Product Portfolios and Specifications
- 13.6.3 Rockwill Electric Group Zigzag Transformer Sales, Revenue, Price and Gross Margin (2018-2023)
 - 13.6.4 Rockwill Electric Group Main Business Overview
 - 13.6.5 Rockwill Electric Group Latest Developments
- 13.7 ProlecGE
 - 13.7.1 ProlecGE Company Information
 - 13.7.2 ProlecGE Zigzag Transformer Product Portfolios and Specifications
- 13.7.3 ProlecGE Zigzag Transformer Sales, Revenue, Price and Gross Margin (2018-2023)
 - 13.7.4 ProlecGE Main Business Overview
 - 13.7.5 ProlecGE Latest Developments
- 13.8 Schneider Electric
 - 13.8.1 Schneider Electric Company Information
 - 13.8.2 Schneider Electric Zigzag Transformer Product Portfolios and Specifications
- 13.8.3 Schneider Electric Zigzag Transformer Sales, Revenue, Price and Gross Margin (2018-2023)
 - 13.8.4 Schneider Electric Main Business Overview
 - 13.8.5 Schneider Electric Latest Developments
- 13.9 Siemens
 - 13.9.1 Siemens Company Information
 - 13.9.2 Siemens Zigzag Transformer Product Portfolios and Specifications
- 13.9.3 Siemens Zigzag Transformer Sales, Revenue, Price and Gross Margin (2018-2023)
 - 13.9.4 Siemens Main Business Overview
 - 13.9.5 Siemens Latest Developments
- 13.10 TBEA
 - 13.10.1 TBEA Company Information
 - 13.10.2 TBEA Zigzag Transformer Product Portfolios and Specifications
- 13.10.3 TBEA Zigzag Transformer Sales, Revenue, Price and Gross Margin (2018-2023)
 - 13.10.4 TBEA Main Business Overview
 - 13.10.5 TBEA Latest Developments
- **13.11 RECONS**
 - 13.11.1 RECONS Company Information
 - 13.11.2 RECONS Zigzag Transformer Product Portfolios and Specifications
- 13.11.3 RECONS Zigzag Transformer Sales, Revenue, Price and Gross Margin



(2018-2023)

- 13.11.4 RECONS Main Business Overview
- 13.11.5 RECONS Latest Developments
- 13.12 Niagara Transformer
 - 13.12.1 Niagara Transformer Company Information
- 13.12.2 Niagara Transformer Zigzag Transformer Product Portfolios and Specifications
- 13.12.3 Niagara Transformer Zigzag Transformer Sales, Revenue, Price and Gross Margin (2018-2023)
 - 13.12.4 Niagara Transformer Main Business Overview
 - 13.12.5 Niagara Transformer Latest Developments
- 13.13 Acutran
 - 13.13.1 Acutran Company Information
 - 13.13.2 Acutran Zigzag Transformer Product Portfolios and Specifications
- 13.13.3 Acutran Zigzag Transformer Sales, Revenue, Price and Gross Margin (2018-2023)
 - 13.13.4 Acutran Main Business Overview
 - 13.13.5 Acutran Latest Developments

14 RESEARCH FINDINGS AND CONCLUSION



List Of Tables

LIST OF TABLES

- Table 1. Zigzag Transformer Annual Sales CAGR by Geographic Region (2018, 2022 &
- 2029) & (\$ millions)
- Table 2. Zigzag Transformer Annual Sales CAGR by Country/Region (2018, 2022 &
- 2029) & (\$ millions)
- Table 3. Major Players of Oil Cooled Transformer
- Table 4. Major Players of Air Cooled Transformer
- Table 5. Global Zigzag Transformer Sales by Type (2018-2023) & (K Units)
- Table 6. Global Zigzag Transformer Sales Market Share by Type (2018-2023)
- Table 7. Global Zigzag Transformer Revenue by Type (2018-2023) & (\$ million)
- Table 8. Global Zigzag Transformer Revenue Market Share by Type (2018-2023)
- Table 9. Global Zigzag Transformer Sale Price by Type (2018-2023) & (US\$/Unit)
- Table 10. Global Zigzag Transformer Sales by Application (2018-2023) & (K Units)
- Table 11. Global Zigzag Transformer Sales Market Share by Application (2018-2023)
- Table 12. Global Zigzag Transformer Revenue by Application (2018-2023)
- Table 13. Global Zigzag Transformer Revenue Market Share by Application (2018-2023)
- Table 14. Global Zigzag Transformer Sale Price by Application (2018-2023) & (US\$/Unit)
- Table 15. Global Zigzag Transformer Sales by Company (2018-2023) & (K Units)
- Table 16. Global Zigzag Transformer Sales Market Share by Company (2018-2023)
- Table 17. Global Zigzag Transformer Revenue by Company (2018-2023) (\$ Millions)
- Table 18. Global Zigzag Transformer Revenue Market Share by Company (2018-2023)
- Table 19. Global Zigzag Transformer Sale Price by Company (2018-2023) & (US\$/Unit)
- Table 20. Key Manufacturers Zigzag Transformer Producing Area Distribution and Sales Area
- Table 21. Players Zigzag Transformer Products Offered
- Table 22. Zigzag Transformer Concentration Ratio (CR3, CR5 and CR10) & (2018-2023)
- Table 23. New Products and Potential Entrants
- Table 24. Mergers & Acquisitions, Expansion
- Table 25. Global Zigzag Transformer Sales by Geographic Region (2018-2023) & (K Units)
- Table 26. Global Zigzag Transformer Sales Market Share Geographic Region (2018-2023)
- Table 27. Global Zigzag Transformer Revenue by Geographic Region (2018-2023) & (\$



millions)

- Table 28. Global Zigzag Transformer Revenue Market Share by Geographic Region (2018-2023)
- Table 29. Global Zigzag Transformer Sales by Country/Region (2018-2023) & (K Units)
- Table 30. Global Zigzag Transformer Sales Market Share by Country/Region (2018-2023)
- Table 31. Global Zigzag Transformer Revenue by Country/Region (2018-2023) & (\$ millions)
- Table 32. Global Zigzag Transformer Revenue Market Share by Country/Region (2018-2023)
- Table 33. Americas Zigzag Transformer Sales by Country (2018-2023) & (K Units)
- Table 34. Americas Zigzag Transformer Sales Market Share by Country (2018-2023)
- Table 35. Americas Zigzag Transformer Revenue by Country (2018-2023) & (\$ Millions)
- Table 36. Americas Zigzag Transformer Revenue Market Share by Country (2018-2023)
- Table 37. Americas Zigzag Transformer Sales by Type (2018-2023) & (K Units)
- Table 38. Americas Zigzag Transformer Sales by Application (2018-2023) & (K Units)
- Table 39. APAC Zigzag Transformer Sales by Region (2018-2023) & (K Units)
- Table 40. APAC Zigzag Transformer Sales Market Share by Region (2018-2023)
- Table 41. APAC Zigzag Transformer Revenue by Region (2018-2023) & (\$ Millions)
- Table 42. APAC Zigzag Transformer Revenue Market Share by Region (2018-2023)
- Table 43. APAC Zigzag Transformer Sales by Type (2018-2023) & (K Units)
- Table 44. APAC Zigzag Transformer Sales by Application (2018-2023) & (K Units)
- Table 45. Europe Zigzag Transformer Sales by Country (2018-2023) & (K Units)
- Table 46. Europe Zigzag Transformer Sales Market Share by Country (2018-2023)
- Table 47. Europe Zigzag Transformer Revenue by Country (2018-2023) & (\$ Millions)
- Table 48. Europe Zigzag Transformer Revenue Market Share by Country (2018-2023)
- Table 49. Europe Zigzag Transformer Sales by Type (2018-2023) & (K Units)
- Table 50. Europe Zigzag Transformer Sales by Application (2018-2023) & (K Units)
- Table 51. Middle East & Africa Zigzag Transformer Sales by Country (2018-2023) & (K Units)
- Table 52. Middle East & Africa Zigzag Transformer Sales Market Share by Country (2018-2023)
- Table 53. Middle East & Africa Zigzag Transformer Revenue by Country (2018-2023) & (\$ Millions)
- Table 54. Middle East & Africa Zigzag Transformer Revenue Market Share by Country (2018-2023)
- Table 55. Middle East & Africa Zigzag Transformer Sales by Type (2018-2023) & (K Units)



- Table 56. Middle East & Africa Zigzag Transformer Sales by Application (2018-2023) & (K Units)
- Table 57. Key Market Drivers & Growth Opportunities of Zigzag Transformer
- Table 58. Key Market Challenges & Risks of Zigzag Transformer
- Table 59. Key Industry Trends of Zigzag Transformer
- Table 60. Zigzag Transformer Raw Material
- Table 61. Key Suppliers of Raw Materials
- Table 62. Zigzag Transformer Distributors List
- Table 63. Zigzag Transformer Customer List
- Table 64. Global Zigzag Transformer Sales Forecast by Region (2024-2029) & (K Units)
- Table 65. Global Zigzag Transformer Revenue Forecast by Region (2024-2029) & (\$ millions)
- Table 66. Americas Zigzag Transformer Sales Forecast by Country (2024-2029) & (K Units)
- Table 67. Americas Zigzag Transformer Revenue Forecast by Country (2024-2029) & (\$ millions)
- Table 68. APAC Zigzag Transformer Sales Forecast by Region (2024-2029) & (K Units)
- Table 69. APAC Zigzag Transformer Revenue Forecast by Region (2024-2029) & (\$ millions)
- Table 70. Europe Zigzag Transformer Sales Forecast by Country (2024-2029) & (K Units)
- Table 71. Europe Zigzag Transformer Revenue Forecast by Country (2024-2029) & (\$ millions)
- Table 72. Middle East & Africa Zigzag Transformer Sales Forecast by Country (2024-2029) & (K Units)
- Table 73. Middle East & Africa Zigzag Transformer Revenue Forecast by Country (2024-2029) & (\$ millions)
- Table 74. Global Zigzag Transformer Sales Forecast by Type (2024-2029) & (K Units)
- Table 75. Global Zigzag Transformer Revenue Forecast by Type (2024-2029) & (\$ Millions)
- Table 76. Global Zigzag Transformer Sales Forecast by Application (2024-2029) & (K Units)
- Table 77. Global Zigzag Transformer Revenue Forecast by Application (2024-2029) & (\$ Millions)
- Table 78. General Electric Basic Information, Zigzag Transformer Manufacturing Base, Sales Area and Its Competitors
- Table 79. General Electric Zigzag Transformer Product Portfolios and Specifications
- Table 80. General Electric Zigzag Transformer Sales (K Units), Revenue (\$ Million),
- Price (US\$/Unit) and Gross Margin (2018-2023)



Table 81. General Electric Main Business

Table 82. General Electric Latest Developments

Table 83. Electronic Craftsmen Basic Information, Zigzag Transformer Manufacturing

Base, Sales Area and Its Competitors

Table 84. Electronic Craftsmen Zigzag Transformer Product Portfolios and Specifications

Table 85. Electronic Craftsmen Zigzag Transformer Sales (K Units), Revenue (\$

Million), Price (US\$/Unit) and Gross Margin (2018-2023)

Table 86. Electronic Craftsmen Main Business

Table 87. Electronic Craftsmen Latest Developments

Table 88. Houston Transformer Basic Information, Zigzag Transformer Manufacturing

Base, Sales Area and Its Competitors

Table 89. Houston Transformer Zigzag Transformer Product Portfolios and Specifications

Table 90. Houston Transformer Zigzag Transformer Sales (K Units), Revenue (\$

Million), Price (US\$/Unit) and Gross Margin (2018-2023)

Table 91. Houston Transformer Main Business

Table 92. Houston Transformer Latest Developments

Table 93. ABB Basic Information, Zigzag Transformer Manufacturing Base, Sales Area and Its Competitors

Table 94. ABB Zigzag Transformer Product Portfolios and Specifications

Table 95. ABB Zigzag Transformer Sales (K Units), Revenue (\$ Million), Price

(US\$/Unit) and Gross Margin (2018-2023)

Table 96. ABB Main Business

Table 97. ABB Latest Developments

Table 98. Mitsubishi Electric Basic Information, Zigzag Transformer Manufacturing

Base, Sales Area and Its Competitors

Table 99. Mitsubishi Electric Zigzag Transformer Product Portfolios and Specifications

Table 100. Mitsubishi Electric Zigzag Transformer Sales (K Units), Revenue (\$ Million),

Price (US\$/Unit) and Gross Margin (2018-2023)

Table 101. Mitsubishi Electric Main Business

Table 102. Mitsubishi Electric Latest Developments

Table 103. Rockwill Electric Group Basic Information, Zigzag Transformer

Manufacturing Base, Sales Area and Its Competitors

Table 104. Rockwill Electric Group Zigzag Transformer Product Portfolios and Specifications

Table 105. Rockwill Electric Group Zigzag Transformer Sales (K Units), Revenue (\$

Million), Price (US\$/Unit) and Gross Margin (2018-2023)

Table 106. Rockwill Electric Group Main Business



Table 107. Rockwill Electric Group Latest Developments

Table 108. ProlecGE Basic Information, Zigzag Transformer Manufacturing Base, Sales Area and Its Competitors

Table 109. ProlecGE Zigzag Transformer Product Portfolios and Specifications

Table 110. ProlecGE Zigzag Transformer Sales (K Units), Revenue (\$ Million), Price (US\$/Unit) and Gross Margin (2018-2023)

Table 111. ProlecGE Main Business

Table 112. ProlecGE Latest Developments

Table 113. Schneider Electric Basic Information, Zigzag Transformer Manufacturing

Base, Sales Area and Its Competitors

Table 114. Schneider Electric Zigzag Transformer Product Portfolios and Specifications

Table 115. Schneider Electric Zigzag Transformer Sales (K Units), Revenue (\$ Million),

Price (US\$/Unit) and Gross Margin (2018-2023)

Table 116. Schneider Electric Main Business

Table 117. Schneider Electric Latest Developments

Table 118. Siemens Basic Information, Zigzag Transformer Manufacturing Base, Sales Area and Its Competitors

Table 119. Siemens Zigzag Transformer Product Portfolios and Specifications

Table 120. Siemens Zigzag Transformer Sales (K Units), Revenue (\$ Million), Price (US\$/Unit) and Gross Margin (2018-2023)

Table 121. Siemens Main Business

Table 122. Siemens Latest Developments

Table 123. TBEA Basic Information, Zigzag Transformer Manufacturing Base, Sales Area and Its Competitors

Table 124. TBEA Zigzag Transformer Product Portfolios and Specifications

Table 125. TBEA Zigzag Transformer Sales (K Units), Revenue (\$ Million), Price

(US\$/Unit) and Gross Margin (2018-2023)

Table 126. TBEA Main Business

Table 127. TBEA Latest Developments

Table 128. RECONS Basic Information, Zigzag Transformer Manufacturing Base, Sales Area and Its Competitors

Table 129. RECONS Zigzag Transformer Product Portfolios and Specifications

Table 130. RECONS Zigzag Transformer Sales (K Units), Revenue (\$ Million), Price (US\$/Unit) and Gross Margin (2018-2023)

Table 131. RECONS Main Business

Table 132. RECONS Latest Developments

Table 133. Niagara Transformer Basic Information, Zigzag Transformer Manufacturing

Base, Sales Area and Its Competitors

Table 134. Niagara Transformer Zigzag Transformer Product Portfolios and



Specifications

Table 135. Niagara Transformer Zigzag Transformer Sales (K Units), Revenue (\$

Million), Price (US\$/Unit) and Gross Margin (2018-2023)

Table 136. Niagara Transformer Main Business

Table 137. Niagara Transformer Latest Developments

Table 138. Acutran Basic Information, Zigzag Transformer Manufacturing Base, Sales Area and Its Competitors

Table 139. Acutran Zigzag Transformer Product Portfolios and Specifications

Table 140. Acutran Zigzag Transformer Sales (K Units), Revenue (\$ Million), Price

(US\$/Unit) and Gross Margin (2018-2023)

Table 141. Acutran Main Business

Table 142. Acutran Latest Developments



List Of Figures

LIST OF FIGURES

- Figure 1. Picture of Zigzag Transformer
- Figure 2. Zigzag Transformer Report Years Considered
- Figure 3. Research Objectives
- Figure 4. Research Methodology
- Figure 5. Research Process and Data Source
- Figure 6. Global Zigzag Transformer Sales Growth Rate 2018-2029 (K Units)
- Figure 7. Global Zigzag Transformer Revenue Growth Rate 2018-2029 (\$ Millions)
- Figure 8. Zigzag Transformer Sales by Region (2018, 2022 & 2029) & (\$ Millions)
- Figure 9. Product Picture of Oil Cooled Transformer
- Figure 10. Product Picture of Air Cooled Transformer
- Figure 11. Global Zigzag Transformer Sales Market Share by Type in 2022
- Figure 12. Global Zigzag Transformer Revenue Market Share by Type (2018-2023)
- Figure 13. Zigzag Transformer Consumed in Industrial
- Figure 14. Global Zigzag Transformer Market: Industrial (2018-2023) & (K Units)
- Figure 15. Zigzag Transformer Consumed in Residential
- Figure 16. Global Zigzag Transformer Market: Residential (2018-2023) & (K Units)
- Figure 17. Zigzag Transformer Consumed in Commercial
- Figure 18. Global Zigzag Transformer Market: Commercial (2018-2023) & (K Units)
- Figure 19. Global Zigzag Transformer Sales Market Share by Application (2022)
- Figure 20. Global Zigzag Transformer Revenue Market Share by Application in 2022
- Figure 21. Zigzag Transformer Sales Market by Company in 2022 (K Units)
- Figure 22. Global Zigzag Transformer Sales Market Share by Company in 2022
- Figure 23. Zigzag Transformer Revenue Market by Company in 2022 (\$ Million)
- Figure 24. Global Zigzag Transformer Revenue Market Share by Company in 2022
- Figure 25. Global Zigzag Transformer Sales Market Share by Geographic Region (2018-2023)
- Figure 26. Global Zigzag Transformer Revenue Market Share by Geographic Region in 2022
- Figure 27. Americas Zigzag Transformer Sales 2018-2023 (K Units)
- Figure 28. Americas Zigzag Transformer Revenue 2018-2023 (\$ Millions)
- Figure 29. APAC Zigzag Transformer Sales 2018-2023 (K Units)
- Figure 30. APAC Zigzag Transformer Revenue 2018-2023 (\$ Millions)
- Figure 31. Europe Zigzag Transformer Sales 2018-2023 (K Units)
- Figure 32. Europe Zigzag Transformer Revenue 2018-2023 (\$ Millions)
- Figure 33. Middle East & Africa Zigzag Transformer Sales 2018-2023 (K Units)



- Figure 34. Middle East & Africa Zigzag Transformer Revenue 2018-2023 (\$ Millions)
- Figure 35. Americas Zigzag Transformer Sales Market Share by Country in 2022
- Figure 36. Americas Zigzag Transformer Revenue Market Share by Country in 2022
- Figure 37. Americas Zigzag Transformer Sales Market Share by Type (2018-2023)
- Figure 38. Americas Zigzag Transformer Sales Market Share by Application (2018-2023)
- Figure 39. United States Zigzag Transformer Revenue Growth 2018-2023 (\$ Millions)
- Figure 40. Canada Zigzag Transformer Revenue Growth 2018-2023 (\$ Millions)
- Figure 41. Mexico Zigzag Transformer Revenue Growth 2018-2023 (\$ Millions)
- Figure 42. Brazil Zigzag Transformer Revenue Growth 2018-2023 (\$ Millions)
- Figure 43. APAC Zigzag Transformer Sales Market Share by Region in 2022
- Figure 44. APAC Zigzag Transformer Revenue Market Share by Regions in 2022
- Figure 45. APAC Zigzag Transformer Sales Market Share by Type (2018-2023)
- Figure 46. APAC Zigzag Transformer Sales Market Share by Application (2018-2023)
- Figure 47. China Zigzag Transformer Revenue Growth 2018-2023 (\$ Millions)
- Figure 48. Japan Zigzag Transformer Revenue Growth 2018-2023 (\$ Millions)
- Figure 49. South Korea Zigzag Transformer Revenue Growth 2018-2023 (\$ Millions)
- Figure 50. Southeast Asia Zigzag Transformer Revenue Growth 2018-2023 (\$ Millions)
- Figure 51. India Zigzag Transformer Revenue Growth 2018-2023 (\$ Millions)
- Figure 52. Australia Zigzag Transformer Revenue Growth 2018-2023 (\$ Millions)
- Figure 53. China Taiwan Zigzag Transformer Revenue Growth 2018-2023 (\$ Millions)
- Figure 54. Europe Zigzag Transformer Sales Market Share by Country in 2022
- Figure 55. Europe Zigzag Transformer Revenue Market Share by Country in 2022
- Figure 56. Europe Zigzag Transformer Sales Market Share by Type (2018-2023)
- Figure 57. Europe Zigzag Transformer Sales Market Share by Application (2018-2023)
- Figure 58. Germany Zigzag Transformer Revenue Growth 2018-2023 (\$ Millions)
- Figure 59. France Zigzag Transformer Revenue Growth 2018-2023 (\$ Millions)
- Figure 60. UK Zigzag Transformer Revenue Growth 2018-2023 (\$ Millions)
- Figure 61. Italy Zigzag Transformer Revenue Growth 2018-2023 (\$ Millions)
- Figure 62. Russia Zigzag Transformer Revenue Growth 2018-2023 (\$ Millions)
- Figure 63. Middle East & Africa Zigzag Transformer Sales Market Share by Country in 2022
- Figure 64. Middle East & Africa Zigzag Transformer Revenue Market Share by Country in 2022
- Figure 65. Middle East & Africa Zigzag Transformer Sales Market Share by Type (2018-2023)
- Figure 66. Middle East & Africa Zigzag Transformer Sales Market Share by Application (2018-2023)
- Figure 67. Egypt Zigzag Transformer Revenue Growth 2018-2023 (\$ Millions)



- Figure 68. South Africa Zigzag Transformer Revenue Growth 2018-2023 (\$ Millions)
- Figure 69. Israel Zigzag Transformer Revenue Growth 2018-2023 (\$ Millions)
- Figure 70. Turkey Zigzag Transformer Revenue Growth 2018-2023 (\$ Millions)
- Figure 71. GCC Country Zigzag Transformer Revenue Growth 2018-2023 (\$ Millions)
- Figure 72. Manufacturing Cost Structure Analysis of Zigzag Transformer in 2022
- Figure 73. Manufacturing Process Analysis of Zigzag Transformer
- Figure 74. Industry Chain Structure of Zigzag Transformer
- Figure 75. Channels of Distribution
- Figure 76. Global Zigzag Transformer Sales Market Forecast by Region (2024-2029)
- Figure 77. Global Zigzag Transformer Revenue Market Share Forecast by Region (2024-2029)
- Figure 78. Global Zigzag Transformer Sales Market Share Forecast by Type (2024-2029)
- Figure 79. Global Zigzag Transformer Revenue Market Share Forecast by Type (2024-2029)
- Figure 80. Global Zigzag Transformer Sales Market Share Forecast by Application (2024-2029)
- Figure 81. Global Zigzag Transformer Revenue Market Share Forecast by Application (2024-2029)



I would like to order

Product name: Global Zigzag Transformer Market Growth 2023-2029
Product link: https://marketpublishers.com/r/G18B4AC2A603EN.html

Price: US\$ 3,660.00 (Single User License / Electronic Delivery)

If you want to order Corporate License or Hard Copy, please, contact our Customer

Service:

info@marketpublishers.com

Payment

To pay by Credit Card (Visa, MasterCard, American Express, PayPal), please, click button on product page https://marketpublishers.com/r/G18B4AC2A603EN.html

To pay by Wire Transfer, please, fill in your contact details in the form below:

First name:		
Last name:		
Email:		
Company:		
Address:		
City:		
Zip code:		
Country:		
Tel:		
Fax:		
Your message:		
	**All fields are required	
	Custumer signature	

Please, note that by ordering from marketpublishers.com you are agreeing to our Terms & Conditions at https://marketpublishers.com/docs/terms.html

To place an order via fax simply print this form, fill in the information below and fax the completed form to +44 20 7900 3970