

Global Zero Turn Riding Lawn Mowers Market Growth 2023-2029

https://marketpublishers.com/r/GE609796F5BBEN.html

Date: March 2023

Pages: 102

Price: US\$ 3,660.00 (Single User License)

ID: GE609796F5BBEN

Abstracts

The report requires updating with new data and is sent in 48 hours after order is placed.

A zero-turn riding lawn mower (colloquially, a z-turn) is a standard riding lawn mower with a turning radius that is effectively zero. Different brands and models achieve this in different ways, but hydraulic speed control of each drive wheel is the most common method. Both commercial duty and homeowner models exist, with varying engine power options, size of cutting decks, fuel type (gasoline or diesel), and prices. A z-turn mower typically drives faster and costs more than a similarly sized conventional riding mower that has steerable front wheels.

Most current models have four wheels: two small swiveling front tires and two large drive tires in the back. Bush Hog mowers sometimes come with a small, pivoting fifth wheel mounted in the center behind the driver. Instead of controlling the swiveling tires to steer the machine, the large drive tires rotate independently of each other based on the driver's input. They may rotate in opposite directions. The mower can pivot around a point midway between the drive wheels (the classic z-turn), or it can pivot around either one of the drive wheels if one is stationary, or it can turn in a circle of any radius. Reversal of the direction of travel can be accomplished by causing both wheels to rotate in reverse.

LPI (LP Information)' newest research report, the "Zero Turn Riding Lawn Mowers Industry Forecast" looks at past sales and reviews total world Zero Turn Riding Lawn Mowers sales in 2022, providing a comprehensive analysis by region and market sector of projected Zero Turn Riding Lawn Mowers sales for 2023 through 2029. With Zero Turn Riding Lawn Mowers sales broken down by region, market sector and sub-sector, this report provides a detailed analysis in US\$ millions of the world Zero Turn Riding



Lawn Mowers industry.

This Insight Report provides a comprehensive analysis of the global Zero Turn Riding Lawn Mowers landscape and highlights key trends related to product segmentation, company formation, revenue, and market share, latest development, and M&A activity. This report also analyzes the strategies of leading global companies with a focus on Zero Turn Riding Lawn Mowers portfolios and capabilities, market entry strategies, market positions, and geographic footprints, to better understand these firms' unique position in an accelerating global Zero Turn Riding Lawn Mowers market.

This Insight Report evaluates the key market trends, drivers, and affecting factors shaping the global outlook for Zero Turn Riding Lawn Mowers and breaks down the forecast by type, by application, geography, and market size to highlight emerging pockets of opportunity. With a transparent methodology based on hundreds of bottom-up qualitative and quantitative market inputs, this study forecast offers a highly nuanced view of the current state and future trajectory in the global Zero Turn Riding Lawn Mowers.

The global Zero Turn Riding Lawn Mowers market size is projected to grow from US\$ million in 2022 to US\$ million in 2029; it is expected to grow at a CAGR of % from 2023 to 2029.

United States market for Zero Turn Riding Lawn Mowers is estimated to increase from US\$ million in 2022 to US\$ million by 2029, at a CAGR of % from 2023 through 2029.

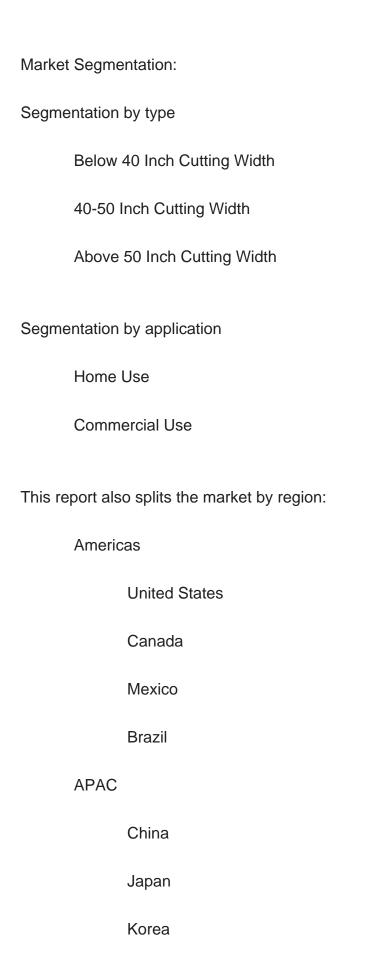
China market for Zero Turn Riding Lawn Mowers is estimated to increase from US\$ million in 2022 to US\$ million by 2029, at a CAGR of % from 2023 through 2029.

Europe market for Zero Turn Riding Lawn Mowers is estimated to increase from US\$ million in 2022 to US\$ million by 2029, at a CAGR of % from 2023 through 2029.


Global key Zero Turn Riding Lawn Mowers players cover Husqvarna, MTD Products, John deere, Ariens, Jacobsen/Textron, Briggs & Stratton, Scag Power Equipment (Mayville Inc), Toro Company and Wright Manufacturing, etc. In terms of revenue, the global two largest companies occupied for a share nearly % in 2022.

This report presents a comprehensive overview, market shares, and growth opportunities of Zero Turn Riding Lawn Mowers market by product type, application, key manufacturers and key regions and countries.







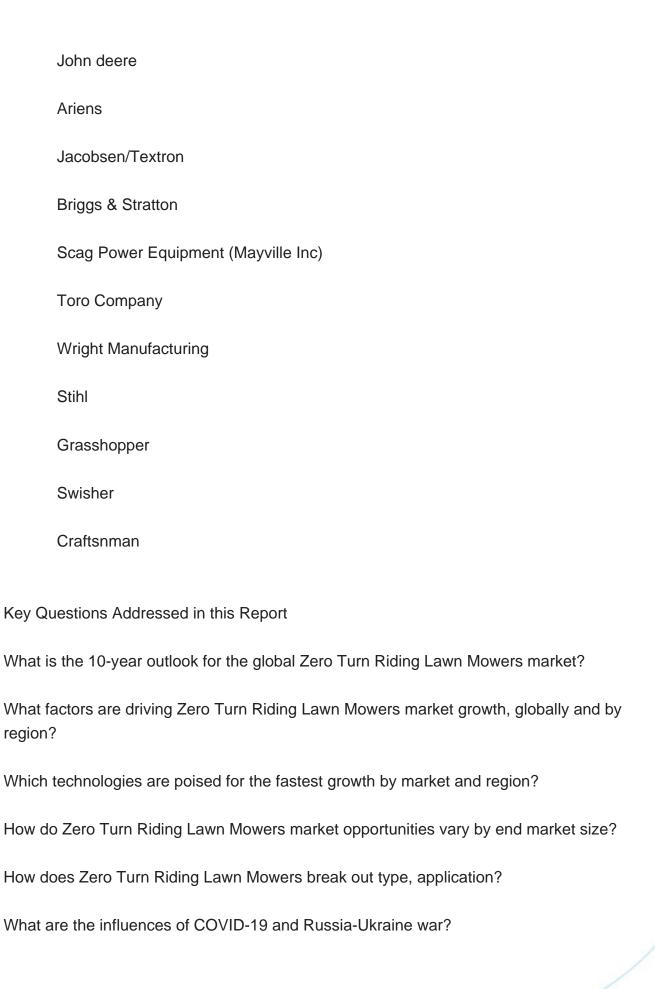


The below companies that are profiled have been selected based on inputs gathered from primary experts and analyzing the company's coverage, product portfolio, its market penetration.

Husqvarna

MTD Products







Contents

1 SCOPE OF THE REPORT

- 1.1 Market Introduction
- 1.2 Years Considered
- 1.3 Research Objectives
- 1.4 Market Research Methodology
- 1.5 Research Process and Data Source
- 1.6 Economic Indicators
- 1.7 Currency Considered
- 1.8 Market Estimation Caveats

2 EXECUTIVE SUMMARY

- 2.1 World Market Overview
 - 2.1.1 Global Zero Turn Riding Lawn Mowers Annual Sales 2018-2029
- 2.1.2 World Current & Future Analysis for Zero Turn Riding Lawn Mowers by Geographic Region, 2018, 2022 & 2029
- 2.1.3 World Current & Future Analysis for Zero Turn Riding Lawn Mowers by Country/Region, 2018, 2022 & 2029
- 2.2 Zero Turn Riding Lawn Mowers Segment by Type
 - 2.2.1 Below 40 Inch Cutting Width
 - 2.2.2 40-50 Inch Cutting Width
 - 2.2.3 Above 50 Inch Cutting Width
- 2.3 Zero Turn Riding Lawn Mowers Sales by Type
 - 2.3.1 Global Zero Turn Riding Lawn Mowers Sales Market Share by Type (2018-2023)
- 2.3.2 Global Zero Turn Riding Lawn Mowers Revenue and Market Share by Type (2018-2023)
 - 2.3.3 Global Zero Turn Riding Lawn Mowers Sale Price by Type (2018-2023)
- 2.4 Zero Turn Riding Lawn Mowers Segment by Application
 - 2.4.1 Home Use
 - 2.4.2 Commercial Use
- 2.5 Zero Turn Riding Lawn Mowers Sales by Application
- 2.5.1 Global Zero Turn Riding Lawn Mowers Sale Market Share by Application (2018-2023)
- 2.5.2 Global Zero Turn Riding Lawn Mowers Revenue and Market Share by Application (2018-2023)
- 2.5.3 Global Zero Turn Riding Lawn Mowers Sale Price by Application (2018-2023)



3 GLOBAL ZERO TURN RIDING LAWN MOWERS BY COMPANY

- 3.1 Global Zero Turn Riding Lawn Mowers Breakdown Data by Company
- 3.1.1 Global Zero Turn Riding Lawn Mowers Annual Sales by Company (2018-2023)
- 3.1.2 Global Zero Turn Riding Lawn Mowers Sales Market Share by Company (2018-2023)
- 3.2 Global Zero Turn Riding Lawn Mowers Annual Revenue by Company (2018-2023)
 - 3.2.1 Global Zero Turn Riding Lawn Mowers Revenue by Company (2018-2023)
- 3.2.2 Global Zero Turn Riding Lawn Mowers Revenue Market Share by Company (2018-2023)
- 3.3 Global Zero Turn Riding Lawn Mowers Sale Price by Company
- 3.4 Key Manufacturers Zero Turn Riding Lawn Mowers Producing Area Distribution, Sales Area, Product Type
 - 3.4.1 Key Manufacturers Zero Turn Riding Lawn Mowers Product Location Distribution
 - 3.4.2 Players Zero Turn Riding Lawn Mowers Products Offered
- 3.5 Market Concentration Rate Analysis
 - 3.5.1 Competition Landscape Analysis
 - 3.5.2 Concentration Ratio (CR3, CR5 and CR10) & (2018-2023)
- 3.6 New Products and Potential Entrants
- 3.7 Mergers & Acquisitions, Expansion

4 WORLD HISTORIC REVIEW FOR ZERO TURN RIDING LAWN MOWERS BY GEOGRAPHIC REGION

- 4.1 World Historic Zero Turn Riding Lawn Mowers Market Size by Geographic Region (2018-2023)
- 4.1.1 Global Zero Turn Riding Lawn Mowers Annual Sales by Geographic Region (2018-2023)
- 4.1.2 Global Zero Turn Riding Lawn Mowers Annual Revenue by Geographic Region (2018-2023)
- 4.2 World Historic Zero Turn Riding Lawn Mowers Market Size by Country/Region (2018-2023)
- 4.2.1 Global Zero Turn Riding Lawn Mowers Annual Sales by Country/Region (2018-2023)
- 4.2.2 Global Zero Turn Riding Lawn Mowers Annual Revenue by Country/Region (2018-2023)
- 4.3 Americas Zero Turn Riding Lawn Mowers Sales Growth
- 4.4 APAC Zero Turn Riding Lawn Mowers Sales Growth



- 4.5 Europe Zero Turn Riding Lawn Mowers Sales Growth
- 4.6 Middle East & Africa Zero Turn Riding Lawn Mowers Sales Growth

5 AMERICAS

- 5.1 Americas Zero Turn Riding Lawn Mowers Sales by Country
 - 5.1.1 Americas Zero Turn Riding Lawn Mowers Sales by Country (2018-2023)
- 5.1.2 Americas Zero Turn Riding Lawn Mowers Revenue by Country (2018-2023)
- 5.2 Americas Zero Turn Riding Lawn Mowers Sales by Type
- 5.3 Americas Zero Turn Riding Lawn Mowers Sales by Application
- 5.4 United States
- 5.5 Canada
- 5.6 Mexico
- 5.7 Brazil

6 APAC

- 6.1 APAC Zero Turn Riding Lawn Mowers Sales by Region
 - 6.1.1 APAC Zero Turn Riding Lawn Mowers Sales by Region (2018-2023)
 - 6.1.2 APAC Zero Turn Riding Lawn Mowers Revenue by Region (2018-2023)
- 6.2 APAC Zero Turn Riding Lawn Mowers Sales by Type
- 6.3 APAC Zero Turn Riding Lawn Mowers Sales by Application
- 6.4 China
- 6.5 Japan
- 6.6 South Korea
- 6.7 Southeast Asia
- 6.8 India
- 6.9 Australia
- 6.10 China Taiwan

7 EUROPE

- 7.1 Europe Zero Turn Riding Lawn Mowers by Country
 - 7.1.1 Europe Zero Turn Riding Lawn Mowers Sales by Country (2018-2023)
 - 7.1.2 Europe Zero Turn Riding Lawn Mowers Revenue by Country (2018-2023)
- 7.2 Europe Zero Turn Riding Lawn Mowers Sales by Type
- 7.3 Europe Zero Turn Riding Lawn Mowers Sales by Application
- 7.4 Germany
- 7.5 France



- 7.6 UK
- 7.7 Italy
- 7.8 Russia

8 MIDDLE EAST & AFRICA

- 8.1 Middle East & Africa Zero Turn Riding Lawn Mowers by Country
- 8.1.1 Middle East & Africa Zero Turn Riding Lawn Mowers Sales by Country (2018-2023)
- 8.1.2 Middle East & Africa Zero Turn Riding Lawn Mowers Revenue by Country (2018-2023)
- 8.2 Middle East & Africa Zero Turn Riding Lawn Mowers Sales by Type
- 8.3 Middle East & Africa Zero Turn Riding Lawn Mowers Sales by Application
- 8.4 Egypt
- 8.5 South Africa
- 8.6 Israel
- 8.7 Turkey
- 8.8 GCC Countries

9 MARKET DRIVERS, CHALLENGES AND TRENDS

- 9.1 Market Drivers & Growth Opportunities
- 9.2 Market Challenges & Risks
- 9.3 Industry Trends

10 MANUFACTURING COST STRUCTURE ANALYSIS

- 10.1 Raw Material and Suppliers
- 10.2 Manufacturing Cost Structure Analysis of Zero Turn Riding Lawn Mowers
- 10.3 Manufacturing Process Analysis of Zero Turn Riding Lawn Mowers
- 10.4 Industry Chain Structure of Zero Turn Riding Lawn Mowers

11 MARKETING, DISTRIBUTORS AND CUSTOMER

- 11.1 Sales Channel
 - 11.1.1 Direct Channels
 - 11.1.2 Indirect Channels
- 11.2 Zero Turn Riding Lawn Mowers Distributors
- 11.3 Zero Turn Riding Lawn Mowers Customer



12 WORLD FORECAST REVIEW FOR ZERO TURN RIDING LAWN MOWERS BY GEOGRAPHIC REGION

- 12.1 Global Zero Turn Riding Lawn Mowers Market Size Forecast by Region
 - 12.1.1 Global Zero Turn Riding Lawn Mowers Forecast by Region (2024-2029)
- 12.1.2 Global Zero Turn Riding Lawn Mowers Annual Revenue Forecast by Region (2024-2029)
- 12.2 Americas Forecast by Country
- 12.3 APAC Forecast by Region
- 12.4 Europe Forecast by Country
- 12.5 Middle East & Africa Forecast by Country
- 12.6 Global Zero Turn Riding Lawn Mowers Forecast by Type
- 12.7 Global Zero Turn Riding Lawn Mowers Forecast by Application

13 KEY PLAYERS ANALYSIS

- 13.1 Husqvarna
 - 13.1.1 Husqvarna Company Information
- 13.1.2 Husqvarna Zero Turn Riding Lawn Mowers Product Portfolios and Specifications
- 13.1.3 Husqvarna Zero Turn Riding Lawn Mowers Sales, Revenue, Price and Gross Margin (2018-2023)
 - 13.1.4 Husqvarna Main Business Overview
 - 13.1.5 Husqvarna Latest Developments
- 13.2 MTD Products
 - 13.2.1 MTD Products Company Information
- 13.2.2 MTD Products Zero Turn Riding Lawn Mowers Product Portfolios and Specifications
- 13.2.3 MTD Products Zero Turn Riding Lawn Mowers Sales, Revenue, Price and Gross Margin (2018-2023)
 - 13.2.4 MTD Products Main Business Overview
 - 13.2.5 MTD Products Latest Developments
- 13.3 John deere
 - 13.3.1 John deere Company Information
- 13.3.2 John deere Zero Turn Riding Lawn Mowers Product Portfolios and Specifications
- 13.3.3 John deere Zero Turn Riding Lawn Mowers Sales, Revenue, Price and Gross Margin (2018-2023)



- 13.3.4 John deere Main Business Overview
- 13.3.5 John deere Latest Developments
- 13.4 Ariens
 - 13.4.1 Ariens Company Information
 - 13.4.2 Ariens Zero Turn Riding Lawn Mowers Product Portfolios and Specifications
- 13.4.3 Ariens Zero Turn Riding Lawn Mowers Sales, Revenue, Price and Gross Margin (2018-2023)
 - 13.4.4 Ariens Main Business Overview
 - 13.4.5 Ariens Latest Developments
- 13.5 Jacobsen/Textron
 - 13.5.1 Jacobsen/Textron Company Information
- 13.5.2 Jacobsen/Textron Zero Turn Riding Lawn Mowers Product Portfolios and Specifications
- 13.5.3 Jacobsen/Textron Zero Turn Riding Lawn Mowers Sales, Revenue, Price and Gross Margin (2018-2023)
 - 13.5.4 Jacobsen/Textron Main Business Overview
 - 13.5.5 Jacobsen/Textron Latest Developments
- 13.6 Briggs & Stratton
 - 13.6.1 Briggs & Stratton Company Information
- 13.6.2 Briggs & Stratton Zero Turn Riding Lawn Mowers Product Portfolios and Specifications
- 13.6.3 Briggs & Stratton Zero Turn Riding Lawn Mowers Sales, Revenue, Price and Gross Margin (2018-2023)
 - 13.6.4 Briggs & Stratton Main Business Overview
 - 13.6.5 Briggs & Stratton Latest Developments
- 13.7 Scag Power Equipment (Mayville Inc)
 - 13.7.1 Scag Power Equipment (Mayville Inc) Company Information
- 13.7.2 Scag Power Equipment (Mayville Inc) Zero Turn Riding Lawn Mowers Product Portfolios and Specifications
- 13.7.3 Scag Power Equipment (Mayville Inc) Zero Turn Riding Lawn Mowers Sales, Revenue, Price and Gross Margin (2018-2023)
 - 13.7.4 Scag Power Equipment (Mayville Inc) Main Business Overview
 - 13.7.5 Scag Power Equipment (Mayville Inc) Latest Developments
- 13.8 Toro Company
 - 13.8.1 Toro Company Company Information
- 13.8.2 Toro Company Zero Turn Riding Lawn Mowers Product Portfolios and Specifications
- 13.8.3 Toro Company Zero Turn Riding Lawn Mowers Sales, Revenue, Price and Gross Margin (2018-2023)



- 13.8.4 Toro Company Main Business Overview
- 13.8.5 Toro Company Latest Developments
- 13.9 Wright Manufacturing
 - 13.9.1 Wright Manufacturing Company Information
- 13.9.2 Wright Manufacturing Zero Turn Riding Lawn Mowers Product Portfolios and Specifications
- 13.9.3 Wright Manufacturing Zero Turn Riding Lawn Mowers Sales, Revenue, Price and Gross Margin (2018-2023)
 - 13.9.4 Wright Manufacturing Main Business Overview
 - 13.9.5 Wright Manufacturing Latest Developments
- 13.10 Stihl
- 13.10.1 Stihl Company Information
- 13.10.2 Stihl Zero Turn Riding Lawn Mowers Product Portfolios and Specifications
- 13.10.3 Stihl Zero Turn Riding Lawn Mowers Sales, Revenue, Price and Gross Margin (2018-2023)
 - 13.10.4 Stihl Main Business Overview
 - 13.10.5 Stihl Latest Developments
- 13.11 Grasshopper
 - 13.11.1 Grasshopper Company Information
- 13.11.2 Grasshopper Zero Turn Riding Lawn Mowers Product Portfolios and Specifications
- 13.11.3 Grasshopper Zero Turn Riding Lawn Mowers Sales, Revenue, Price and Gross Margin (2018-2023)
 - 13.11.4 Grasshopper Main Business Overview
 - 13.11.5 Grasshopper Latest Developments
- 13.12 Swisher
 - 13.12.1 Swisher Company Information
 - 13.12.2 Swisher Zero Turn Riding Lawn Mowers Product Portfolios and Specifications
- 13.12.3 Swisher Zero Turn Riding Lawn Mowers Sales, Revenue, Price and Gross Margin (2018-2023)
 - 13.12.4 Swisher Main Business Overview
 - 13.12.5 Swisher Latest Developments
- 13.13 Craftsnman
 - 13.13.1 Craftsnman Company Information
- 13.13.2 Craftsnman Zero Turn Riding Lawn Mowers Product Portfolios and Specifications
- 13.13.3 Craftsnman Zero Turn Riding Lawn Mowers Sales, Revenue, Price and Gross Margin (2018-2023)
 - 13.13.4 Craftsnman Main Business Overview



13.13.5 Craftsnman Latest Developments

14 RESEARCH FINDINGS AND CONCLUSION



List Of Tables

LIST OF TABLES

- Table 1. Zero Turn Riding Lawn Mowers Annual Sales CAGR by Geographic Region (2018, 2022 & 2029) & (\$ millions)
- Table 2. Zero Turn Riding Lawn Mowers Annual Sales CAGR by Country/Region (2018, 2022 & 2029) & (\$ millions)
- Table 3. Major Players of Below 40 Inch Cutting Width
- Table 4. Major Players of 40-50 Inch Cutting Width
- Table 5. Major Players of Above 50 Inch Cutting Width
- Table 6. Global Zero Turn Riding Lawn Mowers Sales by Type (2018-2023) & (K Units)
- Table 7. Global Zero Turn Riding Lawn Mowers Sales Market Share by Type (2018-2023)
- Table 8. Global Zero Turn Riding Lawn Mowers Revenue by Type (2018-2023) & (\$ million)
- Table 9. Global Zero Turn Riding Lawn Mowers Revenue Market Share by Type (2018-2023)
- Table 10. Global Zero Turn Riding Lawn Mowers Sale Price by Type (2018-2023) & (USD/Unit)
- Table 11. Global Zero Turn Riding Lawn Mowers Sales by Application (2018-2023) & (K Units)
- Table 12. Global Zero Turn Riding Lawn Mowers Sales Market Share by Application (2018-2023)
- Table 13. Global Zero Turn Riding Lawn Mowers Revenue by Application (2018-2023)
- Table 14. Global Zero Turn Riding Lawn Mowers Revenue Market Share by Application (2018-2023)
- Table 15. Global Zero Turn Riding Lawn Mowers Sale Price by Application (2018-2023) & (USD/Unit)
- Table 16. Global Zero Turn Riding Lawn Mowers Sales by Company (2018-2023) & (K Units)
- Table 17. Global Zero Turn Riding Lawn Mowers Sales Market Share by Company (2018-2023)
- Table 18. Global Zero Turn Riding Lawn Mowers Revenue by Company (2018-2023) (\$ Millions)
- Table 19. Global Zero Turn Riding Lawn Mowers Revenue Market Share by Company (2018-2023)
- Table 20. Global Zero Turn Riding Lawn Mowers Sale Price by Company (2018-2023) & (USD/Unit)



- Table 21. Key Manufacturers Zero Turn Riding Lawn Mowers Producing Area Distribution and Sales Area
- Table 22. Players Zero Turn Riding Lawn Mowers Products Offered
- Table 23. Zero Turn Riding Lawn Mowers Concentration Ratio (CR3, CR5 and CR10) & (2018-2023)
- Table 24. New Products and Potential Entrants
- Table 25. Mergers & Acquisitions, Expansion
- Table 26. Global Zero Turn Riding Lawn Mowers Sales by Geographic Region (2018-2023) & (K Units)
- Table 27. Global Zero Turn Riding Lawn Mowers Sales Market Share Geographic Region (2018-2023)
- Table 28. Global Zero Turn Riding Lawn Mowers Revenue by Geographic Region (2018-2023) & (\$ millions)
- Table 29. Global Zero Turn Riding Lawn Mowers Revenue Market Share by Geographic Region (2018-2023)
- Table 30. Global Zero Turn Riding Lawn Mowers Sales by Country/Region (2018-2023) & (K Units)
- Table 31. Global Zero Turn Riding Lawn Mowers Sales Market Share by Country/Region (2018-2023)
- Table 32. Global Zero Turn Riding Lawn Mowers Revenue by Country/Region (2018-2023) & (\$ millions)
- Table 33. Global Zero Turn Riding Lawn Mowers Revenue Market Share by Country/Region (2018-2023)
- Table 34. Americas Zero Turn Riding Lawn Mowers Sales by Country (2018-2023) & (K Units)
- Table 35. Americas Zero Turn Riding Lawn Mowers Sales Market Share by Country (2018-2023)
- Table 36. Americas Zero Turn Riding Lawn Mowers Revenue by Country (2018-2023) & (\$ Millions)
- Table 37. Americas Zero Turn Riding Lawn Mowers Revenue Market Share by Country (2018-2023)
- Table 38. Americas Zero Turn Riding Lawn Mowers Sales by Type (2018-2023) & (K Units)
- Table 39. Americas Zero Turn Riding Lawn Mowers Sales by Application (2018-2023) & (K Units)
- Table 40. APAC Zero Turn Riding Lawn Mowers Sales by Region (2018-2023) & (K Units)
- Table 41. APAC Zero Turn Riding Lawn Mowers Sales Market Share by Region (2018-2023)



- Table 42. APAC Zero Turn Riding Lawn Mowers Revenue by Region (2018-2023) & (\$ Millions)
- Table 43. APAC Zero Turn Riding Lawn Mowers Revenue Market Share by Region (2018-2023)
- Table 44. APAC Zero Turn Riding Lawn Mowers Sales by Type (2018-2023) & (K Units)
- Table 45. APAC Zero Turn Riding Lawn Mowers Sales by Application (2018-2023) & (K Units)
- Table 46. Europe Zero Turn Riding Lawn Mowers Sales by Country (2018-2023) & (K Units)
- Table 47. Europe Zero Turn Riding Lawn Mowers Sales Market Share by Country (2018-2023)
- Table 48. Europe Zero Turn Riding Lawn Mowers Revenue by Country (2018-2023) & (\$ Millions)
- Table 49. Europe Zero Turn Riding Lawn Mowers Revenue Market Share by Country (2018-2023)
- Table 50. Europe Zero Turn Riding Lawn Mowers Sales by Type (2018-2023) & (K Units)
- Table 51. Europe Zero Turn Riding Lawn Mowers Sales by Application (2018-2023) & (K Units)
- Table 52. Middle East & Africa Zero Turn Riding Lawn Mowers Sales by Country (2018-2023) & (K Units)
- Table 53. Middle East & Africa Zero Turn Riding Lawn Mowers Sales Market Share by Country (2018-2023)
- Table 54. Middle East & Africa Zero Turn Riding Lawn Mowers Revenue by Country (2018-2023) & (\$ Millions)
- Table 55. Middle East & Africa Zero Turn Riding Lawn Mowers Revenue Market Share by Country (2018-2023)
- Table 56. Middle East & Africa Zero Turn Riding Lawn Mowers Sales by Type (2018-2023) & (K Units)
- Table 57. Middle East & Africa Zero Turn Riding Lawn Mowers Sales by Application (2018-2023) & (K Units)
- Table 58. Key Market Drivers & Growth Opportunities of Zero Turn Riding Lawn Mowers
- Table 59. Key Market Challenges & Risks of Zero Turn Riding Lawn Mowers
- Table 60. Key Industry Trends of Zero Turn Riding Lawn Mowers
- Table 61. Zero Turn Riding Lawn Mowers Raw Material
- Table 62. Key Suppliers of Raw Materials
- Table 63. Zero Turn Riding Lawn Mowers Distributors List
- Table 64. Zero Turn Riding Lawn Mowers Customer List
- Table 65. Global Zero Turn Riding Lawn Mowers Sales Forecast by Region



(2024-2029) & (K Units)

Table 66. Global Zero Turn Riding Lawn Mowers Revenue Forecast by Region (2024-2029) & (\$ millions)

Table 67. Americas Zero Turn Riding Lawn Mowers Sales Forecast by Country (2024-2029) & (K Units)

Table 68. Americas Zero Turn Riding Lawn Mowers Revenue Forecast by Country (2024-2029) & (\$ millions)

Table 69. APAC Zero Turn Riding Lawn Mowers Sales Forecast by Region (2024-2029) & (K Units)

Table 70. APAC Zero Turn Riding Lawn Mowers Revenue Forecast by Region (2024-2029) & (\$ millions)

Table 71. Europe Zero Turn Riding Lawn Mowers Sales Forecast by Country (2024-2029) & (K Units)

Table 72. Europe Zero Turn Riding Lawn Mowers Revenue Forecast by Country (2024-2029) & (\$ millions)

Table 73. Middle East & Africa Zero Turn Riding Lawn Mowers Sales Forecast by Country (2024-2029) & (K Units)

Table 74. Middle East & Africa Zero Turn Riding Lawn Mowers Revenue Forecast by Country (2024-2029) & (\$ millions)

Table 75. Global Zero Turn Riding Lawn Mowers Sales Forecast by Type (2024-2029) & (K Units)

Table 76. Global Zero Turn Riding Lawn Mowers Revenue Forecast by Type (2024-2029) & (\$ Millions)

Table 77. Global Zero Turn Riding Lawn Mowers Sales Forecast by Application (2024-2029) & (K Units)

Table 78. Global Zero Turn Riding Lawn Mowers Revenue Forecast by Application (2024-2029) & (\$ Millions)

Table 79. Husqvarna Basic Information, Zero Turn Riding Lawn Mowers Manufacturing Base, Sales Area and Its Competitors

Table 80. Husqvarna Zero Turn Riding Lawn Mowers Product Portfolios and Specifications

Table 81. Husqvarna Zero Turn Riding Lawn Mowers Sales (K Units), Revenue (\$ Million), Price (USD/Unit) and Gross Margin (2018-2023)

Table 82. Husqvarna Main Business

Table 83. Husqvarna Latest Developments

Table 84. MTD Products Basic Information, Zero Turn Riding Lawn Mowers

Manufacturing Base, Sales Area and Its Competitors

Table 85. MTD Products Zero Turn Riding Lawn Mowers Product Portfolios and Specifications



Table 86. MTD Products Zero Turn Riding Lawn Mowers Sales (K Units), Revenue (\$ Million), Price (USD/Unit) and Gross Margin (2018-2023)

Table 87. MTD Products Main Business

Table 88. MTD Products Latest Developments

Table 89. John deere Basic Information, Zero Turn Riding Lawn Mowers Manufacturing

Base, Sales Area and Its Competitors

Table 90. John deere Zero Turn Riding Lawn Mowers Product Portfolios and Specifications

Table 91. John deere Zero Turn Riding Lawn Mowers Sales (K Units), Revenue (\$ Million), Price (USD/Unit) and Gross Margin (2018-2023)

Table 92. John deere Main Business

Table 93. John deere Latest Developments

Table 94. Ariens Basic Information, Zero Turn Riding Lawn Mowers Manufacturing

Base, Sales Area and Its Competitors

Table 95. Ariens Zero Turn Riding Lawn Mowers Product Portfolios and Specifications

Table 96. Ariens Zero Turn Riding Lawn Mowers Sales (K Units), Revenue (\$ Million),

Price (USD/Unit) and Gross Margin (2018-2023)

Table 97. Ariens Main Business

Table 98. Ariens Latest Developments

Table 99. Jacobsen/Textron Basic Information, Zero Turn Riding Lawn Mowers

Manufacturing Base, Sales Area and Its Competitors

Table 100. Jacobsen/Textron Zero Turn Riding Lawn Mowers Product Portfolios and Specifications

Table 101. Jacobsen/Textron Zero Turn Riding Lawn Mowers Sales (K Units), Revenue (\$ Million), Price (USD/Unit) and Gross Margin (2018-2023)

Table 102. Jacobsen/Textron Main Business

Table 103. Jacobsen/Textron Latest Developments

Table 104. Briggs & Stratton Basic Information, Zero Turn Riding Lawn Mowers

Manufacturing Base, Sales Area and Its Competitors

Table 105. Briggs & Stratton Zero Turn Riding Lawn Mowers Product Portfolios and Specifications

Table 106. Briggs & Stratton Zero Turn Riding Lawn Mowers Sales (K Units), Revenue (\$ Million), Price (USD/Unit) and Gross Margin (2018-2023)

Table 107. Briggs & Stratton Main Business

Table 108. Briggs & Stratton Latest Developments

Table 109. Scag Power Equipment (Mayville Inc) Basic Information, Zero Turn Riding

Lawn Mowers Manufacturing Base, Sales Area and Its Competitors

Table 110. Scag Power Equipment (Mayville Inc) Zero Turn Riding Lawn Mowers Product Portfolios and Specifications



Table 111. Scag Power Equipment (Mayville Inc) Zero Turn Riding Lawn Mowers Sales (K Units), Revenue (\$ Million), Price (USD/Unit) and Gross Margin (2018-2023)

Table 112. Scag Power Equipment (Mayville Inc) Main Business

Table 113. Scag Power Equipment (Mayville Inc) Latest Developments

Table 114. Toro Company Basic Information, Zero Turn Riding Lawn Mowers

Manufacturing Base, Sales Area and Its Competitors

Table 115. Toro Company Zero Turn Riding Lawn Mowers Product Portfolios and Specifications

Table 116. Toro Company Zero Turn Riding Lawn Mowers Sales (K Units), Revenue (\$ Million), Price (USD/Unit) and Gross Margin (2018-2023)

Table 117. Toro Company Main Business

Table 118. Toro Company Latest Developments

Table 119. Wright Manufacturing Basic Information, Zero Turn Riding Lawn Mowers Manufacturing Base, Sales Area and Its Competitors

Table 120. Wright Manufacturing Zero Turn Riding Lawn Mowers Product Portfolios and Specifications

Table 121. Wright Manufacturing Zero Turn Riding Lawn Mowers Sales (K Units),

Revenue (\$ Million), Price (USD/Unit) and Gross Margin (2018-2023)

Table 122. Wright Manufacturing Main Business

Table 123. Wright Manufacturing Latest Developments

Table 124. Stihl Basic Information, Zero Turn Riding Lawn Mowers Manufacturing Base, Sales Area and Its Competitors

Table 125. Stihl Zero Turn Riding Lawn Mowers Product Portfolios and Specifications

Table 126. Stihl Zero Turn Riding Lawn Mowers Sales (K Units), Revenue (\$ Million),

Price (USD/Unit) and Gross Margin (2018-2023)

Table 127. Stihl Main Business

Table 128. Stihl Latest Developments

Table 129. Grasshopper Basic Information, Zero Turn Riding Lawn Mowers

Manufacturing Base, Sales Area and Its Competitors

Table 130. Grasshopper Zero Turn Riding Lawn Mowers Product Portfolios and Specifications

Table 131. Grasshopper Zero Turn Riding Lawn Mowers Sales (K Units), Revenue (\$ Million), Price (USD/Unit) and Gross Margin (2018-2023)

Table 132. Grasshopper Main Business

Table 133. Grasshopper Latest Developments

Table 134. Swisher Basic Information, Zero Turn Riding Lawn Mowers Manufacturing

Base, Sales Area and Its Competitors

Table 135. Swisher Zero Turn Riding Lawn Mowers Product Portfolios and Specifications



Table 136. Swisher Zero Turn Riding Lawn Mowers Sales (K Units), Revenue (\$

Million), Price (USD/Unit) and Gross Margin (2018-2023)

Table 137. Swisher Main Business

Table 138. Swisher Latest Developments

Table 139. Craftsnman Basic Information, Zero Turn Riding Lawn Mowers

Manufacturing Base, Sales Area and Its Competitors

Table 140. Craftsnman Zero Turn Riding Lawn Mowers Product Portfolios and Specifications

Table 141. Craftsnman Zero Turn Riding Lawn Mowers Sales (K Units), Revenue (\$

Million), Price (USD/Unit) and Gross Margin (2018-2023)

Table 142. Craftsnman Main Business

Table 143. Craftsnman Latest Developments



List Of Figures

LIST OF FIGURES

- Figure 1. Picture of Zero Turn Riding Lawn Mowers
- Figure 2. Zero Turn Riding Lawn Mowers Report Years Considered
- Figure 3. Research Objectives
- Figure 4. Research Methodology
- Figure 5. Research Process and Data Source
- Figure 6. Global Zero Turn Riding Lawn Mowers Sales Growth Rate 2018-2029 (K Units)
- Figure 7. Global Zero Turn Riding Lawn Mowers Revenue Growth Rate 2018-2029 (\$ Millions)
- Figure 8. Zero Turn Riding Lawn Mowers Sales by Region (2018, 2022 & 2029) & (\$ Millions)
- Figure 9. Product Picture of Below 40 Inch Cutting Width
- Figure 10. Product Picture of 40-50 Inch Cutting Width
- Figure 11. Product Picture of Above 50 Inch Cutting Width
- Figure 12. Global Zero Turn Riding Lawn Mowers Sales Market Share by Type in 2022
- Figure 13. Global Zero Turn Riding Lawn Mowers Revenue Market Share by Type (2018-2023)
- Figure 14. Zero Turn Riding Lawn Mowers Consumed in Home Use
- Figure 15. Global Zero Turn Riding Lawn Mowers Market: Home Use (2018-2023) & (K Units)
- Figure 16. Zero Turn Riding Lawn Mowers Consumed in Commercial Use
- Figure 17. Global Zero Turn Riding Lawn Mowers Market: Commercial Use (2018-2023) & (K Units)
- Figure 18. Global Zero Turn Riding Lawn Mowers Sales Market Share by Application (2022)
- Figure 19. Global Zero Turn Riding Lawn Mowers Revenue Market Share by Application in 2022
- Figure 20. Zero Turn Riding Lawn Mowers Sales Market by Company in 2022 (K Units)
- Figure 21. Global Zero Turn Riding Lawn Mowers Sales Market Share by Company in 2022
- Figure 22. Zero Turn Riding Lawn Mowers Revenue Market by Company in 2022 (\$ Million)
- Figure 23. Global Zero Turn Riding Lawn Mowers Revenue Market Share by Company in 2022
- Figure 24. Global Zero Turn Riding Lawn Mowers Sales Market Share by Geographic



Region (2018-2023)

Figure 25. Global Zero Turn Riding Lawn Mowers Revenue Market Share by Geographic Region in 2022

Figure 26. Americas Zero Turn Riding Lawn Mowers Sales 2018-2023 (K Units)

Figure 27. Americas Zero Turn Riding Lawn Mowers Revenue 2018-2023 (\$ Millions)

Figure 28. APAC Zero Turn Riding Lawn Mowers Sales 2018-2023 (K Units)

Figure 29. APAC Zero Turn Riding Lawn Mowers Revenue 2018-2023 (\$ Millions)

Figure 30. Europe Zero Turn Riding Lawn Mowers Sales 2018-2023 (K Units)

Figure 31. Europe Zero Turn Riding Lawn Mowers Revenue 2018-2023 (\$ Millions)

Figure 32. Middle East & Africa Zero Turn Riding Lawn Mowers Sales 2018-2023 (K Units)

Figure 33. Middle East & Africa Zero Turn Riding Lawn Mowers Revenue 2018-2023 (\$ Millions)

Figure 34. Americas Zero Turn Riding Lawn Mowers Sales Market Share by Country in 2022

Figure 35. Americas Zero Turn Riding Lawn Mowers Revenue Market Share by Country in 2022

Figure 36. Americas Zero Turn Riding Lawn Mowers Sales Market Share by Type (2018-2023)

Figure 37. Americas Zero Turn Riding Lawn Mowers Sales Market Share by Application (2018-2023)

Figure 38. United States Zero Turn Riding Lawn Mowers Revenue Growth 2018-2023 (\$ Millions)

Figure 39. Canada Zero Turn Riding Lawn Mowers Revenue Growth 2018-2023 (\$ Millions)

Figure 40. Mexico Zero Turn Riding Lawn Mowers Revenue Growth 2018-2023 (\$ Millions)

Figure 41. Brazil Zero Turn Riding Lawn Mowers Revenue Growth 2018-2023 (\$ Millions)

Figure 42. APAC Zero Turn Riding Lawn Mowers Sales Market Share by Region in 2022

Figure 43. APAC Zero Turn Riding Lawn Mowers Revenue Market Share by Regions in 2022

Figure 44. APAC Zero Turn Riding Lawn Mowers Sales Market Share by Type (2018-2023)

Figure 45. APAC Zero Turn Riding Lawn Mowers Sales Market Share by Application (2018-2023)

Figure 46. China Zero Turn Riding Lawn Mowers Revenue Growth 2018-2023 (\$ Millions)



- Figure 47. Japan Zero Turn Riding Lawn Mowers Revenue Growth 2018-2023 (\$ Millions)
- Figure 48. South Korea Zero Turn Riding Lawn Mowers Revenue Growth 2018-2023 (\$ Millions)
- Figure 49. Southeast Asia Zero Turn Riding Lawn Mowers Revenue Growth 2018-2023 (\$ Millions)
- Figure 50. India Zero Turn Riding Lawn Mowers Revenue Growth 2018-2023 (\$ Millions)
- Figure 51. Australia Zero Turn Riding Lawn Mowers Revenue Growth 2018-2023 (\$ Millions)
- Figure 52. China Taiwan Zero Turn Riding Lawn Mowers Revenue Growth 2018-2023 (\$ Millions)
- Figure 53. Europe Zero Turn Riding Lawn Mowers Sales Market Share by Country in 2022
- Figure 54. Europe Zero Turn Riding Lawn Mowers Revenue Market Share by Country in 2022
- Figure 55. Europe Zero Turn Riding Lawn Mowers Sales Market Share by Type (2018-2023)
- Figure 56. Europe Zero Turn Riding Lawn Mowers Sales Market Share by Application (2018-2023)
- Figure 57. Germany Zero Turn Riding Lawn Mowers Revenue Growth 2018-2023 (\$ Millions)
- Figure 58. France Zero Turn Riding Lawn Mowers Revenue Growth 2018-2023 (\$ Millions)
- Figure 59. UK Zero Turn Riding Lawn Mowers Revenue Growth 2018-2023 (\$ Millions)
- Figure 60. Italy Zero Turn Riding Lawn Mowers Revenue Growth 2018-2023 (\$ Millions)
- Figure 61. Russia Zero Turn Riding Lawn Mowers Revenue Growth 2018-2023 (\$ Millions)
- Figure 62. Middle East & Africa Zero Turn Riding Lawn Mowers Sales Market Share by Country in 2022
- Figure 63. Middle East & Africa Zero Turn Riding Lawn Mowers Revenue Market Share by Country in 2022
- Figure 64. Middle East & Africa Zero Turn Riding Lawn Mowers Sales Market Share by Type (2018-2023)
- Figure 65. Middle East & Africa Zero Turn Riding Lawn Mowers Sales Market Share by Application (2018-2023)
- Figure 66. Egypt Zero Turn Riding Lawn Mowers Revenue Growth 2018-2023 (\$ Millions)
- Figure 67. South Africa Zero Turn Riding Lawn Mowers Revenue Growth 2018-2023 (\$



Millions)

Figure 68. Israel Zero Turn Riding Lawn Mowers Revenue Growth 2018-2023 (\$ Millions)

Figure 69. Turkey Zero Turn Riding Lawn Mowers Revenue Growth 2018-2023 (\$ Millions)

Figure 70. GCC Country Zero Turn Riding Lawn Mowers Revenue Growth 2018-2023 (\$ Millions)

Figure 71. Manufacturing Cost Structure Analysis of Zero Turn Riding Lawn Mowers in 2022

Figure 72. Manufacturing Process Analysis of Zero Turn Riding Lawn Mowers

Figure 73. Industry Chain Structure of Zero Turn Riding Lawn Mowers

Figure 74. Channels of Distribution

Figure 75. Global Zero Turn Riding Lawn Mowers Sales Market Forecast by Region (2024-2029)

Figure 76. Global Zero Turn Riding Lawn Mowers Revenue Market Share Forecast by Region (2024-2029)

Figure 77. Global Zero Turn Riding Lawn Mowers Sales Market Share Forecast by Type (2024-2029)

Figure 78. Global Zero Turn Riding Lawn Mowers Revenue Market Share Forecast by Type (2024-2029)

Figure 79. Global Zero Turn Riding Lawn Mowers Sales Market Share Forecast by Application (2024-2029)

Figure 80. Global Zero Turn Riding Lawn Mowers Revenue Market Share Forecast by Application (2024-2029)



I would like to order

Product name: Global Zero Turn Riding Lawn Mowers Market Growth 2023-2029

Product link: https://marketpublishers.com/r/GE609796F5BBEN.html

Price: US\$ 3,660.00 (Single User License / Electronic Delivery)

If you want to order Corporate License or Hard Copy, please, contact our Customer

Service:

info@marketpublishers.com

Payment

To pay by Credit Card (Visa, MasterCard, American Express, PayPal), please, click button on product page https://marketpublishers.com/r/GE609796F5BBEN.html

To pay by Wire Transfer, please, fill in your contact details in the form below:

First name:	
Last name:	
Email:	
Company:	
Address:	
City:	
Zip code:	
Country:	
Tel:	
Fax:	
Your message:	
	**All fields are required
	Custumer signature

Please, note that by ordering from marketpublishers.com you are agreeing to our Terms & Conditions at https://marketpublishers.com/docs/terms.html

To place an order via fax simply print this form, fill in the information below and fax the completed form to +44 20 7900 3970