

Global Yoga Towels Market Growth 2024-2030

https://marketpublishers.com/r/G9A70912C46EN.html

Date: February 2024

Pages: 151

Price: US\$ 3,660.00 (Single User License)

ID: G9A70912C46EN

Abstracts

The report requires updating with new data and is sent in 48 hours after order is placed.

According to our LPI (LP Information) latest study, the global Yoga Towels market size was valued at US\$ 2100.3 million in 2023. With growing demand in downstream market, the Yoga Towels is forecast to a readjusted size of US\$ 3293.8 million by 2030 with a CAGR of 6.6% during review period.

The research report highlights the growth potential of the global Yoga Towels market. Yoga Towels are expected to show stable growth in the future market. However, product differentiation, reducing costs, and supply chain optimization remain crucial for the widespread adoption of Yoga Towels. Market players need to invest in research and development, forge strategic partnerships, and align their offerings with evolving consumer preferences to capitalize on the immense opportunities presented by the Yoga Towels market.

Most yoga towels are the same size as a typical yoga mat and feature a soft, absorbent material that can be used to serve as a yoga mat substitute, soft covering to go over a mat, or as a workout towel or exercise towel to keep your face and body sweat-free during exercise.

Key Features:

The report on Yoga Towels market reflects various aspects and provide valuable insights into the industry.

Market Size and Growth: The research report provide an overview of the current size and growth of the Yoga Towels market. It may include historical data, market segmentation by Type (e.g., PVC, Rubber), and regional breakdowns.



Market Drivers and Challenges: The report can identify and analyse the factors driving the growth of the Yoga Towels market, such as government regulations, environmental concerns, technological advancements, and changing consumer preferences. It can also highlight the challenges faced by the industry, including infrastructure limitations, range anxiety, and high upfront costs.

Competitive Landscape: The research report provides analysis of the competitive landscape within the Yoga Towels market. It includes profiles of key players, their market share, strategies, and product offerings. The report can also highlight emerging players and their potential impact on the market.

Technological Developments: The research report can delve into the latest technological developments in the Yoga Towels industry. This include advancements in Yoga Towels technology, Yoga Towels new entrants, Yoga Towels new investment, and other innovations that are shaping the future of Yoga Towels.

Downstream Procumbent Preference: The report can shed light on customer procumbent behaviour and adoption trends in the Yoga Towels market. It includes factors influencing customer 'purchasing decisions, preferences for Yoga Towels product.

Government Policies and Incentives: The research report analyse the impact of government policies and incentives on the Yoga Towels market. This may include an assessment of regulatory frameworks, subsidies, tax incentives, and other measures aimed at promoting Yoga Towels market. The report also evaluates the effectiveness of these policies in driving market growth.

Environmental Impact and Sustainability: The research report assess the environmental impact and sustainability aspects of the Yoga Towels market.

Market Forecasts and Future Outlook: Based on the analysis conducted, the research report provide market forecasts and outlook for the Yoga Towels industry. This includes projections of market size, growth rates, regional trends, and predictions on technological advancements and policy developments.

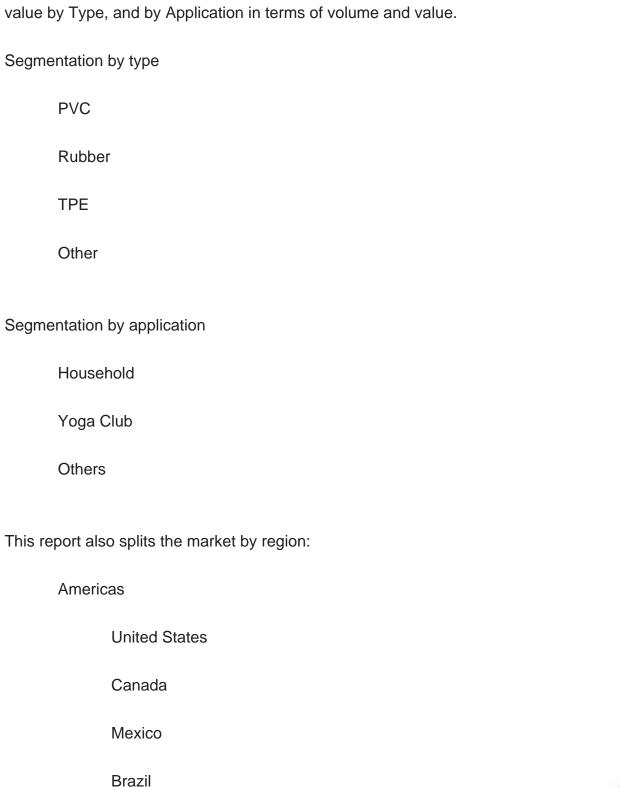
Recommendations and Opportunities: The report conclude with recommendations for industry stakeholders, policymakers, and investors. It highlights potential opportunities for market players to capitalize on emerging trends, overcome challenges, and



contribute to the growth and development of the Yoga Towels market.

Market Segmentation:

Yoga Towels market is split by Type and by Application. For the period 2019-2030, the growth among segments provides accurate calculations and forecasts for consumption value by Type, and by Application in terms of volume and value.






APAC				
	China			
	Japan			
	Korea			
	Southeast Asia			
	India			
	Australia			
Europe				
	Germany			
	France			
	UK			
	Italy			
	Russia			
Middle	East & Africa			
	Egypt			
	South Africa			
	Israel			
	Turkey			
	GCC Countries			

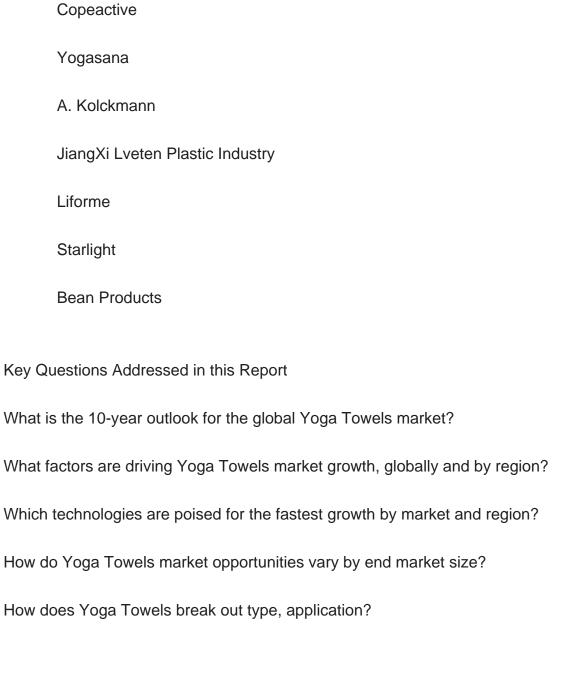


The below companies that are profiled have been selected based on inputs gathered from primary experts and analyzing the company's coverage, product portfolio, its market penetration.



Yogarugs







Contents

1 SCOPE OF THE REPORT

- 1.1 Market Introduction
- 1.2 Years Considered
- 1.3 Research Objectives
- 1.4 Market Research Methodology
- 1.5 Research Process and Data Source
- 1.6 Economic Indicators
- 1.7 Currency Considered
- 1.8 Market Estimation Caveats

2 EXECUTIVE SUMMARY

- 2.1 World Market Overview
 - 2.1.1 Global Yoga Towels Annual Sales 2019-2030
- 2.1.2 World Current & Future Analysis for Yoga Towels by Geographic Region, 2019, 2023 & 2030
- 2.1.3 World Current & Future Analysis for Yoga Towels by Country/Region, 2019, 2023 & 2030
- 2.2 Yoga Towels Segment by Type
 - 2.2.1 PVC
 - 2.2.2 Rubber
 - 2.2.3 TPE
 - 2.2.4 Other
- 2.3 Yoga Towels Sales by Type
 - 2.3.1 Global Yoga Towels Sales Market Share by Type (2019-2024)
 - 2.3.2 Global Yoga Towels Revenue and Market Share by Type (2019-2024)
 - 2.3.3 Global Yoga Towels Sale Price by Type (2019-2024)
- 2.4 Yoga Towels Segment by Application
 - 2.4.1 Household
 - 2.4.2 Yoga Club
 - 2.4.3 Others
- 2.5 Yoga Towels Sales by Application
 - 2.5.1 Global Yoga Towels Sale Market Share by Application (2019-2024)
 - 2.5.2 Global Yoga Towels Revenue and Market Share by Application (2019-2024)
 - 2.5.3 Global Yoga Towels Sale Price by Application (2019-2024)



3 GLOBAL YOGA TOWELS BY COMPANY

- 3.1 Global Yoga Towels Breakdown Data by Company
 - 3.1.1 Global Yoga Towels Annual Sales by Company (2019-2024)
- 3.1.2 Global Yoga Towels Sales Market Share by Company (2019-2024)
- 3.2 Global Yoga Towels Annual Revenue by Company (2019-2024)
 - 3.2.1 Global Yoga Towels Revenue by Company (2019-2024)
 - 3.2.2 Global Yoga Towels Revenue Market Share by Company (2019-2024)
- 3.3 Global Yoga Towels Sale Price by Company
- 3.4 Key Manufacturers Yoga Towels Producing Area Distribution, Sales Area, Product Type
 - 3.4.1 Key Manufacturers Yoga Towels Product Location Distribution
 - 3.4.2 Players Yoga Towels Products Offered
- 3.5 Market Concentration Rate Analysis
 - 3.5.1 Competition Landscape Analysis
- 3.5.2 Concentration Ratio (CR3, CR5 and CR10) & (2019-2024)
- 3.6 New Products and Potential Entrants
- 3.7 Mergers & Acquisitions, Expansion

4 WORLD HISTORIC REVIEW FOR YOGA TOWELS BY GEOGRAPHIC REGION

- 4.1 World Historic Yoga Towels Market Size by Geographic Region (2019-2024)
 - 4.1.1 Global Yoga Towels Annual Sales by Geographic Region (2019-2024)
- 4.1.2 Global Yoga Towels Annual Revenue by Geographic Region (2019-2024)
- 4.2 World Historic Yoga Towels Market Size by Country/Region (2019-2024)
 - 4.2.1 Global Yoga Towels Annual Sales by Country/Region (2019-2024)
 - 4.2.2 Global Yoga Towels Annual Revenue by Country/Region (2019-2024)
- 4.3 Americas Yoga Towels Sales Growth
- 4.4 APAC Yoga Towels Sales Growth
- 4.5 Europe Yoga Towels Sales Growth
- 4.6 Middle East & Africa Yoga Towels Sales Growth

5 AMERICAS

- 5.1 Americas Yoga Towels Sales by Country
 - 5.1.1 Americas Yoga Towels Sales by Country (2019-2024)
 - 5.1.2 Americas Yoga Towels Revenue by Country (2019-2024)
- 5.2 Americas Yoga Towels Sales by Type
- 5.3 Americas Yoga Towels Sales by Application



- 5.4 United States
- 5.5 Canada
- 5.6 Mexico
- 5.7 Brazil

6 APAC

- 6.1 APAC Yoga Towels Sales by Region
 - 6.1.1 APAC Yoga Towels Sales by Region (2019-2024)
 - 6.1.2 APAC Yoga Towels Revenue by Region (2019-2024)
- 6.2 APAC Yoga Towels Sales by Type
- 6.3 APAC Yoga Towels Sales by Application
- 6.4 China
- 6.5 Japan
- 6.6 South Korea
- 6.7 Southeast Asia
- 6.8 India
- 6.9 Australia
- 6.10 China Taiwan

7 EUROPE

- 7.1 Europe Yoga Towels by Country
 - 7.1.1 Europe Yoga Towels Sales by Country (2019-2024)
- 7.1.2 Europe Yoga Towels Revenue by Country (2019-2024)
- 7.2 Europe Yoga Towels Sales by Type
- 7.3 Europe Yoga Towels Sales by Application
- 7.4 Germany
- 7.5 France
- 7.6 UK
- 7.7 Italy
- 7.8 Russia

8 MIDDLE EAST & AFRICA

- 8.1 Middle East & Africa Yoga Towels by Country
 - 8.1.1 Middle East & Africa Yoga Towels Sales by Country (2019-2024)
 - 8.1.2 Middle East & Africa Yoga Towels Revenue by Country (2019-2024)
- 8.2 Middle East & Africa Yoga Towels Sales by Type



- 8.3 Middle East & Africa Yoga Towels Sales by Application
- 8.4 Egypt
- 8.5 South Africa
- 8.6 Israel
- 8.7 Turkey
- 8.8 GCC Countries

9 MARKET DRIVERS, CHALLENGES AND TRENDS

- 9.1 Market Drivers & Growth Opportunities
- 9.2 Market Challenges & Risks
- 9.3 Industry Trends

10 MANUFACTURING COST STRUCTURE ANALYSIS

- 10.1 Raw Material and Suppliers
- 10.2 Manufacturing Cost Structure Analysis of Yoga Towels
- 10.3 Manufacturing Process Analysis of Yoga Towels
- 10.4 Industry Chain Structure of Yoga Towels

11 MARKETING, DISTRIBUTORS AND CUSTOMER

- 11.1 Sales Channel
 - 11.1.1 Direct Channels
 - 11.1.2 Indirect Channels
- 11.2 Yoga Towels Distributors
- 11.3 Yoga Towels Customer

12 WORLD FORECAST REVIEW FOR YOGA TOWELS BY GEOGRAPHIC REGION

- 12.1 Global Yoga Towels Market Size Forecast by Region
 - 12.1.1 Global Yoga Towels Forecast by Region (2025-2030)
- 12.1.2 Global Yoga Towels Annual Revenue Forecast by Region (2025-2030)
- 12.2 Americas Forecast by Country
- 12.3 APAC Forecast by Region
- 12.4 Europe Forecast by Country
- 12.5 Middle East & Africa Forecast by Country
- 12.6 Global Yoga Towels Forecast by Type
- 12.7 Global Yoga Towels Forecast by Application



13 KEY PLAYERS ANALYSIS

1	3 '	1	lш	hil	lρm	าดท

- 13.1.1 Lululemon Company Information
- 13.1.2 Lululemon Yoga Towels Product Portfolios and Specifications
- 13.1.3 Lululemon Yoga Towels Sales, Revenue, Price and Gross Margin (2019-2024)
- 13.1.4 Lululemon Main Business Overview
- 13.1.5 Lululemon Latest Developments
- 13.2 Manduka PROlite
 - 13.2.1 Manduka PROlite Company Information
 - 13.2.2 Manduka PROlite Yoga Towels Product Portfolios and Specifications
- 13.2.3 Manduka PROlite Yoga Towels Sales, Revenue, Price and Gross Margin (2019-2024)
 - 13.2.4 Manduka PROlite Main Business Overview
 - 13.2.5 Manduka PROlite Latest Developments
- 13.3 Jade Yoga
 - 13.3.1 Jade Yoga Company Information
 - 13.3.2 Jade Yoga Yoga Towels Product Portfolios and Specifications
 - 13.3.3 Jade Yoga Yoga Towels Sales, Revenue, Price and Gross Margin (2019-2024)
 - 13.3.4 Jade Yoga Main Business Overview
 - 13.3.5 Jade Yoga Latest Developments
- 13.4 Hugger Mugger Para Rubber
 - 13.4.1 Hugger Mugger Para Rubber Company Information
- 13.4.2 Hugger Mugger Para Rubber Yoga Towels Product Portfolios and Specifications
- 13.4.3 Hugger Mugger Para Rubber Yoga Towels Sales, Revenue, Price and Gross Margin (2019-2024)
 - 13.4.4 Hugger Mugger Para Rubber Main Business Overview
 - 13.4.5 Hugger Mugger Para Rubber Latest Developments
- 13.5 PrAna Revolutionary
 - 13.5.1 PrAna Revolutionary Company Information
 - 13.5.2 PrAna Revolutionary Yoga Towels Product Portfolios and Specifications
- 13.5.3 PrAna Revolutionary Yoga Towels Sales, Revenue, Price and Gross Margin (2019-2024)
 - 13.5.4 PrAna Revolutionary Main Business Overview
 - 13.5.5 PrAna Revolutionary Latest Developments
- 13.6 Gaiam
 - 13.6.1 Gaiam Company Information



- 13.6.2 Gaiam Yoga Towels Product Portfolios and Specifications
- 13.6.3 Gaiam Yoga Towels Sales, Revenue, Price and Gross Margin (2019-2024)
- 13.6.4 Gaiam Main Business Overview
- 13.6.5 Gaiam Latest Developments
- 13.7 Easyoga
- 13.7.1 Easyoga Company Information
- 13.7.2 Easyoga Yoga Towels Product Portfolios and Specifications
- 13.7.3 Easyoga Yoga Towels Sales, Revenue, Price and Gross Margin (2019-2024)
- 13.7.4 Easyoga Main Business Overview
- 13.7.5 Easyoga Latest Developments
- 13.8 HATHAYOGA
 - 13.8.1 HATHAYOGA Company Information
 - 13.8.2 HATHAYOGA Yoga Towels Product Portfolios and Specifications
- 13.8.3 HATHAYOGA Yoga Towels Sales, Revenue, Price and Gross Margin (2019-2024)
 - 13.8.4 HATHAYOGA Main Business Overview
 - 13.8.5 HATHAYOGA Latest Developments
- 13.9 Kharma Khare
 - 13.9.1 Kharma Khare Company Information
 - 13.9.2 Kharma Khare Yoga Towels Product Portfolios and Specifications
- 13.9.3 Kharma Khare Yoga Towels Sales, Revenue, Price and Gross Margin (2019-2024)
 - 13.9.4 Kharma Khare Main Business Overview
 - 13.9.5 Kharma Khare Latest Developments
- 13.10 Hosa Group
 - 13.10.1 Hosa Group Company Information
 - 13.10.2 Hosa Group Yoga Towels Product Portfolios and Specifications
- 13.10.3 Hosa Group Yoga Towels Sales, Revenue, Price and Gross Margin (2019-2024)
 - 13.10.4 Hosa Group Main Business Overview
 - 13.10.5 Hosa Group Latest Developments
- 13.11 Yogabum
 - 13.11.1 Yogabum Company Information
 - 13.11.2 Yogabum Yoga Towels Product Portfolios and Specifications
 - 13.11.3 Yogabum Yoga Towels Sales, Revenue, Price and Gross Margin (2019-2024)
 - 13.11.4 Yogabum Main Business Overview
 - 13.11.5 Yogabum Latest Developments
- 13.12 Aerolite
- 13.12.1 Aerolite Company Information



- 13.12.2 Aerolite Yoga Towels Product Portfolios and Specifications
- 13.12.3 Aerolite Yoga Towels Sales, Revenue, Price and Gross Margin (2019-2024)
- 13.12.4 Aerolite Main Business Overview
- 13.12.5 Aerolite Latest Developments
- 13.13 Aurorae
 - 13.13.1 Aurorae Company Information
 - 13.13.2 Aurorae Yoga Towels Product Portfolios and Specifications
 - 13.13.3 Aurorae Yoga Towels Sales, Revenue, Price and Gross Margin (2019-2024)
 - 13.13.4 Aurorae Main Business Overview
 - 13.13.5 Aurorae Latest Developments
- 13.14 Barefoot Yoga
- 13.14.1 Barefoot Yoga Company Information
- 13.14.2 Barefoot Yoga Yoga Towels Product Portfolios and Specifications
- 13.14.3 Barefoot Yoga Yoga Towels Sales, Revenue, Price and Gross Margin (2019-2024)
 - 13.14.4 Barefoot Yoga Main Business Overview
 - 13.14.5 Barefoot Yoga Latest Developments
- 13.15 Keep well
 - 13.15.1 Keep well Company Information
 - 13.15.2 Keep well Yoga Towels Product Portfolios and Specifications
 - 13.15.3 Keep well Yoga Towels Sales, Revenue, Price and Gross Margin (2019-2024)
 - 13.15.4 Keep well Main Business Overview
 - 13.15.5 Keep well Latest Developments
- 13.16 Khataland
 - 13.16.1 Khataland Company Information
 - 13.16.2 Khataland Yoga Towels Product Portfolios and Specifications
 - 13.16.3 Khataland Yoga Towels Sales, Revenue, Price and Gross Margin (2019-2024)
 - 13.16.4 Khataland Main Business Overview
- 13.16.5 Khataland Latest Developments
- 13.17 Microcell Composite
 - 13.17.1 Microcell Composite Company Information
 - 13.17.2 Microcell Composite Yoga Towels Product Portfolios and Specifications
- 13.17.3 Microcell Composite Yoga Towels Sales, Revenue, Price and Gross Margin (2019-2024)
 - 13.17.4 Microcell Composite Main Business Overview
 - 13.17.5 Microcell Composite Latest Developments
- 13.18 Yogarugs
- 13.18.1 Yogarugs Company Information
- 13.18.2 Yogarugs Yoga Towels Product Portfolios and Specifications



- 13.18.3 Yogarugs Yoga Towels Sales, Revenue, Price and Gross Margin (2019-2024)
- 13.18.4 Yogarugs Main Business Overview
- 13.18.5 Yogarugs Latest Developments
- 13.19 Copeactive
 - 13.19.1 Copeactive Company Information
 - 13.19.2 Copeactive Yoga Towels Product Portfolios and Specifications
- 13.19.3 Copeactive Yoga Towels Sales, Revenue, Price and Gross Margin (2019-2024)
 - 13.19.4 Copeactive Main Business Overview
 - 13.19.5 Copeactive Latest Developments
- 13.20 Yogasana
 - 13.20.1 Yogasana Company Information
 - 13.20.2 Yogasana Yoga Towels Product Portfolios and Specifications
- 13.20.3 Yogasana Yoga Towels Sales, Revenue, Price and Gross Margin (2019-2024)
- 13.20.4 Yogasana Main Business Overview
- 13.20.5 Yogasana Latest Developments
- 13.21 A. Kolckmann
- 13.21.1 A. Kolckmann Company Information
- 13.21.2 A. Kolckmann Yoga Towels Product Portfolios and Specifications
- 13.21.3 A. Kolckmann Yoga Towels Sales, Revenue, Price and Gross Margin (2019-2024)
 - 13.21.4 A. Kolckmann Main Business Overview
 - 13.21.5 A. Kolckmann Latest Developments
- 13.22 JiangXi Lveten Plastic Industry
 - 13.22.1 JiangXi Lveten Plastic Industry Company Information
 - 13.22.2 JiangXi Lveten Plastic Industry Yoga Towels Product Portfolios and

Specifications

- 13.22.3 JiangXi Lveten Plastic Industry Yoga Towels Sales, Revenue, Price and Gross Margin (2019-2024)
 - 13.22.4 JiangXi Lveten Plastic Industry Main Business Overview
 - 13.22.5 JiangXi Lveten Plastic Industry Latest Developments
- 13.23 Liforme
 - 13.23.1 Liforme Company Information
 - 13.23.2 Liforme Yoga Towels Product Portfolios and Specifications
 - 13.23.3 Liforme Yoga Towels Sales, Revenue, Price and Gross Margin (2019-2024)
 - 13.23.4 Liforme Main Business Overview
 - 13.23.5 Liforme Latest Developments
- 13.24 Starlight
- 13.24.1 Starlight Company Information



- 13.24.2 Starlight Yoga Towels Product Portfolios and Specifications
- 13.24.3 Starlight Yoga Towels Sales, Revenue, Price and Gross Margin (2019-2024)
- 13.24.4 Starlight Main Business Overview
- 13.24.5 Starlight Latest Developments
- 13.25 Bean Products
 - 13.25.1 Bean Products Company Information
 - 13.25.2 Bean Products Yoga Towels Product Portfolios and Specifications
- 13.25.3 Bean Products Yoga Towels Sales, Revenue, Price and Gross Margin (2019-2024)
 - 13.25.4 Bean Products Main Business Overview
 - 13.25.5 Bean Products Latest Developments

14 RESEARCH FINDINGS AND CONCLUSION



List Of Tables

LIST OF TABLES

- Table 1. Yoga Towels Annual Sales CAGR by Geographic Region (2019, 2023 & 2030) & (\$ millions)
- Table 2. Yoga Towels Annual Sales CAGR by Country/Region (2019, 2023 & 2030) & (\$ millions)
- Table 3. Major Players of PVC
- Table 4. Major Players of Rubber
- Table 5. Major Players of TPE
- Table 6. Major Players of Other
- Table 7. Global Yoga Towels Sales by Type (2019-2024) & (Units)
- Table 8. Global Yoga Towels Sales Market Share by Type (2019-2024)
- Table 9. Global Yoga Towels Revenue by Type (2019-2024) & (\$ million)
- Table 10. Global Yoga Towels Revenue Market Share by Type (2019-2024)
- Table 11. Global Yoga Towels Sale Price by Type (2019-2024) & (USD/Unit)
- Table 12. Global Yoga Towels Sales by Application (2019-2024) & (Units)
- Table 13. Global Yoga Towels Sales Market Share by Application (2019-2024)
- Table 14. Global Yoga Towels Revenue by Application (2019-2024)
- Table 15. Global Yoga Towels Revenue Market Share by Application (2019-2024)
- Table 16. Global Yoga Towels Sale Price by Application (2019-2024) & (USD/Unit)
- Table 17. Global Yoga Towels Sales by Company (2019-2024) & (Units)
- Table 18. Global Yoga Towels Sales Market Share by Company (2019-2024)
- Table 19. Global Yoga Towels Revenue by Company (2019-2024) (\$ Millions)
- Table 20. Global Yoga Towels Revenue Market Share by Company (2019-2024)
- Table 21. Global Yoga Towels Sale Price by Company (2019-2024) & (USD/Unit)
- Table 22. Key Manufacturers Yoga Towels Producing Area Distribution and Sales Area
- Table 23. Players Yoga Towels Products Offered
- Table 24. Yoga Towels Concentration Ratio (CR3, CR5 and CR10) & (2019-2024)
- Table 25. New Products and Potential Entrants
- Table 26. Mergers & Acquisitions, Expansion
- Table 27. Global Yoga Towels Sales by Geographic Region (2019-2024) & (Units)
- Table 28. Global Yoga Towels Sales Market Share Geographic Region (2019-2024)
- Table 29. Global Yoga Towels Revenue by Geographic Region (2019-2024) & (\$ millions)
- Table 30. Global Yoga Towels Revenue Market Share by Geographic Region (2019-2024)
- Table 31. Global Yoga Towels Sales by Country/Region (2019-2024) & (Units)



- Table 32. Global Yoga Towels Sales Market Share by Country/Region (2019-2024)
- Table 33. Global Yoga Towels Revenue by Country/Region (2019-2024) & (\$ millions)
- Table 34. Global Yoga Towels Revenue Market Share by Country/Region (2019-2024)
- Table 35. Americas Yoga Towels Sales by Country (2019-2024) & (Units)
- Table 36. Americas Yoga Towels Sales Market Share by Country (2019-2024)
- Table 37. Americas Yoga Towels Revenue by Country (2019-2024) & (\$ Millions)
- Table 38. Americas Yoga Towels Revenue Market Share by Country (2019-2024)
- Table 39. Americas Yoga Towels Sales by Type (2019-2024) & (Units)
- Table 40. Americas Yoga Towels Sales by Application (2019-2024) & (Units)
- Table 41. APAC Yoga Towels Sales by Region (2019-2024) & (Units)
- Table 42. APAC Yoga Towels Sales Market Share by Region (2019-2024)
- Table 43. APAC Yoga Towels Revenue by Region (2019-2024) & (\$ Millions)
- Table 44. APAC Yoga Towels Revenue Market Share by Region (2019-2024)
- Table 45. APAC Yoga Towels Sales by Type (2019-2024) & (Units)
- Table 46. APAC Yoga Towels Sales by Application (2019-2024) & (Units)
- Table 47. Europe Yoga Towels Sales by Country (2019-2024) & (Units)
- Table 48. Europe Yoga Towels Sales Market Share by Country (2019-2024)
- Table 49. Europe Yoga Towels Revenue by Country (2019-2024) & (\$ Millions)
- Table 50. Europe Yoga Towels Revenue Market Share by Country (2019-2024)
- Table 51. Europe Yoga Towels Sales by Type (2019-2024) & (Units)
- Table 52. Europe Yoga Towels Sales by Application (2019-2024) & (Units)
- Table 53. Middle East & Africa Yoga Towels Sales by Country (2019-2024) & (Units)
- Table 54. Middle East & Africa Yoga Towels Sales Market Share by Country (2019-2024)
- Table 55. Middle East & Africa Yoga Towels Revenue by Country (2019-2024) & (\$ Millions)
- Table 56. Middle East & Africa Yoga Towels Revenue Market Share by Country (2019-2024)
- Table 57. Middle East & Africa Yoga Towels Sales by Type (2019-2024) & (Units)
- Table 58. Middle East & Africa Yoga Towels Sales by Application (2019-2024) & (Units)
- Table 59. Key Market Drivers & Growth Opportunities of Yoga Towels
- Table 60. Key Market Challenges & Risks of Yoga Towels
- Table 61. Key Industry Trends of Yoga Towels
- Table 62. Yoga Towels Raw Material
- Table 63. Key Suppliers of Raw Materials
- Table 64. Yoga Towels Distributors List
- Table 65. Yoga Towels Customer List
- Table 66. Global Yoga Towels Sales Forecast by Region (2025-2030) & (Units)
- Table 67. Global Yoga Towels Revenue Forecast by Region (2025-2030) & (\$ millions)



- Table 68. Americas Yoga Towels Sales Forecast by Country (2025-2030) & (Units)
- Table 69. Americas Yoga Towels Revenue Forecast by Country (2025-2030) & (\$ millions)
- Table 70. APAC Yoga Towels Sales Forecast by Region (2025-2030) & (Units)
- Table 71. APAC Yoga Towels Revenue Forecast by Region (2025-2030) & (\$ millions)
- Table 72. Europe Yoga Towels Sales Forecast by Country (2025-2030) & (Units)
- Table 73. Europe Yoga Towels Revenue Forecast by Country (2025-2030) & (\$ millions)
- Table 74. Middle East & Africa Yoga Towels Sales Forecast by Country (2025-2030) & (Units)
- Table 75. Middle East & Africa Yoga Towels Revenue Forecast by Country (2025-2030) & (\$ millions)
- Table 76. Global Yoga Towels Sales Forecast by Type (2025-2030) & (Units)
- Table 77. Global Yoga Towels Revenue Forecast by Type (2025-2030) & (\$ Millions)
- Table 78. Global Yoga Towels Sales Forecast by Application (2025-2030) & (Units)
- Table 79. Global Yoga Towels Revenue Forecast by Application (2025-2030) & (\$ Millions)
- Table 80. Lululemon Basic Information, Yoga Towels Manufacturing Base, Sales Area and Its Competitors
- Table 81. Lululemon Yoga Towels Product Portfolios and Specifications
- Table 82. Lululemon Yoga Towels Sales (Units), Revenue (\$ Million), Price (USD/Unit) and Gross Margin (2019-2024)
- Table 83. Lululemon Main Business
- Table 84. Lululemon Latest Developments
- Table 85. Manduka PROlite Basic Information, Yoga Towels Manufacturing Base, Sales Area and Its Competitors
- Table 86. Manduka PROlite Yoga Towels Product Portfolios and Specifications
- Table 87. Manduka PROlite Yoga Towels Sales (Units), Revenue (\$ Million), Price (USD/Unit) and Gross Margin (2019-2024)
- Table 88. Manduka PROlite Main Business
- Table 89. Manduka PROlite Latest Developments
- Table 90. Jade Yoga Basic Information, Yoga Towels Manufacturing Base, Sales Area and Its Competitors
- Table 91. Jade Yoga Yoga Towels Product Portfolios and Specifications
- Table 92. Jade Yoga Yoga Towels Sales (Units), Revenue (\$ Million), Price (USD/Unit) and Gross Margin (2019-2024)
- Table 93. Jade Yoga Main Business
- Table 94. Jade Yoga Latest Developments
- Table 95. Hugger Mugger Para Rubber Basic Information, Yoga Towels Manufacturing



Base, Sales Area and Its Competitors

Table 96. Hugger Mugger Para Rubber Yoga Towels Product Portfolios and Specifications

Table 97. Hugger Mugger Para Rubber Yoga Towels Sales (Units), Revenue (\$ Million), Price (USD/Unit) and Gross Margin (2019-2024)

Table 98. Hugger Mugger Para Rubber Main Business

Table 99. Hugger Mugger Para Rubber Latest Developments

Table 100. PrAna Revolutionary Basic Information, Yoga Towels Manufacturing Base, Sales Area and Its Competitors

Table 101. PrAna Revolutionary Yoga Towels Product Portfolios and Specifications

Table 102. PrAna Revolutionary Yoga Towels Sales (Units), Revenue (\$ Million), Price (USD/Unit) and Gross Margin (2019-2024)

Table 103. PrAna Revolutionary Main Business

Table 104. PrAna Revolutionary Latest Developments

Table 105. Gaiam Basic Information, Yoga Towels Manufacturing Base, Sales Area and Its Competitors

Table 106. Gaiam Yoga Towels Product Portfolios and Specifications

Table 107. Gaiam Yoga Towels Sales (Units), Revenue (\$ Million), Price (USD/Unit) and Gross Margin (2019-2024)

Table 108. Gaiam Main Business

Table 109. Gaiam Latest Developments

Table 110. Easyoga Basic Information, Yoga Towels Manufacturing Base, Sales Area and Its Competitors

Table 111. Easyoga Yoga Towels Product Portfolios and Specifications

Table 112. Easyoga Yoga Towels Sales (Units), Revenue (\$ Million), Price (USD/Unit) and Gross Margin (2019-2024)

Table 113. Easyoga Main Business

Table 114. Easyoga Latest Developments

Table 115. HATHAYOGA Basic Information, Yoga Towels Manufacturing Base, Sales Area and Its Competitors

Table 116. HATHAYOGA Yoga Towels Product Portfolios and Specifications

Table 117. HATHAYOGA Yoga Towels Sales (Units), Revenue (\$ Million), Price (USD/Unit) and Gross Margin (2019-2024)

Table 118. HATHAYOGA Main Business

Table 119. HATHAYOGA Latest Developments

Table 120. Kharma Khare Basic Information, Yoga Towels Manufacturing Base, Sales Area and Its Competitors

Table 121. Kharma Khare Yoga Towels Product Portfolios and Specifications

Table 122. Kharma Khare Yoga Towels Sales (Units), Revenue (\$ Million), Price



- (USD/Unit) and Gross Margin (2019-2024)
- Table 123. Kharma Khare Main Business
- Table 124. Kharma Khare Latest Developments
- Table 125. Hosa Group Basic Information, Yoga Towels Manufacturing Base, Sales Area and Its Competitors
- Table 126. Hosa Group Yoga Towels Product Portfolios and Specifications
- Table 127. Hosa Group Yoga Towels Sales (Units), Revenue (\$ Million), Price
- (USD/Unit) and Gross Margin (2019-2024)
- Table 128. Hosa Group Main Business
- Table 129. Hosa Group Latest Developments
- Table 130. Yogabum Basic Information, Yoga Towels Manufacturing Base, Sales Area and Its Competitors
- Table 131. Yogabum Yoga Towels Product Portfolios and Specifications
- Table 132. Yogabum Yoga Towels Sales (Units), Revenue (\$ Million), Price (USD/Unit) and Gross Margin (2019-2024)
- Table 133. Yogabum Main Business
- Table 134. Yogabum Latest Developments
- Table 135. Aerolite Basic Information, Yoga Towels Manufacturing Base, Sales Area and Its Competitors
- Table 136. Aerolite Yoga Towels Product Portfolios and Specifications
- Table 137. Aerolite Yoga Towels Sales (Units), Revenue (\$ Million), Price (USD/Unit) and Gross Margin (2019-2024)
- Table 138. Aerolite Main Business
- Table 139. Aerolite Latest Developments
- Table 140. Aurorae Basic Information, Yoga Towels Manufacturing Base, Sales Area and Its Competitors
- Table 141. Aurorae Yoga Towels Product Portfolios and Specifications
- Table 142. Aurorae Yoga Towels Sales (Units), Revenue (\$ Million), Price (USD/Unit) and Gross Margin (2019-2024)
- Table 143. Aurorae Main Business
- Table 144. Aurorae Latest Developments
- Table 145. Barefoot Yoga Basic Information, Yoga Towels Manufacturing Base, Sales Area and Its Competitors
- Table 146. Barefoot Yoga Yoga Towels Product Portfolios and Specifications
- Table 147. Barefoot Yoga Yoga Towels Sales (Units), Revenue (\$ Million), Price (USD/Unit) and Gross Margin (2019-2024)
- Table 148. Barefoot Yoga Main Business
- Table 149. Barefoot Yoga Latest Developments
- Table 150. Keep well Basic Information, Yoga Towels Manufacturing Base, Sales Area



and Its Competitors

- Table 151. Keep well Yoga Towels Product Portfolios and Specifications
- Table 152. Keep well Yoga Towels Sales (Units), Revenue (\$ Million), Price (USD/Unit) and Gross Margin (2019-2024)
- Table 153. Keep well Main Business
- Table 154. Keep well Latest Developments
- Table 155. Khataland Basic Information, Yoga Towels Manufacturing Base, Sales Area and Its Competitors
- Table 156. Khataland Yoga Towels Product Portfolios and Specifications
- Table 157. Khataland Yoga Towels Sales (Units), Revenue (\$ Million), Price (USD/Unit) and Gross Margin (2019-2024)
- Table 158. Khataland Main Business
- Table 159. Khataland Latest Developments
- Table 160. Microcell Composite Basic Information, Yoga Towels Manufacturing Base, Sales Area and Its Competitors
- Table 161. Microcell Composite Yoga Towels Product Portfolios and Specifications
- Table 162. Microcell Composite Yoga Towels Sales (Units), Revenue (\$ Million), Price (USD/Unit) and Gross Margin (2019-2024)
- Table 163. Microcell Composite Main Business
- Table 164. Microcell Composite Latest Developments
- Table 165. Yogarugs Basic Information, Yoga Towels Manufacturing Base, Sales Area and Its Competitors
- Table 166. Yogarugs Yoga Towels Product Portfolios and Specifications
- Table 167. Yogarugs Yoga Towels Sales (Units), Revenue (\$ Million), Price (USD/Unit) and Gross Margin (2019-2024)
- Table 168. Yogarugs Main Business
- Table 169. Yogarugs Latest Developments
- Table 170. Copeactive Basic Information, Yoga Towels Manufacturing Base, Sales Area and Its Competitors
- Table 171. Copeactive Yoga Towels Product Portfolios and Specifications
- Table 172. Copeactive Yoga Towels Sales (Units), Revenue (\$ Million), Price
- (USD/Unit) and Gross Margin (2019-2024)
- Table 173. Copeactive Main Business
- Table 174. Copeactive Latest Developments
- Table 175. Yogasana Basic Information, Yoga Towels Manufacturing Base, Sales Area and Its Competitors
- Table 176. Yogasana Yoga Towels Product Portfolios and Specifications
- Table 177. Yogasana Yoga Towels Sales (Units), Revenue (\$ Million), Price (USD/Unit) and Gross Margin (2019-2024)



Table 178. Yogasana Main Business

Table 179. Yogasana Latest Developments

Table 180. A. Kolckmann Basic Information, Yoga Towels Manufacturing Base, Sales Area and Its Competitors

Table 181. A. Kolckmann Yoga Towels Product Portfolios and Specifications

Table 182. A. Kolckmann Yoga Towels Sales (Units), Revenue (\$ Million), Price

(USD/Unit) and Gross Margin (2019-2024)

Table 183. A. Kolckmann Main Business

Table 184. A. Kolckmann Latest Developments

Table 185. JiangXi Lveten Plastic Industry Basic Information, Yoga Towels

Manufacturing Base, Sales Area and Its Competitors

Table 186. JiangXi Lveten Plastic Industry Yoga Towels Product Portfolios and Specifications

Table 187. JiangXi Lveten Plastic Industry Yoga Towels Sales (Units), Revenue (\$ Million), Price (USD/Unit) and Gross Margin (2019-2024)

Table 188. JiangXi Lveten Plastic Industry Main Business

Table 189. JiangXi Lveten Plastic Industry Latest Developments

Table 190. Liforme Basic Information, Yoga Towels Manufacturing Base, Sales Area and Its Competitors

Table 191. Liforme Yoga Towels Product Portfolios and Specifications

Table 192. Liforme Yoga Towels Sales (Units), Revenue (\$ Million), Price (USD/Unit) and Gross Margin (2019-2024)

Table 193. Liforme Main Business

Table 194. Liforme Latest Developments

Table 195. Starlight Basic Information, Yoga Towels Manufacturing Base, Sales Area and Its Competitors

Table 196. Starlight Yoga Towels Product Portfolios and Specifications

Table 197. Starlight Yoga Towels Sales (Units), Revenue (\$ Million), Price (USD/Unit) and Gross Margin (2019-2024)

Table 198. Starlight Main Business

Table 199. Starlight Latest Developments

Table 200. Bean Products Basic Information, Yoga Towels Manufacturing Base, Sales Area and Its Competitors

Table 201. Bean Products Yoga Towels Product Portfolios and Specifications

Table 202. Bean Products Yoga Towels Sales (Units), Revenue (\$ Million), Price

(USD/Unit) and Gross Margin (2019-2024)

Table 203. Bean Products Main Business

Table 204. Bean Products Latest Developments



List Of Figures

LIST OF FIGURES

- Figure 1. Picture of Yoga Towels
- Figure 2. Yoga Towels Report Years Considered
- Figure 3. Research Objectives
- Figure 4. Research Methodology
- Figure 5. Research Process and Data Source
- Figure 6. Global Yoga Towels Sales Growth Rate 2019-2030 (Units)
- Figure 7. Global Yoga Towels Revenue Growth Rate 2019-2030 (\$ Millions)
- Figure 8. Yoga Towels Sales by Region (2019, 2023 & 2030) & (\$ Millions)
- Figure 9. Product Picture of PVC
- Figure 10. Product Picture of Rubber
- Figure 11. Product Picture of TPE
- Figure 12. Product Picture of Other
- Figure 13. Global Yoga Towels Sales Market Share by Type in 2023
- Figure 14. Global Yoga Towels Revenue Market Share by Type (2019-2024)
- Figure 15. Yoga Towels Consumed in Household
- Figure 16. Global Yoga Towels Market: Household (2019-2024) & (Units)
- Figure 17. Yoga Towels Consumed in Yoga Club
- Figure 18. Global Yoga Towels Market: Yoga Club (2019-2024) & (Units)
- Figure 19. Yoga Towels Consumed in Others
- Figure 20. Global Yoga Towels Market: Others (2019-2024) & (Units)
- Figure 21. Global Yoga Towels Sales Market Share by Application (2023)
- Figure 22. Global Yoga Towels Revenue Market Share by Application in 2023
- Figure 23. Yoga Towels Sales Market by Company in 2023 (Units)
- Figure 24. Global Yoga Towels Sales Market Share by Company in 2023
- Figure 25. Yoga Towels Revenue Market by Company in 2023 (\$ Million)
- Figure 26. Global Yoga Towels Revenue Market Share by Company in 2023
- Figure 27. Global Yoga Towels Sales Market Share by Geographic Region (2019-2024)
- Figure 28. Global Yoga Towels Revenue Market Share by Geographic Region in 2023
- Figure 29. Americas Yoga Towels Sales 2019-2024 (Units)
- Figure 30. Americas Yoga Towels Revenue 2019-2024 (\$ Millions)
- Figure 31. APAC Yoga Towels Sales 2019-2024 (Units)
- Figure 32. APAC Yoga Towels Revenue 2019-2024 (\$ Millions)
- Figure 33. Europe Yoga Towels Sales 2019-2024 (Units)
- Figure 34. Europe Yoga Towels Revenue 2019-2024 (\$ Millions)
- Figure 35. Middle East & Africa Yoga Towels Sales 2019-2024 (Units)



- Figure 36. Middle East & Africa Yoga Towels Revenue 2019-2024 (\$ Millions)
- Figure 37. Americas Yoga Towels Sales Market Share by Country in 2023
- Figure 38. Americas Yoga Towels Revenue Market Share by Country in 2023
- Figure 39. Americas Yoga Towels Sales Market Share by Type (2019-2024)
- Figure 40. Americas Yoga Towels Sales Market Share by Application (2019-2024)
- Figure 41. United States Yoga Towels Revenue Growth 2019-2024 (\$ Millions)
- Figure 42. Canada Yoga Towels Revenue Growth 2019-2024 (\$ Millions)
- Figure 43. Mexico Yoga Towels Revenue Growth 2019-2024 (\$ Millions)
- Figure 44. Brazil Yoga Towels Revenue Growth 2019-2024 (\$ Millions)
- Figure 45. APAC Yoga Towels Sales Market Share by Region in 2023
- Figure 46. APAC Yoga Towels Revenue Market Share by Regions in 2023
- Figure 47. APAC Yoga Towels Sales Market Share by Type (2019-2024)
- Figure 48. APAC Yoga Towels Sales Market Share by Application (2019-2024)
- Figure 49. China Yoga Towels Revenue Growth 2019-2024 (\$ Millions)
- Figure 50. Japan Yoga Towels Revenue Growth 2019-2024 (\$ Millions)
- Figure 51. South Korea Yoga Towels Revenue Growth 2019-2024 (\$ Millions)
- Figure 52. Southeast Asia Yoga Towels Revenue Growth 2019-2024 (\$ Millions)
- Figure 53. India Yoga Towels Revenue Growth 2019-2024 (\$ Millions)
- Figure 54. Australia Yoga Towels Revenue Growth 2019-2024 (\$ Millions)
- Figure 55. China Taiwan Yoga Towels Revenue Growth 2019-2024 (\$ Millions)
- Figure 56. Europe Yoga Towels Sales Market Share by Country in 2023
- Figure 57. Europe Yoga Towels Revenue Market Share by Country in 2023
- Figure 58. Europe Yoga Towels Sales Market Share by Type (2019-2024)
- Figure 59. Europe Yoga Towels Sales Market Share by Application (2019-2024)
- Figure 60. Germany Yoga Towels Revenue Growth 2019-2024 (\$ Millions)
- Figure 61. France Yoga Towels Revenue Growth 2019-2024 (\$ Millions)
- Figure 62. UK Yoga Towels Revenue Growth 2019-2024 (\$ Millions)
- Figure 63. Italy Yoga Towels Revenue Growth 2019-2024 (\$ Millions)
- Figure 64. Russia Yoga Towels Revenue Growth 2019-2024 (\$ Millions)
- Figure 65. Middle East & Africa Yoga Towels Sales Market Share by Country in 2023
- Figure 66. Middle East & Africa Yoga Towels Revenue Market Share by Country in 2023
- Figure 67. Middle East & Africa Yoga Towels Sales Market Share by Type (2019-2024)
- Figure 68. Middle East & Africa Yoga Towels Sales Market Share by Application (2019-2024)
- Figure 69. Egypt Yoga Towels Revenue Growth 2019-2024 (\$ Millions)
- Figure 70. South Africa Yoga Towels Revenue Growth 2019-2024 (\$ Millions)
- Figure 71. Israel Yoga Towels Revenue Growth 2019-2024 (\$ Millions)
- Figure 72. Turkey Yoga Towels Revenue Growth 2019-2024 (\$ Millions)



- Figure 73. GCC Country Yoga Towels Revenue Growth 2019-2024 (\$ Millions)
- Figure 74. Manufacturing Cost Structure Analysis of Yoga Towels in 2023
- Figure 75. Manufacturing Process Analysis of Yoga Towels
- Figure 76. Industry Chain Structure of Yoga Towels
- Figure 77. Channels of Distribution
- Figure 78. Global Yoga Towels Sales Market Forecast by Region (2025-2030)
- Figure 79. Global Yoga Towels Revenue Market Share Forecast by Region (2025-2030)
- Figure 80. Global Yoga Towels Sales Market Share Forecast by Type (2025-2030)
- Figure 81. Global Yoga Towels Revenue Market Share Forecast by Type (2025-2030)
- Figure 82. Global Yoga Towels Sales Market Share Forecast by Application (2025-2030)
- Figure 83. Global Yoga Towels Revenue Market Share Forecast by Application (2025-2030)



I would like to order

Product name: Global Yoga Towels Market Growth 2024-2030

Product link: https://marketpublishers.com/r/G9A70912C46EN.html

Price: US\$ 3,660.00 (Single User License / Electronic Delivery)

If you want to order Corporate License or Hard Copy, please, contact our Customer

Service:

info@marketpublishers.com

Payment

To pay by Credit Card (Visa, MasterCard, American Express, PayPal), please, click button on product page https://marketpublishers.com/r/G9A70912C46EN.html

To pay by Wire Transfer, please, fill in your contact details in the form below:

i iiot iiaiiio.		
Last name:		
Email:		
Company:		
Address:		
City:		
Zip code:		
Country:		
Tel:		
Fax:		
Your message:		
	**All fields are required	
	Custumer signature	

Please, note that by ordering from marketpublishers.com you are agreeing to our Terms & Conditions at https://marketpublishers.com/docs/terms.html

To place an order via fax simply print this form, fill in the information below and fax the completed form to +44 20 7900 3970