

Global Yeast Glucan Market Growth 2024-2030

https://marketpublishers.com/r/G182D6268520EN.html

Date: February 2024

Pages: 138

Price: US\$ 3,660.00 (Single User License)

ID: G182D6268520EN

Abstracts

The report requires updating with new data and is sent in 48 hours after order is placed.

According to our LPI (LP Information) latest study, the global Yeast Glucan market size was valued at US\$ million in 2023. With growing demand in downstream market, the Yeast Glucan is forecast to a readjusted size of US\$ million by 2030 with a CAGR of % during review period.

The research report highlights the growth potential of the global Yeast Glucan market. Yeast Glucan are expected to show stable growth in the future market. However, product differentiation, reducing costs, and supply chain optimization remain crucial for the widespread adoption of Yeast Glucan. Market players need to invest in research and development, forge strategic partnerships, and align their offerings with evolving consumer preferences to capitalize on the immense opportunities presented by the Yeast Glucan market.

Key Features:

The report on Yeast Glucan market reflects various aspects and provide valuable insights into the industry.

Market Size and Growth: The research report provide an overview of the current size and growth of the Yeast Glucan market. It may include historical data, market segmentation by Type (e.g., ?-1,3, ?-1,6), and regional breakdowns.

Market Drivers and Challenges: The report can identify and analyse the factors driving the growth of the Yeast Glucan market, such as government regulations, environmental concerns, technological advancements, and changing consumer preferences. It can also highlight the challenges faced by the industry, including infrastructure limitations,



range anxiety, and high upfront costs.

Competitive Landscape: The research report provides analysis of the competitive landscape within the Yeast Glucan market. It includes profiles of key players, their market share, strategies, and product offerings. The report can also highlight emerging players and their potential impact on the market.

Technological Developments: The research report can delve into the latest technological developments in the Yeast Glucan industry. This include advancements in Yeast Glucan technology, Yeast Glucan new entrants, Yeast Glucan new investment, and other innovations that are shaping the future of Yeast Glucan.

Downstream Procumbent Preference: The report can shed light on customer procumbent behaviour and adoption trends in the Yeast Glucan market. It includes factors influencing customer 'purchasing decisions, preferences for Yeast Glucan product.

Government Policies and Incentives: The research report analyse the impact of government policies and incentives on the Yeast Glucan market. This may include an assessment of regulatory frameworks, subsidies, tax incentives, and other measures aimed at promoting Yeast Glucan market. The report also evaluates the effectiveness of these policies in driving market growth.

Environmental Impact and Sustainability: The research report assess the environmental impact and sustainability aspects of the Yeast Glucan market.

Market Forecasts and Future Outlook: Based on the analysis conducted, the research report provide market forecasts and outlook for the Yeast Glucan industry. This includes projections of market size, growth rates, regional trends, and predictions on technological advancements and policy developments.

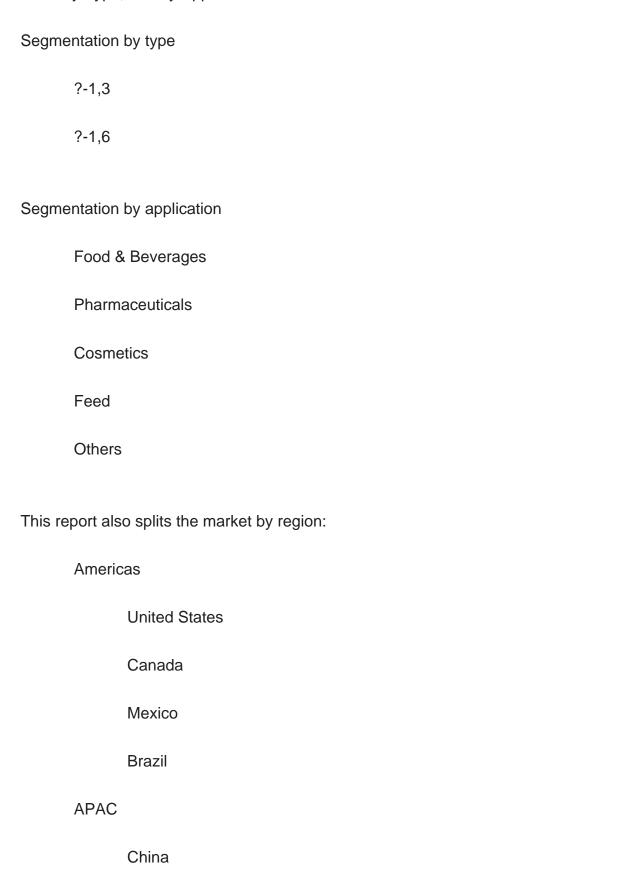
Recommendations and Opportunities: The report conclude with recommendations for industry stakeholders, policymakers, and investors. It highlights potential opportunities for market players to capitalize on emerging trends, overcome challenges, and contribute to the growth and development of the Yeast Glucan market.

Market Segmentation:

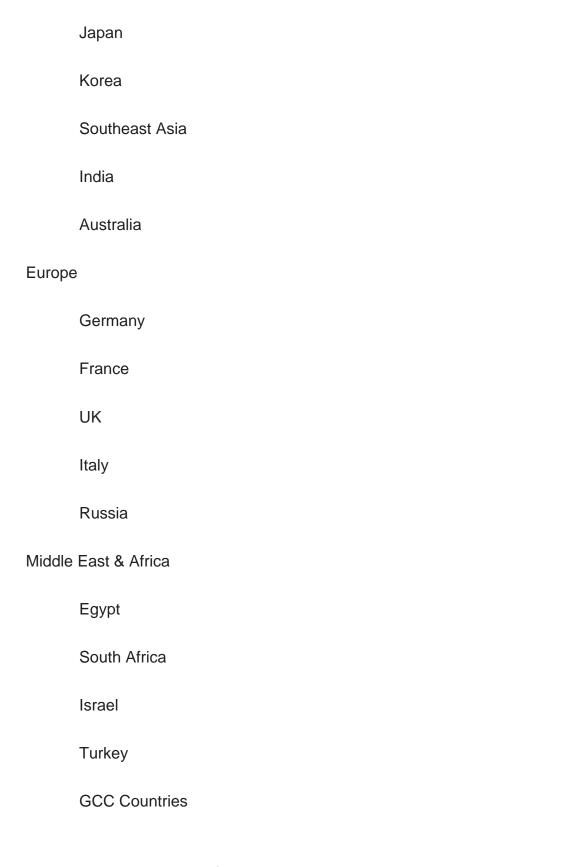
Yeast Glucan market is split by Type and by Application. For the period 2019-2030, the



growth among segments provides accurate calculations and forecasts for consumption value by Type, and by Application in terms of volume and value.

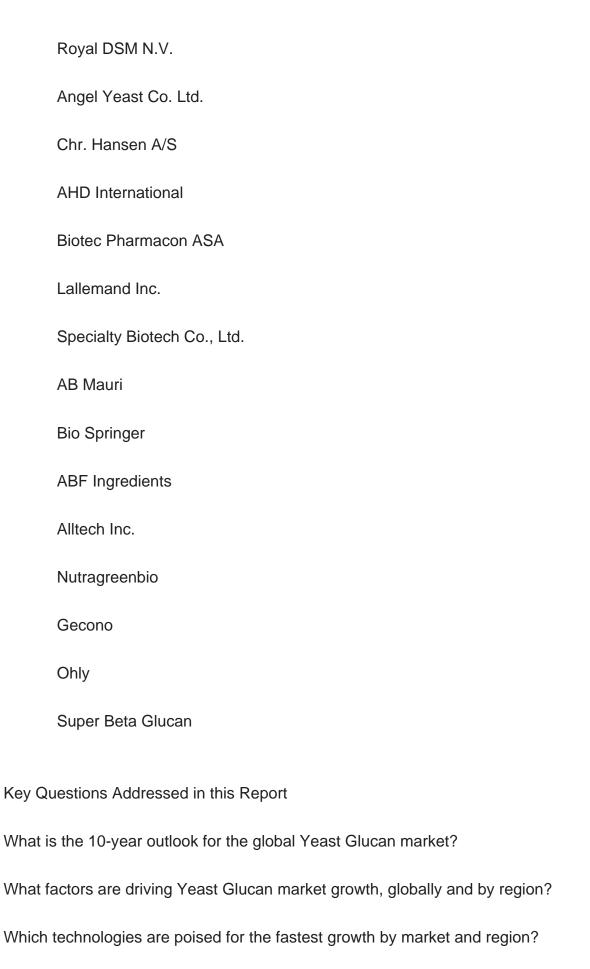






The below companies that are profiled have been selected based on inputs gathered from primary experts and analyzing the company's coverage, product portfolio, its market penetration.







How do Yeast Glucan market opportunities vary by end market size?

How does Yeast Glucan break out type, application?



Contents

1 SCOPE OF THE REPORT

- 1.1 Market Introduction
- 1.2 Years Considered
- 1.3 Research Objectives
- 1.4 Market Research Methodology
- 1.5 Research Process and Data Source
- 1.6 Economic Indicators
- 1.7 Currency Considered
- 1.8 Market Estimation Caveats

2 EXECUTIVE SUMMARY

- 2.1 World Market Overview
 - 2.1.1 Global Yeast Glucan Annual Sales 2019-2030
- 2.1.2 World Current & Future Analysis for Yeast Glucan by Geographic Region, 2019, 2023 & 2030
- 2.1.3 World Current & Future Analysis for Yeast Glucan by Country/Region, 2019, 2023 & 2030
- 2.2 Yeast Glucan Segment by Type
 - 2.2.1 ?-1,3
 - 2.2.2 ?-1,6
- 2.3 Yeast Glucan Sales by Type
 - 2.3.1 Global Yeast Glucan Sales Market Share by Type (2019-2024)
 - 2.3.2 Global Yeast Glucan Revenue and Market Share by Type (2019-2024)
 - 2.3.3 Global Yeast Glucan Sale Price by Type (2019-2024)
- 2.4 Yeast Glucan Segment by Application
 - 2.4.1 Food & Beverages
 - 2.4.2 Pharmaceuticals
 - 2.4.3 Cosmetics
 - 2.4.4 Feed
 - 2.4.5 Others
- 2.5 Yeast Glucan Sales by Application
 - 2.5.1 Global Yeast Glucan Sale Market Share by Application (2019-2024)
 - 2.5.2 Global Yeast Glucan Revenue and Market Share by Application (2019-2024)
 - 2.5.3 Global Yeast Glucan Sale Price by Application (2019-2024)



3 GLOBAL YEAST GLUCAN BY COMPANY

- 3.1 Global Yeast Glucan Breakdown Data by Company
 - 3.1.1 Global Yeast Glucan Annual Sales by Company (2019-2024)
 - 3.1.2 Global Yeast Glucan Sales Market Share by Company (2019-2024)
- 3.2 Global Yeast Glucan Annual Revenue by Company (2019-2024)
 - 3.2.1 Global Yeast Glucan Revenue by Company (2019-2024)
 - 3.2.2 Global Yeast Glucan Revenue Market Share by Company (2019-2024)
- 3.3 Global Yeast Glucan Sale Price by Company
- 3.4 Key Manufacturers Yeast Glucan Producing Area Distribution, Sales Area, Product Type
 - 3.4.1 Key Manufacturers Yeast Glucan Product Location Distribution
 - 3.4.2 Players Yeast Glucan Products Offered
- 3.5 Market Concentration Rate Analysis
 - 3.5.1 Competition Landscape Analysis
 - 3.5.2 Concentration Ratio (CR3, CR5 and CR10) & (2019-2024)
- 3.6 New Products and Potential Entrants
- 3.7 Mergers & Acquisitions, Expansion

4 WORLD HISTORIC REVIEW FOR YEAST GLUCAN BY GEOGRAPHIC REGION

- 4.1 World Historic Yeast Glucan Market Size by Geographic Region (2019-2024)
 - 4.1.1 Global Yeast Glucan Annual Sales by Geographic Region (2019-2024)
- 4.1.2 Global Yeast Glucan Annual Revenue by Geographic Region (2019-2024)
- 4.2 World Historic Yeast Glucan Market Size by Country/Region (2019-2024)
 - 4.2.1 Global Yeast Glucan Annual Sales by Country/Region (2019-2024)
 - 4.2.2 Global Yeast Glucan Annual Revenue by Country/Region (2019-2024)
- 4.3 Americas Yeast Glucan Sales Growth
- 4.4 APAC Yeast Glucan Sales Growth
- 4.5 Europe Yeast Glucan Sales Growth
- 4.6 Middle East & Africa Yeast Glucan Sales Growth

5 AMERICAS

- 5.1 Americas Yeast Glucan Sales by Country
 - 5.1.1 Americas Yeast Glucan Sales by Country (2019-2024)
 - 5.1.2 Americas Yeast Glucan Revenue by Country (2019-2024)
- 5.2 Americas Yeast Glucan Sales by Type
- 5.3 Americas Yeast Glucan Sales by Application



- 5.4 United States
- 5.5 Canada
- 5.6 Mexico
- 5.7 Brazil

6 APAC

- 6.1 APAC Yeast Glucan Sales by Region
 - 6.1.1 APAC Yeast Glucan Sales by Region (2019-2024)
 - 6.1.2 APAC Yeast Glucan Revenue by Region (2019-2024)
- 6.2 APAC Yeast Glucan Sales by Type
- 6.3 APAC Yeast Glucan Sales by Application
- 6.4 China
- 6.5 Japan
- 6.6 South Korea
- 6.7 Southeast Asia
- 6.8 India
- 6.9 Australia
- 6.10 China Taiwan

7 EUROPE

- 7.1 Europe Yeast Glucan by Country
 - 7.1.1 Europe Yeast Glucan Sales by Country (2019-2024)
 - 7.1.2 Europe Yeast Glucan Revenue by Country (2019-2024)
- 7.2 Europe Yeast Glucan Sales by Type
- 7.3 Europe Yeast Glucan Sales by Application
- 7.4 Germany
- 7.5 France
- 7.6 UK
- 7.7 Italy
- 7.8 Russia

8 MIDDLE EAST & AFRICA

- 8.1 Middle East & Africa Yeast Glucan by Country
 - 8.1.1 Middle East & Africa Yeast Glucan Sales by Country (2019-2024)
 - 8.1.2 Middle East & Africa Yeast Glucan Revenue by Country (2019-2024)
- 8.2 Middle East & Africa Yeast Glucan Sales by Type



- 8.3 Middle East & Africa Yeast Glucan Sales by Application
- 8.4 Egypt
- 8.5 South Africa
- 8.6 Israel
- 8.7 Turkey
- 8.8 GCC Countries

9 MARKET DRIVERS, CHALLENGES AND TRENDS

- 9.1 Market Drivers & Growth Opportunities
- 9.2 Market Challenges & Risks
- 9.3 Industry Trends

10 MANUFACTURING COST STRUCTURE ANALYSIS

- 10.1 Raw Material and Suppliers
- 10.2 Manufacturing Cost Structure Analysis of Yeast Glucan
- 10.3 Manufacturing Process Analysis of Yeast Glucan
- 10.4 Industry Chain Structure of Yeast Glucan

11 MARKETING, DISTRIBUTORS AND CUSTOMER

- 11.1 Sales Channel
 - 11.1.1 Direct Channels
 - 11.1.2 Indirect Channels
- 11.2 Yeast Glucan Distributors
- 11.3 Yeast Glucan Customer

12 WORLD FORECAST REVIEW FOR YEAST GLUCAN BY GEOGRAPHIC REGION

- 12.1 Global Yeast Glucan Market Size Forecast by Region
- 12.1.1 Global Yeast Glucan Forecast by Region (2025-2030)
- 12.1.2 Global Yeast Glucan Annual Revenue Forecast by Region (2025-2030)
- 12.2 Americas Forecast by Country
- 12.3 APAC Forecast by Region
- 12.4 Europe Forecast by Country
- 12.5 Middle East & Africa Forecast by Country
- 12.6 Global Yeast Glucan Forecast by Type
- 12.7 Global Yeast Glucan Forecast by Application



13 KEY PLAYERS ANALYSIS

- 13.1 Royal DSM N.V.
 - 13.1.1 Royal DSM N.V. Company Information
 - 13.1.2 Royal DSM N.V. Yeast Glucan Product Portfolios and Specifications
- 13.1.3 Royal DSM N.V. Yeast Glucan Sales, Revenue, Price and Gross Margin (2019-2024)
 - 13.1.4 Royal DSM N.V. Main Business Overview
 - 13.1.5 Royal DSM N.V. Latest Developments
- 13.2 Angel Yeast Co. Ltd.
 - 13.2.1 Angel Yeast Co. Ltd. Company Information
 - 13.2.2 Angel Yeast Co. Ltd. Yeast Glucan Product Portfolios and Specifications
- 13.2.3 Angel Yeast Co. Ltd. Yeast Glucan Sales, Revenue, Price and Gross Margin (2019-2024)
 - 13.2.4 Angel Yeast Co. Ltd. Main Business Overview
 - 13.2.5 Angel Yeast Co. Ltd. Latest Developments
- 13.3 Chr. Hansen A/S
 - 13.3.1 Chr. Hansen A/S Company Information
 - 13.3.2 Chr. Hansen A/S Yeast Glucan Product Portfolios and Specifications
- 13.3.3 Chr. Hansen A/S Yeast Glucan Sales, Revenue, Price and Gross Margin (2019-2024)
 - 13.3.4 Chr. Hansen A/S Main Business Overview
 - 13.3.5 Chr. Hansen A/S Latest Developments
- 13.4 AHD International
 - 13.4.1 AHD International Company Information
 - 13.4.2 AHD International Yeast Glucan Product Portfolios and Specifications
- 13.4.3 AHD International Yeast Glucan Sales, Revenue, Price and Gross Margin (2019-2024)
 - 13.4.4 AHD International Main Business Overview
 - 13.4.5 AHD International Latest Developments
- 13.5 Biotec Pharmacon ASA
 - 13.5.1 Biotec Pharmacon ASA Company Information
 - 13.5.2 Biotec Pharmacon ASA Yeast Glucan Product Portfolios and Specifications
- 13.5.3 Biotec Pharmacon ASA Yeast Glucan Sales, Revenue, Price and Gross Margin (2019-2024)
 - 13.5.4 Biotec Pharmacon ASA Main Business Overview
 - 13.5.5 Biotec Pharmacon ASA Latest Developments
- 13.6 Lallemand Inc.



- 13.6.1 Lallemand Inc. Company Information
- 13.6.2 Lallemand Inc. Yeast Glucan Product Portfolios and Specifications
- 13.6.3 Lallemand Inc. Yeast Glucan Sales, Revenue, Price and Gross Margin (2019-2024)
 - 13.6.4 Lallemand Inc. Main Business Overview
 - 13.6.5 Lallemand Inc. Latest Developments
- 13.7 Specialty Biotech Co., Ltd.
 - 13.7.1 Specialty Biotech Co., Ltd. Company Information
 - 13.7.2 Specialty Biotech Co., Ltd. Yeast Glucan Product Portfolios and Specifications
- 13.7.3 Specialty Biotech Co., Ltd. Yeast Glucan Sales, Revenue, Price and Gross Margin (2019-2024)
- 13.7.4 Specialty Biotech Co., Ltd. Main Business Overview
- 13.7.5 Specialty Biotech Co., Ltd. Latest Developments
- 13.8 AB Mauri
 - 13.8.1 AB Mauri Company Information
 - 13.8.2 AB Mauri Yeast Glucan Product Portfolios and Specifications
 - 13.8.3 AB Mauri Yeast Glucan Sales, Revenue, Price and Gross Margin (2019-2024)
 - 13.8.4 AB Mauri Main Business Overview
 - 13.8.5 AB Mauri Latest Developments
- 13.9 Bio Springer
 - 13.9.1 Bio Springer Company Information
 - 13.9.2 Bio Springer Yeast Glucan Product Portfolios and Specifications
- 13.9.3 Bio Springer Yeast Glucan Sales, Revenue, Price and Gross Margin (2019-2024)
 - 13.9.4 Bio Springer Main Business Overview
 - 13.9.5 Bio Springer Latest Developments
- 13.10 ABF Ingredients
 - 13.10.1 ABF Ingredients Company Information
 - 13.10.2 ABF Ingredients Yeast Glucan Product Portfolios and Specifications
- 13.10.3 ABF Ingredients Yeast Glucan Sales, Revenue, Price and Gross Margin (2019-2024)
 - 13.10.4 ABF Ingredients Main Business Overview
 - 13.10.5 ABF Ingredients Latest Developments
- 13.11 Alltech Inc.
 - 13.11.1 Alltech Inc. Company Information
 - 13.11.2 Alltech Inc. Yeast Glucan Product Portfolios and Specifications
- 13.11.3 Alltech Inc. Yeast Glucan Sales, Revenue, Price and Gross Margin (2019-2024)
- 13.11.4 Alltech Inc. Main Business Overview



- 13.11.5 Alltech Inc. Latest Developments
- 13.12 Nutragreenbio
- 13.12.1 Nutragreenbio Company Information
- 13.12.2 Nutragreenbio Yeast Glucan Product Portfolios and Specifications
- 13.12.3 Nutragreenbio Yeast Glucan Sales, Revenue, Price and Gross Margin (2019-2024)
 - 13.12.4 Nutragreenbio Main Business Overview
 - 13.12.5 Nutragreenbio Latest Developments
- 13.13 Gecono
 - 13.13.1 Gecono Company Information
 - 13.13.2 Gecono Yeast Glucan Product Portfolios and Specifications
 - 13.13.3 Gecono Yeast Glucan Sales, Revenue, Price and Gross Margin (2019-2024)
 - 13.13.4 Gecono Main Business Overview
 - 13.13.5 Gecono Latest Developments
- 13.14 Ohly
 - 13.14.1 Ohly Company Information
 - 13.14.2 Ohly Yeast Glucan Product Portfolios and Specifications
 - 13.14.3 Ohly Yeast Glucan Sales, Revenue, Price and Gross Margin (2019-2024)
 - 13.14.4 Ohly Main Business Overview
 - 13.14.5 Ohly Latest Developments
- 13.15 Super Beta Glucan
 - 13.15.1 Super Beta Glucan Company Information
 - 13.15.2 Super Beta Glucan Yeast Glucan Product Portfolios and Specifications
- 13.15.3 Super Beta Glucan Yeast Glucan Sales, Revenue, Price and Gross Margin (2019-2024)
 - 13.15.4 Super Beta Glucan Main Business Overview
 - 13.15.5 Super Beta Glucan Latest Developments

14 RESEARCH FINDINGS AND CONCLUSION



List Of Tables

LIST OF TABLES

- Table 1. Yeast Glucan Annual Sales CAGR by Geographic Region (2019, 2023 & 2030) & (\$ millions)
- Table 2. Yeast Glucan Annual Sales CAGR by Country/Region (2019, 2023 & 2030) & (\$ millions)
- Table 3. Major Players of ?-1,3
- Table 4. Major Players of ?-1,6
- Table 5. Global Yeast Glucan Sales by Type (2019-2024) & (K MT)
- Table 6. Global Yeast Glucan Sales Market Share by Type (2019-2024)
- Table 7. Global Yeast Glucan Revenue by Type (2019-2024) & (\$ million)
- Table 8. Global Yeast Glucan Revenue Market Share by Type (2019-2024)
- Table 9. Global Yeast Glucan Sale Price by Type (2019-2024) & (USD/MT)
- Table 10. Global Yeast Glucan Sales by Application (2019-2024) & (K MT)
- Table 11. Global Yeast Glucan Sales Market Share by Application (2019-2024)
- Table 12. Global Yeast Glucan Revenue by Application (2019-2024)
- Table 13. Global Yeast Glucan Revenue Market Share by Application (2019-2024)
- Table 14. Global Yeast Glucan Sale Price by Application (2019-2024) & (USD/MT)
- Table 15. Global Yeast Glucan Sales by Company (2019-2024) & (K MT)
- Table 16. Global Yeast Glucan Sales Market Share by Company (2019-2024)
- Table 17. Global Yeast Glucan Revenue by Company (2019-2024) (\$ Millions)
- Table 18. Global Yeast Glucan Revenue Market Share by Company (2019-2024)
- Table 19. Global Yeast Glucan Sale Price by Company (2019-2024) & (USD/MT)
- Table 20. Key Manufacturers Yeast Glucan Producing Area Distribution and Sales Area
- Table 21. Players Yeast Glucan Products Offered
- Table 22. Yeast Glucan Concentration Ratio (CR3, CR5 and CR10) & (2019-2024)
- Table 23. New Products and Potential Entrants
- Table 24. Mergers & Acquisitions, Expansion
- Table 25. Global Yeast Glucan Sales by Geographic Region (2019-2024) & (K MT)
- Table 26. Global Yeast Glucan Sales Market Share Geographic Region (2019-2024)
- Table 27. Global Yeast Glucan Revenue by Geographic Region (2019-2024) & (\$ millions)
- Table 28. Global Yeast Glucan Revenue Market Share by Geographic Region (2019-2024)
- Table 29. Global Yeast Glucan Sales by Country/Region (2019-2024) & (K MT)
- Table 30. Global Yeast Glucan Sales Market Share by Country/Region (2019-2024)
- Table 31. Global Yeast Glucan Revenue by Country/Region (2019-2024) & (\$ millions)



- Table 32. Global Yeast Glucan Revenue Market Share by Country/Region (2019-2024)
- Table 33. Americas Yeast Glucan Sales by Country (2019-2024) & (K MT)
- Table 34. Americas Yeast Glucan Sales Market Share by Country (2019-2024)
- Table 35. Americas Yeast Glucan Revenue by Country (2019-2024) & (\$ Millions)
- Table 36. Americas Yeast Glucan Revenue Market Share by Country (2019-2024)
- Table 37. Americas Yeast Glucan Sales by Type (2019-2024) & (K MT)
- Table 38. Americas Yeast Glucan Sales by Application (2019-2024) & (K MT)
- Table 39. APAC Yeast Glucan Sales by Region (2019-2024) & (K MT)
- Table 40. APAC Yeast Glucan Sales Market Share by Region (2019-2024)
- Table 41. APAC Yeast Glucan Revenue by Region (2019-2024) & (\$ Millions)
- Table 42. APAC Yeast Glucan Revenue Market Share by Region (2019-2024)
- Table 43. APAC Yeast Glucan Sales by Type (2019-2024) & (K MT)
- Table 44. APAC Yeast Glucan Sales by Application (2019-2024) & (K MT)
- Table 45. Europe Yeast Glucan Sales by Country (2019-2024) & (K MT)
- Table 46. Europe Yeast Glucan Sales Market Share by Country (2019-2024)
- Table 47. Europe Yeast Glucan Revenue by Country (2019-2024) & (\$ Millions)
- Table 48. Europe Yeast Glucan Revenue Market Share by Country (2019-2024)
- Table 49. Europe Yeast Glucan Sales by Type (2019-2024) & (K MT)
- Table 50. Europe Yeast Glucan Sales by Application (2019-2024) & (K MT)
- Table 51. Middle East & Africa Yeast Glucan Sales by Country (2019-2024) & (K MT)
- Table 52. Middle East & Africa Yeast Glucan Sales Market Share by Country (2019-2024)
- Table 53. Middle East & Africa Yeast Glucan Revenue by Country (2019-2024) & (\$ Millions)
- Table 54. Middle East & Africa Yeast Glucan Revenue Market Share by Country (2019-2024)
- Table 55. Middle East & Africa Yeast Glucan Sales by Type (2019-2024) & (K MT)
- Table 56. Middle East & Africa Yeast Glucan Sales by Application (2019-2024) & (K MT)
- Table 57. Key Market Drivers & Growth Opportunities of Yeast Glucan
- Table 58. Key Market Challenges & Risks of Yeast Glucan
- Table 59. Key Industry Trends of Yeast Glucan
- Table 60. Yeast Glucan Raw Material
- Table 61. Key Suppliers of Raw Materials
- Table 62. Yeast Glucan Distributors List
- Table 63. Yeast Glucan Customer List
- Table 64. Global Yeast Glucan Sales Forecast by Region (2025-2030) & (K MT)
- Table 65. Global Yeast Glucan Revenue Forecast by Region (2025-2030) & (\$ millions)
- Table 66. Americas Yeast Glucan Sales Forecast by Country (2025-2030) & (K MT)



- Table 67. Americas Yeast Glucan Revenue Forecast by Country (2025-2030) & (\$ millions)
- Table 68. APAC Yeast Glucan Sales Forecast by Region (2025-2030) & (K MT)
- Table 69. APAC Yeast Glucan Revenue Forecast by Region (2025-2030) & (\$ millions)
- Table 70. Europe Yeast Glucan Sales Forecast by Country (2025-2030) & (K MT)
- Table 71. Europe Yeast Glucan Revenue Forecast by Country (2025-2030) & (\$ millions)
- Table 72. Middle East & Africa Yeast Glucan Sales Forecast by Country (2025-2030) & (K MT)
- Table 73. Middle East & Africa Yeast Glucan Revenue Forecast by Country (2025-2030) & (\$ millions)
- Table 74. Global Yeast Glucan Sales Forecast by Type (2025-2030) & (K MT)
- Table 75. Global Yeast Glucan Revenue Forecast by Type (2025-2030) & (\$ Millions)
- Table 76. Global Yeast Glucan Sales Forecast by Application (2025-2030) & (K MT)
- Table 77. Global Yeast Glucan Revenue Forecast by Application (2025-2030) & (\$ Millions)
- Table 78. Royal DSM N.V. Basic Information, Yeast Glucan Manufacturing Base, Sales Area and Its Competitors
- Table 79. Royal DSM N.V. Yeast Glucan Product Portfolios and Specifications
- Table 80. Royal DSM N.V. Yeast Glucan Sales (K MT), Revenue (\$ Million), Price (USD/MT) and Gross Margin (2019-2024)
- Table 81. Royal DSM N.V. Main Business
- Table 82. Royal DSM N.V. Latest Developments
- Table 83. Angel Yeast Co. Ltd. Basic Information, Yeast Glucan Manufacturing Base, Sales Area and Its Competitors
- Table 84. Angel Yeast Co. Ltd. Yeast Glucan Product Portfolios and Specifications
- Table 85. Angel Yeast Co. Ltd. Yeast Glucan Sales (K MT), Revenue (\$ Million), Price (USD/MT) and Gross Margin (2019-2024)
- Table 86. Angel Yeast Co. Ltd. Main Business
- Table 87. Angel Yeast Co. Ltd. Latest Developments
- Table 88. Chr. Hansen A/S Basic Information, Yeast Glucan Manufacturing Base, Sales Area and Its Competitors
- Table 89. Chr. Hansen A/S Yeast Glucan Product Portfolios and Specifications
- Table 90. Chr. Hansen A/S Yeast Glucan Sales (K MT), Revenue (\$ Million), Price (USD/MT) and Gross Margin (2019-2024)
- Table 91. Chr. Hansen A/S Main Business
- Table 92. Chr. Hansen A/S Latest Developments
- Table 93. AHD International Basic Information, Yeast Glucan Manufacturing Base, Sales Area and Its Competitors



Table 94. AHD International Yeast Glucan Product Portfolios and Specifications

Table 95. AHD International Yeast Glucan Sales (K MT), Revenue (\$ Million), Price

(USD/MT) and Gross Margin (2019-2024)

Table 96. AHD International Main Business

Table 97. AHD International Latest Developments

Table 98. Biotec Pharmacon ASA Basic Information, Yeast Glucan Manufacturing Base,

Sales Area and Its Competitors

Table 99. Biotec Pharmacon ASA Yeast Glucan Product Portfolios and Specifications

Table 100. Biotec Pharmacon ASA Yeast Glucan Sales (K MT), Revenue (\$ Million),

Price (USD/MT) and Gross Margin (2019-2024)

Table 101. Biotec Pharmacon ASA Main Business

Table 102. Biotec Pharmacon ASA Latest Developments

Table 103. Lallemand Inc. Basic Information, Yeast Glucan Manufacturing Base, Sales Area and Its Competitors

Table 104. Lallemand Inc. Yeast Glucan Product Portfolios and Specifications

Table 105. Lallemand Inc. Yeast Glucan Sales (K MT), Revenue (\$ Million), Price

(USD/MT) and Gross Margin (2019-2024)

Table 106. Lallemand Inc. Main Business

Table 107. Lallemand Inc. Latest Developments

Table 108. Specialty Biotech Co., Ltd. Basic Information, Yeast Glucan Manufacturing

Base, Sales Area and Its Competitors

Table 109. Specialty Biotech Co., Ltd. Yeast Glucan Product Portfolios and

Specifications

Table 110. Specialty Biotech Co., Ltd. Yeast Glucan Sales (K MT), Revenue (\$ Million),

Price (USD/MT) and Gross Margin (2019-2024)

Table 111. Specialty Biotech Co., Ltd. Main Business

Table 112. Specialty Biotech Co., Ltd. Latest Developments

Table 113. AB Mauri Basic Information, Yeast Glucan Manufacturing Base, Sales Area and Its Competitors

Table 114. AB Mauri Yeast Glucan Product Portfolios and Specifications

Table 115. AB Mauri Yeast Glucan Sales (K MT), Revenue (\$ Million), Price (USD/MT)

and Gross Margin (2019-2024)

Table 116. AB Mauri Main Business

Table 117. AB Mauri Latest Developments

Table 118. Bio Springer Basic Information, Yeast Glucan Manufacturing Base, Sales

Area and Its Competitors

Table 119. Bio Springer Yeast Glucan Product Portfolios and Specifications

Table 120. Bio Springer Yeast Glucan Sales (K MT), Revenue (\$ Million), Price

(USD/MT) and Gross Margin (2019-2024)



Table 121. Bio Springer Main Business

Table 122. Bio Springer Latest Developments

Table 123. ABF Ingredients Basic Information, Yeast Glucan Manufacturing Base, Sales Area and Its Competitors

Table 124. ABF Ingredients Yeast Glucan Product Portfolios and Specifications

Table 125. ABF Ingredients Yeast Glucan Sales (K MT), Revenue (\$ Million), Price

(USD/MT) and Gross Margin (2019-2024)

Table 126. ABF Ingredients Main Business

Table 127. ABF Ingredients Latest Developments

Table 128. Alltech Inc. Basic Information, Yeast Glucan Manufacturing Base, Sales Area and Its Competitors

Table 129. Alltech Inc. Yeast Glucan Product Portfolios and Specifications

Table 130. Alltech Inc. Yeast Glucan Sales (K MT), Revenue (\$ Million), Price

(USD/MT) and Gross Margin (2019-2024)

Table 131. Alltech Inc. Main Business

Table 132. Alltech Inc. Latest Developments

Table 133. Nutragreenbio Basic Information, Yeast Glucan Manufacturing Base, Sales Area and Its Competitors

Table 134. Nutragreenbio Yeast Glucan Product Portfolios and Specifications

Table 135. Nutragreenbio Yeast Glucan Sales (K MT), Revenue (\$ Million), Price

(USD/MT) and Gross Margin (2019-2024)

Table 136. Nutragreenbio Main Business

Table 137. Nutragreenbio Latest Developments

Table 138. Gecono Basic Information, Yeast Glucan Manufacturing Base, Sales Area and Its Competitors

Table 139. Gecono Yeast Glucan Product Portfolios and Specifications

Table 140. Gecono Yeast Glucan Sales (K MT), Revenue (\$ Million), Price (USD/MT) and Gross Margin (2019-2024)

Table 141. Gecono Main Business

Table 142. Gecono Latest Developments

Table 143. Ohly Basic Information, Yeast Glucan Manufacturing Base, Sales Area and Its Competitors

Table 144. Ohly Yeast Glucan Product Portfolios and Specifications

Table 145. Ohly Yeast Glucan Sales (K MT), Revenue (\$ Million), Price (USD/MT) and Gross Margin (2019-2024)

Table 146. Ohly Main Business

Table 147. Ohly Latest Developments

Table 148. Super Beta Glucan Basic Information, Yeast Glucan Manufacturing Base,

Sales Area and Its Competitors



Table 149. Super Beta Glucan Yeast Glucan Product Portfolios and Specifications

Table 150. Super Beta Glucan Yeast Glucan Sales (K MT), Revenue (\$ Million), Price

(USD/MT) and Gross Margin (2019-2024)

Table 151. Super Beta Glucan Main Business

Table 152. Super Beta Glucan Latest Developments



List Of Figures

LIST OF FIGURES

- Figure 1. Picture of Yeast Glucan
- Figure 2. Yeast Glucan Report Years Considered
- Figure 3. Research Objectives
- Figure 4. Research Methodology
- Figure 5. Research Process and Data Source
- Figure 6. Global Yeast Glucan Sales Growth Rate 2019-2030 (K MT)
- Figure 7. Global Yeast Glucan Revenue Growth Rate 2019-2030 (\$ Millions)
- Figure 8. Yeast Glucan Sales by Region (2019, 2023 & 2030) & (\$ Millions)
- Figure 9. Product Picture of ?-1,3
- Figure 10. Product Picture of ?-1,6
- Figure 11. Global Yeast Glucan Sales Market Share by Type in 2023
- Figure 12. Global Yeast Glucan Revenue Market Share by Type (2019-2024)
- Figure 13. Yeast Glucan Consumed in Food & Beverages
- Figure 14. Global Yeast Glucan Market: Food & Beverages (2019-2024) & (K MT)
- Figure 15. Yeast Glucan Consumed in Pharmaceuticals
- Figure 16. Global Yeast Glucan Market: Pharmaceuticals (2019-2024) & (K MT)
- Figure 17. Yeast Glucan Consumed in Cosmetics
- Figure 18. Global Yeast Glucan Market: Cosmetics (2019-2024) & (K MT)
- Figure 19. Yeast Glucan Consumed in Feed
- Figure 20. Global Yeast Glucan Market: Feed (2019-2024) & (K MT)
- Figure 21. Yeast Glucan Consumed in Others
- Figure 22. Global Yeast Glucan Market: Others (2019-2024) & (K MT)
- Figure 23. Global Yeast Glucan Sales Market Share by Application (2023)
- Figure 24. Global Yeast Glucan Revenue Market Share by Application in 2023
- Figure 25. Yeast Glucan Sales Market by Company in 2023 (K MT)
- Figure 26. Global Yeast Glucan Sales Market Share by Company in 2023
- Figure 27. Yeast Glucan Revenue Market by Company in 2023 (\$ Million)
- Figure 28. Global Yeast Glucan Revenue Market Share by Company in 2023
- Figure 29. Global Yeast Glucan Sales Market Share by Geographic Region (2019-2024)
- Figure 30. Global Yeast Glucan Revenue Market Share by Geographic Region in 2023
- Figure 31. Americas Yeast Glucan Sales 2019-2024 (K MT)
- Figure 32. Americas Yeast Glucan Revenue 2019-2024 (\$ Millions)
- Figure 33. APAC Yeast Glucan Sales 2019-2024 (K MT)
- Figure 34. APAC Yeast Glucan Revenue 2019-2024 (\$ Millions)
- Figure 35. Europe Yeast Glucan Sales 2019-2024 (K MT)



- Figure 36. Europe Yeast Glucan Revenue 2019-2024 (\$ Millions)
- Figure 37. Middle East & Africa Yeast Glucan Sales 2019-2024 (K MT)
- Figure 38. Middle East & Africa Yeast Glucan Revenue 2019-2024 (\$ Millions)
- Figure 39. Americas Yeast Glucan Sales Market Share by Country in 2023
- Figure 40. Americas Yeast Glucan Revenue Market Share by Country in 2023
- Figure 41. Americas Yeast Glucan Sales Market Share by Type (2019-2024)
- Figure 42. Americas Yeast Glucan Sales Market Share by Application (2019-2024)
- Figure 43. United States Yeast Glucan Revenue Growth 2019-2024 (\$ Millions)
- Figure 44. Canada Yeast Glucan Revenue Growth 2019-2024 (\$ Millions)
- Figure 45. Mexico Yeast Glucan Revenue Growth 2019-2024 (\$ Millions)
- Figure 46. Brazil Yeast Glucan Revenue Growth 2019-2024 (\$ Millions)
- Figure 47. APAC Yeast Glucan Sales Market Share by Region in 2023
- Figure 48. APAC Yeast Glucan Revenue Market Share by Regions in 2023
- Figure 49. APAC Yeast Glucan Sales Market Share by Type (2019-2024)
- Figure 50. APAC Yeast Glucan Sales Market Share by Application (2019-2024)
- Figure 51. China Yeast Glucan Revenue Growth 2019-2024 (\$ Millions)
- Figure 52. Japan Yeast Glucan Revenue Growth 2019-2024 (\$ Millions)
- Figure 53. South Korea Yeast Glucan Revenue Growth 2019-2024 (\$ Millions)
- Figure 54. Southeast Asia Yeast Glucan Revenue Growth 2019-2024 (\$ Millions)
- Figure 55. India Yeast Glucan Revenue Growth 2019-2024 (\$ Millions)
- Figure 56. Australia Yeast Glucan Revenue Growth 2019-2024 (\$ Millions)
- Figure 57. China Taiwan Yeast Glucan Revenue Growth 2019-2024 (\$ Millions)
- Figure 58. Europe Yeast Glucan Sales Market Share by Country in 2023
- Figure 59. Europe Yeast Glucan Revenue Market Share by Country in 2023
- Figure 60. Europe Yeast Glucan Sales Market Share by Type (2019-2024)
- Figure 61. Europe Yeast Glucan Sales Market Share by Application (2019-2024)
- Figure 62. Germany Yeast Glucan Revenue Growth 2019-2024 (\$ Millions)
- Figure 63. France Yeast Glucan Revenue Growth 2019-2024 (\$ Millions)
- Figure 64. UK Yeast Glucan Revenue Growth 2019-2024 (\$ Millions)
- Figure 65. Italy Yeast Glucan Revenue Growth 2019-2024 (\$ Millions)
- Figure 66. Russia Yeast Glucan Revenue Growth 2019-2024 (\$ Millions)
- Figure 67. Middle East & Africa Yeast Glucan Sales Market Share by Country in 2023
- Figure 68. Middle East & Africa Yeast Glucan Revenue Market Share by Country in 2023
- Figure 69. Middle East & Africa Yeast Glucan Sales Market Share by Type (2019-2024)
- Figure 70. Middle East & Africa Yeast Glucan Sales Market Share by Application (2019-2024)
- Figure 71. Egypt Yeast Glucan Revenue Growth 2019-2024 (\$ Millions)
- Figure 72. South Africa Yeast Glucan Revenue Growth 2019-2024 (\$ Millions)



- Figure 73. Israel Yeast Glucan Revenue Growth 2019-2024 (\$ Millions)
- Figure 74. Turkey Yeast Glucan Revenue Growth 2019-2024 (\$ Millions)
- Figure 75. GCC Country Yeast Glucan Revenue Growth 2019-2024 (\$ Millions)
- Figure 76. Manufacturing Cost Structure Analysis of Yeast Glucan in 2023
- Figure 77. Manufacturing Process Analysis of Yeast Glucan
- Figure 78. Industry Chain Structure of Yeast Glucan
- Figure 79. Channels of Distribution
- Figure 80. Global Yeast Glucan Sales Market Forecast by Region (2025-2030)
- Figure 81. Global Yeast Glucan Revenue Market Share Forecast by Region (2025-2030)
- Figure 82. Global Yeast Glucan Sales Market Share Forecast by Type (2025-2030)
- Figure 83. Global Yeast Glucan Revenue Market Share Forecast by Type (2025-2030)
- Figure 84. Global Yeast Glucan Sales Market Share Forecast by Application (2025-2030)
- Figure 85. Global Yeast Glucan Revenue Market Share Forecast by Application (2025-2030)



I would like to order

Product name: Global Yeast Glucan Market Growth 2024-2030

Product link: https://marketpublishers.com/r/G182D6268520EN.html

Price: US\$ 3,660.00 (Single User License / Electronic Delivery)

If you want to order Corporate License or Hard Copy, please, contact our Customer

Service:

info@marketpublishers.com

Payment

First name:

To pay by Credit Card (Visa, MasterCard, American Express, PayPal), please, click button on product page https://marketpublishers.com/r/G182D6268520EN.html

To pay by Wire Transfer, please, fill in your contact details in the form below:

Last name:	
Email:	
Company:	
Address:	
City:	
Zip code:	
Country:	
Tel:	
Fax:	
Your message:	
	**All fields are required
	Custumer signature
	Odotamor dignaturo

Please, note that by ordering from marketpublishers.com you are agreeing to our Terms & Conditions at https://marketpublishers.com/docs/terms.html

To place an order via fax simply print this form, fill in the information below and fax the completed form to +44 20 7900 3970