

Global Yankauer Suction Catheter Market Growth 2023-2029

https://marketpublishers.com/r/G01A2548C860EN.html

Date: August 2023

Pages: 107

Price: US\$ 3,660.00 (Single User License)

ID: G01A2548C860EN

Abstracts

The report requires updating with new data and is sent in 48 hours after order is placed.

According to our (LP Info Research) latest study, the global Yankauer Suction Catheter market size was valued at US\$ million in 2022. With growing demand in downstream market and recovery from influence of COVID-19 and the Russia-Ukraine War, the Yankauer Suction Catheter is forecast to a readjusted size of US\$ million by 2029 with a CAGR of % during review period.

The research report highlights the growth potential of the global Yankauer Suction Catheter market. With recovery from influence of COVID-19 and the Russia-Ukraine War, Yankauer Suction Catheter are expected to show stable growth in the future market. However, product differentiation, reducing costs, and supply chain optimization remain crucial for the widespread adoption of Yankauer Suction Catheter. Market players need to invest in research and development, forge strategic partnerships, and align their offerings with evolving consumer preferences to capitalize on the immense opportunities presented by the Yankauer Suction Catheter market.

Key Features:

The report on Yankauer Suction Catheter market reflects various aspects and provide valuable insights into the industry.

Market Size and Growth: The research report provide an overview of the current size and growth of the Yankauer Suction Catheter market. It may include historical data, market segmentation by Type (e.g., Latex, Latex Free), and regional breakdowns.



Market Drivers and Challenges: The report can identify and analyse the factors driving the growth of the Yankauer Suction Catheter market, such as government regulations, environmental concerns, technological advancements, and changing consumer preferences. It can also highlight the challenges faced by the industry, including infrastructure limitations, range anxiety, and high upfront costs.

Competitive Landscape: The research report provides analysis of the competitive landscape within the Yankauer Suction Catheter market. It includes profiles of key players, their market share, strategies, and product offerings. The report can also highlight emerging players and their potential impact on the market.

Technological Developments: The research report can delve into the latest technological developments in the Yankauer Suction Catheter industry. This include advancements in Yankauer Suction Catheter technology, Yankauer Suction Catheter new entrants, Yankauer Suction Catheter new investment, and other innovations that are shaping the future of Yankauer Suction Catheter.

Downstream Procumbent Preference: The report can shed light on customer procumbent behaviour and adoption trends in the Yankauer Suction Catheter market. It includes factors influencing customer 'purchasing decisions, preferences for Yankauer Suction Catheter product.

Government Policies and Incentives: The research report analyse the impact of government policies and incentives on the Yankauer Suction Catheter market. This may include an assessment of regulatory frameworks, subsidies, tax incentives, and other measures aimed at promoting Yankauer Suction Catheter market. The report also evaluates the effectiveness of these policies in driving market growth.

Environmental Impact and Sustainability: The research report assess the environmental impact and sustainability aspects of the Yankauer Suction Catheter market.

Market Forecasts and Future Outlook: Based on the analysis conducted, the research report provide market forecasts and outlook for the Yankauer Suction Catheter industry. This includes projections of market size, growth rates, regional trends, and predictions on technological advancements and policy developments.

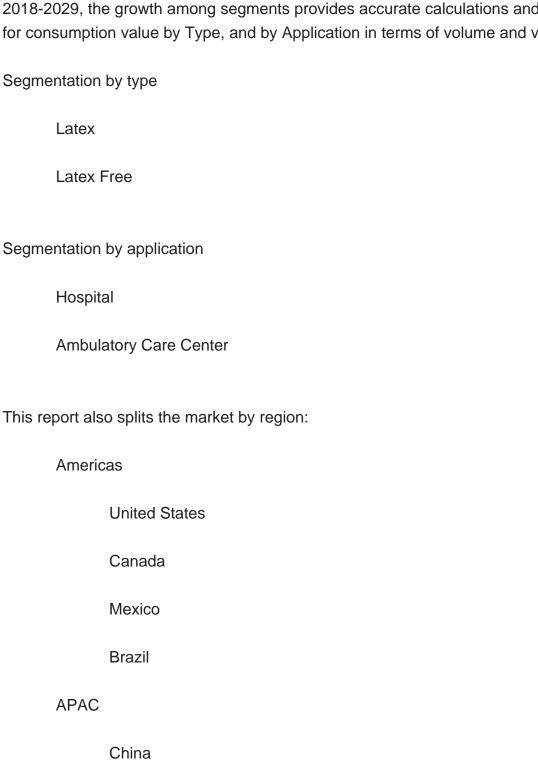
Recommendations and Opportunities: The report conclude with recommendations for industry stakeholders, policymakers, and investors. It highlights potential opportunities for market players to capitalize on emerging trends, overcome challenges, and



contribute to the growth and development of the Yankauer Suction Catheter market.

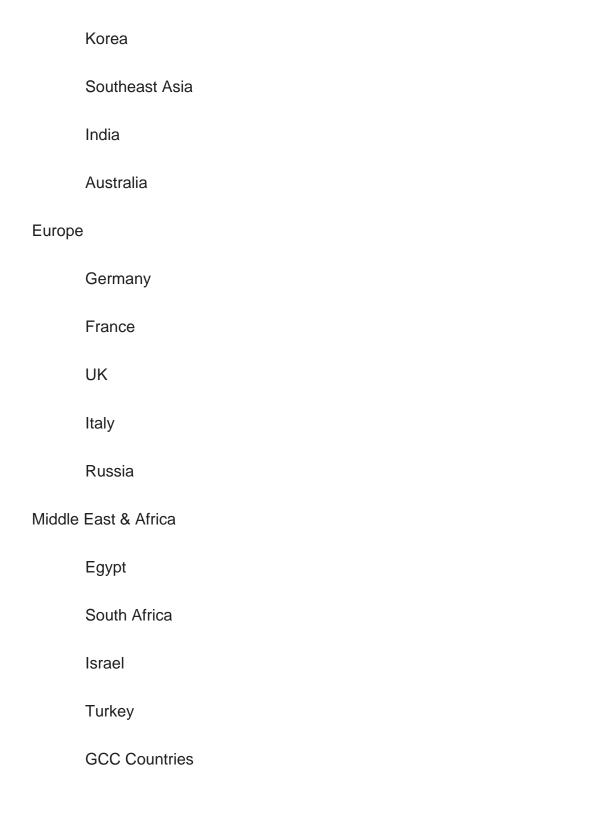
Market Segmentation:

Yankauer Suction Catheter market is split by Type and by Application. For the period 2018-2029, the growth among segments provides accurate calculations and forecasts for consumption value by Type, and by Application in terms of volume and value.



Japan

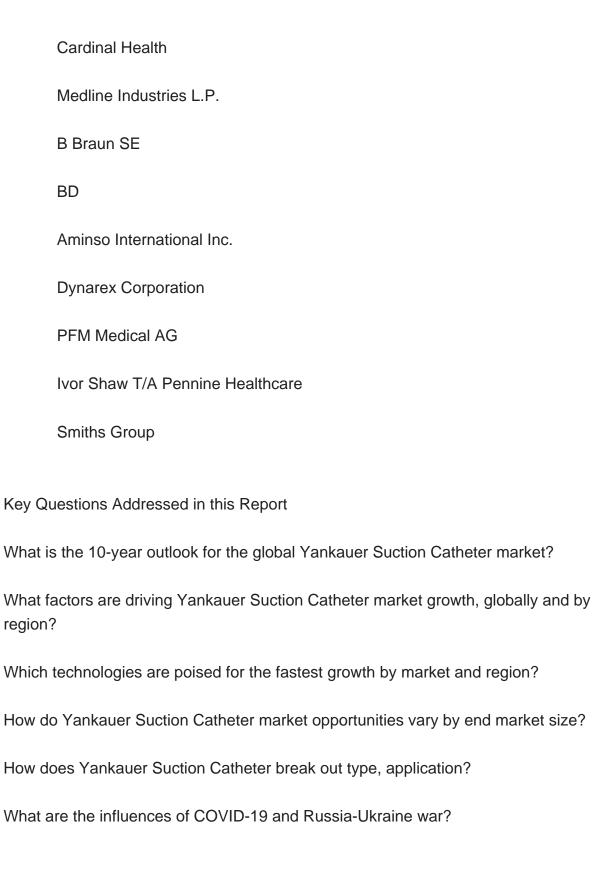




The below companies that are profiled have been selected based on inputs gathered from primary experts and analyzing the company's coverage, product portfolio, its market penetration.

Vitality Medical







Contents

1 SCOPE OF THE REPORT

- 1.1 Market Introduction
- 1.2 Years Considered
- 1.3 Research Objectives
- 1.4 Market Research Methodology
- 1.5 Research Process and Data Source
- 1.6 Economic Indicators
- 1.7 Currency Considered
- 1.8 Market Estimation Caveats

2 EXECUTIVE SUMMARY

- 2.1 World Market Overview
 - 2.1.1 Global Yankauer Suction Catheter Annual Sales 2018-2029
- 2.1.2 World Current & Future Analysis for Yankauer Suction Catheter by Geographic Region, 2018, 2022 & 2029
- 2.1.3 World Current & Future Analysis for Yankauer Suction Catheter by Country/Region, 2018, 2022 & 2029
- 2.2 Yankauer Suction Catheter Segment by Type
 - 2.2.1 Latex
 - 2.2.2 Latex Free
- 2.3 Yankauer Suction Catheter Sales by Type
 - 2.3.1 Global Yankauer Suction Catheter Sales Market Share by Type (2018-2023)
- 2.3.2 Global Yankauer Suction Catheter Revenue and Market Share by Type (2018-2023)
- 2.3.3 Global Yankauer Suction Catheter Sale Price by Type (2018-2023)
- 2.4 Yankauer Suction Catheter Segment by Application
 - 2.4.1 Hospital
 - 2.4.2 Ambulatory Care Center
- 2.5 Yankauer Suction Catheter Sales by Application
- 2.5.1 Global Yankauer Suction Catheter Sale Market Share by Application (2018-2023)
- 2.5.2 Global Yankauer Suction Catheter Revenue and Market Share by Application (2018-2023)
- 2.5.3 Global Yankauer Suction Catheter Sale Price by Application (2018-2023)



3 GLOBAL YANKAUER SUCTION CATHETER BY COMPANY

- 3.1 Global Yankauer Suction Catheter Breakdown Data by Company
 - 3.1.1 Global Yankauer Suction Catheter Annual Sales by Company (2018-2023)
 - 3.1.2 Global Yankauer Suction Catheter Sales Market Share by Company (2018-2023)
- 3.2 Global Yankauer Suction Catheter Annual Revenue by Company (2018-2023)
 - 3.2.1 Global Yankauer Suction Catheter Revenue by Company (2018-2023)
- 3.2.2 Global Yankauer Suction Catheter Revenue Market Share by Company (2018-2023)
- 3.3 Global Yankauer Suction Catheter Sale Price by Company
- 3.4 Key Manufacturers Yankauer Suction Catheter Producing Area Distribution, Sales Area, Product Type
 - 3.4.1 Key Manufacturers Yankauer Suction Catheter Product Location Distribution
 - 3.4.2 Players Yankauer Suction Catheter Products Offered
- 3.5 Market Concentration Rate Analysis
 - 3.5.1 Competition Landscape Analysis
 - 3.5.2 Concentration Ratio (CR3, CR5 and CR10) & (2018-2023)
- 3.6 New Products and Potential Entrants
- 3.7 Mergers & Acquisitions, Expansion

4 WORLD HISTORIC REVIEW FOR YANKAUER SUCTION CATHETER BY GEOGRAPHIC REGION

- 4.1 World Historic Yankauer Suction Catheter Market Size by Geographic Region (2018-2023)
- 4.1.1 Global Yankauer Suction Catheter Annual Sales by Geographic Region (2018-2023)
- 4.1.2 Global Yankauer Suction Catheter Annual Revenue by Geographic Region (2018-2023)
- 4.2 World Historic Yankauer Suction Catheter Market Size by Country/Region (2018-2023)
 - 4.2.1 Global Yankauer Suction Catheter Annual Sales by Country/Region (2018-2023)
- 4.2.2 Global Yankauer Suction Catheter Annual Revenue by Country/Region (2018-2023)
- 4.3 Americas Yankauer Suction Catheter Sales Growth
- 4.4 APAC Yankauer Suction Catheter Sales Growth
- 4.5 Europe Yankauer Suction Catheter Sales Growth
- 4.6 Middle East & Africa Yankauer Suction Catheter Sales Growth



5 AMERICAS

- 5.1 Americas Yankauer Suction Catheter Sales by Country
 - 5.1.1 Americas Yankauer Suction Catheter Sales by Country (2018-2023)
 - 5.1.2 Americas Yankauer Suction Catheter Revenue by Country (2018-2023)
- 5.2 Americas Yankauer Suction Catheter Sales by Type
- 5.3 Americas Yankauer Suction Catheter Sales by Application
- 5.4 United States
- 5.5 Canada
- 5.6 Mexico
- 5.7 Brazil

6 APAC

- 6.1 APAC Yankauer Suction Catheter Sales by Region
 - 6.1.1 APAC Yankauer Suction Catheter Sales by Region (2018-2023)
 - 6.1.2 APAC Yankauer Suction Catheter Revenue by Region (2018-2023)
- 6.2 APAC Yankauer Suction Catheter Sales by Type
- 6.3 APAC Yankauer Suction Catheter Sales by Application
- 6.4 China
- 6.5 Japan
- 6.6 South Korea
- 6.7 Southeast Asia
- 6.8 India
- 6.9 Australia
- 6.10 China Taiwan

7 EUROPE

- 7.1 Europe Yankauer Suction Catheter by Country
 - 7.1.1 Europe Yankauer Suction Catheter Sales by Country (2018-2023)
 - 7.1.2 Europe Yankauer Suction Catheter Revenue by Country (2018-2023)
- 7.2 Europe Yankauer Suction Catheter Sales by Type
- 7.3 Europe Yankauer Suction Catheter Sales by Application
- 7.4 Germany
- 7.5 France
- 7.6 UK
- 7.7 Italy
- 7.8 Russia



8 MIDDLE EAST & AFRICA

- 8.1 Middle East & Africa Yankauer Suction Catheter by Country
 - 8.1.1 Middle East & Africa Yankauer Suction Catheter Sales by Country (2018-2023)
- 8.1.2 Middle East & Africa Yankauer Suction Catheter Revenue by Country (2018-2023)
- 8.2 Middle East & Africa Yankauer Suction Catheter Sales by Type
- 8.3 Middle East & Africa Yankauer Suction Catheter Sales by Application
- 8.4 Egypt
- 8.5 South Africa
- 8.6 Israel
- 8.7 Turkey
- 8.8 GCC Countries

9 MARKET DRIVERS, CHALLENGES AND TRENDS

- 9.1 Market Drivers & Growth Opportunities
- 9.2 Market Challenges & Risks
- 9.3 Industry Trends

10 MANUFACTURING COST STRUCTURE ANALYSIS

- 10.1 Raw Material and Suppliers
- 10.2 Manufacturing Cost Structure Analysis of Yankauer Suction Catheter
- 10.3 Manufacturing Process Analysis of Yankauer Suction Catheter
- 10.4 Industry Chain Structure of Yankauer Suction Catheter

11 MARKETING, DISTRIBUTORS AND CUSTOMER

- 11.1 Sales Channel
 - 11.1.1 Direct Channels
 - 11.1.2 Indirect Channels
- 11.2 Yankauer Suction Catheter Distributors
- 11.3 Yankauer Suction Catheter Customer

12 WORLD FORECAST REVIEW FOR YANKAUER SUCTION CATHETER BY GEOGRAPHIC REGION



- 12.1 Global Yankauer Suction Catheter Market Size Forecast by Region
 - 12.1.1 Global Yankauer Suction Catheter Forecast by Region (2024-2029)
- 12.1.2 Global Yankauer Suction Catheter Annual Revenue Forecast by Region (2024-2029)
- 12.2 Americas Forecast by Country
- 12.3 APAC Forecast by Region
- 12.4 Europe Forecast by Country
- 12.5 Middle East & Africa Forecast by Country
- 12.6 Global Yankauer Suction Catheter Forecast by Type
- 12.7 Global Yankauer Suction Catheter Forecast by Application

13 KEY PLAYERS ANALYSIS

- 13.1 Vitality Medical
 - 13.1.1 Vitality Medical Company Information
- 13.1.2 Vitality Medical Yankauer Suction Catheter Product Portfolios and Specifications
- 13.1.3 Vitality Medical Yankauer Suction Catheter Sales, Revenue, Price and Gross Margin (2018-2023)
 - 13.1.4 Vitality Medical Main Business Overview
 - 13.1.5 Vitality Medical Latest Developments
- 13.2 Cardinal Health
 - 13.2.1 Cardinal Health Company Information
- 13.2.2 Cardinal Health Yankauer Suction Catheter Product Portfolios and Specifications
- 13.2.3 Cardinal Health Yankauer Suction Catheter Sales, Revenue, Price and Gross Margin (2018-2023)
 - 13.2.4 Cardinal Health Main Business Overview
 - 13.2.5 Cardinal Health Latest Developments
- 13.3 Medline Industries L.P.
 - 13.3.1 Medline Industries L.P. Company Information
- 13.3.2 Medline Industries L.P. Yankauer Suction Catheter Product Portfolios and Specifications
- 13.3.3 Medline Industries L.P. Yankauer Suction Catheter Sales, Revenue, Price and Gross Margin (2018-2023)
 - 13.3.4 Medline Industries L.P. Main Business Overview
 - 13.3.5 Medline Industries L.P. Latest Developments
- 13.4 B Braun SE
- 13.4.1 B Braun SE Company Information



- 13.4.2 B Braun SE Yankauer Suction Catheter Product Portfolios and Specifications
- 13.4.3 B Braun SE Yankauer Suction Catheter Sales, Revenue, Price and Gross Margin (2018-2023)
 - 13.4.4 B Braun SE Main Business Overview
 - 13.4.5 B Braun SE Latest Developments
- 13.5 BD
 - 13.5.1 BD Company Information
 - 13.5.2 BD Yankauer Suction Catheter Product Portfolios and Specifications
- 13.5.3 BD Yankauer Suction Catheter Sales, Revenue, Price and Gross Margin (2018-2023)
 - 13.5.4 BD Main Business Overview
 - 13.5.5 BD Latest Developments
- 13.6 Aminso International Inc.
 - 13.6.1 Aminso International Inc. Company Information
- 13.6.2 Aminso International Inc. Yankauer Suction Catheter Product Portfolios and Specifications
- 13.6.3 Aminso International Inc. Yankauer Suction Catheter Sales, Revenue, Price and Gross Margin (2018-2023)
 - 13.6.4 Aminso International Inc. Main Business Overview
 - 13.6.5 Aminso International Inc. Latest Developments
- 13.7 Dynarex Corporation
- 13.7.1 Dynarex Corporation Company Information
- 13.7.2 Dynarex Corporation Yankauer Suction Catheter Product Portfolios and Specifications
- 13.7.3 Dynarex Corporation Yankauer Suction Catheter Sales, Revenue, Price and Gross Margin (2018-2023)
 - 13.7.4 Dynarex Corporation Main Business Overview
 - 13.7.5 Dynarex Corporation Latest Developments
- 13.8 PFM Medical AG
- 13.8.1 PFM Medical AG Company Information
- 13.8.2 PFM Medical AG Yankauer Suction Catheter Product Portfolios and Specifications
- 13.8.3 PFM Medical AG Yankauer Suction Catheter Sales, Revenue, Price and Gross Margin (2018-2023)
 - 13.8.4 PFM Medical AG Main Business Overview
 - 13.8.5 PFM Medical AG Latest Developments
- 13.9 Ivor Shaw T/A Pennine Healthcare
 - 13.9.1 Ivor Shaw T/A Pennine Healthcare Company Information
 - 13.9.2 Ivor Shaw T/A Pennine Healthcare Yankauer Suction Catheter Product



Portfolios and Specifications

- 13.9.3 Ivor Shaw T/A Pennine Healthcare Yankauer Suction Catheter Sales, Revenue, Price and Gross Margin (2018-2023)
 - 13.9.4 Ivor Shaw T/A Pennine Healthcare Main Business Overview
 - 13.9.5 Ivor Shaw T/A Pennine Healthcare Latest Developments
- 13.10 Smiths Group
 - 13.10.1 Smiths Group Company Information
- 13.10.2 Smiths Group Yankauer Suction Catheter Product Portfolios and Specifications
- 13.10.3 Smiths Group Yankauer Suction Catheter Sales, Revenue, Price and Gross Margin (2018-2023)
 - 13.10.4 Smiths Group Main Business Overview
 - 13.10.5 Smiths Group Latest Developments

14 RESEARCH FINDINGS AND CONCLUSION



List Of Tables

LIST OF TABLES

- Table 1. Yankauer Suction Catheter Annual Sales CAGR by Geographic Region (2018, 2022 & 2029) & (\$ millions)
- Table 2. Yankauer Suction Catheter Annual Sales CAGR by Country/Region (2018, 2022 & 2029) & (\$ millions)
- Table 3. Major Players of Latex
- Table 4. Major Players of Latex Free
- Table 5. Global Yankauer Suction Catheter Sales by Type (2018-2023) & (K Units)
- Table 6. Global Yankauer Suction Catheter Sales Market Share by Type (2018-2023)
- Table 7. Global Yankauer Suction Catheter Revenue by Type (2018-2023) & (\$ million)
- Table 8. Global Yankauer Suction Catheter Revenue Market Share by Type (2018-2023)
- Table 9. Global Yankauer Suction Catheter Sale Price by Type (2018-2023) & (US\$/Unit)
- Table 10. Global Yankauer Suction Catheter Sales by Application (2018-2023) & (K Units)
- Table 11. Global Yankauer Suction Catheter Sales Market Share by Application (2018-2023)
- Table 12. Global Yankauer Suction Catheter Revenue by Application (2018-2023)
- Table 13. Global Yankauer Suction Catheter Revenue Market Share by Application (2018-2023)
- Table 14. Global Yankauer Suction Catheter Sale Price by Application (2018-2023) & (US\$/Unit)
- Table 15. Global Yankauer Suction Catheter Sales by Company (2018-2023) & (K Units)
- Table 16. Global Yankauer Suction Catheter Sales Market Share by Company (2018-2023)
- Table 17. Global Yankauer Suction Catheter Revenue by Company (2018-2023) (\$ Millions)
- Table 18. Global Yankauer Suction Catheter Revenue Market Share by Company (2018-2023)
- Table 19. Global Yankauer Suction Catheter Sale Price by Company (2018-2023) & (US\$/Unit)
- Table 20. Key Manufacturers Yankauer Suction Catheter Producing Area Distribution and Sales Area
- Table 21. Players Yankauer Suction Catheter Products Offered



- Table 22. Yankauer Suction Catheter Concentration Ratio (CR3, CR5 and CR10) & (2018-2023)
- Table 23. New Products and Potential Entrants
- Table 24. Mergers & Acquisitions, Expansion
- Table 25. Global Yankauer Suction Catheter Sales by Geographic Region (2018-2023) & (K Units)
- Table 26. Global Yankauer Suction Catheter Sales Market Share Geographic Region (2018-2023)
- Table 27. Global Yankauer Suction Catheter Revenue by Geographic Region (2018-2023) & (\$ millions)
- Table 28. Global Yankauer Suction Catheter Revenue Market Share by Geographic Region (2018-2023)
- Table 29. Global Yankauer Suction Catheter Sales by Country/Region (2018-2023) & (K Units)
- Table 30. Global Yankauer Suction Catheter Sales Market Share by Country/Region (2018-2023)
- Table 31. Global Yankauer Suction Catheter Revenue by Country/Region (2018-2023) & (\$ millions)
- Table 32. Global Yankauer Suction Catheter Revenue Market Share by Country/Region (2018-2023)
- Table 33. Americas Yankauer Suction Catheter Sales by Country (2018-2023) & (K Units)
- Table 34. Americas Yankauer Suction Catheter Sales Market Share by Country (2018-2023)
- Table 35. Americas Yankauer Suction Catheter Revenue by Country (2018-2023) & (\$ Millions)
- Table 36. Americas Yankauer Suction Catheter Revenue Market Share by Country (2018-2023)
- Table 37. Americas Yankauer Suction Catheter Sales by Type (2018-2023) & (K Units)
- Table 38. Americas Yankauer Suction Catheter Sales by Application (2018-2023) & (K Units)
- Table 39. APAC Yankauer Suction Catheter Sales by Region (2018-2023) & (K Units)
- Table 40. APAC Yankauer Suction Catheter Sales Market Share by Region (2018-2023)
- Table 41. APAC Yankauer Suction Catheter Revenue by Region (2018-2023) & (\$ Millions)
- Table 42. APAC Yankauer Suction Catheter Revenue Market Share by Region (2018-2023)
- Table 43. APAC Yankauer Suction Catheter Sales by Type (2018-2023) & (K Units)



- Table 44. APAC Yankauer Suction Catheter Sales by Application (2018-2023) & (K Units)
- Table 45. Europe Yankauer Suction Catheter Sales by Country (2018-2023) & (K Units)
- Table 46. Europe Yankauer Suction Catheter Sales Market Share by Country (2018-2023)
- Table 47. Europe Yankauer Suction Catheter Revenue by Country (2018-2023) & (\$ Millions)
- Table 48. Europe Yankauer Suction Catheter Revenue Market Share by Country (2018-2023)
- Table 49. Europe Yankauer Suction Catheter Sales by Type (2018-2023) & (K Units)
- Table 50. Europe Yankauer Suction Catheter Sales by Application (2018-2023) & (K Units)
- Table 51. Middle East & Africa Yankauer Suction Catheter Sales by Country (2018-2023) & (K Units)
- Table 52. Middle East & Africa Yankauer Suction Catheter Sales Market Share by Country (2018-2023)
- Table 53. Middle East & Africa Yankauer Suction Catheter Revenue by Country (2018-2023) & (\$ Millions)
- Table 54. Middle East & Africa Yankauer Suction Catheter Revenue Market Share by Country (2018-2023)
- Table 55. Middle East & Africa Yankauer Suction Catheter Sales by Type (2018-2023) & (K Units)
- Table 56. Middle East & Africa Yankauer Suction Catheter Sales by Application (2018-2023) & (K Units)
- Table 57. Key Market Drivers & Growth Opportunities of Yankauer Suction Catheter
- Table 58. Key Market Challenges & Risks of Yankauer Suction Catheter
- Table 59. Key Industry Trends of Yankauer Suction Catheter
- Table 60. Yankauer Suction Catheter Raw Material
- Table 61. Key Suppliers of Raw Materials
- Table 62. Yankauer Suction Catheter Distributors List
- Table 63. Yankauer Suction Catheter Customer List
- Table 64. Global Yankauer Suction Catheter Sales Forecast by Region (2024-2029) & (K Units)
- Table 65. Global Yankauer Suction Catheter Revenue Forecast by Region (2024-2029) & (\$ millions)
- Table 66. Americas Yankauer Suction Catheter Sales Forecast by Country (2024-2029) & (K Units)
- Table 67. Americas Yankauer Suction Catheter Revenue Forecast by Country (2024-2029) & (\$ millions)



Table 68. APAC Yankauer Suction Catheter Sales Forecast by Region (2024-2029) & (K Units)

Table 69. APAC Yankauer Suction Catheter Revenue Forecast by Region (2024-2029) & (\$ millions)

Table 70. Europe Yankauer Suction Catheter Sales Forecast by Country (2024-2029) & (K Units)

Table 71. Europe Yankauer Suction Catheter Revenue Forecast by Country (2024-2029) & (\$ millions)

Table 72. Middle East & Africa Yankauer Suction Catheter Sales Forecast by Country (2024-2029) & (K Units)

Table 73. Middle East & Africa Yankauer Suction Catheter Revenue Forecast by Country (2024-2029) & (\$ millions)

Table 74. Global Yankauer Suction Catheter Sales Forecast by Type (2024-2029) & (K Units)

Table 75. Global Yankauer Suction Catheter Revenue Forecast by Type (2024-2029) & (\$ Millions)

Table 76. Global Yankauer Suction Catheter Sales Forecast by Application (2024-2029) & (K Units)

Table 77. Global Yankauer Suction Catheter Revenue Forecast by Application (2024-2029) & (\$ Millions)

Table 78. Vitality Medical Basic Information, Yankauer Suction Catheter Manufacturing Base, Sales Area and Its Competitors

Table 79. Vitality Medical Yankauer Suction Catheter Product Portfolios and Specifications

Table 80. Vitality Medical Yankauer Suction Catheter Sales (K Units), Revenue (\$ Million), Price (US\$/Unit) and Gross Margin (2018-2023)

Table 81. Vitality Medical Main Business

Table 82. Vitality Medical Latest Developments

Table 83. Cardinal Health Basic Information, Yankauer Suction Catheter Manufacturing Base, Sales Area and Its Competitors

Table 84. Cardinal Health Yankauer Suction Catheter Product Portfolios and Specifications

Table 85. Cardinal Health Yankauer Suction Catheter Sales (K Units), Revenue (\$ Million), Price (US\$/Unit) and Gross Margin (2018-2023)

Table 86. Cardinal Health Main Business

Table 87. Cardinal Health Latest Developments

Table 88. Medline Industries L.P. Basic Information, Yankauer Suction Catheter Manufacturing Base, Sales Area and Its Competitors

Table 89. Medline Industries L.P. Yankauer Suction Catheter Product Portfolios and



Specifications

Table 90. Medline Industries L.P. Yankauer Suction Catheter Sales (K Units), Revenue (\$ Million), Price (US\$/Unit) and Gross Margin (2018-2023)

Table 91. Medline Industries L.P. Main Business

Table 92. Medline Industries L.P. Latest Developments

Table 93. B Braun SE Basic Information, Yankauer Suction Catheter Manufacturing

Base, Sales Area and Its Competitors

Table 94. B Braun SE Yankauer Suction Catheter Product Portfolios and Specifications

Table 95. B Braun SE Yankauer Suction Catheter Sales (K Units), Revenue (\$ Million),

Price (US\$/Unit) and Gross Margin (2018-2023)

Table 96. B Braun SE Main Business

Table 97. B Braun SE Latest Developments

Table 98. BD Basic Information, Yankauer Suction Catheter Manufacturing Base, Sales Area and Its Competitors

Table 99. BD Yankauer Suction Catheter Product Portfolios and Specifications

Table 100. BD Yankauer Suction Catheter Sales (K Units), Revenue (\$ Million), Price (US\$/Unit) and Gross Margin (2018-2023)

Table 101. BD Main Business

Table 102. BD Latest Developments

Table 103. Aminso International Inc. Basic Information, Yankauer Suction Catheter Manufacturing Base, Sales Area and Its Competitors

Table 104. Aminso International Inc. Yankauer Suction Catheter Product Portfolios and Specifications

Table 105. Aminso International Inc. Yankauer Suction Catheter Sales (K Units),

Revenue (\$ Million), Price (US\$/Unit) and Gross Margin (2018-2023)

Table 106. Aminso International Inc. Main Business

Table 107. Aminso International Inc. Latest Developments

Table 108. Dynarex Corporation Basic Information, Yankauer Suction Catheter

Manufacturing Base, Sales Area and Its Competitors

Table 109. Dynarex Corporation Yankauer Suction Catheter Product Portfolios and Specifications

Table 110. Dynarex Corporation Yankauer Suction Catheter Sales (K Units), Revenue (\$ Million), Price (US\$/Unit) and Gross Margin (2018-2023)

Table 111. Dynarex Corporation Main Business

Table 112. Dynarex Corporation Latest Developments

Table 113. PFM Medical AG Basic Information, Yankauer Suction Catheter

Manufacturing Base, Sales Area and Its Competitors

Table 114. PFM Medical AG Yankauer Suction Catheter Product Portfolios and Specifications



Table 115. PFM Medical AG Yankauer Suction Catheter Sales (K Units), Revenue (\$ Million), Price (US\$/Unit) and Gross Margin (2018-2023)

Table 116. PFM Medical AG Main Business

Table 117. PFM Medical AG Latest Developments

Table 118. Ivor Shaw T/A Pennine Healthcare Basic Information, Yankauer Suction

Catheter Manufacturing Base, Sales Area and Its Competitors

Table 119. Ivor Shaw T/A Pennine Healthcare Yankauer Suction Catheter Product Portfolios and Specifications

Table 120. Ivor Shaw T/A Pennine Healthcare Yankauer Suction Catheter Sales (K

Units), Revenue (\$ Million), Price (US\$/Unit) and Gross Margin (2018-2023)

Table 121. Ivor Shaw T/A Pennine Healthcare Main Business

Table 122. Ivor Shaw T/A Pennine Healthcare Latest Developments

Table 123. Smiths Group Basic Information, Yankauer Suction Catheter Manufacturing

Base, Sales Area and Its Competitors

Table 124. Smiths Group Yankauer Suction Catheter Product Portfolios and Specifications

Table 125. Smiths Group Yankauer Suction Catheter Sales (K Units), Revenue (\$ Million), Price (US\$/Unit) and Gross Margin (2018-2023)

Table 126. Smiths Group Main Business

Table 127. Smiths Group Latest Developments



List Of Figures

LIST OF FIGURES

- Figure 1. Picture of Yankauer Suction Catheter
- Figure 2. Yankauer Suction Catheter Report Years Considered
- Figure 3. Research Objectives
- Figure 4. Research Methodology
- Figure 5. Research Process and Data Source
- Figure 6. Global Yankauer Suction Catheter Sales Growth Rate 2018-2029 (K Units)
- Figure 7. Global Yankauer Suction Catheter Revenue Growth Rate 2018-2029 (\$
- Millions)
- Figure 8. Yankauer Suction Catheter Sales by Region (2018, 2022 & 2029) & (\$ Millions)
- Figure 9. Product Picture of Latex
- Figure 10. Product Picture of Latex Free
- Figure 11. Global Yankauer Suction Catheter Sales Market Share by Type in 2022
- Figure 12. Global Yankauer Suction Catheter Revenue Market Share by Type (2018-2023)
- Figure 13. Yankauer Suction Catheter Consumed in Hospital
- Figure 14. Global Yankauer Suction Catheter Market: Hospital (2018-2023) & (K Units)
- Figure 15. Yankauer Suction Catheter Consumed in Ambulatory Care Center
- Figure 16. Global Yankauer Suction Catheter Market: Ambulatory Care Center (2018-2023) & (K Units)
- Figure 17. Global Yankauer Suction Catheter Sales Market Share by Application (2022)
- Figure 18. Global Yankauer Suction Catheter Revenue Market Share by Application in 2022
- Figure 19. Yankauer Suction Catheter Sales Market by Company in 2022 (K Units)
- Figure 20. Global Yankauer Suction Catheter Sales Market Share by Company in 2022
- Figure 21. Yankauer Suction Catheter Revenue Market by Company in 2022 (\$ Million)
- Figure 22. Global Yankauer Suction Catheter Revenue Market Share by Company in 2022
- Figure 23. Global Yankauer Suction Catheter Sales Market Share by Geographic Region (2018-2023)
- Figure 24. Global Yankauer Suction Catheter Revenue Market Share by Geographic Region in 2022
- Figure 25. Americas Yankauer Suction Catheter Sales 2018-2023 (K Units)
- Figure 26. Americas Yankauer Suction Catheter Revenue 2018-2023 (\$ Millions)
- Figure 27. APAC Yankauer Suction Catheter Sales 2018-2023 (K Units)



- Figure 28. APAC Yankauer Suction Catheter Revenue 2018-2023 (\$ Millions)
- Figure 29. Europe Yankauer Suction Catheter Sales 2018-2023 (K Units)
- Figure 30. Europe Yankauer Suction Catheter Revenue 2018-2023 (\$ Millions)
- Figure 31. Middle East & Africa Yankauer Suction Catheter Sales 2018-2023 (K Units)
- Figure 32. Middle East & Africa Yankauer Suction Catheter Revenue 2018-2023 (\$ Millions)
- Figure 33. Americas Yankauer Suction Catheter Sales Market Share by Country in 2022
- Figure 34. Americas Yankauer Suction Catheter Revenue Market Share by Country in 2022
- Figure 35. Americas Yankauer Suction Catheter Sales Market Share by Type (2018-2023)
- Figure 36. Americas Yankauer Suction Catheter Sales Market Share by Application (2018-2023)
- Figure 37. United States Yankauer Suction Catheter Revenue Growth 2018-2023 (\$ Millions)
- Figure 38. Canada Yankauer Suction Catheter Revenue Growth 2018-2023 (\$ Millions)
- Figure 39. Mexico Yankauer Suction Catheter Revenue Growth 2018-2023 (\$ Millions)
- Figure 40. Brazil Yankauer Suction Catheter Revenue Growth 2018-2023 (\$ Millions)
- Figure 41. APAC Yankauer Suction Catheter Sales Market Share by Region in 2022
- Figure 42. APAC Yankauer Suction Catheter Revenue Market Share by Regions in 2022
- Figure 43. APAC Yankauer Suction Catheter Sales Market Share by Type (2018-2023)
- Figure 44. APAC Yankauer Suction Catheter Sales Market Share by Application (2018-2023)
- Figure 45. China Yankauer Suction Catheter Revenue Growth 2018-2023 (\$ Millions)
- Figure 46. Japan Yankauer Suction Catheter Revenue Growth 2018-2023 (\$ Millions)
- Figure 47. South Korea Yankauer Suction Catheter Revenue Growth 2018-2023 (\$ Millions)
- Figure 48. Southeast Asia Yankauer Suction Catheter Revenue Growth 2018-2023 (\$ Millions)
- Figure 49. India Yankauer Suction Catheter Revenue Growth 2018-2023 (\$ Millions)
- Figure 50. Australia Yankauer Suction Catheter Revenue Growth 2018-2023 (\$ Millions)
- Figure 51. China Taiwan Yankauer Suction Catheter Revenue Growth 2018-2023 (\$ Millions)
- Figure 52. Europe Yankauer Suction Catheter Sales Market Share by Country in 2022
- Figure 53. Europe Yankauer Suction Catheter Revenue Market Share by Country in 2022
- Figure 54. Europe Yankauer Suction Catheter Sales Market Share by Type (2018-2023)
- Figure 55. Europe Yankauer Suction Catheter Sales Market Share by Application



(2018-2023)

Figure 56. Germany Yankauer Suction Catheter Revenue Growth 2018-2023 (\$ Millions)

Figure 57. France Yankauer Suction Catheter Revenue Growth 2018-2023 (\$ Millions)

Figure 58. UK Yankauer Suction Catheter Revenue Growth 2018-2023 (\$ Millions)

Figure 59. Italy Yankauer Suction Catheter Revenue Growth 2018-2023 (\$ Millions)

Figure 60. Russia Yankauer Suction Catheter Revenue Growth 2018-2023 (\$ Millions)

Figure 61. Middle East & Africa Yankauer Suction Catheter Sales Market Share by Country in 2022

Figure 62. Middle East & Africa Yankauer Suction Catheter Revenue Market Share by Country in 2022

Figure 63. Middle East & Africa Yankauer Suction Catheter Sales Market Share by Type (2018-2023)

Figure 64. Middle East & Africa Yankauer Suction Catheter Sales Market Share by Application (2018-2023)

Figure 65. Egypt Yankauer Suction Catheter Revenue Growth 2018-2023 (\$ Millions)

Figure 66. South Africa Yankauer Suction Catheter Revenue Growth 2018-2023 (\$ Millions)

Figure 67. Israel Yankauer Suction Catheter Revenue Growth 2018-2023 (\$ Millions)

Figure 68. Turkey Yankauer Suction Catheter Revenue Growth 2018-2023 (\$ Millions)

Figure 69. GCC Country Yankauer Suction Catheter Revenue Growth 2018-2023 (\$ Millions)

Figure 70. Manufacturing Cost Structure Analysis of Yankauer Suction Catheter in 2022

Figure 71. Manufacturing Process Analysis of Yankauer Suction Catheter

Figure 72. Industry Chain Structure of Yankauer Suction Catheter

Figure 73. Channels of Distribution

Figure 74. Global Yankauer Suction Catheter Sales Market Forecast by Region (2024-2029)

Figure 75. Global Yankauer Suction Catheter Revenue Market Share Forecast by Region (2024-2029)

Figure 76. Global Yankauer Suction Catheter Sales Market Share Forecast by Type (2024-2029)

Figure 77. Global Yankauer Suction Catheter Revenue Market Share Forecast by Type (2024-2029)

Figure 78. Global Yankauer Suction Catheter Sales Market Share Forecast by Application (2024-2029)

Figure 79. Global Yankauer Suction Catheter Revenue Market Share Forecast by Application (2024-2029)



I would like to order

Product name: Global Yankauer Suction Catheter Market Growth 2023-2029

Product link: https://marketpublishers.com/r/G01A2548C860EN.html

Price: US\$ 3,660.00 (Single User License / Electronic Delivery)

If you want to order Corporate License or Hard Copy, please, contact our Customer

Service:

info@marketpublishers.com

Payment

To pay by Credit Card (Visa, MasterCard, American Express, PayPal), please, click button on product page https://marketpublishers.com/r/G01A2548C860EN.html

To pay by Wire Transfer, please, fill in your contact details in the form below:

First name:		
Last name:		
Email:		
Company:		
Address:		
City:		
Zip code:		
Country:		
Tel:		
Fax:		
Your message:		
	**All fields are required	
	Custumer signature	

Please, note that by ordering from marketpublishers.com you are agreeing to our Terms & Conditions at https://marketpublishers.com/docs/terms.html

To place an order via fax simply print this form, fill in the information below and fax the completed form to +44 20 7900 3970