

Global Yachts Charter Market Growth (Status and Outlook) 2022-2028

https://marketpublishers.com/r/G4E3E243E14AEN.html

Date: January 2022

Pages: 102

Price: US\$ 3,660.00 (Single User License)

ID: G4E3E243E14AEN

Abstracts

The report requires updating with new data and is sent in 48 hours after order is placed.

As the global economy mends, the 2021 growth of Yachts Charter will have significant change from previous year. According to our (LP Information) latest study, the global Yachts Charter market size is USD million in 2022 from USD 4287.4 million in 2021, with a change of % between 2021 and 2022. The global Yachts Charter market size will reach USD 5731.7 million in 2028, growing at a CAGR of 4.2% over the analysis period.

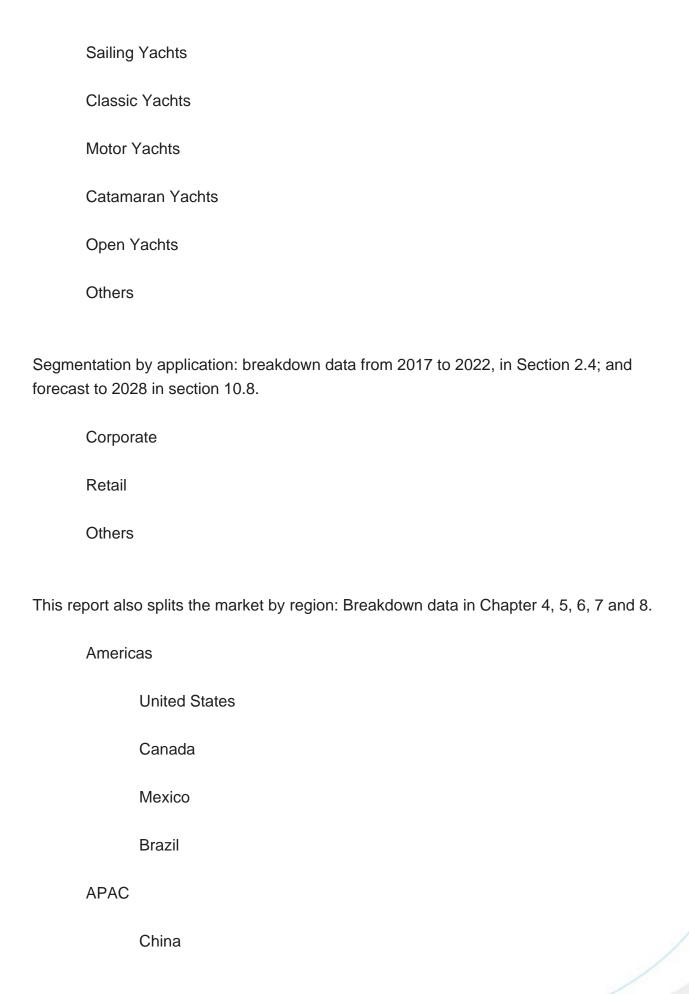
The United States Yachts Charter market is expected at value of US\$ million in 2021 and grow at approximately % CAGR during review period. China constitutes a % market for the global Yachts Charter market, reaching US\$ million by the year 2028. As for the Europe Yachts Charter landscape, Germany is projected to reach US\$ million by 2028 trailing a CAGR of % over the forecast period. In APAC, the growth rates of other notable markets (Japan and South Korea) are projected to be at % and % respectively for the next 5-year period.

Global main Yachts Charter players cover Yachtico Inc., Zizooboats GmbH, Boat International Media Ltd., and Charterworld Ltd., etc. In terms of revenue, the global largest two companies occupy a share nearly % in 2021.

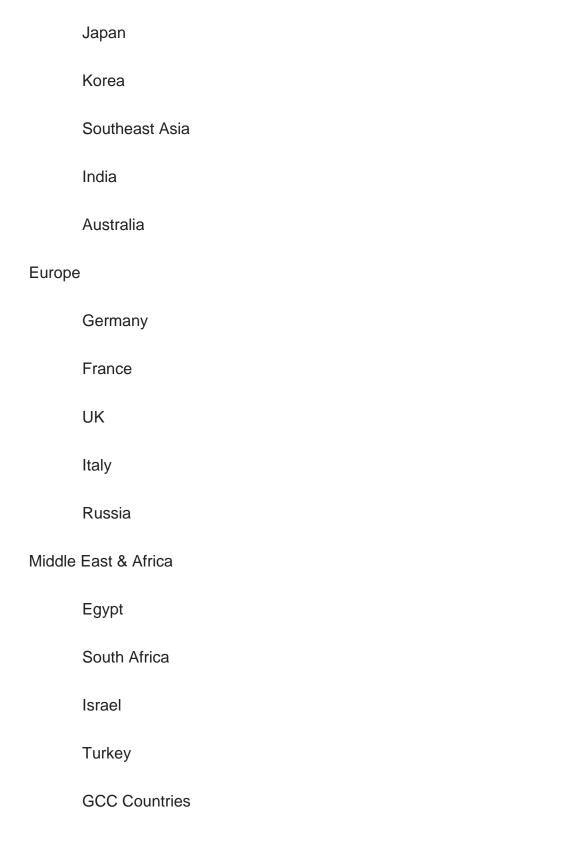
This report presents a comprehensive overview, market shares, and growth opportunities of Yachts Charter market by product type, application, key players and key regions and countries.

Segmentation by type: breakdown data from 2017 to 2022 in Section 2.3; and forecast to 2028 in section 10.7.










The report also presents the market competition landscape and a corresponding detailed analysis of the major players in the market. The key players covered in this report: Breakdown data in in Chapter 3.







Contents

1 SCOPE OF THE REPORT

- 1.1 Market Introduction
- 1.2 Years Considered
- 1.3 Research Objectives
- 1.4 Market Research Methodology
- 1.5 Research Process and Data Source
- 1.6 Economic Indicators
- 1.7 Currency Considered

2 EXECUTIVE SUMMARY

- 2.1 World Market Overview
 - 2.1.1 Global Yachts Charter Market Size 2017-2028
 - 2.1.2 Yachts Charter Market Size CAGR by Region 2017 VS 2022 VS 2028
- 2.2 Yachts Charter Segment by Type
 - 2.2.1 Sailing Yachts
 - 2.2.2 Classic Yachts
 - 2.2.3 Motor Yachts
 - 2.2.4 Catamaran Yachts
 - 2.2.5 Open Yachts
 - 2.2.6 Others
- 2.3 Yachts Charter Market Size by Type
 - 2.3.1 Yachts Charter Market Size CAGR by Type (2017 VS 2022 VS 2028)
 - 2.3.2 Global Yachts Charter Market Size Market Share by Type (2017-2022)
- 2.4 Yachts Charter Segment by Application
 - 2.4.1 Corporate
 - 2.4.2 Retail
 - 2.4.3 Others
- 2.5 Yachts Charter Market Size by Application
 - 2.5.1 Yachts Charter Market Size CAGR by Application (2017 VS 2022 VS 2028)
 - 2.5.2 Global Yachts Charter Market Size Market Share by Application (2017-2022)

3 YACHTS CHARTER MARKET SIZE BY PLAYER

- 3.1 Yachts Charter Market Size Market Share by Players
 - 3.1.1 Global Yachts Charter Revenue by Players (2020-2022)



- 3.1.2 Global Yachts Charter Revenue Market Share by Players (2020-2022)
- 3.2 Global Yachts Charter Key Players Head office and Products Offered
- 3.3 Market Concentration Rate Analysis
 - 3.3.1 Competition Landscape Analysis
 - 3.3.2 Concentration Ratio (CR3, CR5 and CR10) & (2020-2022)
- 3.4 New Products and Potential Entrants
- 3.5 Mergers & Acquisitions, Expansion

4 YACHTS CHARTER BY REGIONS

- 4.1 Yachts Charter Market Size by Regions (2017-2022)
- 4.2 Americas Yachts Charter Market Size Growth (2017-2022)
- 4.3 APAC Yachts Charter Market Size Growth (2017-2022)
- 4.4 Europe Yachts Charter Market Size Growth (2017-2022)
- 4.5 Middle East & Africa Yachts Charter Market Size Growth (2017-2022)

5 AMERICAS

- 5.1 Americas Yachts Charter Market Size by Country (2017-2022)
- 5.2 Americas Yachts Charter Market Size by Type (2017-2022)
- 5.3 Americas Yachts Charter Market Size by Application (2017-2022)
- 5.4 United States
- 5.5 Canada
- 5.6 Mexico
- 5.7 Brazil

6 APAC

- 6.1 APAC Yachts Charter Market Size by Region (2017-2022)
- 6.2 APAC Yachts Charter Market Size by Type (2017-2022)
- 6.3 APAC Yachts Charter Market Size by Application (2017-2022)
- 6.4 China
- 6.5 Japan
- 6.6 Korea
- 6.7 Southeast Asia
- 6.8 India
- 6.9 Australia

7 EUROPE



- 7.1 Europe Yachts Charter by Country (2017-2022)
- 7.2 Europe Yachts Charter Market Size by Type (2017-2022)
- 7.3 Europe Yachts Charter Market Size by Application (2017-2022)
- 7.4 Germany
- 7.5 France
- 7.6 UK
- 7.7 Italy
- 7.8 Russia

8 MIDDLE EAST & AFRICA

- 8.1 Middle East & Africa Yachts Charter by Region (2017-2022)
- 8.2 Middle East & Africa Yachts Charter Market Size by Type (2017-2022)
- 8.3 Middle East & Africa Yachts Charter Market Size by Application (2017-2022)
- 8.4 Egypt
- 8.5 South Africa
- 8.6 Israel
- 8.7 Turkey
- 8.8 GCC Countries

9 MARKET DRIVERS, CHALLENGES AND TRENDS

- 9.1 Market Drivers & Growth Opportunities
- 9.2 Market Challenges & Risks
- 9.3 Industry Trends

10 GLOBAL YACHTS CHARTER MARKET FORECAST

- 10.1 Global Yachts Charter Forecast by Regions (2023-2028)
 - 10.1.1 Global Yachts Charter Forecast by Regions (2023-2028)
 - 10.1.2 Americas Yachts Charter Forecast
 - 10.1.3 APAC Yachts Charter Forecast
 - 10.1.4 Europe Yachts Charter Forecast
 - 10.1.5 Middle East & Africa Yachts Charter Forecast
- 10.2 Americas Yachts Charter Forecast by Country (2023-2028)
 - 10.2.1 United States Yachts Charter Market Forecast
- 10.2.2 Canada Yachts Charter Market Forecast
- 10.2.3 Mexico Yachts Charter Market Forecast



- 10.2.4 Brazil Yachts Charter Market Forecast
- 10.3 APAC Yachts Charter Forecast by Region (2023-2028)
- 10.3.1 China Yachts Charter Market Forecast
- 10.3.2 Japan Yachts Charter Market Forecast
- 10.3.3 Korea Yachts Charter Market Forecast
- 10.3.4 Southeast Asia Yachts Charter Market Forecast
- 10.3.5 India Yachts Charter Market Forecast
- 10.3.6 Australia Yachts Charter Market Forecast
- 10.4 Europe Yachts Charter Forecast by Country (2023-2028)
 - 10.4.1 Germany Yachts Charter Market Forecast
 - 10.4.2 France Yachts Charter Market Forecast
 - 10.4.3 UK Yachts Charter Market Forecast
- 10.4.4 Italy Yachts Charter Market Forecast
- 10.4.5 Russia Yachts Charter Market Forecast
- 10.5 Middle East & Africa Yachts Charter Forecast by Region (2023-2028)
 - 10.5.1 Egypt Yachts Charter Market Forecast
 - 10.5.2 South Africa Yachts Charter Market Forecast
 - 10.5.3 Israel Yachts Charter Market Forecast
 - 10.5.4 Turkey Yachts Charter Market Forecast
 - 10.5.5 GCC Countries Yachts Charter Market Forecast
- 10.6 Global Yachts Charter Forecast by Type (2023-2028)
- 10.7 Global Yachts Charter Forecast by Application (2023-2028)

11 KEY PLAYERS ANALYSIS

- 11.1 Yachtico Inc.
 - 11.1.1 Yachtico Inc. Company Information
 - 11.1.2 Yachtico Inc. Yachts Charter Product Offered
- 11.1.3 Yachtico Inc. Yachts Charter Revenue, Gross Margin and Market Share (2020-2022)
 - 11.1.4 Yachtico Inc. Main Business Overview
 - 11.1.5 Yachtico Inc. Latest Developments
- 11.2 Zizooboats GmbH
 - 11.2.1 Zizooboats GmbH Company Information
 - 11.2.2 Zizooboats GmbH Yachts Charter Product Offered
- 11.2.3 Zizooboats GmbH Yachts Charter Revenue, Gross Margin and Market Share (2020-2022)
 - 11.2.4 Zizooboats GmbH Main Business Overview
 - 11.2.5 Zizooboats GmbH Latest Developments



- 11.3 Boat International Media Ltd.
 - 11.3.1 Boat International Media Ltd. Company Information
 - 11.3.2 Boat International Media Ltd. Yachts Charter Product Offered
- 11.3.3 Boat International Media Ltd. Yachts Charter Revenue, Gross Margin and Market Share (2020-2022)
 - 11.3.4 Boat International Media Ltd. Main Business Overview
 - 11.3.5 Boat International Media Ltd. Latest Developments
- 11.4 Charterworld Ltd.
 - 11.4.1 Charterworld Ltd. Company Information
 - 11.4.2 Charterworld Ltd. Yachts Charter Product Offered
- 11.4.3 Charterworld Ltd. Yachts Charter Revenue, Gross Margin and Market Share (2020-2022)
 - 11.4.4 Charterworld Ltd. Main Business Overview
 - 11.4.5 Charterworld Ltd. Latest Developments
- 11.5 Burgess
 - 11.5.1 Burgess Company Information
 - 11.5.2 Burgess Yachts Charter Product Offered
- 11.5.3 Burgess Yachts Charter Revenue, Gross Margin and Market Share (2020-2022)
 - 11.5.4 Burgess Main Business Overview
 - 11.5.5 Burgess Latest Developments
- 11.6 Incrediblue Ltd.
 - 11.6.1 Incrediblue Ltd. Company Information
 - 11.6.2 Incrediblue Ltd. Yachts Charter Product Offered
- 11.6.3 Incrediblue Ltd. Yachts Charter Revenue, Gross Margin and Market Share (2020-2022)
 - 11.6.4 Incrediblue Ltd. Main Business Overview
 - 11.6.5 Incrediblue Ltd. Latest Developments
- 11.7 Boatbound Inc.
 - 11.7.1 Boatbound Inc. Company Information
 - 11.7.2 Boatbound Inc. Yachts Charter Product Offered
- 11.7.3 Boatbound Inc. Yachts Charter Revenue, Gross Margin and Market Share (2020-2022)
 - 11.7.4 Boatbound Inc. Main Business Overview
 - 11.7.5 Boatbound Inc. Latest Developments
- 11.8 Martello Yachting and Company
 - 11.8.1 Martello Yachting and Company Company Information
 - 11.8.2 Martello Yachting and Company Yachts Charter Product Offered
- 11.8.3 Martello Yachting and Company Yachts Charter Revenue, Gross Margin and



Market Share (2020-2022)

- 11.8.4 Martello Yachting and Company Main Business Overview
- 11.8.5 Martello Yachting and Company Latest Developments
- 11.9 Northrop & Johnson
 - 11.9.1 Northrop & Johnson Company Information
 - 11.9.2 Northrop & Johnson Yachts Charter Product Offered
- 11.9.3 Northrop & Johnson Yachts Charter Revenue, Gross Margin and Market Share (2020-2022)
 - 11.9.4 Northrop & Johnson Main Business Overview
 - 11.9.5 Northrop & Johnson Latest Developments
- 11.10 Fairline Yacht
 - 11.10.1 Fairline Yacht Company Information
 - 11.10.2 Fairline Yacht Yachts Charter Product Offered
- 11.10.3 Fairline Yacht Yachts Charter Revenue, Gross Margin and Market Share (2020-2022)
 - 11.10.4 Fairline Yacht Main Business Overview
 - 11.10.5 Fairline Yacht Latest Developments
- 11.11 Super Yacht Logistics, LLC
 - 11.11.1 Super Yacht Logistics, LLC Company Information
 - 11.11.2 Super Yacht Logistics, LLC Yachts Charter Product Offered
- 11.11.3 Super Yacht Logistics, LLC Yachts Charter Revenue, Gross Margin and Market Share (2020-2022)
 - 11.11.4 Super Yacht Logistics, LLC Main Business Overview
 - 11.11.5 Super Yacht Logistics, LLC Latest Developments
- 11.12 Fraser Yachts
 - 11.12.1 Fraser Yachts Company Information
 - 11.12.2 Fraser Yachts Yachts Charter Product Offered
- 11.12.3 Fraser Yachts Yachts Charter Revenue, Gross Margin and Market Share (2020-2022)
 - 11.12.4 Fraser Yachts Main Business Overview
 - 11.12.5 Fraser Yachts Latest Developments
- 11.13 West Coast Marine Yacht Services Pvt Ltd.
 - 11.13.1 West Coast Marine Yacht Services Pvt Ltd. Company Information
 - 11.13.2 West Coast Marine Yacht Services Pvt Ltd. Yachts Charter Product Offered
- 11.13.3 West Coast Marine Yacht Services Pvt Ltd. Yachts Charter Revenue, Gross Margin and Market Share (2020-2022)
 - 11.13.4 West Coast Marine Yacht Services Pvt Ltd. Main Business Overview
 - 11.13.5 West Coast Marine Yacht Services Pvt Ltd. Latest Developments



12 RESEARCH FINDINGS AND CONCLUSION



List Of Tables

LIST OF TABLES

- Table 1. Yachts Charter Market Size CAGR by Region (2017 VS 2022 VS 2028) & (\$ Millions)
- Table 2. Major Players of Sailing Yachts
- Table 3. Major Players of Classic Yachts
- Table 4. Major Players of Motor Yachts
- Table 5. Major Players of Catamaran Yachts
- Table 6. Major Players of Open Yachts
- Table 7. Major Players of Others
- Table 8. Yachts Charter Market Size CAGR by Type (2017 VS 2022 VS 2028) & (\$ Millions)
- Table 9. Global Yachts Charter Market Size by Type (2017-2022) & (\$ Millions)
- Table 10. Global Yachts Charter Market Size Market Share by Type (2017-2022)
- Table 11. Yachts Charter Market Size CAGR by Application (2017 VS 2022 VS 2028) & (\$ Millions)
- Table 12. Global Yachts Charter Market Size by Application (2017-2022) & (\$ Millions)
- Table 13. Global Yachts Charter Market Size Market Share by Application (2017-2022)
- Table 14. Global Yachts Charter Revenue by Players (2020-2022) & (\$ Millions)
- Table 15. Global Yachts Charter Revenue Market Share by Player (2020-2022)
- Table 16. Yachts Charter Key Players Head office and Products Offered
- Table 17. Yachts Charter Concentration Ratio (CR3, CR5 and CR10) & (2020-2022)
- Table 18. New Products and Potential Entrants
- Table 19. Mergers & Acquisitions, Expansion
- Table 20. Global Yachts Charter Market Size by Regions 2017-2022 & (\$ Millions)
- Table 21. Global Yachts Charter Market Size Market Share by Regions (2017-2022)
- Table 22. Americas Yachts Charter Market Size by Country (2017-2022) & (\$ Millions)
- Table 23. Americas Yachts Charter Market Size Market Share by Country (2017-2022)
- Table 24. Americas Yachts Charter Market Size by Type (2017-2022) & (\$ Millions)
- Table 25. Americas Yachts Charter Market Size Market Share by Type (2017-2022)
- Table 26. Americas Yachts Charter Market Size by Application (2017-2022) & (\$ Millions)
- Table 27. Americas Yachts Charter Market Size Market Share by Application (2017-2022)
- Table 28. APAC Yachts Charter Market Size by Region (2017-2022) & (\$ Millions)
- Table 29. APAC Yachts Charter Market Size Market Share by Region (2017-2022)
- Table 30. APAC Yachts Charter Market Size by Type (2017-2022) & (\$ Millions)



- Table 31. APAC Yachts Charter Market Size Market Share by Type (2017-2022)
- Table 32. APAC Yachts Charter Market Size by Application (2017-2022) & (\$ Millions)
- Table 33. APAC Yachts Charter Market Size Market Share by Application (2017-2022)
- Table 34. Europe Yachts Charter Market Size by Country (2017-2022) & (\$ Millions)
- Table 35. Europe Yachts Charter Market Size Market Share by Country (2017-2022)
- Table 36. Europe Yachts Charter Market Size by Type (2017-2022) & (\$ Millions)
- Table 37. Europe Yachts Charter Market Size Market Share by Type (2017-2022)
- Table 38. Europe Yachts Charter Market Size by Application (2017-2022) & (\$ Millions)
- Table 39. Europe Yachts Charter Market Size Market Share by Application (2017-2022)
- Table 40. Middle East & Africa Yachts Charter Market Size by Region (2017-2022) & (\$ Millions)
- Table 41. Middle East & Africa Yachts Charter Market Size Market Share by Region (2017-2022)
- Table 42. Middle East & Africa Yachts Charter Market Size by Type (2017-2022) & (\$ Millions)
- Table 43. Middle East & Africa Yachts Charter Market Size Market Share by Type (2017-2022)
- Table 44. Middle East & Africa Yachts Charter Market Size by Application (2017-2022) & (\$ Millions)
- Table 45. Middle East & Africa Yachts Charter Market Size Market Share by Application (2017-2022)
- Table 46. Key Market Drivers & Growth Opportunities of Yachts Charter
- Table 47. Key Market Challenges & Risks of Yachts Charter
- Table 48. Key Industry Trends of Yachts Charter
- Table 49. Global Yachts Charter Market Size Forecast by Regions (2023-2028) & (\$ Millions)
- Table 50. Global Yachts Charter Market Size Market Share Forecast by Regions (2023-2028)
- Table 51. Global Yachts Charter Market Size Forecast by Type (2023-2028) & (\$ Millions)
- Table 52. Global Yachts Charter Market Size Market Share Forecast by Type (2023-2028)
- Table 53. Global Yachts Charter Market Size Forecast by Application (2023-2028) & (\$ Millions)
- Table 54. Global Yachts Charter Market Size Market Share Forecast by Application (2023-2028)
- Table 55. Yachtico Inc. Details, Company Type, Yachts Charter Area Served and Its Competitors
- Table 56. Yachtico Inc. Yachts Charter Product Offered



- Table 57. Yachtico Inc. Yachts Charter Revenue (\$ million), Gross Margin and Market Share (2020-2022)
- Table 58. Yachtico Inc. Main Business
- Table 59. Yachtico Inc. Latest Developments
- Table 60. Zizooboats GmbH Details, Company Type, Yachts Charter Area Served and Its Competitors
- Table 61. Zizooboats GmbH Yachts Charter Product Offered
- Table 62. Zizooboats GmbH Main Business
- Table 63. Zizooboats GmbH Yachts Charter Revenue (\$ million), Gross Margin and Market Share (2020-2022)
- Table 64. Zizooboats GmbH Latest Developments
- Table 65. Boat International Media Ltd. Details, Company Type, Yachts Charter Area Served and Its Competitors
- Table 66. Boat International Media Ltd. Yachts Charter Product Offered
- Table 67. Boat International Media Ltd. Main Business
- Table 68. Boat International Media Ltd. Yachts Charter Revenue (\$ million), Gross Margin and Market Share (2020-2022)
- Table 69. Boat International Media Ltd. Latest Developments
- Table 70. Charterworld Ltd. Details, Company Type, Yachts Charter Area Served and Its Competitors
- Table 71. Charterworld Ltd. Yachts Charter Product Offered
- Table 72. Charterworld Ltd. Main Business
- Table 73. Charterworld Ltd. Yachts Charter Revenue (\$ million), Gross Margin and Market Share (2020-2022)
- Table 74. Charterworld Ltd. Latest Developments
- Table 75. Burgess Details, Company Type, Yachts Charter Area Served and Its Competitors
- Table 76. Burgess Yachts Charter Product Offered
- Table 77. Burgess Main Business
- Table 78. Burgess Yachts Charter Revenue (\$ million), Gross Margin and Market Share (2020-2022)
- Table 79. Burgess Latest Developments
- Table 80. Incrediblue Ltd. Details, Company Type, Yachts Charter Area Served and Its Competitors
- Table 81. Incrediblue Ltd. Yachts Charter Product Offered
- Table 82. Incrediblue Ltd. Main Business
- Table 83. Incrediblue Ltd. Yachts Charter Revenue (\$ million), Gross Margin and Market Share (2020-2022)
- Table 84. Incrediblue Ltd. Latest Developments



Table 85. Boatbound Inc. Details, Company Type, Yachts Charter Area Served and Its Competitors

Table 86. Boatbound Inc. Yachts Charter Product Offered

Table 87. Boatbound Inc. Main Business

Table 88. Boatbound Inc. Yachts Charter Revenue (\$ million), Gross Margin and Market Share (2020-2022)

Table 89. Boatbound Inc. Latest Developments

Table 90. Martello Yachting and Company Details, Company Type, Yachts Charter Area Served and Its Competitors

Table 91. Martello Yachting and Company Yachts Charter Product Offered

Table 92. Martello Yachting and Company Main Business

Table 93. Martello Yachting and Company Yachts Charter Revenue (\$ million), Gross Margin and Market Share (2020-2022)

Table 94. Martello Yachting and Company Latest Developments

Table 95. Northrop & Johnson Details, Company Type, Yachts Charter Area Served and Its Competitors

Table 96. Northrop & Johnson Yachts Charter Product Offered

Table 97. Northrop & Johnson Main Business

Table 98. Northrop & Johnson Yachts Charter Revenue (\$ million), Gross Margin and Market Share (2020-2022)

Table 99. Northrop & Johnson Latest Developments

Table 100. Fairline Yacht Details, Company Type, Yachts Charter Area Served and Its Competitors

Table 101. Fairline Yacht Yachts Charter Product Offered

Table 102. Fairline Yacht Main Business

Table 103. Fairline Yacht Yachts Charter Revenue (\$ million), Gross Margin and Market Share (2020-2022)

Table 104. Fairline Yacht Latest Developments

Table 105. Super Yacht Logistics, LLC Details, Company Type, Yachts Charter Area Served and Its Competitors

Table 106. Super Yacht Logistics, LLC Yachts Charter Product Offered

Table 107. Super Yacht Logistics, LLC Yachts Charter Revenue (\$ million), Gross Margin and Market Share (2020-2022)

Table 108. Super Yacht Logistics, LLC Main Business

Table 109. Super Yacht Logistics, LLC Latest Developments

Table 110. Fraser Yachts Details, Company Type, Yachts Charter Area Served and Its Competitors

Table 111. Fraser Yachts Yachts Charter Product Offered

Table 112. Fraser Yachts Main Business



Table 113. Fraser Yachts Yachts Charter Revenue (\$ million), Gross Margin and Market Share (2020-2022)

Table 114. Fraser Yachts Latest Developments

Table 115. West Coast Marine Yacht Services Pvt Ltd. Details, Company Type, Yachts Charter Area Served and Its Competitors

Table 116. West Coast Marine Yacht Services Pvt Ltd. Yachts Charter Product Offered

Table 117. West Coast Marine Yacht Services Pvt Ltd. Main Business

Table 118. West Coast Marine Yacht Services Pvt Ltd. Yachts Charter Revenue (\$ million), Gross Margin and Market Share (2020-2022)

Table 119. West Coast Marine Yacht Services Pvt Ltd. Latest Developments



List Of Figures

LIST OF FIGURES

- Figure 1. Yachts Charter Report Years Considered
- Figure 2. Research Objectives
- Figure 3. Research Methodology
- Figure 4. Research Process and Data Source
- Figure 5. Global Yachts Charter Market Size Growth Rate 2017-2028 (\$ Millions)
- Figure 6. Global Yachts Charter Market Size Market Share by Type in 2021
- Figure 7. Yachts Charter in Corporate
- Figure 8. Global Yachts Charter Market: Corporate (2017-2022) & (\$ Millions)
- Figure 9. Yachts Charter in Retail
- Figure 10. Global Yachts Charter Market: Retail (2017-2022) & (\$ Millions)
- Figure 11. Yachts Charter in Others
- Figure 12. Global Yachts Charter Market: Others (2017-2022) & (\$ Millions)
- Figure 13. Global Yachts Charter Market Size Market Share by Application in 2021
- Figure 14. Global Yachts Charter Revenue Market Share by Player in 2021
- Figure 15. Global Yachts Charter Market Size Market Share by Regions (2017-2022)
- Figure 16. Americas Yachts Charter Market Size 2017-2022 (\$ Millions)
- Figure 17. APAC Yachts Charter Market Size 2017-2022 (\$ Millions)
- Figure 18. Europe Yachts Charter Market Size 2017-2022 (\$ Millions)
- Figure 19. Middle East & Africa Yachts Charter Market Size 2017-2022 (\$ Millions)
- Figure 20. Americas Yachts Charter Value Market Share by Country in 2021
- Figure 21. Americas Yachts Charter Consumption Market Share by Type in 2021
- Figure 22. Americas Yachts Charter Market Size Market Share by Application in 2021
- Figure 23. United States Yachts Charter Market Size Growth 2017-2022 (\$ Millions)
- Figure 24. Canada Yachts Charter Market Size Growth 2017-2022 (\$ Millions)
- Figure 25. Mexico Yachts Charter Market Size Growth 2017-2022 (\$ Millions)
- Figure 26. Brazil Yachts Charter Market Size Growth 2017-2022 (\$ Millions)
- Figure 27. APAC Yachts Charter Market Size Market Share by Region in 2021
- Figure 28. APAC Yachts Charter Market Size Market Share by Application in 2021
- Figure 29. China Yachts Charter Market Size Growth 2017-2022 (\$ Millions)
- Figure 30. Japan Yachts Charter Market Size Growth 2017-2022 (\$ Millions)
- Figure 31. Korea Yachts Charter Market Size Growth 2017-2022 (\$ Millions)
- Figure 32. Southeast Asia Yachts Charter Market Size Growth 2017-2022 (\$ Millions)
- Figure 33. India Yachts Charter Market Size Growth 2017-2022 (\$ Millions)
- Figure 34. Australia Yachts Charter Market Size Growth 2017-2022 (\$ Millions)
- Figure 35. Europe Yachts Charter Market Size Market Share by Country in 2021



- Figure 36. Europe Yachts Charter Market Size Market Share by Type in 2021
- Figure 37. Europe Yachts Charter Market Size Market Share by Application in 2021
- Figure 38. Germany Yachts Charter Market Size Growth 2017-2022 (\$ Millions)
- Figure 39. France Yachts Charter Market Size Growth 2017-2022 (\$ Millions)
- Figure 40. UK Yachts Charter Market Size Growth 2017-2022 (\$ Millions)
- Figure 41. Italy Yachts Charter Market Size Growth 2017-2022 (\$ Millions)
- Figure 42. Russia Yachts Charter Market Size Growth 2017-2022 (\$ Millions)
- Figure 43. Middle East & Africa Yachts Charter Market Size Market Share by Region in 2021
- Figure 44. Middle East & Africa Yachts Charter Market Size Market Share by Type in 2021
- Figure 45. Middle East & Africa Yachts Charter Market Size Market Share by Application in 2021
- Figure 46. Egypt Yachts Charter Market Size Growth 2017-2022 (\$ Millions)
- Figure 47. South Africa Yachts Charter Market Size Growth 2017-2022 (\$ Millions)
- Figure 48. Israel Yachts Charter Market Size Growth 2017-2022 (\$ Millions)
- Figure 49. Turkey Yachts Charter Market Size Growth 2017-2022 (\$ Millions)
- Figure 50. GCC Country Yachts Charter Market Size Growth 2017-2022 (\$ Millions)
- Figure 51. Americas Yachts Charter Market Size 2023-2028 (\$ Millions)
- Figure 52. APAC Yachts Charter Market Size 2023-2028 (\$ Millions)
- Figure 53. Europe Yachts Charter Market Size 2023-2028 (\$ Millions)
- Figure 54. Middle East & Africa Yachts Charter Market Size 2023-2028 (\$ Millions)
- Figure 55. United States Yachts Charter Market Size 2023-2028 (\$ Millions)
- Figure 56. Canada Yachts Charter Market Size 2023-2028 (\$ Millions)
- Figure 57. Mexico Yachts Charter Market Size 2023-2028 (\$ Millions)
- Figure 58. Brazil Yachts Charter Market Size 2023-2028 (\$ Millions)
- Figure 59. China Yachts Charter Market Size 2023-2028 (\$ Millions)
- Figure 60. Japan Yachts Charter Market Size 2023-2028 (\$ Millions)
- Figure 61. Korea Yachts Charter Market Size 2023-2028 (\$ Millions)
- Figure 62. Southeast Asia Yachts Charter Market Size 2023-2028 (\$ Millions)
- Figure 63. India Yachts Charter Market Size 2023-2028 (\$ Millions)
- Figure 64. Australia Yachts Charter Market Size 2023-2028 (\$ Millions)
- Figure 65. Germany Yachts Charter Market Size 2023-2028 (\$ Millions)
- Figure 66. France Yachts Charter Market Size 2023-2028 (\$ Millions)
- Figure 67. UK Yachts Charter Market Size 2023-2028 (\$ Millions)
- Figure 68. Italy Yachts Charter Market Size 2023-2028 (\$ Millions)
- Figure 69. Russia Yachts Charter Market Size 2023-2028 (\$ Millions)
- Figure 70. Spain Yachts Charter Market Size 2023-2028 (\$ Millions)
- Figure 71. Egypt Yachts Charter Market Size 2023-2028 (\$ Millions)



- Figure 72. South Africa Yachts Charter Market Size 2023-2028 (\$ Millions)
- Figure 73. Israel Yachts Charter Market Size 2023-2028 (\$ Millions)
- Figure 74. Turkey Yachts Charter Market Size 2023-2028 (\$ Millions)
- Figure 75. GCC Countries Yachts Charter Market Size 2023-2028 (\$ Millions)



I would like to order

Product name: Global Yachts Charter Market Growth (Status and Outlook) 2022-2028

Product link: https://marketpublishers.com/r/G4E3E243E14AEN.html

Price: US\$ 3,660.00 (Single User License / Electronic Delivery)

If you want to order Corporate License or Hard Copy, please, contact our Customer

Service:

info@marketpublishers.com

Payment

First name: Last name:

To pay by Credit Card (Visa, MasterCard, American Express, PayPal), please, click button on product page https://marketpublishers.com/r/G4E3E243E14AEN.html

Please, note that by ordering from marketpublishers.com you are agreeing to our Terms

To pay by Wire Transfer, please, fill in your contact details in the form below:

Email:	
Company:	
Address:	
City:	
Zip code:	
Country:	
Tel:	
Fax:	
Your message:	
	**All fields are required
	Custumer signature

& Conditions at https://marketpublishers.com/docs/terms.html

and fax the completed form to +44 20 7900 3970

To place an order via fax simply print this form, fill in the information below