

Global Wrist-mounted Dive Computer Market Growth 2023-2029

https://marketpublishers.com/r/G1898DD58273EN.html

Date: October 2023

Pages: 103

Price: US\$ 3,660.00 (Single User License)

ID: G1898DD58273EN

Abstracts

The report requires updating with new data and is sent in 48 hours after order is placed.

According to our LPI (LP Information) latest study, the global Wrist-mounted Dive Computer market size was valued at US\$ million in 2022. With growing demand in downstream market, the Wrist-mounted Dive Computer is forecast to a readjusted size of US\$ million by 2029 with a CAGR of % during review period.

The research report highlights the growth potential of the global Wrist-mounted Dive Computer market. Wrist-mounted Dive Computer are expected to show stable growth in the future market. However, product differentiation, reducing costs, and supply chain optimization remain crucial for the widespread adoption of Wrist-mounted Dive Computer. Market players need to invest in research and development, forge strategic partnerships, and align their offerings with evolving consumer preferences to capitalize on the immense opportunities presented by the Wrist-mounted Dive Computer market.

Key Features:

The report on Wrist-mounted Dive Computer market reflects various aspects and provide valuable insights into the industry.

Market Size and Growth: The research report provide an overview of the current size and growth of the Wrist-mounted Dive Computer market. It may include historical data, market segmentation by Type (e.g., Backlit Display, Non-backlit Display), and regional breakdowns.

Market Drivers and Challenges: The report can identify and analyse the factors driving



the growth of the Wrist-mounted Dive Computer market, such as government regulations, environmental concerns, technological advancements, and changing consumer preferences. It can also highlight the challenges faced by the industry, including infrastructure limitations, range anxiety, and high upfront costs.

Competitive Landscape: The research report provides analysis of the competitive landscape within the Wrist-mounted Dive Computer market. It includes profiles of key players, their market share, strategies, and product offerings. The report can also highlight emerging players and their potential impact on the market.

Technological Developments: The research report can delve into the latest technological developments in the Wrist-mounted Dive Computer industry. This include advancements in Wrist-mounted Dive Computer technology, Wrist-mounted Dive Computer new entrants, Wrist-mounted Dive Computer new investment, and other innovations that are shaping the future of Wrist-mounted Dive Computer.

Downstream Procumbent Preference: The report can shed light on customer procumbent behaviour and adoption trends in the Wrist-mounted Dive Computer market. It includes factors influencing customer ' purchasing decisions, preferences for Wrist-mounted Dive Computer product.

Government Policies and Incentives: The research report analyse the impact of government policies and incentives on the Wrist-mounted Dive Computer market. This may include an assessment of regulatory frameworks, subsidies, tax incentives, and other measures aimed at promoting Wrist-mounted Dive Computer market. The report also evaluates the effectiveness of these policies in driving market growth.

Environmental Impact and Sustainability: The research report assess the environmental impact and sustainability aspects of the Wrist-mounted Dive Computer market.

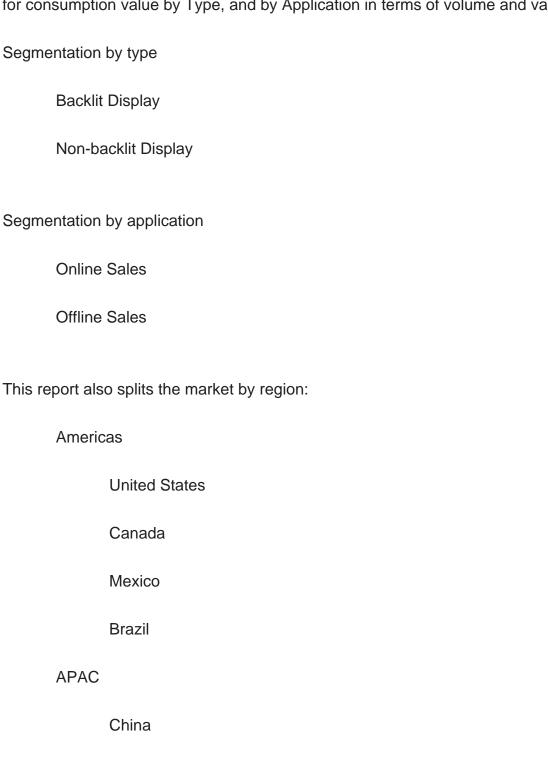
Market Forecasts and Future Outlook: Based on the analysis conducted, the research report provide market forecasts and outlook for the Wrist-mounted Dive Computer industry. This includes projections of market size, growth rates, regional trends, and predictions on technological advancements and policy developments.

Recommendations and Opportunities: The report conclude with recommendations for industry stakeholders, policymakers, and investors. It highlights potential opportunities for market players to capitalize on emerging trends, overcome challenges, and contribute to the growth and development of the Wrist-mounted Dive Computer market.



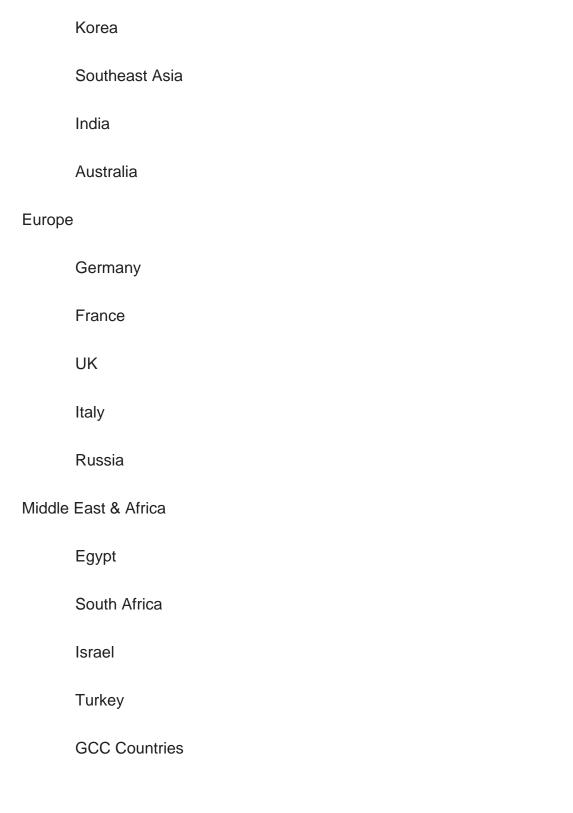
Market Segmentation:

Wrist-mounted Dive Computer market is split by Type and by Application. For the period 2018-2029, the growth among segments provides accurate calculations and forecasts for consumption value by Type, and by Application in terms of volume and value.



Japan

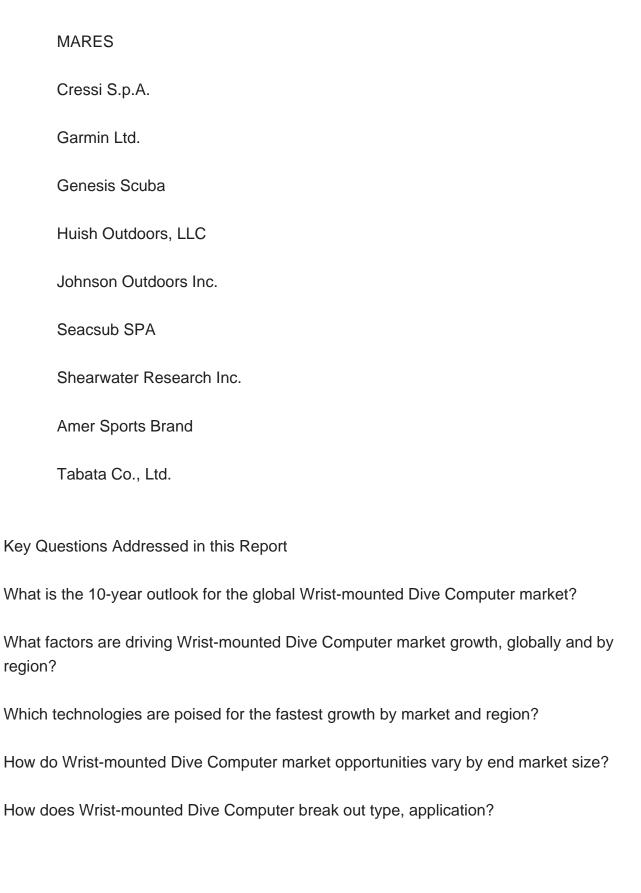




The below companies that are profiled have been selected based on inputs gathered from primary experts and analyzing the company's coverage, product portfolio, its market penetration.

Aqua Lung International







Contents

1 SCOPE OF THE REPORT

- 1.1 Market Introduction
- 1.2 Years Considered
- 1.3 Research Objectives
- 1.4 Market Research Methodology
- 1.5 Research Process and Data Source
- 1.6 Economic Indicators
- 1.7 Currency Considered
- 1.8 Market Estimation Caveats

2 EXECUTIVE SUMMARY

- 2.1 World Market Overview
 - 2.1.1 Global Wrist-mounted Dive Computer Annual Sales 2018-2029
- 2.1.2 World Current & Future Analysis for Wrist-mounted Dive Computer by Geographic Region, 2018, 2022 & 2029
- 2.1.3 World Current & Future Analysis for Wrist-mounted Dive Computer by Country/Region, 2018, 2022 & 2029
- 2.2 Wrist-mounted Dive Computer Segment by Type
 - 2.2.1 Backlit Display
 - 2.2.2 Non-backlit Display
- 2.3 Wrist-mounted Dive Computer Sales by Type
 - 2.3.1 Global Wrist-mounted Dive Computer Sales Market Share by Type (2018-2023)
- 2.3.2 Global Wrist-mounted Dive Computer Revenue and Market Share by Type (2018-2023)
- 2.3.3 Global Wrist-mounted Dive Computer Sale Price by Type (2018-2023)
- 2.4 Wrist-mounted Dive Computer Segment by Application
 - 2.4.1 Online Sales
 - 2.4.2 Offline Sales
- 2.5 Wrist-mounted Dive Computer Sales by Application
- 2.5.1 Global Wrist-mounted Dive Computer Sale Market Share by Application (2018-2023)
- 2.5.2 Global Wrist-mounted Dive Computer Revenue and Market Share by Application (2018-2023)
 - 2.5.3 Global Wrist-mounted Dive Computer Sale Price by Application (2018-2023)



3 GLOBAL WRIST-MOUNTED DIVE COMPUTER BY COMPANY

- 3.1 Global Wrist-mounted Dive Computer Breakdown Data by Company
 - 3.1.1 Global Wrist-mounted Dive Computer Annual Sales by Company (2018-2023)
- 3.1.2 Global Wrist-mounted Dive Computer Sales Market Share by Company (2018-2023)
- 3.2 Global Wrist-mounted Dive Computer Annual Revenue by Company (2018-2023)
 - 3.2.1 Global Wrist-mounted Dive Computer Revenue by Company (2018-2023)
- 3.2.2 Global Wrist-mounted Dive Computer Revenue Market Share by Company (2018-2023)
- 3.3 Global Wrist-mounted Dive Computer Sale Price by Company
- 3.4 Key Manufacturers Wrist-mounted Dive Computer Producing Area Distribution, Sales Area, Product Type
 - 3.4.1 Key Manufacturers Wrist-mounted Dive Computer Product Location Distribution
 - 3.4.2 Players Wrist-mounted Dive Computer Products Offered
- 3.5 Market Concentration Rate Analysis
 - 3.5.1 Competition Landscape Analysis
 - 3.5.2 Concentration Ratio (CR3, CR5 and CR10) & (2018-2023)
- 3.6 New Products and Potential Entrants
- 3.7 Mergers & Acquisitions, Expansion

4 WORLD HISTORIC REVIEW FOR WRIST-MOUNTED DIVE COMPUTER BY GEOGRAPHIC REGION

- 4.1 World Historic Wrist-mounted Dive Computer Market Size by Geographic Region (2018-2023)
- 4.1.1 Global Wrist-mounted Dive Computer Annual Sales by Geographic Region (2018-2023)
- 4.1.2 Global Wrist-mounted Dive Computer Annual Revenue by Geographic Region (2018-2023)
- 4.2 World Historic Wrist-mounted Dive Computer Market Size by Country/Region (2018-2023)
- 4.2.1 Global Wrist-mounted Dive Computer Annual Sales by Country/Region (2018-2023)
- 4.2.2 Global Wrist-mounted Dive Computer Annual Revenue by Country/Region (2018-2023)
- 4.3 Americas Wrist-mounted Dive Computer Sales Growth
- 4.4 APAC Wrist-mounted Dive Computer Sales Growth
- 4.5 Europe Wrist-mounted Dive Computer Sales Growth



4.6 Middle East & Africa Wrist-mounted Dive Computer Sales Growth

5 AMERICAS

- 5.1 Americas Wrist-mounted Dive Computer Sales by Country
 - 5.1.1 Americas Wrist-mounted Dive Computer Sales by Country (2018-2023)
 - 5.1.2 Americas Wrist-mounted Dive Computer Revenue by Country (2018-2023)
- 5.2 Americas Wrist-mounted Dive Computer Sales by Type
- 5.3 Americas Wrist-mounted Dive Computer Sales by Application
- 5.4 United States
- 5.5 Canada
- 5.6 Mexico
- 5.7 Brazil

6 APAC

- 6.1 APAC Wrist-mounted Dive Computer Sales by Region
 - 6.1.1 APAC Wrist-mounted Dive Computer Sales by Region (2018-2023)
 - 6.1.2 APAC Wrist-mounted Dive Computer Revenue by Region (2018-2023)
- 6.2 APAC Wrist-mounted Dive Computer Sales by Type
- 6.3 APAC Wrist-mounted Dive Computer Sales by Application
- 6.4 China
- 6.5 Japan
- 6.6 South Korea
- 6.7 Southeast Asia
- 6.8 India
- 6.9 Australia
- 6.10 China Taiwan

7 EUROPE

- 7.1 Europe Wrist-mounted Dive Computer by Country
 - 7.1.1 Europe Wrist-mounted Dive Computer Sales by Country (2018-2023)
- 7.1.2 Europe Wrist-mounted Dive Computer Revenue by Country (2018-2023)
- 7.2 Europe Wrist-mounted Dive Computer Sales by Type
- 7.3 Europe Wrist-mounted Dive Computer Sales by Application
- 7.4 Germany
- 7.5 France
- 7.6 UK



- 7.7 Italy
- 7.8 Russia

8 MIDDLE EAST & AFRICA

- 8.1 Middle East & Africa Wrist-mounted Dive Computer by Country
- 8.1.1 Middle East & Africa Wrist-mounted Dive Computer Sales by Country (2018-2023)
- 8.1.2 Middle East & Africa Wrist-mounted Dive Computer Revenue by Country (2018-2023)
- 8.2 Middle East & Africa Wrist-mounted Dive Computer Sales by Type
- 8.3 Middle East & Africa Wrist-mounted Dive Computer Sales by Application
- 8.4 Egypt
- 8.5 South Africa
- 8.6 Israel
- 8.7 Turkey
- 8.8 GCC Countries

9 MARKET DRIVERS, CHALLENGES AND TRENDS

- 9.1 Market Drivers & Growth Opportunities
- 9.2 Market Challenges & Risks
- 9.3 Industry Trends

10 MANUFACTURING COST STRUCTURE ANALYSIS

- 10.1 Raw Material and Suppliers
- 10.2 Manufacturing Cost Structure Analysis of Wrist-mounted Dive Computer
- 10.3 Manufacturing Process Analysis of Wrist-mounted Dive Computer
- 10.4 Industry Chain Structure of Wrist-mounted Dive Computer

11 MARKETING, DISTRIBUTORS AND CUSTOMER

- 11.1 Sales Channel
 - 11.1.1 Direct Channels
 - 11.1.2 Indirect Channels
- 11.2 Wrist-mounted Dive Computer Distributors
- 11.3 Wrist-mounted Dive Computer Customer



12 WORLD FORECAST REVIEW FOR WRIST-MOUNTED DIVE COMPUTER BY GEOGRAPHIC REGION

- 12.1 Global Wrist-mounted Dive Computer Market Size Forecast by Region
 - 12.1.1 Global Wrist-mounted Dive Computer Forecast by Region (2024-2029)
- 12.1.2 Global Wrist-mounted Dive Computer Annual Revenue Forecast by Region (2024-2029)
- 12.2 Americas Forecast by Country
- 12.3 APAC Forecast by Region
- 12.4 Europe Forecast by Country
- 12.5 Middle East & Africa Forecast by Country
- 12.6 Global Wrist-mounted Dive Computer Forecast by Type
- 12.7 Global Wrist-mounted Dive Computer Forecast by Application

13 KEY PLAYERS ANALYSIS

- 13.1 Aqua Lung International
 - 13.1.1 Agua Lung International Company Information
- 13.1.2 Aqua Lung International Wrist-mounted Dive Computer Product Portfolios and Specifications
- 13.1.3 Aqua Lung International Wrist-mounted Dive Computer Sales, Revenue, Price and Gross Margin (2018-2023)
 - 13.1.4 Aqua Lung International Main Business Overview
 - 13.1.5 Aqua Lung International Latest Developments
- **13.2 MARES**
 - 13.2.1 MARES Company Information
 - 13.2.2 MARES Wrist-mounted Dive Computer Product Portfolios and Specifications
- 13.2.3 MARES Wrist-mounted Dive Computer Sales, Revenue, Price and Gross Margin (2018-2023)
 - 13.2.4 MARES Main Business Overview
 - 13.2.5 MARES Latest Developments
- 13.3 Cressi S.p.A.
 - 13.3.1 Cressi S.p.A. Company Information
- 13.3.2 Cressi S.p.A. Wrist-mounted Dive Computer Product Portfolios and Specifications
- 13.3.3 Cressi S.p.A. Wrist-mounted Dive Computer Sales, Revenue, Price and Gross Margin (2018-2023)
 - 13.3.4 Cressi S.p.A. Main Business Overview
 - 13.3.5 Cressi S.p.A. Latest Developments



- 13.4 Garmin Ltd.
 - 13.4.1 Garmin Ltd. Company Information
- 13.4.2 Garmin Ltd. Wrist-mounted Dive Computer Product Portfolios and

Specifications

- 13.4.3 Garmin Ltd. Wrist-mounted Dive Computer Sales, Revenue, Price and Gross Margin (2018-2023)
 - 13.4.4 Garmin Ltd. Main Business Overview
 - 13.4.5 Garmin Ltd. Latest Developments
- 13.5 Genesis Scuba
 - 13.5.1 Genesis Scuba Company Information
- 13.5.2 Genesis Scuba Wrist-mounted Dive Computer Product Portfolios and Specifications
- 13.5.3 Genesis Scuba Wrist-mounted Dive Computer Sales, Revenue, Price and Gross Margin (2018-2023)
 - 13.5.4 Genesis Scuba Main Business Overview
 - 13.5.5 Genesis Scuba Latest Developments
- 13.6 Huish Outdoors, LLC
 - 13.6.1 Huish Outdoors, LLC Company Information
- 13.6.2 Huish Outdoors, LLC Wrist-mounted Dive Computer Product Portfolios and Specifications
- 13.6.3 Huish Outdoors, LLC Wrist-mounted Dive Computer Sales, Revenue, Price and Gross Margin (2018-2023)
 - 13.6.4 Huish Outdoors, LLC Main Business Overview
 - 13.6.5 Huish Outdoors, LLC Latest Developments
- 13.7 Johnson Outdoors Inc.
 - 13.7.1 Johnson Outdoors Inc. Company Information
- 13.7.2 Johnson Outdoors Inc. Wrist-mounted Dive Computer Product Portfolios and Specifications
- 13.7.3 Johnson Outdoors Inc. Wrist-mounted Dive Computer Sales, Revenue, Price and Gross Margin (2018-2023)
 - 13.7.4 Johnson Outdoors Inc. Main Business Overview
 - 13.7.5 Johnson Outdoors Inc. Latest Developments
- 13.8 Seacsub SPA
 - 13.8.1 Seacsub SPA Company Information
- 13.8.2 Seacsub SPA Wrist-mounted Dive Computer Product Portfolios and Specifications
- 13.8.3 Seacsub SPA Wrist-mounted Dive Computer Sales, Revenue, Price and Gross Margin (2018-2023)
 - 13.8.4 Seacsub SPA Main Business Overview



- 13.8.5 Seacsub SPA Latest Developments
- 13.9 Shearwater Research Inc.
 - 13.9.1 Shearwater Research Inc. Company Information
- 13.9.2 Shearwater Research Inc. Wrist-mounted Dive Computer Product Portfolios and Specifications
- 13.9.3 Shearwater Research Inc. Wrist-mounted Dive Computer Sales, Revenue, Price and Gross Margin (2018-2023)
 - 13.9.4 Shearwater Research Inc. Main Business Overview
 - 13.9.5 Shearwater Research Inc. Latest Developments
- 13.10 Amer Sports Brand
- 13.10.1 Amer Sports Brand Company Information
- 13.10.2 Amer Sports Brand Wrist-mounted Dive Computer Product Portfolios and Specifications
- 13.10.3 Amer Sports Brand Wrist-mounted Dive Computer Sales, Revenue, Price and Gross Margin (2018-2023)
 - 13.10.4 Amer Sports Brand Main Business Overview
 - 13.10.5 Amer Sports Brand Latest Developments
- 13.11 Tabata Co., Ltd.
 - 13.11.1 Tabata Co., Ltd. Company Information
- 13.11.2 Tabata Co., Ltd. Wrist-mounted Dive Computer Product Portfolios and Specifications
- 13.11.3 Tabata Co., Ltd. Wrist-mounted Dive Computer Sales, Revenue, Price and Gross Margin (2018-2023)
 - 13.11.4 Tabata Co., Ltd. Main Business Overview
 - 13.11.5 Tabata Co., Ltd. Latest Developments

14 RESEARCH FINDINGS AND CONCLUSION



List Of Tables

LIST OF TABLES

- Table 1. Wrist-mounted Dive Computer Annual Sales CAGR by Geographic Region (2018, 2022 & 2029) & (\$ millions)
- Table 2. Wrist-mounted Dive Computer Annual Sales CAGR by Country/Region (2018, 2022 & 2029) & (\$ millions)
- Table 3. Major Players of Backlit Display
- Table 4. Major Players of Non-backlit Display
- Table 5. Global Wrist-mounted Dive Computer Sales by Type (2018-2023) & (K Units)
- Table 6. Global Wrist-mounted Dive Computer Sales Market Share by Type (2018-2023)
- Table 7. Global Wrist-mounted Dive Computer Revenue by Type (2018-2023) & (\$ million)
- Table 8. Global Wrist-mounted Dive Computer Revenue Market Share by Type (2018-2023)
- Table 9. Global Wrist-mounted Dive Computer Sale Price by Type (2018-2023) & (US\$/Unit)
- Table 10. Global Wrist-mounted Dive Computer Sales by Application (2018-2023) & (K Units)
- Table 11. Global Wrist-mounted Dive Computer Sales Market Share by Application (2018-2023)
- Table 12. Global Wrist-mounted Dive Computer Revenue by Application (2018-2023)
- Table 13. Global Wrist-mounted Dive Computer Revenue Market Share by Application (2018-2023)
- Table 14. Global Wrist-mounted Dive Computer Sale Price by Application (2018-2023) & (US\$/Unit)
- Table 15. Global Wrist-mounted Dive Computer Sales by Company (2018-2023) & (K Units)
- Table 16. Global Wrist-mounted Dive Computer Sales Market Share by Company (2018-2023)
- Table 17. Global Wrist-mounted Dive Computer Revenue by Company (2018-2023) (\$ Millions)
- Table 18. Global Wrist-mounted Dive Computer Revenue Market Share by Company (2018-2023)
- Table 19. Global Wrist-mounted Dive Computer Sale Price by Company (2018-2023) & (US\$/Unit)
- Table 20. Key Manufacturers Wrist-mounted Dive Computer Producing Area



Distribution and Sales Area

Table 21. Players Wrist-mounted Dive Computer Products Offered

Table 22. Wrist-mounted Dive Computer Concentration Ratio (CR3, CR5 and CR10) & (2018-2023)

Table 23. New Products and Potential Entrants

Table 24. Mergers & Acquisitions, Expansion

Table 25. Global Wrist-mounted Dive Computer Sales by Geographic Region (2018-2023) & (K Units)

Table 26. Global Wrist-mounted Dive Computer Sales Market Share Geographic Region (2018-2023)

Table 27. Global Wrist-mounted Dive Computer Revenue by Geographic Region (2018-2023) & (\$ millions)

Table 28. Global Wrist-mounted Dive Computer Revenue Market Share by Geographic Region (2018-2023)

Table 29. Global Wrist-mounted Dive Computer Sales by Country/Region (2018-2023) & (K Units)

Table 30. Global Wrist-mounted Dive Computer Sales Market Share by Country/Region (2018-2023)

Table 31. Global Wrist-mounted Dive Computer Revenue by Country/Region (2018-2023) & (\$ millions)

Table 32. Global Wrist-mounted Dive Computer Revenue Market Share by Country/Region (2018-2023)

Table 33. Americas Wrist-mounted Dive Computer Sales by Country (2018-2023) & (K Units)

Table 34. Americas Wrist-mounted Dive Computer Sales Market Share by Country (2018-2023)

Table 35. Americas Wrist-mounted Dive Computer Revenue by Country (2018-2023) & (\$ Millions)

Table 36. Americas Wrist-mounted Dive Computer Revenue Market Share by Country (2018-2023)

Table 37. Americas Wrist-mounted Dive Computer Sales by Type (2018-2023) & (K Units)

Table 38. Americas Wrist-mounted Dive Computer Sales by Application (2018-2023) & (K Units)

Table 39. APAC Wrist-mounted Dive Computer Sales by Region (2018-2023) & (K Units)

Table 40. APAC Wrist-mounted Dive Computer Sales Market Share by Region (2018-2023)

Table 41. APAC Wrist-mounted Dive Computer Revenue by Region (2018-2023) & (\$



Millions)

- Table 42. APAC Wrist-mounted Dive Computer Revenue Market Share by Region (2018-2023)
- Table 43. APAC Wrist-mounted Dive Computer Sales by Type (2018-2023) & (K Units)
- Table 44. APAC Wrist-mounted Dive Computer Sales by Application (2018-2023) & (K Units)
- Table 45. Europe Wrist-mounted Dive Computer Sales by Country (2018-2023) & (K Units)
- Table 46. Europe Wrist-mounted Dive Computer Sales Market Share by Country (2018-2023)
- Table 47. Europe Wrist-mounted Dive Computer Revenue by Country (2018-2023) & (\$ Millions)
- Table 48. Europe Wrist-mounted Dive Computer Revenue Market Share by Country (2018-2023)
- Table 49. Europe Wrist-mounted Dive Computer Sales by Type (2018-2023) & (K Units)
- Table 50. Europe Wrist-mounted Dive Computer Sales by Application (2018-2023) & (K Units)
- Table 51. Middle East & Africa Wrist-mounted Dive Computer Sales by Country (2018-2023) & (K Units)
- Table 52. Middle East & Africa Wrist-mounted Dive Computer Sales Market Share by Country (2018-2023)
- Table 53. Middle East & Africa Wrist-mounted Dive Computer Revenue by Country (2018-2023) & (\$ Millions)
- Table 54. Middle East & Africa Wrist-mounted Dive Computer Revenue Market Share by Country (2018-2023)
- Table 55. Middle East & Africa Wrist-mounted Dive Computer Sales by Type (2018-2023) & (K Units)
- Table 56. Middle East & Africa Wrist-mounted Dive Computer Sales by Application (2018-2023) & (K Units)
- Table 57. Key Market Drivers & Growth Opportunities of Wrist-mounted Dive Computer
- Table 58. Key Market Challenges & Risks of Wrist-mounted Dive Computer
- Table 59. Key Industry Trends of Wrist-mounted Dive Computer
- Table 60. Wrist-mounted Dive Computer Raw Material
- Table 61. Key Suppliers of Raw Materials
- Table 62. Wrist-mounted Dive Computer Distributors List
- Table 63. Wrist-mounted Dive Computer Customer List
- Table 64. Global Wrist-mounted Dive Computer Sales Forecast by Region (2024-2029) & (K Units)
- Table 65. Global Wrist-mounted Dive Computer Revenue Forecast by Region



(2024-2029) & (\$ millions)

Table 66. Americas Wrist-mounted Dive Computer Sales Forecast by Country (2024-2029) & (K Units)

Table 67. Americas Wrist-mounted Dive Computer Revenue Forecast by Country (2024-2029) & (\$ millions)

Table 68. APAC Wrist-mounted Dive Computer Sales Forecast by Region (2024-2029) & (K Units)

Table 69. APAC Wrist-mounted Dive Computer Revenue Forecast by Region (2024-2029) & (\$ millions)

Table 70. Europe Wrist-mounted Dive Computer Sales Forecast by Country (2024-2029) & (K Units)

Table 71. Europe Wrist-mounted Dive Computer Revenue Forecast by Country (2024-2029) & (\$ millions)

Table 72. Middle East & Africa Wrist-mounted Dive Computer Sales Forecast by Country (2024-2029) & (K Units)

Table 73. Middle East & Africa Wrist-mounted Dive Computer Revenue Forecast by Country (2024-2029) & (\$ millions)

Table 74. Global Wrist-mounted Dive Computer Sales Forecast by Type (2024-2029) & (K Units)

Table 75. Global Wrist-mounted Dive Computer Revenue Forecast by Type (2024-2029) & (\$ Millions)

Table 76. Global Wrist-mounted Dive Computer Sales Forecast by Application (2024-2029) & (K Units)

Table 77. Global Wrist-mounted Dive Computer Revenue Forecast by Application (2024-2029) & (\$ Millions)

Table 78. Aqua Lung International Basic Information, Wrist-mounted Dive Computer Manufacturing Base, Sales Area and Its Competitors

Table 79. Aqua Lung International Wrist-mounted Dive Computer Product Portfolios and Specifications

Table 80. Aqua Lung International Wrist-mounted Dive Computer Sales (K Units),

Revenue (\$ Million), Price (US\$/Unit) and Gross Margin (2018-2023)

Table 81. Aqua Lung International Main Business

Table 82. Aqua Lung International Latest Developments

Table 83. MARES Basic Information, Wrist-mounted Dive Computer Manufacturing Base, Sales Area and Its Competitors

Table 84. MARES Wrist-mounted Dive Computer Product Portfolios and Specifications

Table 85. MARES Wrist-mounted Dive Computer Sales (K Units), Revenue (\$ Million),

Price (US\$/Unit) and Gross Margin (2018-2023)

Table 86. MARES Main Business



Table 87. MARES Latest Developments

Table 88. Cressi S.p.A. Basic Information, Wrist-mounted Dive Computer Manufacturing Base, Sales Area and Its Competitors

Table 89. Cressi S.p.A. Wrist-mounted Dive Computer Product Portfolios and Specifications

Table 90. Cressi S.p.A. Wrist-mounted Dive Computer Sales (K Units), Revenue (\$ Million), Price (US\$/Unit) and Gross Margin (2018-2023)

Table 91. Cressi S.p.A. Main Business

Table 92. Cressi S.p.A. Latest Developments

Table 93. Garmin Ltd. Basic Information, Wrist-mounted Dive Computer Manufacturing Base, Sales Area and Its Competitors

Table 94. Garmin Ltd. Wrist-mounted Dive Computer Product Portfolios and Specifications

Table 95. Garmin Ltd. Wrist-mounted Dive Computer Sales (K Units), Revenue (\$ Million), Price (US\$/Unit) and Gross Margin (2018-2023)

Table 96. Garmin Ltd. Main Business

Table 97. Garmin Ltd. Latest Developments

Table 98. Genesis Scuba Basic Information, Wrist-mounted Dive Computer

Manufacturing Base, Sales Area and Its Competitors

Table 99. Genesis Scuba Wrist-mounted Dive Computer Product Portfolios and Specifications

Table 100. Genesis Scuba Wrist-mounted Dive Computer Sales (K Units), Revenue (\$ Million), Price (US\$/Unit) and Gross Margin (2018-2023)

Table 101. Genesis Scuba Main Business

Table 102. Genesis Scuba Latest Developments

Table 103. Huish Outdoors, LLC Basic Information, Wrist-mounted Dive Computer Manufacturing Base, Sales Area and Its Competitors

Table 104. Huish Outdoors, LLC Wrist-mounted Dive Computer Product Portfolios and Specifications

Table 105. Huish Outdoors, LLC Wrist-mounted Dive Computer Sales (K Units),

Revenue (\$ Million), Price (US\$/Unit) and Gross Margin (2018-2023)

Table 106. Huish Outdoors, LLC Main Business

Table 107. Huish Outdoors, LLC Latest Developments

Table 108. Johnson Outdoors Inc. Basic Information, Wrist-mounted Dive Computer Manufacturing Base, Sales Area and Its Competitors

Table 109. Johnson Outdoors Inc. Wrist-mounted Dive Computer Product Portfolios and Specifications

Table 110. Johnson Outdoors Inc. Wrist-mounted Dive Computer Sales (K Units), Revenue (\$ Million), Price (US\$/Unit) and Gross Margin (2018-2023)



Table 111. Johnson Outdoors Inc. Main Business

Table 112. Johnson Outdoors Inc. Latest Developments

Table 113. Seacsub SPA Basic Information, Wrist-mounted Dive Computer

Manufacturing Base, Sales Area and Its Competitors

Table 114. Seacsub SPA Wrist-mounted Dive Computer Product Portfolios and Specifications

Table 115. Seacsub SPA Wrist-mounted Dive Computer Sales (K Units), Revenue (\$ Million), Price (US\$/Unit) and Gross Margin (2018-2023)

Table 116. Seacsub SPA Main Business

Table 117. Seacsub SPA Latest Developments

Table 118. Shearwater Research Inc. Basic Information, Wrist-mounted Dive Computer Manufacturing Base, Sales Area and Its Competitors

Table 119. Shearwater Research Inc. Wrist-mounted Dive Computer Product Portfolios and Specifications

Table 120. Shearwater Research Inc. Wrist-mounted Dive Computer Sales (K Units),

Revenue (\$ Million), Price (US\$/Unit) and Gross Margin (2018-2023)

Table 121. Shearwater Research Inc. Main Business

Table 122. Shearwater Research Inc. Latest Developments

Table 123. Amer Sports Brand Basic Information, Wrist-mounted Dive Computer Manufacturing Base, Sales Area and Its Competitors

Table 124. Amer Sports Brand Wrist-mounted Dive Computer Product Portfolios and Specifications

Table 125. Amer Sports Brand Wrist-mounted Dive Computer Sales (K Units), Revenue (\$ Million), Price (US\$/Unit) and Gross Margin (2018-2023)

Table 126. Amer Sports Brand Main Business

Table 127. Amer Sports Brand Latest Developments

Table 128. Tabata Co., Ltd. Basic Information, Wrist-mounted Dive Computer Manufacturing Base, Sales Area and Its Competitors

Table 129. Tabata Co., Ltd. Wrist-mounted Dive Computer Product Portfolios and Specifications

Table 130. Tabata Co., Ltd. Wrist-mounted Dive Computer Sales (K Units), Revenue (\$ Million), Price (US\$/Unit) and Gross Margin (2018-2023)

Table 131. Tabata Co., Ltd. Main Business

Table 132. Tabata Co., Ltd. Latest Developments



List Of Figures

LIST OF FIGURES

- Figure 1. Picture of Wrist-mounted Dive Computer
- Figure 2. Wrist-mounted Dive Computer Report Years Considered
- Figure 3. Research Objectives
- Figure 4. Research Methodology
- Figure 5. Research Process and Data Source
- Figure 6. Global Wrist-mounted Dive Computer Sales Growth Rate 2018-2029 (K Units)
- Figure 7. Global Wrist-mounted Dive Computer Revenue Growth Rate 2018-2029 (\$ Millions)
- Figure 8. Wrist-mounted Dive Computer Sales by Region (2018, 2022 & 2029) & (\$ Millions)
- Figure 9. Product Picture of Backlit Display
- Figure 10. Product Picture of Non-backlit Display
- Figure 11. Global Wrist-mounted Dive Computer Sales Market Share by Type in 2022
- Figure 12. Global Wrist-mounted Dive Computer Revenue Market Share by Type (2018-2023)
- Figure 13. Wrist-mounted Dive Computer Consumed in Online Sales
- Figure 14. Global Wrist-mounted Dive Computer Market: Online Sales (2018-2023) & (K Units)
- Figure 15. Wrist-mounted Dive Computer Consumed in Offline Sales
- Figure 16. Global Wrist-mounted Dive Computer Market: Offline Sales (2018-2023) & (K Units)
- Figure 17. Global Wrist-mounted Dive Computer Sales Market Share by Application (2022)
- Figure 18. Global Wrist-mounted Dive Computer Revenue Market Share by Application in 2022
- Figure 19. Wrist-mounted Dive Computer Sales Market by Company in 2022 (K Units)
- Figure 20. Global Wrist-mounted Dive Computer Sales Market Share by Company in 2022
- Figure 21. Wrist-mounted Dive Computer Revenue Market by Company in 2022 (\$ Million)
- Figure 22. Global Wrist-mounted Dive Computer Revenue Market Share by Company in 2022
- Figure 23. Global Wrist-mounted Dive Computer Sales Market Share by Geographic Region (2018-2023)
- Figure 24. Global Wrist-mounted Dive Computer Revenue Market Share by Geographic



- Region in 2022
- Figure 25. Americas Wrist-mounted Dive Computer Sales 2018-2023 (K Units)
- Figure 26. Americas Wrist-mounted Dive Computer Revenue 2018-2023 (\$ Millions)
- Figure 27. APAC Wrist-mounted Dive Computer Sales 2018-2023 (K Units)
- Figure 28. APAC Wrist-mounted Dive Computer Revenue 2018-2023 (\$ Millions)
- Figure 29. Europe Wrist-mounted Dive Computer Sales 2018-2023 (K Units)
- Figure 30. Europe Wrist-mounted Dive Computer Revenue 2018-2023 (\$ Millions)
- Figure 31. Middle East & Africa Wrist-mounted Dive Computer Sales 2018-2023 (K Units)
- Figure 32. Middle East & Africa Wrist-mounted Dive Computer Revenue 2018-2023 (\$ Millions)
- Figure 33. Americas Wrist-mounted Dive Computer Sales Market Share by Country in 2022
- Figure 34. Americas Wrist-mounted Dive Computer Revenue Market Share by Country in 2022
- Figure 35. Americas Wrist-mounted Dive Computer Sales Market Share by Type (2018-2023)
- Figure 36. Americas Wrist-mounted Dive Computer Sales Market Share by Application (2018-2023)
- Figure 37. United States Wrist-mounted Dive Computer Revenue Growth 2018-2023 (\$ Millions)
- Figure 38. Canada Wrist-mounted Dive Computer Revenue Growth 2018-2023 (\$ Millions)
- Figure 39. Mexico Wrist-mounted Dive Computer Revenue Growth 2018-2023 (\$ Millions)
- Figure 40. Brazil Wrist-mounted Dive Computer Revenue Growth 2018-2023 (\$ Millions)
- Figure 41. APAC Wrist-mounted Dive Computer Sales Market Share by Region in 2022
- Figure 42. APAC Wrist-mounted Dive Computer Revenue Market Share by Regions in 2022
- Figure 43. APAC Wrist-mounted Dive Computer Sales Market Share by Type (2018-2023)
- Figure 44. APAC Wrist-mounted Dive Computer Sales Market Share by Application (2018-2023)
- Figure 45. China Wrist-mounted Dive Computer Revenue Growth 2018-2023 (\$ Millions)
- Figure 46. Japan Wrist-mounted Dive Computer Revenue Growth 2018-2023 (\$ Millions)
- Figure 47. South Korea Wrist-mounted Dive Computer Revenue Growth 2018-2023 (\$ Millions)



- Figure 48. Southeast Asia Wrist-mounted Dive Computer Revenue Growth 2018-2023 (\$ Millions)
- Figure 49. India Wrist-mounted Dive Computer Revenue Growth 2018-2023 (\$ Millions)
- Figure 50. Australia Wrist-mounted Dive Computer Revenue Growth 2018-2023 (\$ Millions)
- Figure 51. China Taiwan Wrist-mounted Dive Computer Revenue Growth 2018-2023 (\$ Millions)
- Figure 52. Europe Wrist-mounted Dive Computer Sales Market Share by Country in 2022
- Figure 53. Europe Wrist-mounted Dive Computer Revenue Market Share by Country in 2022
- Figure 54. Europe Wrist-mounted Dive Computer Sales Market Share by Type (2018-2023)
- Figure 55. Europe Wrist-mounted Dive Computer Sales Market Share by Application (2018-2023)
- Figure 56. Germany Wrist-mounted Dive Computer Revenue Growth 2018-2023 (\$ Millions)
- Figure 57. France Wrist-mounted Dive Computer Revenue Growth 2018-2023 (\$ Millions)
- Figure 58. UK Wrist-mounted Dive Computer Revenue Growth 2018-2023 (\$ Millions)
- Figure 59. Italy Wrist-mounted Dive Computer Revenue Growth 2018-2023 (\$ Millions)
- Figure 60. Russia Wrist-mounted Dive Computer Revenue Growth 2018-2023 (\$ Millions)
- Figure 61. Middle East & Africa Wrist-mounted Dive Computer Sales Market Share by Country in 2022
- Figure 62. Middle East & Africa Wrist-mounted Dive Computer Revenue Market Share by Country in 2022
- Figure 63. Middle East & Africa Wrist-mounted Dive Computer Sales Market Share by Type (2018-2023)
- Figure 64. Middle East & Africa Wrist-mounted Dive Computer Sales Market Share by Application (2018-2023)
- Figure 65. Egypt Wrist-mounted Dive Computer Revenue Growth 2018-2023 (\$ Millions)
- Figure 66. South Africa Wrist-mounted Dive Computer Revenue Growth 2018-2023 (\$ Millions)
- Figure 67. Israel Wrist-mounted Dive Computer Revenue Growth 2018-2023 (\$ Millions)
- Figure 68. Turkey Wrist-mounted Dive Computer Revenue Growth 2018-2023 (\$ Millions)
- Figure 69. GCC Country Wrist-mounted Dive Computer Revenue Growth 2018-2023 (\$



Millions)

- Figure 70. Manufacturing Cost Structure Analysis of Wrist-mounted Dive Computer in 2022
- Figure 71. Manufacturing Process Analysis of Wrist-mounted Dive Computer
- Figure 72. Industry Chain Structure of Wrist-mounted Dive Computer
- Figure 73. Channels of Distribution
- Figure 74. Global Wrist-mounted Dive Computer Sales Market Forecast by Region (2024-2029)
- Figure 75. Global Wrist-mounted Dive Computer Revenue Market Share Forecast by Region (2024-2029)
- Figure 76. Global Wrist-mounted Dive Computer Sales Market Share Forecast by Type (2024-2029)
- Figure 77. Global Wrist-mounted Dive Computer Revenue Market Share Forecast by Type (2024-2029)
- Figure 78. Global Wrist-mounted Dive Computer Sales Market Share Forecast by Application (2024-2029)
- Figure 79. Global Wrist-mounted Dive Computer Revenue Market Share Forecast by Application (2024-2029)



I would like to order

Product name: Global Wrist-mounted Dive Computer Market Growth 2023-2029

Product link: https://marketpublishers.com/r/G1898DD58273EN.html

Price: US\$ 3,660.00 (Single User License / Electronic Delivery)

If you want to order Corporate License or Hard Copy, please, contact our Customer

Service:

info@marketpublishers.com

Payment

To pay by Credit Card (Visa, MasterCard, American Express, PayPal), please, click button on product page https://marketpublishers.com/r/G1898DD58273EN.html

To pay by Wire Transfer, please, fill in your contact details in the form below:

First name:	
Last name:	
Email:	
Company:	
Address:	
City:	
Zip code:	
Country:	
Tel:	
Fax:	
Your message:	
	**All fields are required
	Custumer signature

Please, note that by ordering from marketpublishers.com you are agreeing to our Terms & Conditions at https://marketpublishers.com/docs/terms.html

To place an order via fax simply print this form, fill in the information below and fax the completed form to +44 20 7900 3970