

# Global Windshield Snow Brushes Market Growth 2024-2030

https://marketpublishers.com/r/GF0CB70AAD73EN.html

Date: February 2024

Pages: 118

Price: US\$ 3,660.00 (Single User License)

ID: GF0CB70AAD73EN

#### **Abstracts**

The report requires updating with new data and is sent in 48 hours after order is placed.

According to our LPI (LP Information) latest study, the global Windshield Snow Brushes market size was valued at US\$ million in 2023. With growing demand in downstream market, the Windshield Snow Brushes is forecast to a readjusted size of US\$ million by 2030 with a CAGR of % during review period.

The research report highlights the growth potential of the global Windshield Snow Brushes market. Windshield Snow Brushes are expected to show stable growth in the future market. However, product differentiation, reducing costs, and supply chain optimization remain crucial for the widespread adoption of Windshield Snow Brushes. Market players need to invest in research and development, forge strategic partnerships, and align their offerings with evolving consumer preferences to capitalize on the immense opportunities presented by the Windshield Snow Brushes market.

Windshield Snow Brush is a car cleaning tool to remove the snow covering the car.

#### Key Features:

The report on Windshield Snow Brushes market reflects various aspects and provide valuable insights into the industry.

Market Size and Growth: The research report provide an overview of the current size and growth of the Windshield Snow Brushes market. It may include historical data, market segmentation by Type (e.g., Fixed, Adjustable), and regional breakdowns.



Market Drivers and Challenges: The report can identify and analyse the factors driving the growth of the Windshield Snow Brushes market, such as government regulations, environmental concerns, technological advancements, and changing consumer preferences. It can also highlight the challenges faced by the industry, including infrastructure limitations, range anxiety, and high upfront costs.

Competitive Landscape: The research report provides analysis of the competitive landscape within the Windshield Snow Brushes market. It includes profiles of key players, their market share, strategies, and product offerings. The report can also highlight emerging players and their potential impact on the market.

Technological Developments: The research report can delve into the latest technological developments in the Windshield Snow Brushes industry. This include advancements in Windshield Snow Brushes technology, Windshield Snow Brushes new entrants, Windshield Snow Brushes new investment, and other innovations that are shaping the future of Windshield Snow Brushes.

Downstream Procumbent Preference: The report can shed light on customer procumbent behaviour and adoption trends in the Windshield Snow Brushes market. It includes factors influencing customer 'purchasing decisions, preferences for Windshield Snow Brushes product.

Government Policies and Incentives: The research report analyse the impact of government policies and incentives on the Windshield Snow Brushes market. This may include an assessment of regulatory frameworks, subsidies, tax incentives, and other measures aimed at promoting Windshield Snow Brushes market. The report also evaluates the effectiveness of these policies in driving market growth.

Environmental Impact and Sustainability: The research report assess the environmental impact and sustainability aspects of the Windshield Snow Brushes market.

Market Forecasts and Future Outlook: Based on the analysis conducted, the research report provide market forecasts and outlook for the Windshield Snow Brushes industry. This includes projections of market size, growth rates, regional trends, and predictions on technological advancements and policy developments.

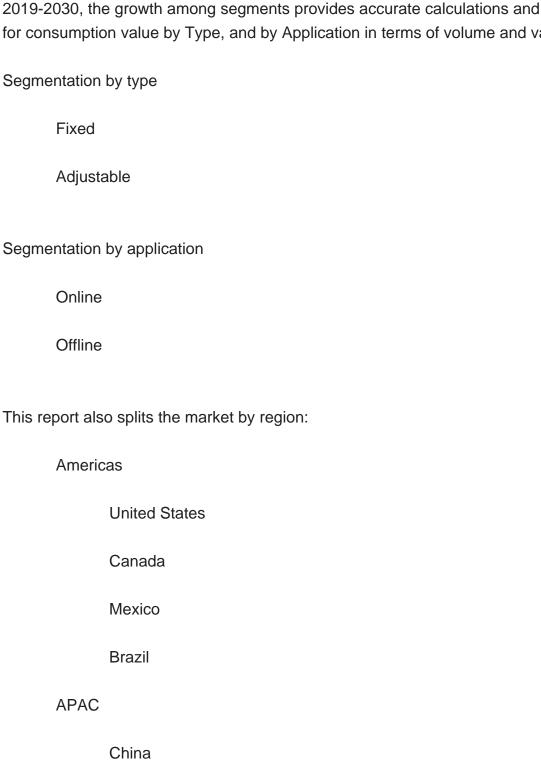
Recommendations and Opportunities: The report conclude with recommendations for industry stakeholders, policymakers, and investors. It highlights potential opportunities for market players to capitalize on emerging trends, overcome challenges, and



contribute to the growth and development of the Windshield Snow Brushes market.

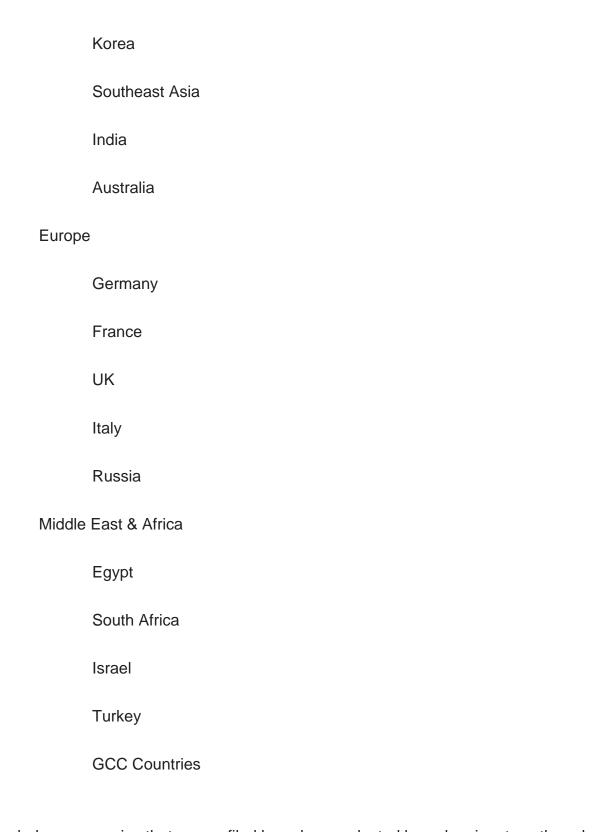
Market Segmentation:

Windshield Snow Brushes market is split by Type and by Application. For the period 2019-2030, the growth among segments provides accurate calculations and forecasts for consumption value by Type, and by Application in terms of volume and value.



Japan

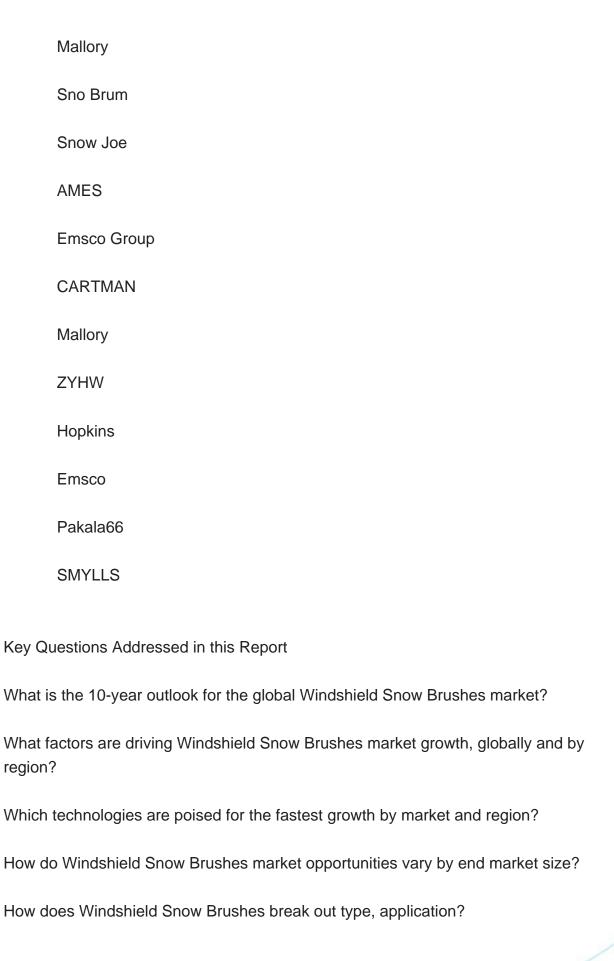




The below companies that are profiled have been selected based on inputs gathered from primary experts and analyzing the company's coverage, product portfolio, its market penetration.

Subzero







#### **Contents**

#### 1 SCOPE OF THE REPORT

- 1.1 Market Introduction
- 1.2 Years Considered
- 1.3 Research Objectives
- 1.4 Market Research Methodology
- 1.5 Research Process and Data Source
- 1.6 Economic Indicators
- 1.7 Currency Considered
- 1.8 Market Estimation Caveats

#### **2 EXECUTIVE SUMMARY**

- 2.1 World Market Overview
  - 2.1.1 Global Windshield Snow Brushes Annual Sales 2019-2030
- 2.1.2 World Current & Future Analysis for Windshield Snow Brushes by Geographic Region, 2019, 2023 & 2030
- 2.1.3 World Current & Future Analysis for Windshield Snow Brushes by Country/Region, 2019, 2023 & 2030
- 2.2 Windshield Snow Brushes Segment by Type
  - 2.2.1 Fixed
  - 2.2.2 Adjustable
- 2.3 Windshield Snow Brushes Sales by Type
  - 2.3.1 Global Windshield Snow Brushes Sales Market Share by Type (2019-2024)
- 2.3.2 Global Windshield Snow Brushes Revenue and Market Share by Type (2019-2024)
- 2.3.3 Global Windshield Snow Brushes Sale Price by Type (2019-2024)
- 2.4 Windshield Snow Brushes Segment by Application
  - 2.4.1 Online
  - 2.4.2 Offline
- 2.5 Windshield Snow Brushes Sales by Application
  - 2.5.1 Global Windshield Snow Brushes Sale Market Share by Application (2019-2024)
- 2.5.2 Global Windshield Snow Brushes Revenue and Market Share by Application (2019-2024)
  - 2.5.3 Global Windshield Snow Brushes Sale Price by Application (2019-2024)

#### **3 GLOBAL WINDSHIELD SNOW BRUSHES BY COMPANY**



- 3.1 Global Windshield Snow Brushes Breakdown Data by Company
  - 3.1.1 Global Windshield Snow Brushes Annual Sales by Company (2019-2024)
  - 3.1.2 Global Windshield Snow Brushes Sales Market Share by Company (2019-2024)
- 3.2 Global Windshield Snow Brushes Annual Revenue by Company (2019-2024)
  - 3.2.1 Global Windshield Snow Brushes Revenue by Company (2019-2024)
- 3.2.2 Global Windshield Snow Brushes Revenue Market Share by Company (2019-2024)
- 3.3 Global Windshield Snow Brushes Sale Price by Company
- 3.4 Key Manufacturers Windshield Snow Brushes Producing Area Distribution, Sales Area, Product Type
  - 3.4.1 Key Manufacturers Windshield Snow Brushes Product Location Distribution
- 3.4.2 Players Windshield Snow Brushes Products Offered
- 3.5 Market Concentration Rate Analysis
  - 3.5.1 Competition Landscape Analysis
  - 3.5.2 Concentration Ratio (CR3, CR5 and CR10) & (2019-2024)
- 3.6 New Products and Potential Entrants
- 3.7 Mergers & Acquisitions, Expansion

# 4 WORLD HISTORIC REVIEW FOR WINDSHIELD SNOW BRUSHES BY GEOGRAPHIC REGION

- 4.1 World Historic Windshield Snow Brushes Market Size by Geographic Region (2019-2024)
- 4.1.1 Global Windshield Snow Brushes Annual Sales by Geographic Region (2019-2024)
- 4.1.2 Global Windshield Snow Brushes Annual Revenue by Geographic Region (2019-2024)
- 4.2 World Historic Windshield Snow Brushes Market Size by Country/Region (2019-2024)
  - 4.2.1 Global Windshield Snow Brushes Annual Sales by Country/Region (2019-2024)
- 4.2.2 Global Windshield Snow Brushes Annual Revenue by Country/Region (2019-2024)
- 4.3 Americas Windshield Snow Brushes Sales Growth
- 4.4 APAC Windshield Snow Brushes Sales Growth
- 4.5 Europe Windshield Snow Brushes Sales Growth
- 4.6 Middle East & Africa Windshield Snow Brushes Sales Growth

#### **5 AMERICAS**



- 5.1 Americas Windshield Snow Brushes Sales by Country
  - 5.1.1 Americas Windshield Snow Brushes Sales by Country (2019-2024)
  - 5.1.2 Americas Windshield Snow Brushes Revenue by Country (2019-2024)
- 5.2 Americas Windshield Snow Brushes Sales by Type
- 5.3 Americas Windshield Snow Brushes Sales by Application
- 5.4 United States
- 5.5 Canada
- 5.6 Mexico
- 5.7 Brazil

#### 6 APAC

- 6.1 APAC Windshield Snow Brushes Sales by Region
- 6.1.1 APAC Windshield Snow Brushes Sales by Region (2019-2024)
- 6.1.2 APAC Windshield Snow Brushes Revenue by Region (2019-2024)
- 6.2 APAC Windshield Snow Brushes Sales by Type
- 6.3 APAC Windshield Snow Brushes Sales by Application
- 6.4 China
- 6.5 Japan
- 6.6 South Korea
- 6.7 Southeast Asia
- 6.8 India
- 6.9 Australia
- 6.10 China Taiwan

#### **7 EUROPE**

- 7.1 Europe Windshield Snow Brushes by Country
- 7.1.1 Europe Windshield Snow Brushes Sales by Country (2019-2024)
- 7.1.2 Europe Windshield Snow Brushes Revenue by Country (2019-2024)
- 7.2 Europe Windshield Snow Brushes Sales by Type
- 7.3 Europe Windshield Snow Brushes Sales by Application
- 7.4 Germany
- 7.5 France
- 7.6 UK
- 7.7 Italy
- 7.8 Russia



#### **8 MIDDLE EAST & AFRICA**

- 8.1 Middle East & Africa Windshield Snow Brushes by Country
  - 8.1.1 Middle East & Africa Windshield Snow Brushes Sales by Country (2019-2024)
- 8.1.2 Middle East & Africa Windshield Snow Brushes Revenue by Country (2019-2024)
- 8.2 Middle East & Africa Windshield Snow Brushes Sales by Type
- 8.3 Middle East & Africa Windshield Snow Brushes Sales by Application
- 8.4 Egypt
- 8.5 South Africa
- 8.6 Israel
- 8.7 Turkey
- 8.8 GCC Countries

#### 9 MARKET DRIVERS, CHALLENGES AND TRENDS

- 9.1 Market Drivers & Growth Opportunities
- 9.2 Market Challenges & Risks
- 9.3 Industry Trends

#### 10 MANUFACTURING COST STRUCTURE ANALYSIS

- 10.1 Raw Material and Suppliers
- 10.2 Manufacturing Cost Structure Analysis of Windshield Snow Brushes
- 10.3 Manufacturing Process Analysis of Windshield Snow Brushes
- 10.4 Industry Chain Structure of Windshield Snow Brushes

#### 11 MARKETING, DISTRIBUTORS AND CUSTOMER

- 11.1 Sales Channel
  - 11.1.1 Direct Channels
  - 11.1.2 Indirect Channels
- 11.2 Windshield Snow Brushes Distributors
- 11.3 Windshield Snow Brushes Customer

# 12 WORLD FORECAST REVIEW FOR WINDSHIELD SNOW BRUSHES BY GEOGRAPHIC REGION

12.1 Global Windshield Snow Brushes Market Size Forecast by Region



- 12.1.1 Global Windshield Snow Brushes Forecast by Region (2025-2030)
- 12.1.2 Global Windshield Snow Brushes Annual Revenue Forecast by Region (2025-2030)
- 12.2 Americas Forecast by Country
- 12.3 APAC Forecast by Region
- 12.4 Europe Forecast by Country
- 12.5 Middle East & Africa Forecast by Country
- 12.6 Global Windshield Snow Brushes Forecast by Type
- 12.7 Global Windshield Snow Brushes Forecast by Application

#### 13 KEY PLAYERS ANALYSIS

- 13.1 Subzero
  - 13.1.1 Subzero Company Information
  - 13.1.2 Subzero Windshield Snow Brushes Product Portfolios and Specifications
- 13.1.3 Subzero Windshield Snow Brushes Sales, Revenue, Price and Gross Margin (2019-2024)
  - 13.1.4 Subzero Main Business Overview
  - 13.1.5 Subzero Latest Developments
- 13.2 Mallory
  - 13.2.1 Mallory Company Information
  - 13.2.2 Mallory Windshield Snow Brushes Product Portfolios and Specifications
- 13.2.3 Mallory Windshield Snow Brushes Sales, Revenue, Price and Gross Margin (2019-2024)
  - 13.2.4 Mallory Main Business Overview
  - 13.2.5 Mallory Latest Developments
- 13.3 Sno Brum
  - 13.3.1 Sno Brum Company Information
  - 13.3.2 Sno Brum Windshield Snow Brushes Product Portfolios and Specifications
- 13.3.3 Sno Brum Windshield Snow Brushes Sales, Revenue, Price and Gross Margin (2019-2024)
  - 13.3.4 Sno Brum Main Business Overview
  - 13.3.5 Sno Brum Latest Developments
- 13.4 Snow Joe
  - 13.4.1 Snow Joe Company Information
  - 13.4.2 Snow Joe Windshield Snow Brushes Product Portfolios and Specifications
- 13.4.3 Snow Joe Windshield Snow Brushes Sales, Revenue, Price and Gross Margin (2019-2024)
  - 13.4.4 Snow Joe Main Business Overview



- 13.4.5 Snow Joe Latest Developments
- 13.5 AMES
  - 13.5.1 AMES Company Information
  - 13.5.2 AMES Windshield Snow Brushes Product Portfolios and Specifications
- 13.5.3 AMES Windshield Snow Brushes Sales, Revenue, Price and Gross Margin (2019-2024)
  - 13.5.4 AMES Main Business Overview
  - 13.5.5 AMES Latest Developments
- 13.6 Emsco Group
  - 13.6.1 Emsco Group Company Information
  - 13.6.2 Emsco Group Windshield Snow Brushes Product Portfolios and Specifications
- 13.6.3 Emsco Group Windshield Snow Brushes Sales, Revenue, Price and Gross Margin (2019-2024)
  - 13.6.4 Emsco Group Main Business Overview
  - 13.6.5 Emsco Group Latest Developments
- 13.7 CARTMAN
  - 13.7.1 CARTMAN Company Information
  - 13.7.2 CARTMAN Windshield Snow Brushes Product Portfolios and Specifications
- 13.7.3 CARTMAN Windshield Snow Brushes Sales, Revenue, Price and Gross Margin (2019-2024)
  - 13.7.4 CARTMAN Main Business Overview
  - 13.7.5 CARTMAN Latest Developments
- 13.8 Mallory
  - 13.8.1 Mallory Company Information
  - 13.8.2 Mallory Windshield Snow Brushes Product Portfolios and Specifications
- 13.8.3 Mallory Windshield Snow Brushes Sales, Revenue, Price and Gross Margin (2019-2024)
  - 13.8.4 Mallory Main Business Overview
  - 13.8.5 Mallory Latest Developments
- 13.9 ZYHW
  - 13.9.1 ZYHW Company Information
  - 13.9.2 ZYHW Windshield Snow Brushes Product Portfolios and Specifications
- 13.9.3 ZYHW Windshield Snow Brushes Sales, Revenue, Price and Gross Margin (2019-2024)
  - 13.9.4 ZYHW Main Business Overview
  - 13.9.5 ZYHW Latest Developments
- 13.10 Hopkins
  - 13.10.1 Hopkins Company Information
  - 13.10.2 Hopkins Windshield Snow Brushes Product Portfolios and Specifications



- 13.10.3 Hopkins Windshield Snow Brushes Sales, Revenue, Price and Gross Margin (2019-2024)
  - 13.10.4 Hopkins Main Business Overview
  - 13.10.5 Hopkins Latest Developments
- 13.11 Emsco
  - 13.11.1 Emsco Company Information
  - 13.11.2 Emsco Windshield Snow Brushes Product Portfolios and Specifications
- 13.11.3 Emsco Windshield Snow Brushes Sales, Revenue, Price and Gross Margin (2019-2024)
  - 13.11.4 Emsco Main Business Overview
  - 13.11.5 Emsco Latest Developments
- 13.12 Pakala66
  - 13.12.1 Pakala66 Company Information
- 13.12.2 Pakala66 Windshield Snow Brushes Product Portfolios and Specifications
- 13.12.3 Pakala66 Windshield Snow Brushes Sales, Revenue, Price and Gross Margin (2019-2024)
  - 13.12.4 Pakala66 Main Business Overview
  - 13.12.5 Pakala66 Latest Developments
- 13.13 SMYLLS
  - 13.13.1 SMYLLS Company Information
  - 13.13.2 SMYLLS Windshield Snow Brushes Product Portfolios and Specifications
- 13.13.3 SMYLLS Windshield Snow Brushes Sales, Revenue, Price and Gross Margin (2019-2024)
  - 13.13.4 SMYLLS Main Business Overview
  - 13.13.5 SMYLLS Latest Developments

#### 14 RESEARCH FINDINGS AND CONCLUSION



#### **List Of Tables**

#### LIST OF TABLES

- Table 1. Windshield Snow Brushes Annual Sales CAGR by Geographic Region (2019, 2023 & 2030) & (\$ millions)
- Table 2. Windshield Snow Brushes Annual Sales CAGR by Country/Region (2019, 2023 & 2030) & (\$ millions)
- Table 3. Major Players of Fixed
- Table 4. Major Players of Adjustable
- Table 5. Global Windshield Snow Brushes Sales by Type (2019-2024) & (Units)
- Table 6. Global Windshield Snow Brushes Sales Market Share by Type (2019-2024)
- Table 7. Global Windshield Snow Brushes Revenue by Type (2019-2024) & (\$ million)
- Table 8. Global Windshield Snow Brushes Revenue Market Share by Type (2019-2024)
- Table 9. Global Windshield Snow Brushes Sale Price by Type (2019-2024) & (USD/Unit)
- Table 10. Global Windshield Snow Brushes Sales by Application (2019-2024) & (Units)
- Table 11. Global Windshield Snow Brushes Sales Market Share by Application (2019-2024)
- Table 12. Global Windshield Snow Brushes Revenue by Application (2019-2024)
- Table 13. Global Windshield Snow Brushes Revenue Market Share by Application (2019-2024)
- Table 14. Global Windshield Snow Brushes Sale Price by Application (2019-2024) & (USD/Unit)
- Table 15. Global Windshield Snow Brushes Sales by Company (2019-2024) & (Units)
- Table 16. Global Windshield Snow Brushes Sales Market Share by Company (2019-2024)
- Table 17. Global Windshield Snow Brushes Revenue by Company (2019-2024) (\$ Millions)
- Table 18. Global Windshield Snow Brushes Revenue Market Share by Company (2019-2024)
- Table 19. Global Windshield Snow Brushes Sale Price by Company (2019-2024) & (USD/Unit)
- Table 20. Key Manufacturers Windshield Snow Brushes Producing Area Distribution and Sales Area
- Table 21. Players Windshield Snow Brushes Products Offered
- Table 22. Windshield Snow Brushes Concentration Ratio (CR3, CR5 and CR10) & (2019-2024)
- Table 23. New Products and Potential Entrants



- Table 24. Mergers & Acquisitions, Expansion
- Table 25. Global Windshield Snow Brushes Sales by Geographic Region (2019-2024) & (Units)
- Table 26. Global Windshield Snow Brushes Sales Market Share Geographic Region (2019-2024)
- Table 27. Global Windshield Snow Brushes Revenue by Geographic Region (2019-2024) & (\$ millions)
- Table 28. Global Windshield Snow Brushes Revenue Market Share by Geographic Region (2019-2024)
- Table 29. Global Windshield Snow Brushes Sales by Country/Region (2019-2024) & (Units)
- Table 30. Global Windshield Snow Brushes Sales Market Share by Country/Region (2019-2024)
- Table 31. Global Windshield Snow Brushes Revenue by Country/Region (2019-2024) & (\$ millions)
- Table 32. Global Windshield Snow Brushes Revenue Market Share by Country/Region (2019-2024)
- Table 33. Americas Windshield Snow Brushes Sales by Country (2019-2024) & (Units)
- Table 34. Americas Windshield Snow Brushes Sales Market Share by Country (2019-2024)
- Table 35. Americas Windshield Snow Brushes Revenue by Country (2019-2024) & (\$ Millions)
- Table 36. Americas Windshield Snow Brushes Revenue Market Share by Country (2019-2024)
- Table 37. Americas Windshield Snow Brushes Sales by Type (2019-2024) & (Units)
- Table 38. Americas Windshield Snow Brushes Sales by Application (2019-2024) & (Units)
- Table 39. APAC Windshield Snow Brushes Sales by Region (2019-2024) & (Units)
- Table 40. APAC Windshield Snow Brushes Sales Market Share by Region (2019-2024)
- Table 41. APAC Windshield Snow Brushes Revenue by Region (2019-2024) & (\$ Millions)
- Table 42. APAC Windshield Snow Brushes Revenue Market Share by Region (2019-2024)
- Table 43. APAC Windshield Snow Brushes Sales by Type (2019-2024) & (Units)
- Table 44. APAC Windshield Snow Brushes Sales by Application (2019-2024) & (Units)
- Table 45. Europe Windshield Snow Brushes Sales by Country (2019-2024) & (Units)
- Table 46. Europe Windshield Snow Brushes Sales Market Share by Country (2019-2024)
- Table 47. Europe Windshield Snow Brushes Revenue by Country (2019-2024) & (\$



Millions)

Table 48. Europe Windshield Snow Brushes Revenue Market Share by Country (2019-2024)

Table 49. Europe Windshield Snow Brushes Sales by Type (2019-2024) & (Units)

Table 50. Europe Windshield Snow Brushes Sales by Application (2019-2024) & (Units)

Table 51. Middle East & Africa Windshield Snow Brushes Sales by Country (2019-2024) & (Units)

Table 52. Middle East & Africa Windshield Snow Brushes Sales Market Share by Country (2019-2024)

Table 53. Middle East & Africa Windshield Snow Brushes Revenue by Country (2019-2024) & (\$ Millions)

Table 54. Middle East & Africa Windshield Snow Brushes Revenue Market Share by Country (2019-2024)

Table 55. Middle East & Africa Windshield Snow Brushes Sales by Type (2019-2024) & (Units)

Table 56. Middle East & Africa Windshield Snow Brushes Sales by Application (2019-2024) & (Units)

Table 57. Key Market Drivers & Growth Opportunities of Windshield Snow Brushes

Table 58. Key Market Challenges & Risks of Windshield Snow Brushes

Table 59. Key Industry Trends of Windshield Snow Brushes

Table 60. Windshield Snow Brushes Raw Material

Table 61. Key Suppliers of Raw Materials

Table 62. Windshield Snow Brushes Distributors List

Table 63. Windshield Snow Brushes Customer List

Table 64. Global Windshield Snow Brushes Sales Forecast by Region (2025-2030) & (Units)

Table 65. Global Windshield Snow Brushes Revenue Forecast by Region (2025-2030) & (\$ millions)

Table 66. Americas Windshield Snow Brushes Sales Forecast by Country (2025-2030) & (Units)

Table 67. Americas Windshield Snow Brushes Revenue Forecast by Country (2025-2030) & (\$ millions)

Table 68. APAC Windshield Snow Brushes Sales Forecast by Region (2025-2030) & (Units)

Table 69. APAC Windshield Snow Brushes Revenue Forecast by Region (2025-2030) & (\$ millions)

Table 70. Europe Windshield Snow Brushes Sales Forecast by Country (2025-2030) & (Units)

Table 71. Europe Windshield Snow Brushes Revenue Forecast by Country (2025-2030)



& (\$ millions)

Table 72. Middle East & Africa Windshield Snow Brushes Sales Forecast by Country (2025-2030) & (Units)

Table 73. Middle East & Africa Windshield Snow Brushes Revenue Forecast by Country (2025-2030) & (\$ millions)

Table 74. Global Windshield Snow Brushes Sales Forecast by Type (2025-2030) & (Units)

Table 75. Global Windshield Snow Brushes Revenue Forecast by Type (2025-2030) & (\$ Millions)

Table 76. Global Windshield Snow Brushes Sales Forecast by Application (2025-2030) & (Units)

Table 77. Global Windshield Snow Brushes Revenue Forecast by Application (2025-2030) & (\$ Millions)

Table 78. Subzero Basic Information, Windshield Snow Brushes Manufacturing Base, Sales Area and Its Competitors

Table 79. Subzero Windshield Snow Brushes Product Portfolios and Specifications

Table 80. Subzero Windshield Snow Brushes Sales (Units), Revenue (\$ Million), Price (USD/Unit) and Gross Margin (2019-2024)

Table 81. Subzero Main Business

Table 82. Subzero Latest Developments

Table 83. Mallory Basic Information, Windshield Snow Brushes Manufacturing Base, Sales Area and Its Competitors

Table 84. Mallory Windshield Snow Brushes Product Portfolios and Specifications

Table 85. Mallory Windshield Snow Brushes Sales (Units), Revenue (\$ Million), Price (USD/Unit) and Gross Margin (2019-2024)

Table 86. Mallory Main Business

Table 87. Mallory Latest Developments

Table 88. Sno Brum Basic Information, Windshield Snow Brushes Manufacturing Base, Sales Area and Its Competitors

Table 89. Sno Brum Windshield Snow Brushes Product Portfolios and Specifications

Table 90. Sno Brum Windshield Snow Brushes Sales (Units), Revenue (\$ Million), Price (USD/Unit) and Gross Margin (2019-2024)

Table 91. Sno Brum Main Business

Table 92. Sno Brum Latest Developments

Table 93. Snow Joe Basic Information, Windshield Snow Brushes Manufacturing Base, Sales Area and Its Competitors

Table 94. Snow Joe Windshield Snow Brushes Product Portfolios and Specifications

Table 95. Snow Joe Windshield Snow Brushes Sales (Units), Revenue (\$ Million), Price (USD/Unit) and Gross Margin (2019-2024)



Table 96. Snow Joe Main Business

Table 97. Snow Joe Latest Developments

Table 98. AMES Basic Information, Windshield Snow Brushes Manufacturing Base,

Sales Area and Its Competitors

Table 99. AMES Windshield Snow Brushes Product Portfolios and Specifications

Table 100. AMES Windshield Snow Brushes Sales (Units), Revenue (\$ Million), Price

(USD/Unit) and Gross Margin (2019-2024)

Table 101. AMES Main Business

Table 102. AMES Latest Developments

Table 103. Emsco Group Basic Information, Windshield Snow Brushes Manufacturing

Base, Sales Area and Its Competitors

Table 104. Emsco Group Windshield Snow Brushes Product Portfolios and

Specifications

Table 105. Emsco Group Windshield Snow Brushes Sales (Units), Revenue (\$ Million),

Price (USD/Unit) and Gross Margin (2019-2024)

Table 106. Emsco Group Main Business

Table 107. Emsco Group Latest Developments

Table 108. CARTMAN Basic Information, Windshield Snow Brushes Manufacturing

Base, Sales Area and Its Competitors

Table 109. CARTMAN Windshield Snow Brushes Product Portfolios and Specifications

Table 110. CARTMAN Windshield Snow Brushes Sales (Units), Revenue (\$ Million),

Price (USD/Unit) and Gross Margin (2019-2024)

Table 111. CARTMAN Main Business

Table 112. CARTMAN Latest Developments

Table 113. Mallory Basic Information, Windshield Snow Brushes Manufacturing Base,

Sales Area and Its Competitors

Table 114. Mallory Windshield Snow Brushes Product Portfolios and Specifications

Table 115. Mallory Windshield Snow Brushes Sales (Units), Revenue (\$ Million), Price

(USD/Unit) and Gross Margin (2019-2024)

Table 116. Mallory Main Business

Table 117. Mallory Latest Developments

Table 118. ZYHW Basic Information, Windshield Snow Brushes Manufacturing Base,

Sales Area and Its Competitors

Table 119. ZYHW Windshield Snow Brushes Product Portfolios and Specifications

Table 120. ZYHW Windshield Snow Brushes Sales (Units), Revenue (\$ Million), Price

(USD/Unit) and Gross Margin (2019-2024)

Table 121. ZYHW Main Business

Table 122. ZYHW Latest Developments

Table 123. Hopkins Basic Information, Windshield Snow Brushes Manufacturing Base,



Sales Area and Its Competitors

Table 124. Hopkins Windshield Snow Brushes Product Portfolios and Specifications

Table 125. Hopkins Windshield Snow Brushes Sales (Units), Revenue (\$ Million), Price

(USD/Unit) and Gross Margin (2019-2024)

Table 126. Hopkins Main Business

Table 127. Hopkins Latest Developments

Table 128. Emsco Basic Information, Windshield Snow Brushes Manufacturing Base,

Sales Area and Its Competitors

Table 129. Emsco Windshield Snow Brushes Product Portfolios and Specifications

Table 130. Emsco Windshield Snow Brushes Sales (Units), Revenue (\$ Million), Price

(USD/Unit) and Gross Margin (2019-2024)

Table 131. Emsco Main Business

Table 132. Emsco Latest Developments

Table 133. Pakala66 Basic Information, Windshield Snow Brushes Manufacturing Base,

Sales Area and Its Competitors

Table 134. Pakala66 Windshield Snow Brushes Product Portfolios and Specifications

Table 135. Pakala66 Windshield Snow Brushes Sales (Units), Revenue (\$ Million),

Price (USD/Unit) and Gross Margin (2019-2024)

Table 136. Pakala66 Main Business

Table 137. Pakala66 Latest Developments

Table 138. SMYLLS Basic Information, Windshield Snow Brushes Manufacturing Base,

Sales Area and Its Competitors

Table 139. SMYLLS Windshield Snow Brushes Product Portfolios and Specifications

Table 140. SMYLLS Windshield Snow Brushes Sales (Units), Revenue (\$ Million), Price

(USD/Unit) and Gross Margin (2019-2024)

Table 141. SMYLLS Main Business

Table 142. SMYLLS Latest Developments



### **List Of Figures**

#### **LIST OF FIGURES**

- Figure 1. Picture of Windshield Snow Brushes
- Figure 2. Windshield Snow Brushes Report Years Considered
- Figure 3. Research Objectives
- Figure 4. Research Methodology
- Figure 5. Research Process and Data Source
- Figure 6. Global Windshield Snow Brushes Sales Growth Rate 2019-2030 (Units)
- Figure 7. Global Windshield Snow Brushes Revenue Growth Rate 2019-2030 (\$ Millions)
- Figure 8. Windshield Snow Brushes Sales by Region (2019, 2023 & 2030) & (\$ Millions)
- Figure 9. Product Picture of Fixed
- Figure 10. Product Picture of Adjustable
- Figure 11. Global Windshield Snow Brushes Sales Market Share by Type in 2023
- Figure 12. Global Windshield Snow Brushes Revenue Market Share by Type (2019-2024)
- Figure 13. Windshield Snow Brushes Consumed in Online
- Figure 14. Global Windshield Snow Brushes Market: Online (2019-2024) & (Units)
- Figure 15. Windshield Snow Brushes Consumed in Offline
- Figure 16. Global Windshield Snow Brushes Market: Offline (2019-2024) & (Units)
- Figure 17. Global Windshield Snow Brushes Sales Market Share by Application (2023)
- Figure 18. Global Windshield Snow Brushes Revenue Market Share by Application in 2023
- Figure 19. Windshield Snow Brushes Sales Market by Company in 2023 (Units)
- Figure 20. Global Windshield Snow Brushes Sales Market Share by Company in 2023
- Figure 21. Windshield Snow Brushes Revenue Market by Company in 2023 (\$ Million)
- Figure 22. Global Windshield Snow Brushes Revenue Market Share by Company in 2023
- Figure 23. Global Windshield Snow Brushes Sales Market Share by Geographic Region (2019-2024)
- Figure 24. Global Windshield Snow Brushes Revenue Market Share by Geographic Region in 2023
- Figure 25. Americas Windshield Snow Brushes Sales 2019-2024 (Units)
- Figure 26. Americas Windshield Snow Brushes Revenue 2019-2024 (\$ Millions)
- Figure 27. APAC Windshield Snow Brushes Sales 2019-2024 (Units)
- Figure 28. APAC Windshield Snow Brushes Revenue 2019-2024 (\$ Millions)
- Figure 29. Europe Windshield Snow Brushes Sales 2019-2024 (Units)



- Figure 30. Europe Windshield Snow Brushes Revenue 2019-2024 (\$ Millions)
- Figure 31. Middle East & Africa Windshield Snow Brushes Sales 2019-2024 (Units)
- Figure 32. Middle East & Africa Windshield Snow Brushes Revenue 2019-2024 (\$ Millions)
- Figure 33. Americas Windshield Snow Brushes Sales Market Share by Country in 2023
- Figure 34. Americas Windshield Snow Brushes Revenue Market Share by Country in 2023
- Figure 35. Americas Windshield Snow Brushes Sales Market Share by Type (2019-2024)
- Figure 36. Americas Windshield Snow Brushes Sales Market Share by Application (2019-2024)
- Figure 37. United States Windshield Snow Brushes Revenue Growth 2019-2024 (\$ Millions)
- Figure 38. Canada Windshield Snow Brushes Revenue Growth 2019-2024 (\$ Millions)
- Figure 39. Mexico Windshield Snow Brushes Revenue Growth 2019-2024 (\$ Millions)
- Figure 40. Brazil Windshield Snow Brushes Revenue Growth 2019-2024 (\$ Millions)
- Figure 41. APAC Windshield Snow Brushes Sales Market Share by Region in 2023
- Figure 42. APAC Windshield Snow Brushes Revenue Market Share by Regions in 2023
- Figure 43. APAC Windshield Snow Brushes Sales Market Share by Type (2019-2024)
- Figure 44. APAC Windshield Snow Brushes Sales Market Share by Application (2019-2024)
- Figure 45. China Windshield Snow Brushes Revenue Growth 2019-2024 (\$ Millions)
- Figure 46. Japan Windshield Snow Brushes Revenue Growth 2019-2024 (\$ Millions)
- Figure 47. South Korea Windshield Snow Brushes Revenue Growth 2019-2024 (\$ Millions)
- Figure 48. Southeast Asia Windshield Snow Brushes Revenue Growth 2019-2024 (\$ Millions)
- Figure 49. India Windshield Snow Brushes Revenue Growth 2019-2024 (\$ Millions)
- Figure 50. Australia Windshield Snow Brushes Revenue Growth 2019-2024 (\$ Millions)
- Figure 51. China Taiwan Windshield Snow Brushes Revenue Growth 2019-2024 (\$ Millions)
- Figure 52. Europe Windshield Snow Brushes Sales Market Share by Country in 2023
- Figure 53. Europe Windshield Snow Brushes Revenue Market Share by Country in 2023
- Figure 54. Europe Windshield Snow Brushes Sales Market Share by Type (2019-2024)
- Figure 55. Europe Windshield Snow Brushes Sales Market Share by Application (2019-2024)
- Figure 56. Germany Windshield Snow Brushes Revenue Growth 2019-2024 (\$ Millions)
- Figure 57. France Windshield Snow Brushes Revenue Growth 2019-2024 (\$ Millions)



- Figure 58. UK Windshield Snow Brushes Revenue Growth 2019-2024 (\$ Millions)
- Figure 59. Italy Windshield Snow Brushes Revenue Growth 2019-2024 (\$ Millions)
- Figure 60. Russia Windshield Snow Brushes Revenue Growth 2019-2024 (\$ Millions)
- Figure 61. Middle East & Africa Windshield Snow Brushes Sales Market Share by Country in 2023
- Figure 62. Middle East & Africa Windshield Snow Brushes Revenue Market Share by Country in 2023
- Figure 63. Middle East & Africa Windshield Snow Brushes Sales Market Share by Type (2019-2024)
- Figure 64. Middle East & Africa Windshield Snow Brushes Sales Market Share by Application (2019-2024)
- Figure 65. Egypt Windshield Snow Brushes Revenue Growth 2019-2024 (\$ Millions)
- Figure 66. South Africa Windshield Snow Brushes Revenue Growth 2019-2024 (\$ Millions)
- Figure 67. Israel Windshield Snow Brushes Revenue Growth 2019-2024 (\$ Millions)
- Figure 68. Turkey Windshield Snow Brushes Revenue Growth 2019-2024 (\$ Millions)
- Figure 69. GCC Country Windshield Snow Brushes Revenue Growth 2019-2024 (\$ Millions)
- Figure 70. Manufacturing Cost Structure Analysis of Windshield Snow Brushes in 2023
- Figure 71. Manufacturing Process Analysis of Windshield Snow Brushes
- Figure 72. Industry Chain Structure of Windshield Snow Brushes
- Figure 73. Channels of Distribution
- Figure 74. Global Windshield Snow Brushes Sales Market Forecast by Region (2025-2030)
- Figure 75. Global Windshield Snow Brushes Revenue Market Share Forecast by Region (2025-2030)
- Figure 76. Global Windshield Snow Brushes Sales Market Share Forecast by Type (2025-2030)
- Figure 77. Global Windshield Snow Brushes Revenue Market Share Forecast by Type (2025-2030)
- Figure 78. Global Windshield Snow Brushes Sales Market Share Forecast by Application (2025-2030)
- Figure 79. Global Windshield Snow Brushes Revenue Market Share Forecast by Application (2025-2030)



#### I would like to order

Product name: Global Windshield Snow Brushes Market Growth 2024-2030

Product link: <a href="https://marketpublishers.com/r/GF0CB70AAD73EN.html">https://marketpublishers.com/r/GF0CB70AAD73EN.html</a>

Price: US\$ 3,660.00 (Single User License / Electronic Delivery)

If you want to order Corporate License or Hard Copy, please, contact our Customer

Service:

info@marketpublishers.com

### **Payment**

To pay by Credit Card (Visa, MasterCard, American Express, PayPal), please, click button on product page <a href="https://marketpublishers.com/r/GF0CB70AAD73EN.html">https://marketpublishers.com/r/GF0CB70AAD73EN.html</a>

To pay by Wire Transfer, please, fill in your contact details in the form below:

First name:	
Last name:	
Email:	
Company:	
Address:	
City:	
Zip code:	
Country:	
Tel:	
Fax:	
Your message:	
	**All fields are required
	Custumer signature

Please, note that by ordering from marketpublishers.com you are agreeing to our Terms & Conditions at <a href="https://marketpublishers.com/docs/terms.html">https://marketpublishers.com/docs/terms.html</a>

To place an order via fax simply print this form, fill in the information below and fax the completed form to +44 20 7900 3970