

Global Whitening Body Cream Products Market Growth 2024-2030

https://marketpublishers.com/r/G6630B86C605EN.html

Date: March 2024

Pages: 133

Price: US\$ 3,660.00 (Single User License)

ID: G6630B86C605EN

Abstracts

The report requires updating with new data and is sent in 48 hours after order is placed.

According to our LPI (LP Information) latest study, the global Whitening Body Cream Products market size was valued at US\$ 2305.7 million in 2023. With growing demand in downstream market, the Whitening Body Cream Products is forecast to a readjusted size of US\$ 3665.5 million by 2030 with a CAGR of 6.8% during review period.

The research report highlights the growth potential of the global Whitening Body Cream Products market. Whitening Body Cream Products are expected to show stable growth in the future market. However, product differentiation, reducing costs, and supply chain optimization remain crucial for the widespread adoption of Whitening Body Cream Products. Market players need to invest in research and development, forge strategic partnerships, and align their offerings with evolving consumer preferences to capitalize on the immense opportunities presented by the Whitening Body Cream Products market.

Whitening body cream products are skincare products that are designed to lighten and even out the skin tone. They typically contain ingredients that help reduce the production of melanin, the pigment responsible for skin color. These products aim to treat various skin concerns, such as dark spots, hyperpigmentation, and uneven skin tone. However, it's important to note that the term "whitening" may be misleading, as these products don't actually change the natural skin color but rather promote a more even complexion.

The market for whitening body cream products has experienced significant growth in recent years. This can be attributed to increasing consumer demand for products that



promise to lighten and even out skin tone. Whitening body cream products are typically used to reduce the appearance of dark spots, uneven pigmentation, and other skin discolorations.

The key factors driving the growth of this market include changing beauty standards, growing awareness about skincare, and the influence of social media. Additionally, rising disposable income and urbanization in developing countries are also contributing to the market expansion.

Major international cosmetic companies, as well as local and regional players, are actively involved in the production and marketing of whitening body cream products. These products are available in various forms, including creams, lotions, serums, and oils, and are sold through various distribution channels such as retail stores, specialty stores, online platforms, and beauty salons.

Key Features:

The report on Whitening Body Cream Products market reflects various aspects and provide valuable insights into the industry.

Market Size and Growth: The research report provide an overview of the current size and growth of the Whitening Body Cream Products market. It may include historical data, market segmentation by Type (e.g., Dry Skin, Oily Skin), and regional breakdowns.

Market Drivers and Challenges: The report can identify and analyse the factors driving the growth of the Whitening Body Cream Products market, such as government regulations, environmental concerns, technological advancements, and changing consumer preferences. It can also highlight the challenges faced by the industry, including infrastructure limitations, range anxiety, and high upfront costs.

Competitive Landscape: The research report provides analysis of the competitive landscape within the Whitening Body Cream Products market. It includes profiles of key players, their market share, strategies, and product offerings. The report can also highlight emerging players and their potential impact on the market.

Technological Developments: The research report can delve into the latest technological developments in the Whitening Body Cream Products industry. This include advancements in Whitening Body Cream Products technology, Whitening Body



Cream Products new entrants, Whitening Body Cream Products new investment, and other innovations that are shaping the future of Whitening Body Cream Products.

Downstream Procumbent Preference: The report can shed light on customer procumbent behaviour and adoption trends in the Whitening Body Cream Products market. It includes factors influencing customer ' purchasing decisions, preferences for Whitening Body Cream Products product.

Government Policies and Incentives: The research report analyse the impact of government policies and incentives on the Whitening Body Cream Products market. This may include an assessment of regulatory frameworks, subsidies, tax incentives, and other measures aimed at promoting Whitening Body Cream Products market. The report also evaluates the effectiveness of these policies in driving market growth.

Environmental Impact and Sustainability: The research report assess the environmental impact and sustainability aspects of the Whitening Body Cream Products market.

Market Forecasts and Future Outlook: Based on the analysis conducted, the research report provide market forecasts and outlook for the Whitening Body Cream Products industry. This includes projections of market size, growth rates, regional trends, and predictions on technological advancements and policy developments.

Recommendations and Opportunities: The report conclude with recommendations for industry stakeholders, policymakers, and investors. It highlights potential opportunities for market players to capitalize on emerging trends, overcome challenges, and contribute to the growth and development of the Whitening Body Cream Products market.

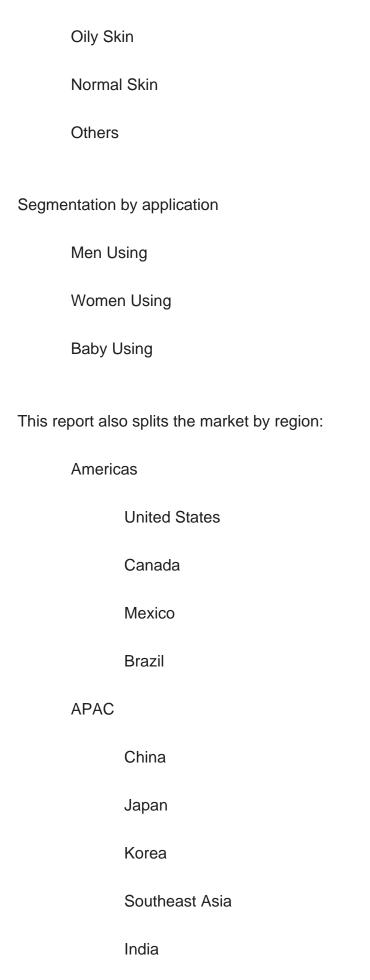
Market Segmentation:

Whitening Body Cream Products market is split by Type and by Application. For the period 2019-2030, the growth among segments provides accurate calculations and forecasts for consumption value by Type, and by Application in terms of volume and value.

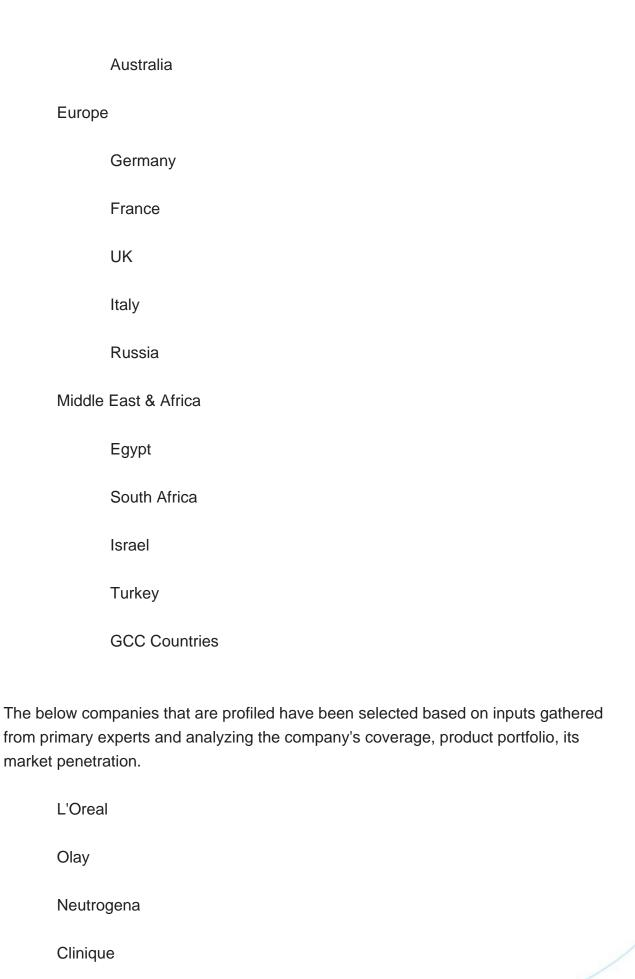
Segmentation by type

Dry Skin

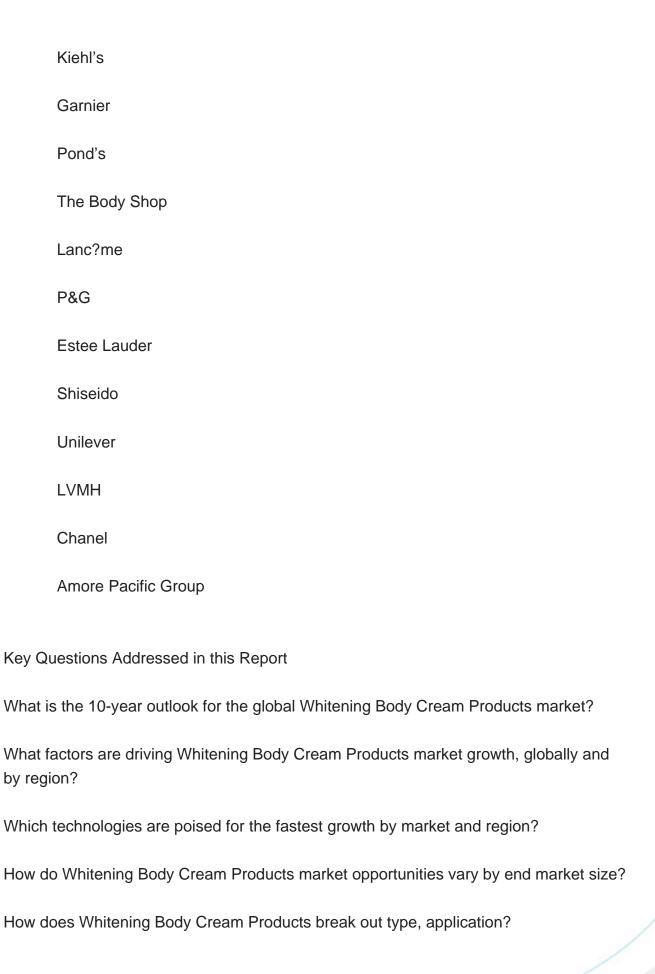














Contents

1 SCOPE OF THE REPORT

- 1.1 Market Introduction
- 1.2 Years Considered
- 1.3 Research Objectives
- 1.4 Market Research Methodology
- 1.5 Research Process and Data Source
- 1.6 Economic Indicators
- 1.7 Currency Considered
- 1.8 Market Estimation Caveats

2 EXECUTIVE SUMMARY

- 2.1 World Market Overview
 - 2.1.1 Global Whitening Body Cream Products Annual Sales 2019-2030
- 2.1.2 World Current & Future Analysis for Whitening Body Cream Products by Geographic Region, 2019, 2023 & 2030
- 2.1.3 World Current & Future Analysis for Whitening Body Cream Products by Country/Region, 2019, 2023 & 2030
- 2.2 Whitening Body Cream Products Segment by Type
 - 2.2.1 Dry Skin
 - 2.2.2 Oily Skin
 - 2.2.3 Normal Skin
 - 2.2.4 Others
- 2.3 Whitening Body Cream Products Sales by Type
- 2.3.1 Global Whitening Body Cream Products Sales Market Share by Type (2019-2024)
- 2.3.2 Global Whitening Body Cream Products Revenue and Market Share by Type (2019-2024)
- 2.3.3 Global Whitening Body Cream Products Sale Price by Type (2019-2024)
- 2.4 Whitening Body Cream Products Segment by Application
 - 2.4.1 Men Using
 - 2.4.2 Women Using
 - 2.4.3 Baby Using
- 2.5 Whitening Body Cream Products Sales by Application
- 2.5.1 Global Whitening Body Cream Products Sale Market Share by Application (2019-2024)



- 2.5.2 Global Whitening Body Cream Products Revenue and Market Share by Application (2019-2024)
 - 2.5.3 Global Whitening Body Cream Products Sale Price by Application (2019-2024)

3 GLOBAL WHITENING BODY CREAM PRODUCTS BY COMPANY

- 3.1 Global Whitening Body Cream Products Breakdown Data by Company
- 3.1.1 Global Whitening Body Cream Products Annual Sales by Company (2019-2024)
- 3.1.2 Global Whitening Body Cream Products Sales Market Share by Company (2019-2024)
- 3.2 Global Whitening Body Cream Products Annual Revenue by Company (2019-2024)
- 3.2.1 Global Whitening Body Cream Products Revenue by Company (2019-2024)
- 3.2.2 Global Whitening Body Cream Products Revenue Market Share by Company (2019-2024)
- 3.3 Global Whitening Body Cream Products Sale Price by Company
- 3.4 Key Manufacturers Whitening Body Cream Products Producing Area Distribution, Sales Area, Product Type
- 3.4.1 Key Manufacturers Whitening Body Cream Products Product Location Distribution
- 3.4.2 Players Whitening Body Cream Products Products Offered
- 3.5 Market Concentration Rate Analysis
 - 3.5.1 Competition Landscape Analysis
 - 3.5.2 Concentration Ratio (CR3, CR5 and CR10) & (2019-2024)
- 3.6 New Products and Potential Entrants
- 3.7 Mergers & Acquisitions, Expansion

4 WORLD HISTORIC REVIEW FOR WHITENING BODY CREAM PRODUCTS BY GEOGRAPHIC REGION

- 4.1 World Historic Whitening Body Cream Products Market Size by Geographic Region (2019-2024)
- 4.1.1 Global Whitening Body Cream Products Annual Sales by Geographic Region (2019-2024)
- 4.1.2 Global Whitening Body Cream Products Annual Revenue by Geographic Region (2019-2024)
- 4.2 World Historic Whitening Body Cream Products Market Size by Country/Region (2019-2024)
- 4.2.1 Global Whitening Body Cream Products Annual Sales by Country/Region (2019-2024)



- 4.2.2 Global Whitening Body Cream Products Annual Revenue by Country/Region (2019-2024)
- 4.3 Americas Whitening Body Cream Products Sales Growth
- 4.4 APAC Whitening Body Cream Products Sales Growth
- 4.5 Europe Whitening Body Cream Products Sales Growth
- 4.6 Middle East & Africa Whitening Body Cream Products Sales Growth

5 AMERICAS

- 5.1 Americas Whitening Body Cream Products Sales by Country
- 5.1.1 Americas Whitening Body Cream Products Sales by Country (2019-2024)
- 5.1.2 Americas Whitening Body Cream Products Revenue by Country (2019-2024)
- 5.2 Americas Whitening Body Cream Products Sales by Type
- 5.3 Americas Whitening Body Cream Products Sales by Application
- 5.4 United States
- 5.5 Canada
- 5.6 Mexico
- 5.7 Brazil

6 APAC

- 6.1 APAC Whitening Body Cream Products Sales by Region
 - 6.1.1 APAC Whitening Body Cream Products Sales by Region (2019-2024)
 - 6.1.2 APAC Whitening Body Cream Products Revenue by Region (2019-2024)
- 6.2 APAC Whitening Body Cream Products Sales by Type
- 6.3 APAC Whitening Body Cream Products Sales by Application
- 6.4 China
- 6.5 Japan
- 6.6 South Korea
- 6.7 Southeast Asia
- 6.8 India
- 6.9 Australia
- 6.10 China Taiwan

7 EUROPE

- 7.1 Europe Whitening Body Cream Products by Country
 - 7.1.1 Europe Whitening Body Cream Products Sales by Country (2019-2024)
 - 7.1.2 Europe Whitening Body Cream Products Revenue by Country (2019-2024)



- 7.2 Europe Whitening Body Cream Products Sales by Type
- 7.3 Europe Whitening Body Cream Products Sales by Application
- 7.4 Germany
- 7.5 France
- 7.6 UK
- 7.7 Italy
- 7.8 Russia

8 MIDDLE EAST & AFRICA

- 8.1 Middle East & Africa Whitening Body Cream Products by Country
- 8.1.1 Middle East & Africa Whitening Body Cream Products Sales by Country (2019-2024)
- 8.1.2 Middle East & Africa Whitening Body Cream Products Revenue by Country (2019-2024)
- 8.2 Middle East & Africa Whitening Body Cream Products Sales by Type
- 8.3 Middle East & Africa Whitening Body Cream Products Sales by Application
- 8.4 Egypt
- 8.5 South Africa
- 8.6 Israel
- 8.7 Turkey
- 8.8 GCC Countries

9 MARKET DRIVERS, CHALLENGES AND TRENDS

- 9.1 Market Drivers & Growth Opportunities
- 9.2 Market Challenges & Risks
- 9.3 Industry Trends

10 MANUFACTURING COST STRUCTURE ANALYSIS

- 10.1 Raw Material and Suppliers
- 10.2 Manufacturing Cost Structure Analysis of Whitening Body Cream Products
- 10.3 Manufacturing Process Analysis of Whitening Body Cream Products
- 10.4 Industry Chain Structure of Whitening Body Cream Products

11 MARKETING, DISTRIBUTORS AND CUSTOMER

11.1 Sales Channel



- 11.1.1 Direct Channels
- 11.1.2 Indirect Channels
- 11.2 Whitening Body Cream Products Distributors
- 11.3 Whitening Body Cream Products Customer

12 WORLD FORECAST REVIEW FOR WHITENING BODY CREAM PRODUCTS BY GEOGRAPHIC REGION

- 12.1 Global Whitening Body Cream Products Market Size Forecast by Region
 - 12.1.1 Global Whitening Body Cream Products Forecast by Region (2025-2030)
- 12.1.2 Global Whitening Body Cream Products Annual Revenue Forecast by Region (2025-2030)
- 12.2 Americas Forecast by Country
- 12.3 APAC Forecast by Region
- 12.4 Europe Forecast by Country
- 12.5 Middle East & Africa Forecast by Country
- 12.6 Global Whitening Body Cream Products Forecast by Type
- 12.7 Global Whitening Body Cream Products Forecast by Application

13 KEY PLAYERS ANALYSIS

- 13.1 L'Oreal
 - 13.1.1 L'Oreal Company Information
 - 13.1.2 L'Oreal Whitening Body Cream Products Product Portfolios and Specifications
- 13.1.3 L'Oreal Whitening Body Cream Products Sales, Revenue, Price and Gross Margin (2019-2024)
 - 13.1.4 L'Oreal Main Business Overview
 - 13.1.5 L'Oreal Latest Developments
- 13.2 Olay
 - 13.2.1 Olay Company Information
- 13.2.2 Olay Whitening Body Cream Products Product Portfolios and Specifications
- 13.2.3 Olay Whitening Body Cream Products Sales, Revenue, Price and Gross Margin (2019-2024)
 - 13.2.4 Olay Main Business Overview
 - 13.2.5 Olay Latest Developments
- 13.3 Neutrogena
 - 13.3.1 Neutrogena Company Information
- 13.3.2 Neutrogena Whitening Body Cream Products Product Portfolios and Specifications



- 13.3.3 Neutrogena Whitening Body Cream Products Sales, Revenue, Price and Gross Margin (2019-2024)
 - 13.3.4 Neutrogena Main Business Overview
 - 13.3.5 Neutrogena Latest Developments
- 13.4 Clinique
 - 13.4.1 Clinique Company Information
 - 13.4.2 Clinique Whitening Body Cream Products Product Portfolios and Specifications
- 13.4.3 Clinique Whitening Body Cream Products Sales, Revenue, Price and Gross Margin (2019-2024)
 - 13.4.4 Clinique Main Business Overview
 - 13.4.5 Clinique Latest Developments
- 13.5 Kiehl's
 - 13.5.1 Kiehl's Company Information
- 13.5.2 Kiehl's Whitening Body Cream Products Product Portfolios and Specifications
- 13.5.3 Kiehl's Whitening Body Cream Products Sales, Revenue, Price and Gross
- Margin (2019-2024)
 - 13.5.4 Kiehl's Main Business Overview
 - 13.5.5 Kiehl's Latest Developments
- 13.6 Garnier
- 13.6.1 Garnier Company Information
- 13.6.2 Garnier Whitening Body Cream Products Product Portfolios and Specifications
- 13.6.3 Garnier Whitening Body Cream Products Sales, Revenue, Price and Gross Margin (2019-2024)
 - ,
 - 13.6.4 Garnier Main Business Overview
 - 13.6.5 Garnier Latest Developments
- 13.7 Pond's
 - 13.7.1 Pond's Company Information
 - 13.7.2 Pond's Whitening Body Cream Products Product Portfolios and Specifications
- 13.7.3 Pond's Whitening Body Cream Products Sales, Revenue, Price and Gross Margin (2019-2024)
 - 13.7.4 Pond's Main Business Overview
 - 13.7.5 Pond's Latest Developments
- 13.8 The Body Shop
 - 13.8.1 The Body Shop Company Information
- 13.8.2 The Body Shop Whitening Body Cream Products Product Portfolios and Specifications
- 13.8.3 The Body Shop Whitening Body Cream Products Sales, Revenue, Price and Gross Margin (2019-2024)
 - 13.8.4 The Body Shop Main Business Overview



- 13.8.5 The Body Shop Latest Developments
- 13.9 Lanc?me
 - 13.9.1 Lanc?me Company Information
- 13.9.2 Lanc?me Whitening Body Cream Products Product Portfolios and Specifications
- 13.9.3 Lanc?me Whitening Body Cream Products Sales, Revenue, Price and Gross Margin (2019-2024)
 - 13.9.4 Lanc?me Main Business Overview
 - 13.9.5 Lanc?me Latest Developments
- 13.10 P&G
- 13.10.1 P&G Company Information
- 13.10.2 P&G Whitening Body Cream Products Product Portfolios and Specifications
- 13.10.3 P&G Whitening Body Cream Products Sales, Revenue, Price and Gross
- Margin (2019-2024)
 - 13.10.4 P&G Main Business Overview
 - 13.10.5 P&G Latest Developments
- 13.11 Estee Lauder
 - 13.11.1 Estee Lauder Company Information
- 13.11.2 Estee Lauder Whitening Body Cream Products Product Portfolios and Specifications
- 13.11.3 Estee Lauder Whitening Body Cream Products Sales, Revenue, Price and Gross Margin (2019-2024)
 - 13.11.4 Estee Lauder Main Business Overview
 - 13.11.5 Estee Lauder Latest Developments
- 13.12 Shiseido
 - 13.12.1 Shiseido Company Information
- 13.12.2 Shiseido Whitening Body Cream Products Product Portfolios and
- Specifications
- 13.12.3 Shiseido Whitening Body Cream Products Sales, Revenue, Price and Gross Margin (2019-2024)
 - 13.12.4 Shiseido Main Business Overview
 - 13.12.5 Shiseido Latest Developments
- 13.13 Unilever
 - 13.13.1 Unilever Company Information
 - 13.13.2 Unilever Whitening Body Cream Products Product Portfolios and
- **Specifications**
- 13.13.3 Unilever Whitening Body Cream Products Sales, Revenue, Price and Gross Margin (2019-2024)
 - 13.13.4 Unilever Main Business Overview



- 13.13.5 Unilever Latest Developments
- 13.14 LVMH
- 13.14.1 LVMH Company Information
- 13.14.2 LVMH Whitening Body Cream Products Product Portfolios and Specifications
- 13.14.3 LVMH Whitening Body Cream Products Sales, Revenue, Price and Gross Margin (2019-2024)
 - 13.14.4 LVMH Main Business Overview
 - 13.14.5 LVMH Latest Developments
- 13.15 Chanel
 - 13.15.1 Chanel Company Information
 - 13.15.2 Chanel Whitening Body Cream Products Product Portfolios and Specifications
- 13.15.3 Chanel Whitening Body Cream Products Sales, Revenue, Price and Gross Margin (2019-2024)
 - 13.15.4 Chanel Main Business Overview
 - 13.15.5 Chanel Latest Developments
- 13.16 Amore Pacific Group
 - 13.16.1 Amore Pacific Group Company Information
- 13.16.2 Amore Pacific Group Whitening Body Cream Products Product Portfolios and Specifications
- 13.16.3 Amore Pacific Group Whitening Body Cream Products Sales, Revenue, Price and Gross Margin (2019-2024)
 - 13.16.4 Amore Pacific Group Main Business Overview
 - 13.16.5 Amore Pacific Group Latest Developments

14 RESEARCH FINDINGS AND CONCLUSION



List Of Tables

LIST OF TABLES

Table 1. Whitening Body Cream Products Annual Sales CAGR by Geographic Region (2019, 2023 & 2030) & (\$ millions)

Table 2. Whitening Body Cream Products Annual Sales CAGR by Country/Region (2019, 2023 & 2030) & (\$ millions)

Table 3. Major Players of Dry Skin

Table 4. Major Players of Oily Skin

Table 5. Major Players of Normal Skin

Table 6. Major Players of Others

Table 7. Global Whitening Body Cream Products Sales by Type (2019-2024) & (K Units)

Table 8. Global Whitening Body Cream Products Sales Market Share by Type (2019-2024)

Table 9. Global Whitening Body Cream Products Revenue by Type (2019-2024) & (\$ million)

Table 10. Global Whitening Body Cream Products Revenue Market Share by Type (2019-2024)

Table 11. Global Whitening Body Cream Products Sale Price by Type (2019-2024) & (US\$/Unit)

Table 12. Global Whitening Body Cream Products Sales by Application (2019-2024) & (K Units)

Table 13. Global Whitening Body Cream Products Sales Market Share by Application (2019-2024)

Table 14. Global Whitening Body Cream Products Revenue by Application (2019-2024)

Table 15. Global Whitening Body Cream Products Revenue Market Share by Application (2019-2024)

Table 16. Global Whitening Body Cream Products Sale Price by Application (2019-2024) & (US\$/Unit)

Table 17. Global Whitening Body Cream Products Sales by Company (2019-2024) & (K Units)

Table 18. Global Whitening Body Cream Products Sales Market Share by Company (2019-2024)

Table 19. Global Whitening Body Cream Products Revenue by Company (2019-2024) (\$ Millions)

Table 20. Global Whitening Body Cream Products Revenue Market Share by Company (2019-2024)



Table 21. Global Whitening Body Cream Products Sale Price by Company (2019-2024) & (US\$/Unit)

Table 22. Key Manufacturers Whitening Body Cream Products Producing Area Distribution and Sales Area

Table 23. Players Whitening Body Cream Products Products Offered

Table 24. Whitening Body Cream Products Concentration Ratio (CR3, CR5 and CR10) & (2019-2024)

Table 25. New Products and Potential Entrants

Table 26. Mergers & Acquisitions, Expansion

Table 27. Global Whitening Body Cream Products Sales by Geographic Region (2019-2024) & (K Units)

Table 28. Global Whitening Body Cream Products Sales Market Share Geographic Region (2019-2024)

Table 29. Global Whitening Body Cream Products Revenue by Geographic Region (2019-2024) & (\$ millions)

Table 30. Global Whitening Body Cream Products Revenue Market Share by Geographic Region (2019-2024)

Table 31. Global Whitening Body Cream Products Sales by Country/Region (2019-2024) & (K Units)

Table 32. Global Whitening Body Cream Products Sales Market Share by Country/Region (2019-2024)

Table 33. Global Whitening Body Cream Products Revenue by Country/Region (2019-2024) & (\$ millions)

Table 34. Global Whitening Body Cream Products Revenue Market Share by Country/Region (2019-2024)

Table 35. Americas Whitening Body Cream Products Sales by Country (2019-2024) & (K Units)

Table 36. Americas Whitening Body Cream Products Sales Market Share by Country (2019-2024)

Table 37. Americas Whitening Body Cream Products Revenue by Country (2019-2024) & (\$ Millions)

Table 38. Americas Whitening Body Cream Products Revenue Market Share by Country (2019-2024)

Table 39. Americas Whitening Body Cream Products Sales by Type (2019-2024) & (K Units)

Table 40. Americas Whitening Body Cream Products Sales by Application (2019-2024) & (K Units)

Table 41. APAC Whitening Body Cream Products Sales by Region (2019-2024) & (K Units)



- Table 42. APAC Whitening Body Cream Products Sales Market Share by Region (2019-2024)
- Table 43. APAC Whitening Body Cream Products Revenue by Region (2019-2024) & (\$ Millions)
- Table 44. APAC Whitening Body Cream Products Revenue Market Share by Region (2019-2024)
- Table 45. APAC Whitening Body Cream Products Sales by Type (2019-2024) & (K Units)
- Table 46. APAC Whitening Body Cream Products Sales by Application (2019-2024) & (K Units)
- Table 47. Europe Whitening Body Cream Products Sales by Country (2019-2024) & (K Units)
- Table 48. Europe Whitening Body Cream Products Sales Market Share by Country (2019-2024)
- Table 49. Europe Whitening Body Cream Products Revenue by Country (2019-2024) & (\$ Millions)
- Table 50. Europe Whitening Body Cream Products Revenue Market Share by Country (2019-2024)
- Table 51. Europe Whitening Body Cream Products Sales by Type (2019-2024) & (K Units)
- Table 52. Europe Whitening Body Cream Products Sales by Application (2019-2024) & (K Units)
- Table 53. Middle East & Africa Whitening Body Cream Products Sales by Country (2019-2024) & (K Units)
- Table 54. Middle East & Africa Whitening Body Cream Products Sales Market Share by Country (2019-2024)
- Table 55. Middle East & Africa Whitening Body Cream Products Revenue by Country (2019-2024) & (\$ Millions)
- Table 56. Middle East & Africa Whitening Body Cream Products Revenue Market Share by Country (2019-2024)
- Table 57. Middle East & Africa Whitening Body Cream Products Sales by Type (2019-2024) & (K Units)
- Table 58. Middle East & Africa Whitening Body Cream Products Sales by Application (2019-2024) & (K Units)
- Table 59. Key Market Drivers & Growth Opportunities of Whitening Body Cream Products
- Table 60. Key Market Challenges & Risks of Whitening Body Cream Products
- Table 61. Key Industry Trends of Whitening Body Cream Products
- Table 62. Whitening Body Cream Products Raw Material



Table 63. Key Suppliers of Raw Materials

Table 64. Whitening Body Cream Products Distributors List

Table 65. Whitening Body Cream Products Customer List

Table 66. Global Whitening Body Cream Products Sales Forecast by Region (2025-2030) & (K Units)

Table 67. Global Whitening Body Cream Products Revenue Forecast by Region (2025-2030) & (\$ millions)

Table 68. Americas Whitening Body Cream Products Sales Forecast by Country (2025-2030) & (K Units)

Table 69. Americas Whitening Body Cream Products Revenue Forecast by Country (2025-2030) & (\$ millions)

Table 70. APAC Whitening Body Cream Products Sales Forecast by Region (2025-2030) & (K Units)

Table 71. APAC Whitening Body Cream Products Revenue Forecast by Region (2025-2030) & (\$ millions)

Table 72. Europe Whitening Body Cream Products Sales Forecast by Country (2025-2030) & (K Units)

Table 73. Europe Whitening Body Cream Products Revenue Forecast by Country (2025-2030) & (\$ millions)

Table 74. Middle East & Africa Whitening Body Cream Products Sales Forecast by Country (2025-2030) & (K Units)

Table 75. Middle East & Africa Whitening Body Cream Products Revenue Forecast by Country (2025-2030) & (\$ millions)

Table 76. Global Whitening Body Cream Products Sales Forecast by Type (2025-2030) & (K Units)

Table 77. Global Whitening Body Cream Products Revenue Forecast by Type (2025-2030) & (\$ Millions)

Table 78. Global Whitening Body Cream Products Sales Forecast by Application (2025-2030) & (K Units)

Table 79. Global Whitening Body Cream Products Revenue Forecast by Application (2025-2030) & (\$ Millions)

Table 80. L'Oreal Basic Information, Whitening Body Cream Products Manufacturing Base, Sales Area and Its Competitors

Table 81. L'Oreal Whitening Body Cream Products Product Portfolios and Specifications

Table 82. L'Oreal Whitening Body Cream Products Sales (K Units), Revenue (\$ Million), Price (US\$/Unit) and Gross Margin (2019-2024)

Table 83. L'Oreal Main Business

Table 84. L'Oreal Latest Developments



Table 85. Olay Basic Information, Whitening Body Cream Products Manufacturing Base, Sales Area and Its Competitors

Table 86. Olay Whitening Body Cream Products Product Portfolios and Specifications

Table 87. Olay Whitening Body Cream Products Sales (K Units), Revenue (\$ Million),

Price (US\$/Unit) and Gross Margin (2019-2024)

Table 88. Olay Main Business

Table 89. Olay Latest Developments

Table 90. Neutrogena Basic Information, Whitening Body Cream Products

Manufacturing Base, Sales Area and Its Competitors

Table 91. Neutrogena Whitening Body Cream Products Product Portfolios and Specifications

Table 92. Neutrogena Whitening Body Cream Products Sales (K Units), Revenue (\$ Million), Price (US\$/Unit) and Gross Margin (2019-2024)

Table 93. Neutrogena Main Business

Table 94. Neutrogena Latest Developments

Table 95. Clinique Basic Information, Whitening Body Cream Products Manufacturing

Base, Sales Area and Its Competitors

Table 96. Clinique Whitening Body Cream Products Product Portfolios and Specifications

Table 97. Clinique Whitening Body Cream Products Sales (K Units), Revenue (\$

Million), Price (US\$/Unit) and Gross Margin (2019-2024)

Table 98. Clinique Main Business

Table 99. Clinique Latest Developments

Table 100. Kiehl's Basic Information, Whitening Body Cream Products Manufacturing

Base, Sales Area and Its Competitors

Table 101. Kiehl's Whitening Body Cream Products Product Portfolios and Specifications

Table 102. Kiehl's Whitening Body Cream Products Sales (K Units), Revenue (\$

Million), Price (US\$/Unit) and Gross Margin (2019-2024)

Table 103. Kiehl's Main Business

Table 104. Kiehl's Latest Developments

Table 105. Garnier Basic Information, Whitening Body Cream Products Manufacturing

Base, Sales Area and Its Competitors

Table 106. Garnier Whitening Body Cream Products Product Portfolios and Specifications

Table 107. Garnier Whitening Body Cream Products Sales (K Units), Revenue (\$

Million), Price (US\$/Unit) and Gross Margin (2019-2024)

Table 108. Garnier Main Business

Table 109. Garnier Latest Developments



Table 110. Pond's Basic Information, Whitening Body Cream Products Manufacturing Base, Sales Area and Its Competitors

Table 111. Pond's Whitening Body Cream Products Product Portfolios and Specifications

Table 112. Pond's Whitening Body Cream Products Sales (K Units), Revenue (\$ Million), Price (US\$/Unit) and Gross Margin (2019-2024)

Table 113. Pond's Main Business

Table 114. Pond's Latest Developments

Table 115. The Body Shop Basic Information, Whitening Body Cream Products Manufacturing Base, Sales Area and Its Competitors

Table 116. The Body Shop Whitening Body Cream Products Product Portfolios and Specifications

Table 117. The Body Shop Whitening Body Cream Products Sales (K Units), Revenue (\$ Million), Price (US\$/Unit) and Gross Margin (2019-2024)

Table 118. The Body Shop Main Business

Table 119. The Body Shop Latest Developments

Table 120. Lanc?me Basic Information, Whitening Body Cream Products Manufacturing Base, Sales Area and Its Competitors

Table 121. Lanc?me Whitening Body Cream Products Product Portfolios and Specifications

Table 122. Lanc?me Whitening Body Cream Products Sales (K Units), Revenue (\$ Million), Price (US\$/Unit) and Gross Margin (2019-2024)

Table 123. Lanc?me Main Business

Table 124. Lanc?me Latest Developments

Table 125. P&G Basic Information, Whitening Body Cream Products Manufacturing

Base, Sales Area and Its Competitors

Table 126. P&G Whitening Body Cream Products Product Portfolios and Specifications

Table 127. P&G Whitening Body Cream Products Sales (K Units), Revenue (\$ Million),

Price (US\$/Unit) and Gross Margin (2019-2024)

Table 128. P&G Main Business

Table 129. P&G Latest Developments

Table 130. Estee Lauder Basic Information, Whitening Body Cream Products

Manufacturing Base, Sales Area and Its Competitors

Table 131. Estee Lauder Whitening Body Cream Products Product Portfolios and Specifications

Table 132. Estee Lauder Whitening Body Cream Products Sales (K Units), Revenue (\$ Million), Price (US\$/Unit) and Gross Margin (2019-2024)

Table 133. Estee Lauder Main Business

Table 134. Estee Lauder Latest Developments



Table 135. Shiseido Basic Information, Whitening Body Cream Products Manufacturing Base, Sales Area and Its Competitors

Table 136. Shiseido Whitening Body Cream Products Product Portfolios and Specifications

Table 137. Shiseido Whitening Body Cream Products Sales (K Units), Revenue (\$ Million), Price (US\$/Unit) and Gross Margin (2019-2024)

Table 138. Shiseido Main Business

Table 139. Shiseido Latest Developments

Table 140. Unilever Basic Information, Whitening Body Cream Products Manufacturing Base, Sales Area and Its Competitors

Table 141. Unilever Whitening Body Cream Products Product Portfolios and Specifications

Table 142. Unilever Whitening Body Cream Products Sales (K Units), Revenue (\$ Million), Price (US\$/Unit) and Gross Margin (2019-2024)

Table 143. Unilever Main Business

Table 144. Unilever Latest Developments

Table 145. LVMH Basic Information, Whitening Body Cream Products Manufacturing

Base, Sales Area and Its Competitors

Table 146. LVMH Whitening Body Cream Products Product Portfolios and Specifications

Table 147. LVMH Whitening Body Cream Products Sales (K Units), Revenue (\$ Million), Price (US\$/Unit) and Gross Margin (2019-2024)

Table 148. LVMH Main Business

Table 149. LVMH Latest Developments

Table 150. Chanel Basic Information, Whitening Body Cream Products Manufacturing

Base, Sales Area and Its Competitors

Table 151. Chanel Whitening Body Cream Products Product Portfolios and Specifications

Table 152. Chanel Whitening Body Cream Products Sales (K Units), Revenue (\$ Million), Price (US\$/Unit) and Gross Margin (2019-2024)

Table 153. Chanel Main Business

Table 154. Chanel Latest Developments

Table 155. Amore Pacific Group Basic Information, Whitening Body Cream Products Manufacturing Base, Sales Area and Its Competitors

Table 156. Amore Pacific Group Whitening Body Cream Products Product Portfolios and Specifications

Table 157. Amore Pacific Group Whitening Body Cream Products Sales (K Units),

Revenue (\$ Million), Price (US\$/Unit) and Gross Margin (2019-2024)

Table 158. Amore Pacific Group Main Business



Table 159. Amore Pacific Group Latest Developments



List Of Figures

LIST OF FIGURES

- Figure 1. Picture of Whitening Body Cream Products
- Figure 2. Whitening Body Cream Products Report Years Considered
- Figure 3. Research Objectives
- Figure 4. Research Methodology
- Figure 5. Research Process and Data Source
- Figure 6. Global Whitening Body Cream Products Sales Growth Rate 2019-2030 (K Units)
- Figure 7. Global Whitening Body Cream Products Revenue Growth Rate 2019-2030 (\$ Millions)
- Figure 8. Whitening Body Cream Products Sales by Region (2019, 2023 & 2030) & (\$ Millions)
- Figure 9. Product Picture of Dry Skin
- Figure 10. Product Picture of Oily Skin
- Figure 11. Product Picture of Normal Skin
- Figure 12. Product Picture of Others
- Figure 13. Global Whitening Body Cream Products Sales Market Share by Type in 2023
- Figure 14. Global Whitening Body Cream Products Revenue Market Share by Type (2019-2024)
- Figure 15. Whitening Body Cream Products Consumed in Men Using
- Figure 16. Global Whitening Body Cream Products Market: Men Using (2019-2024) & (K Units)
- Figure 17. Whitening Body Cream Products Consumed in Women Using
- Figure 18. Global Whitening Body Cream Products Market: Women Using (2019-2024) & (K Units)
- Figure 19. Whitening Body Cream Products Consumed in Baby Using
- Figure 20. Global Whitening Body Cream Products Market: Baby Using (2019-2024) & (K Units)
- Figure 21. Global Whitening Body Cream Products Sales Market Share by Application (2023)
- Figure 22. Global Whitening Body Cream Products Revenue Market Share by Application in 2023
- Figure 23. Whitening Body Cream Products Sales Market by Company in 2023 (K Units)
- Figure 24. Global Whitening Body Cream Products Sales Market Share by Company in 2023



- Figure 25. Whitening Body Cream Products Revenue Market by Company in 2023 (\$ Million)
- Figure 26. Global Whitening Body Cream Products Revenue Market Share by Company in 2023
- Figure 27. Global Whitening Body Cream Products Sales Market Share by Geographic Region (2019-2024)
- Figure 28. Global Whitening Body Cream Products Revenue Market Share by Geographic Region in 2023
- Figure 29. Americas Whitening Body Cream Products Sales 2019-2024 (K Units)
- Figure 30. Americas Whitening Body Cream Products Revenue 2019-2024 (\$ Millions)
- Figure 31. APAC Whitening Body Cream Products Sales 2019-2024 (K Units)
- Figure 32. APAC Whitening Body Cream Products Revenue 2019-2024 (\$ Millions)
- Figure 33. Europe Whitening Body Cream Products Sales 2019-2024 (K Units)
- Figure 34. Europe Whitening Body Cream Products Revenue 2019-2024 (\$ Millions)
- Figure 35. Middle East & Africa Whitening Body Cream Products Sales 2019-2024 (K Units)
- Figure 36. Middle East & Africa Whitening Body Cream Products Revenue 2019-2024 (\$ Millions)
- Figure 37. Americas Whitening Body Cream Products Sales Market Share by Country in 2023
- Figure 38. Americas Whitening Body Cream Products Revenue Market Share by Country in 2023
- Figure 39. Americas Whitening Body Cream Products Sales Market Share by Type (2019-2024)
- Figure 40. Americas Whitening Body Cream Products Sales Market Share by Application (2019-2024)
- Figure 41. United States Whitening Body Cream Products Revenue Growth 2019-2024 (\$ Millions)
- Figure 42. Canada Whitening Body Cream Products Revenue Growth 2019-2024 (\$ Millions)
- Figure 43. Mexico Whitening Body Cream Products Revenue Growth 2019-2024 (\$ Millions)
- Figure 44. Brazil Whitening Body Cream Products Revenue Growth 2019-2024 (\$ Millions)
- Figure 45. APAC Whitening Body Cream Products Sales Market Share by Region in 2023
- Figure 46. APAC Whitening Body Cream Products Revenue Market Share by Regions in 2023
- Figure 47. APAC Whitening Body Cream Products Sales Market Share by Type



(2019-2024)

Figure 48. APAC Whitening Body Cream Products Sales Market Share by Application (2019-2024)

Figure 49. China Whitening Body Cream Products Revenue Growth 2019-2024 (\$ Millions)

Figure 50. Japan Whitening Body Cream Products Revenue Growth 2019-2024 (\$ Millions)

Figure 51. South Korea Whitening Body Cream Products Revenue Growth 2019-2024 (\$ Millions)

Figure 52. Southeast Asia Whitening Body Cream Products Revenue Growth 2019-2024 (\$ Millions)

Figure 53. India Whitening Body Cream Products Revenue Growth 2019-2024 (\$ Millions)

Figure 54. Australia Whitening Body Cream Products Revenue Growth 2019-2024 (\$ Millions)

Figure 55. China Taiwan Whitening Body Cream Products Revenue Growth 2019-2024 (\$ Millions)

Figure 56. Europe Whitening Body Cream Products Sales Market Share by Country in 2023

Figure 57. Europe Whitening Body Cream Products Revenue Market Share by Country in 2023

Figure 58. Europe Whitening Body Cream Products Sales Market Share by Type (2019-2024)

Figure 59. Europe Whitening Body Cream Products Sales Market Share by Application (2019-2024)

Figure 60. Germany Whitening Body Cream Products Revenue Growth 2019-2024 (\$ Millions)

Figure 61. France Whitening Body Cream Products Revenue Growth 2019-2024 (\$ Millions)

Figure 62. UK Whitening Body Cream Products Revenue Growth 2019-2024 (\$ Millions)

Figure 63. Italy Whitening Body Cream Products Revenue Growth 2019-2024 (\$ Millions)

Figure 64. Russia Whitening Body Cream Products Revenue Growth 2019-2024 (\$ Millions)

Figure 65. Middle East & Africa Whitening Body Cream Products Sales Market Share by Country in 2023

Figure 66. Middle East & Africa Whitening Body Cream Products Revenue Market Share by Country in 2023

Figure 67. Middle East & Africa Whitening Body Cream Products Sales Market Share by



Type (2019-2024)

Figure 68. Middle East & Africa Whitening Body Cream Products Sales Market Share by Application (2019-2024)

Figure 69. Egypt Whitening Body Cream Products Revenue Growth 2019-2024 (\$ Millions)

Figure 70. South Africa Whitening Body Cream Products Revenue Growth 2019-2024 (\$ Millions)

Figure 71. Israel Whitening Body Cream Products Revenue Growth 2019-2024 (\$ Millions)

Figure 72. Turkey Whitening Body Cream Products Revenue Growth 2019-2024 (\$ Millions)

Figure 73. GCC Country Whitening Body Cream Products Revenue Growth 2019-2024 (\$ Millions)

Figure 74. Manufacturing Cost Structure Analysis of Whitening Body Cream Products in 2023

Figure 75. Manufacturing Process Analysis of Whitening Body Cream Products

Figure 76. Industry Chain Structure of Whitening Body Cream Products

Figure 77. Channels of Distribution

Figure 78. Global Whitening Body Cream Products Sales Market Forecast by Region (2025-2030)

Figure 79. Global Whitening Body Cream Products Revenue Market Share Forecast by Region (2025-2030)

Figure 80. Global Whitening Body Cream Products Sales Market Share Forecast by Type (2025-2030)

Figure 81. Global Whitening Body Cream Products Revenue Market Share Forecast by Type (2025-2030)

Figure 82. Global Whitening Body Cream Products Sales Market Share Forecast by Application (2025-2030)

Figure 83. Global Whitening Body Cream Products Revenue Market Share Forecast by Application (2025-2030)



I would like to order

Product name: Global Whitening Body Cream Products Market Growth 2024-2030

Product link: https://marketpublishers.com/r/G6630B86C605EN.html

Price: US\$ 3,660.00 (Single User License / Electronic Delivery)

If you want to order Corporate License or Hard Copy, please, contact our Customer

Service:

info@marketpublishers.com

Payment

First name: Last name:

To pay by Credit Card (Visa, MasterCard, American Express, PayPal), please, click button on product page https://marketpublishers.com/r/G6630B86C605EN.html

To pay by Wire Transfer, please, fill in your contact details in the form below:

Email:	
Company:	
Address:	
City:	
Zip code:	
Country:	
Tel:	
Fax:	
Your message:	
	**All fields are required
	Custumer signature

Please, note that by ordering from marketpublishers.com you are agreeing to our Terms & Conditions at https://marketpublishers.com/docs/terms.html

To place an order via fax simply print this form, fill in the information below and fax the completed form to +44 20 7900 3970