

# **Global White Putty Market Growth 2024-2030**

https://marketpublishers.com/r/GA67D0C44FD1EN.html

Date: June 2024

Pages: 135

Price: US\$ 3,660.00 (Single User License)

ID: GA67D0C44FD1EN

## **Abstracts**

The report requires updating with new data and is sent in 48 hours after order is placed.

According to our LPI (LP Information) latest study, the global White Putty market size was valued at US\$ million in 2023. With growing demand in downstream market, the White Putty is forecast to a readjusted size of US\$ million by 2030 with a CAGR of % during review period.

The research report highlights the growth potential of the global White Putty market. White Putty are expected to show stable growth in the future market. However, product differentiation, reducing costs, and supply chain optimization remain crucial for the widespread adoption of White Putty. Market players need to invest in research and development, forge strategic partnerships, and align their offerings with evolving consumer preferences to capitalize on the immense opportunities presented by the White Putty market.

Putty is a fine white colored substance that is used to provide a smooth surface on the walls.

## Key Features:

The report on White Putty market reflects various aspects and provide valuable insights into the industry.

Market Size and Growth: The research report provide an overview of the current size and growth of the White Putty market. It may include historical data, market segmentation by Type (e.g., Interior Wall Putty Powder, Exterior Wall Putty Powder), and regional breakdowns.



Market Drivers and Challenges: The report can identify and analyse the factors driving the growth of the White Putty market, such as government regulations, environmental concerns, technological advancements, and changing consumer preferences. It can also highlight the challenges faced by the industry, including infrastructure limitations, range anxiety, and high upfront costs.

Competitive Landscape: The research report provides analysis of the competitive landscape within the White Putty market. It includes profiles of key players, their market share, strategies, and product offerings. The report can also highlight emerging players and their potential impact on the market.

Technological Developments: The research report can delve into the latest technological developments in the White Putty industry. This include advancements in White Putty technology, White Putty new entrants, White Putty new investment, and other innovations that are shaping the future of White Putty.

Downstream Procumbent Preference: The report can shed light on customer procumbent behaviour and adoption trends in the White Putty market. It includes factors influencing customer ' purchasing decisions, preferences for White Putty product.

Government Policies and Incentives: The research report analyse the impact of government policies and incentives on the White Putty market. This may include an assessment of regulatory frameworks, subsidies, tax incentives, and other measures aimed at promoting White Putty market. The report also evaluates the effectiveness of these policies in driving market growth.

Environmental Impact and Sustainability: The research report assess the environmental impact and sustainability aspects of the White Putty market.

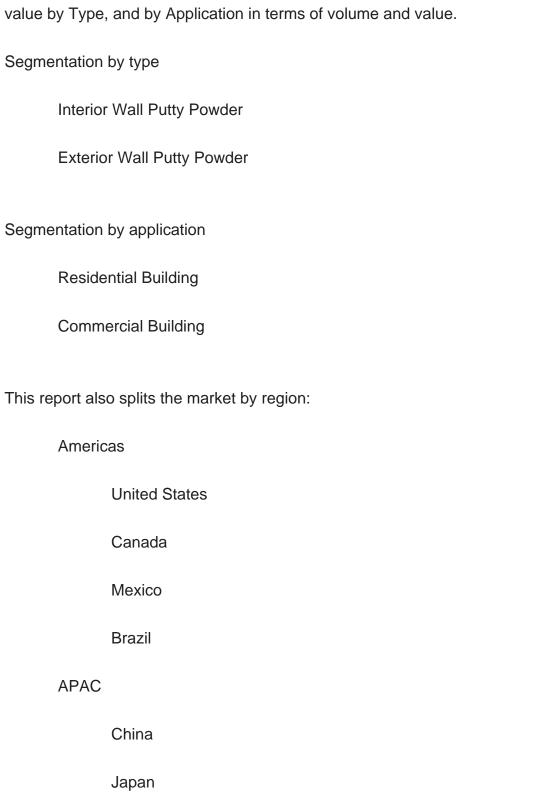
Market Forecasts and Future Outlook: Based on the analysis conducted, the research report provide market forecasts and outlook for the White Putty industry. This includes projections of market size, growth rates, regional trends, and predictions on technological advancements and policy developments.

Recommendations and Opportunities: The report conclude with recommendations for industry stakeholders, policymakers, and investors. It highlights potential opportunities for market players to capitalize on emerging trends, overcome challenges, and contribute to the growth and development of the White Putty market.




## Market Segmentation:

White Putty market is split by Type and by Application. For the period 2019-2030, the growth among segments provides accurate calculations and forecasts for consumption value by Type, and by Application in terms of volume and value.



Korea



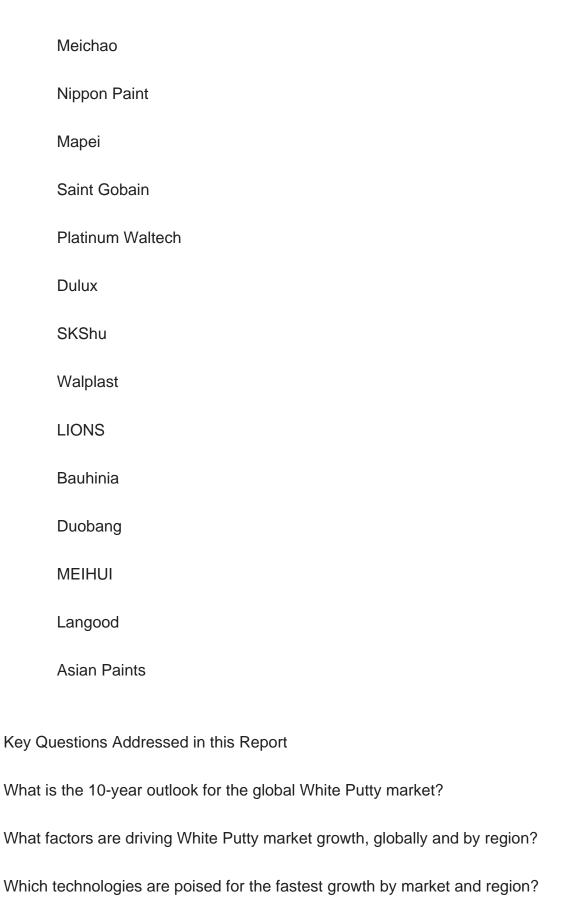


The below companies that are profiled have been selected based on inputs gathered from primary experts and analyzing the company's coverage, product portfolio, its market penetration.

Birla White

J.K. Cement Ltd





Global White Putty Market Growth 2024-2030

How do White Putty market opportunities vary by end market size?



How does White Putty break out type, application?



## **Contents**

#### 1 SCOPE OF THE REPORT

- 1.1 Market Introduction
- 1.2 Years Considered
- 1.3 Research Objectives
- 1.4 Market Research Methodology
- 1.5 Research Process and Data Source
- 1.6 Economic Indicators
- 1.7 Currency Considered
- 1.8 Market Estimation Caveats

## **2 EXECUTIVE SUMMARY**

- 2.1 World Market Overview
  - 2.1.1 Global White Putty Annual Sales 2019-2030
- 2.1.2 World Current & Future Analysis for White Putty by Geographic Region, 2019, 2023 & 2030
- 2.1.3 World Current & Future Analysis for White Putty by Country/Region, 2019, 2023& 2030
- 2.2 White Putty Segment by Type
  - 2.2.1 Interior Wall Putty Powder
  - 2.2.2 Exterior Wall Putty Powder
- 2.3 White Putty Sales by Type
  - 2.3.1 Global White Putty Sales Market Share by Type (2019-2024)
  - 2.3.2 Global White Putty Revenue and Market Share by Type (2019-2024)
  - 2.3.3 Global White Putty Sale Price by Type (2019-2024)
- 2.4 White Putty Segment by Application
  - 2.4.1 Residential Building
  - 2.4.2 Commercial Building
- 2.5 White Putty Sales by Application
  - 2.5.1 Global White Putty Sale Market Share by Application (2019-2024)
  - 2.5.2 Global White Putty Revenue and Market Share by Application (2019-2024)
  - 2.5.3 Global White Putty Sale Price by Application (2019-2024)

## **3 GLOBAL WHITE PUTTY BY COMPANY**

3.1 Global White Putty Breakdown Data by Company



- 3.1.1 Global White Putty Annual Sales by Company (2019-2024)
- 3.1.2 Global White Putty Sales Market Share by Company (2019-2024)
- 3.2 Global White Putty Annual Revenue by Company (2019-2024)
  - 3.2.1 Global White Putty Revenue by Company (2019-2024)
  - 3.2.2 Global White Putty Revenue Market Share by Company (2019-2024)
- 3.3 Global White Putty Sale Price by Company
- 3.4 Key Manufacturers White Putty Producing Area Distribution, Sales Area, Product Type
  - 3.4.1 Key Manufacturers White Putty Product Location Distribution
  - 3.4.2 Players White Putty Products Offered
- 3.5 Market Concentration Rate Analysis
  - 3.5.1 Competition Landscape Analysis
  - 3.5.2 Concentration Ratio (CR3, CR5 and CR10) & (2019-2024)
- 3.6 New Products and Potential Entrants
- 3.7 Mergers & Acquisitions, Expansion

#### 4 WORLD HISTORIC REVIEW FOR WHITE PUTTY BY GEOGRAPHIC REGION

- 4.1 World Historic White Putty Market Size by Geographic Region (2019-2024)
  - 4.1.1 Global White Putty Annual Sales by Geographic Region (2019-2024)
- 4.1.2 Global White Putty Annual Revenue by Geographic Region (2019-2024)
- 4.2 World Historic White Putty Market Size by Country/Region (2019-2024)
  - 4.2.1 Global White Putty Annual Sales by Country/Region (2019-2024)
- 4.2.2 Global White Putty Annual Revenue by Country/Region (2019-2024)
- 4.3 Americas White Putty Sales Growth
- 4.4 APAC White Putty Sales Growth
- 4.5 Europe White Putty Sales Growth
- 4.6 Middle East & Africa White Putty Sales Growth

#### **5 AMERICAS**

- 5.1 Americas White Putty Sales by Country
  - 5.1.1 Americas White Putty Sales by Country (2019-2024)
  - 5.1.2 Americas White Putty Revenue by Country (2019-2024)
- 5.2 Americas White Putty Sales by Type
- 5.3 Americas White Putty Sales by Application
- 5.4 United States
- 5.5 Canada
- 5.6 Mexico



## 5.7 Brazil

### 6 APAC

- 6.1 APAC White Putty Sales by Region
  - 6.1.1 APAC White Putty Sales by Region (2019-2024)
  - 6.1.2 APAC White Putty Revenue by Region (2019-2024)
- 6.2 APAC White Putty Sales by Type
- 6.3 APAC White Putty Sales by Application
- 6.4 China
- 6.5 Japan
- 6.6 South Korea
- 6.7 Southeast Asia
- 6.8 India
- 6.9 Australia
- 6.10 China Taiwan

## **7 EUROPE**

- 7.1 Europe White Putty by Country
  - 7.1.1 Europe White Putty Sales by Country (2019-2024)
  - 7.1.2 Europe White Putty Revenue by Country (2019-2024)
- 7.2 Europe White Putty Sales by Type
- 7.3 Europe White Putty Sales by Application
- 7.4 Germany
- 7.5 France
- 7.6 UK
- 7.7 Italy
- 7.8 Russia

## **8 MIDDLE EAST & AFRICA**

- 8.1 Middle East & Africa White Putty by Country
  - 8.1.1 Middle East & Africa White Putty Sales by Country (2019-2024)
  - 8.1.2 Middle East & Africa White Putty Revenue by Country (2019-2024)
- 8.2 Middle East & Africa White Putty Sales by Type
- 8.3 Middle East & Africa White Putty Sales by Application
- 8.4 Egypt
- 8.5 South Africa



- 8.6 Israel
- 8.7 Turkey
- 8.8 GCC Countries

## 9 MARKET DRIVERS, CHALLENGES AND TRENDS

- 9.1 Market Drivers & Growth Opportunities
- 9.2 Market Challenges & Risks
- 9.3 Industry Trends

## 10 MANUFACTURING COST STRUCTURE ANALYSIS

- 10.1 Raw Material and Suppliers
- 10.2 Manufacturing Cost Structure Analysis of White Putty
- 10.3 Manufacturing Process Analysis of White Putty
- 10.4 Industry Chain Structure of White Putty

## 11 MARKETING, DISTRIBUTORS AND CUSTOMER

- 11.1 Sales Channel
  - 11.1.1 Direct Channels
  - 11.1.2 Indirect Channels
- 11.2 White Putty Distributors
- 11.3 White Putty Customer

#### 12 WORLD FORECAST REVIEW FOR WHITE PUTTY BY GEOGRAPHIC REGION

- 12.1 Global White Putty Market Size Forecast by Region
  - 12.1.1 Global White Putty Forecast by Region (2025-2030)
  - 12.1.2 Global White Putty Annual Revenue Forecast by Region (2025-2030)
- 12.2 Americas Forecast by Country
- 12.3 APAC Forecast by Region
- 12.4 Europe Forecast by Country
- 12.5 Middle East & Africa Forecast by Country
- 12.6 Global White Putty Forecast by Type
- 12.7 Global White Putty Forecast by Application

#### 13 KEY PLAYERS ANALYSIS



- 13.1 Birla White
  - 13.1.1 Birla White Company Information
  - 13.1.2 Birla White White Putty Product Portfolios and Specifications
  - 13.1.3 Birla White White Putty Sales, Revenue, Price and Gross Margin (2019-2024)
- 13.1.4 Birla White Main Business Overview
- 13.1.5 Birla White Latest Developments
- 13.2 J.K. Cement Ltd
  - 13.2.1 J.K. Cement Ltd Company Information
  - 13.2.2 J.K. Cement Ltd White Putty Product Portfolios and Specifications
- 13.2.3 J.K. Cement Ltd White Putty Sales, Revenue, Price and Gross Margin (2019-2024)
  - 13.2.4 J.K. Cement Ltd Main Business Overview
- 13.2.5 J.K. Cement Ltd Latest Developments
- 13.3 Meichao
  - 13.3.1 Meichao Company Information
  - 13.3.2 Meichao White Putty Product Portfolios and Specifications
- 13.3.3 Meichao White Putty Sales, Revenue, Price and Gross Margin (2019-2024)
- 13.3.4 Meichao Main Business Overview
- 13.3.5 Meichao Latest Developments
- 13.4 Nippon Paint
  - 13.4.1 Nippon Paint Company Information
  - 13.4.2 Nippon Paint White Putty Product Portfolios and Specifications
  - 13.4.3 Nippon Paint White Putty Sales, Revenue, Price and Gross Margin (2019-2024)
  - 13.4.4 Nippon Paint Main Business Overview
  - 13.4.5 Nippon Paint Latest Developments
- 13.5 Mapei
  - 13.5.1 Mapei Company Information
  - 13.5.2 Mapei White Putty Product Portfolios and Specifications
  - 13.5.3 Mapei White Putty Sales, Revenue, Price and Gross Margin (2019-2024)
  - 13.5.4 Mapei Main Business Overview
  - 13.5.5 Mapei Latest Developments
- 13.6 Saint Gobain
  - 13.6.1 Saint Gobain Company Information
  - 13.6.2 Saint Gobain White Putty Product Portfolios and Specifications
  - 13.6.3 Saint Gobain White Putty Sales, Revenue, Price and Gross Margin (2019-2024)
  - 13.6.4 Saint Gobain Main Business Overview
  - 13.6.5 Saint Gobain Latest Developments
- 13.7 Platinum Waltech
- 13.7.1 Platinum Waltech Company Information



- 13.7.2 Platinum Waltech White Putty Product Portfolios and Specifications
- 13.7.3 Platinum Waltech White Putty Sales, Revenue, Price and Gross Margin (2019-2024)
  - 13.7.4 Platinum Waltech Main Business Overview
  - 13.7.5 Platinum Waltech Latest Developments
- 13.8 Dulux
  - 13.8.1 Dulux Company Information
  - 13.8.2 Dulux White Putty Product Portfolios and Specifications
  - 13.8.3 Dulux White Putty Sales, Revenue, Price and Gross Margin (2019-2024)
  - 13.8.4 Dulux Main Business Overview
- 13.8.5 Dulux Latest Developments
- 13.9 SKShu
  - 13.9.1 SKShu Company Information
  - 13.9.2 SKShu White Putty Product Portfolios and Specifications
  - 13.9.3 SKShu White Putty Sales, Revenue, Price and Gross Margin (2019-2024)
  - 13.9.4 SKShu Main Business Overview
  - 13.9.5 SKShu Latest Developments
- 13.10 Walplast
  - 13.10.1 Walplast Company Information
  - 13.10.2 Walplast White Putty Product Portfolios and Specifications
  - 13.10.3 Walplast White Putty Sales, Revenue, Price and Gross Margin (2019-2024)
  - 13.10.4 Walplast Main Business Overview
  - 13.10.5 Walplast Latest Developments
- 13.11 LIONS
  - 13.11.1 LIONS Company Information
  - 13.11.2 LIONS White Putty Product Portfolios and Specifications
  - 13.11.3 LIONS White Putty Sales, Revenue, Price and Gross Margin (2019-2024)
  - 13.11.4 LIONS Main Business Overview
  - 13.11.5 LIONS Latest Developments
- 13.12 Bauhinia
- 13.12.1 Bauhinia Company Information
- 13.12.2 Bauhinia White Putty Product Portfolios and Specifications
- 13.12.3 Bauhinia White Putty Sales, Revenue, Price and Gross Margin (2019-2024)
- 13.12.4 Bauhinia Main Business Overview
- 13.12.5 Bauhinia Latest Developments
- 13.13 Duobang
  - 13.13.1 Duobang Company Information
  - 13.13.2 Duobang White Putty Product Portfolios and Specifications
- 13.13.3 Duobang White Putty Sales, Revenue, Price and Gross Margin (2019-2024)



- 13.13.4 Duobang Main Business Overview
- 13.13.5 Duobang Latest Developments
- **13.14 MEIHUI** 
  - 13.14.1 MEIHUI Company Information
  - 13.14.2 MEIHUI White Putty Product Portfolios and Specifications
  - 13.14.3 MEIHUI White Putty Sales, Revenue, Price and Gross Margin (2019-2024)
  - 13.14.4 MEIHUI Main Business Overview
  - 13.14.5 MEIHUI Latest Developments
- 13.15 Langood
  - 13.15.1 Langood Company Information
  - 13.15.2 Langood White Putty Product Portfolios and Specifications
  - 13.15.3 Langood White Putty Sales, Revenue, Price and Gross Margin (2019-2024)
  - 13.15.4 Langood Main Business Overview
- 13.15.5 Langood Latest Developments
- 13.16 Asian Paints
  - 13.16.1 Asian Paints Company Information
  - 13.16.2 Asian Paints White Putty Product Portfolios and Specifications
- 13.16.3 Asian Paints White Putty Sales, Revenue, Price and Gross Margin (2019-2024)
  - 13.16.4 Asian Paints Main Business Overview
  - 13.16.5 Asian Paints Latest Developments

## 14 RESEARCH FINDINGS AND CONCLUSION



## **List Of Tables**

## LIST OF TABLES

- Table 1. White Putty Annual Sales CAGR by Geographic Region (2019, 2023 & 2030) & (\$ millions)
- Table 2. White Putty Annual Sales CAGR by Country/Region (2019, 2023 & 2030) & (\$ millions)
- Table 3. Major Players of Interior Wall Putty Powder
- Table 4. Major Players of Exterior Wall Putty Powder
- Table 5. Global White Putty Sales by Type (2019-2024) & (Tons)
- Table 6. Global White Putty Sales Market Share by Type (2019-2024)
- Table 7. Global White Putty Revenue by Type (2019-2024) & (\$ million)
- Table 8. Global White Putty Revenue Market Share by Type (2019-2024)
- Table 9. Global White Putty Sale Price by Type (2019-2024) & (US\$/Ton)
- Table 10. Global White Putty Sales by Application (2019-2024) & (Tons)
- Table 11. Global White Putty Sales Market Share by Application (2019-2024)
- Table 12. Global White Putty Revenue by Application (2019-2024)
- Table 13. Global White Putty Revenue Market Share by Application (2019-2024)
- Table 14. Global White Putty Sale Price by Application (2019-2024) & (US\$/Ton)
- Table 15. Global White Putty Sales by Company (2019-2024) & (Tons)
- Table 16. Global White Putty Sales Market Share by Company (2019-2024)
- Table 17. Global White Putty Revenue by Company (2019-2024) (\$ Millions)
- Table 18. Global White Putty Revenue Market Share by Company (2019-2024)
- Table 19. Global White Putty Sale Price by Company (2019-2024) & (US\$/Ton)
- Table 20. Key Manufacturers White Putty Producing Area Distribution and Sales Area
- Table 21. Players White Putty Products Offered
- Table 22. White Putty Concentration Ratio (CR3, CR5 and CR10) & (2019-2024)
- Table 23. New Products and Potential Entrants
- Table 24. Mergers & Acquisitions, Expansion
- Table 25. Global White Putty Sales by Geographic Region (2019-2024) & (Tons)
- Table 26. Global White Putty Sales Market Share Geographic Region (2019-2024)
- Table 27. Global White Putty Revenue by Geographic Region (2019-2024) & (\$ millions)
- Table 28. Global White Putty Revenue Market Share by Geographic Region (2019-2024)
- Table 29. Global White Putty Sales by Country/Region (2019-2024) & (Tons)
- Table 30. Global White Putty Sales Market Share by Country/Region (2019-2024)
- Table 31. Global White Putty Revenue by Country/Region (2019-2024) & (\$ millions)



- Table 32. Global White Putty Revenue Market Share by Country/Region (2019-2024)
- Table 33. Americas White Putty Sales by Country (2019-2024) & (Tons)
- Table 34. Americas White Putty Sales Market Share by Country (2019-2024)
- Table 35. Americas White Putty Revenue by Country (2019-2024) & (\$ Millions)
- Table 36. Americas White Putty Revenue Market Share by Country (2019-2024)
- Table 37. Americas White Putty Sales by Type (2019-2024) & (Tons)
- Table 38. Americas White Putty Sales by Application (2019-2024) & (Tons)
- Table 39. APAC White Putty Sales by Region (2019-2024) & (Tons)
- Table 40. APAC White Putty Sales Market Share by Region (2019-2024)
- Table 41. APAC White Putty Revenue by Region (2019-2024) & (\$ Millions)
- Table 42. APAC White Putty Revenue Market Share by Region (2019-2024)
- Table 43. APAC White Putty Sales by Type (2019-2024) & (Tons)
- Table 44. APAC White Putty Sales by Application (2019-2024) & (Tons)
- Table 45. Europe White Putty Sales by Country (2019-2024) & (Tons)
- Table 46. Europe White Putty Sales Market Share by Country (2019-2024)
- Table 47. Europe White Putty Revenue by Country (2019-2024) & (\$ Millions)
- Table 48. Europe White Putty Revenue Market Share by Country (2019-2024)
- Table 49. Europe White Putty Sales by Type (2019-2024) & (Tons)
- Table 50. Europe White Putty Sales by Application (2019-2024) & (Tons)
- Table 51. Middle East & Africa White Putty Sales by Country (2019-2024) & (Tons)
- Table 52. Middle East & Africa White Putty Sales Market Share by Country (2019-2024)
- Table 53. Middle East & Africa White Putty Revenue by Country (2019-2024) & (\$ Millions)
- Table 54. Middle East & Africa White Putty Revenue Market Share by Country (2019-2024)
- Table 55. Middle East & Africa White Putty Sales by Type (2019-2024) & (Tons)
- Table 56. Middle East & Africa White Putty Sales by Application (2019-2024) & (Tons)
- Table 57. Key Market Drivers & Growth Opportunities of White Putty
- Table 58. Key Market Challenges & Risks of White Putty
- Table 59. Key Industry Trends of White Putty
- Table 60. White Putty Raw Material
- Table 61. Key Suppliers of Raw Materials
- Table 62. White Putty Distributors List
- Table 63. White Putty Customer List
- Table 64. Global White Putty Sales Forecast by Region (2025-2030) & (Tons)
- Table 65. Global White Putty Revenue Forecast by Region (2025-2030) & (\$ millions)
- Table 66. Americas White Putty Sales Forecast by Country (2025-2030) & (Tons)
- Table 67. Americas White Putty Revenue Forecast by Country (2025-2030) & (\$ millions)



- Table 68. APAC White Putty Sales Forecast by Region (2025-2030) & (Tons)
- Table 69. APAC White Putty Revenue Forecast by Region (2025-2030) & (\$ millions)
- Table 70. Europe White Putty Sales Forecast by Country (2025-2030) & (Tons)
- Table 71. Europe White Putty Revenue Forecast by Country (2025-2030) & (\$ millions)
- Table 72. Middle East & Africa White Putty Sales Forecast by Country (2025-2030) & (Tons)
- Table 73. Middle East & Africa White Putty Revenue Forecast by Country (2025-2030) & (\$ millions)
- Table 74. Global White Putty Sales Forecast by Type (2025-2030) & (Tons)
- Table 75. Global White Putty Revenue Forecast by Type (2025-2030) & (\$ Millions)
- Table 76. Global White Putty Sales Forecast by Application (2025-2030) & (Tons)
- Table 77. Global White Putty Revenue Forecast by Application (2025-2030) & (\$ Millions)
- Table 78. Birla White Basic Information, White Putty Manufacturing Base, Sales Area and Its Competitors
- Table 79. Birla White White Putty Product Portfolios and Specifications
- Table 80. Birla White White Putty Sales (Tons), Revenue (\$ Million), Price (US\$/Ton) and Gross Margin (2019-2024)
- Table 81. Birla White Main Business
- Table 82. Birla White Latest Developments
- Table 83. J.K. Cement Ltd Basic Information, White Putty Manufacturing Base, Sales Area and Its Competitors
- Table 84. J.K. Cement Ltd White Putty Product Portfolios and Specifications
- Table 85. J.K. Cement Ltd White Putty Sales (Tons), Revenue (\$ Million), Price (US\$/Ton) and Gross Margin (2019-2024)
- Table 86. J.K. Cement Ltd Main Business
- Table 87. J.K. Cement Ltd Latest Developments
- Table 88. Meichao Basic Information, White Putty Manufacturing Base, Sales Area and Its Competitors
- Table 89. Meichao White Putty Product Portfolios and Specifications
- Table 90. Meichao White Putty Sales (Tons), Revenue (\$ Million), Price (US\$/Ton) and Gross Margin (2019-2024)
- Table 91. Meichao Main Business
- Table 92. Meichao Latest Developments
- Table 93. Nippon Paint Basic Information, White Putty Manufacturing Base, Sales Area and Its Competitors
- Table 94. Nippon Paint White Putty Product Portfolios and Specifications
- Table 95. Nippon Paint White Putty Sales (Tons), Revenue (\$ Million), Price (US\$/Ton) and Gross Margin (2019-2024)



Table 96. Nippon Paint Main Business

Table 97. Nippon Paint Latest Developments

Table 98. Mapei Basic Information, White Putty Manufacturing Base, Sales Area and Its Competitors

Table 99. Mapei White Putty Product Portfolios and Specifications

Table 100. Mapei White Putty Sales (Tons), Revenue (\$ Million), Price (US\$/Ton) and Gross Margin (2019-2024)

Table 101. Mapei Main Business

Table 102. Mapei Latest Developments

Table 103. Saint Gobain Basic Information, White Putty Manufacturing Base, Sales Area and Its Competitors

Table 104. Saint Gobain White Putty Product Portfolios and Specifications

Table 105. Saint Gobain White Putty Sales (Tons), Revenue (\$ Million), Price

(US\$/Ton) and Gross Margin (2019-2024)

Table 106. Saint Gobain Main Business

Table 107. Saint Gobain Latest Developments

Table 108. Platinum Waltech Basic Information, White Putty Manufacturing Base, Sales Area and Its Competitors

Table 109. Platinum Waltech White Putty Product Portfolios and Specifications

Table 110. Platinum Waltech White Putty Sales (Tons), Revenue (\$ Million), Price (US\$/Ton) and Gross Margin (2019-2024)

Table 111. Platinum Waltech Main Business

Table 112. Platinum Waltech Latest Developments

Table 113. Dulux Basic Information, White Putty Manufacturing Base, Sales Area and Its Competitors

Table 114. Dulux White Putty Product Portfolios and Specifications

Table 115. Dulux White Putty Sales (Tons), Revenue (\$ Million), Price (US\$/Ton) and Gross Margin (2019-2024)

Table 116. Dulux Main Business

Table 117. Dulux Latest Developments

Table 118. SKShu Basic Information, White Putty Manufacturing Base, Sales Area and Its Competitors

Table 119. SKShu White Putty Product Portfolios and Specifications

Table 120. SKShu White Putty Sales (Tons), Revenue (\$ Million), Price (US\$/Ton) and Gross Margin (2019-2024)

Table 121. SKShu Main Business

Table 122. SKShu Latest Developments

Table 123. Walplast Basic Information, White Putty Manufacturing Base, Sales Area and Its Competitors



Table 124. Walplast White Putty Product Portfolios and Specifications

Table 125. Walplast White Putty Sales (Tons), Revenue (\$ Million), Price (US\$/Ton)

and Gross Margin (2019-2024)

Table 126. Walplast Main Business

Table 127. Walplast Latest Developments

Table 128. LIONS Basic Information, White Putty Manufacturing Base, Sales Area and Its Competitors

Table 129. LIONS White Putty Product Portfolios and Specifications

Table 130. LIONS White Putty Sales (Tons), Revenue (\$ Million), Price (US\$/Ton) and Gross Margin (2019-2024)

Table 131. LIONS Main Business

Table 132. LIONS Latest Developments

Table 133. Bauhinia Basic Information, White Putty Manufacturing Base, Sales Area and Its Competitors

Table 134. Bauhinia White Putty Product Portfolios and Specifications

Table 135. Bauhinia White Putty Sales (Tons), Revenue (\$ Million), Price (US\$/Ton) and Gross Margin (2019-2024)

Table 136. Bauhinia Main Business

Table 137. Bauhinia Latest Developments

Table 138. Duobang Basic Information, White Putty Manufacturing Base, Sales Area and Its Competitors

Table 139. Duobang White Putty Product Portfolios and Specifications

Table 140. Duobang White Putty Sales (Tons), Revenue (\$ Million), Price (US\$/Ton) and Gross Margin (2019-2024)

Table 141. Duobang Main Business

Table 142. Duobang Latest Developments

Table 143. MEIHUI Basic Information, White Putty Manufacturing Base, Sales Area and Its Competitors

Table 144. MEIHUI White Putty Product Portfolios and Specifications

Table 145. MEIHUI White Putty Sales (Tons), Revenue (\$ Million), Price (US\$/Ton) and Gross Margin (2019-2024)

Table 146. MEIHUI Main Business

Table 147. MEIHUI Latest Developments

Table 148. Langood Basic Information, White Putty Manufacturing Base, Sales Area and Its Competitors

Table 149. Langood White Putty Product Portfolios and Specifications

Table 150. Langood White Putty Sales (Tons), Revenue (\$ Million), Price (US\$/Ton) and Gross Margin (2019-2024)

Table 151. Langood Main Business



Table 152. Langood Latest Developments

Table 153. Asian Paints Basic Information, White Putty Manufacturing Base, Sales Area and Its Competitors

Table 154. Asian Paints White Putty Product Portfolios and Specifications

Table 155. Asian Paints White Putty Sales (Tons), Revenue (\$ Million), Price (US\$/Ton) and Gross Margin (2019-2024)

Table 156. Asian Paints Main Business

Table 157. Asian Paints Latest Developments



## **List Of Figures**

## LIST OF FIGURES

- Figure 1. Picture of White Putty
- Figure 2. White Putty Report Years Considered
- Figure 3. Research Objectives
- Figure 4. Research Methodology
- Figure 5. Research Process and Data Source
- Figure 6. Global White Putty Sales Growth Rate 2019-2030 (Tons)
- Figure 7. Global White Putty Revenue Growth Rate 2019-2030 (\$ Millions)
- Figure 8. White Putty Sales by Region (2019, 2023 & 2030) & (\$ Millions)
- Figure 9. Product Picture of Interior Wall Putty Powder
- Figure 10. Product Picture of Exterior Wall Putty Powder
- Figure 11. Global White Putty Sales Market Share by Type in 2023
- Figure 12. Global White Putty Revenue Market Share by Type (2019-2024)
- Figure 13. White Putty Consumed in Residential Building
- Figure 14. Global White Putty Market: Residential Building (2019-2024) & (Tons)
- Figure 15. White Putty Consumed in Commercial Building
- Figure 16. Global White Putty Market: Commercial Building (2019-2024) & (Tons)
- Figure 17. Global White Putty Sales Market Share by Application (2023)
- Figure 18. Global White Putty Revenue Market Share by Application in 2023
- Figure 19. White Putty Sales Market by Company in 2023 (Tons)
- Figure 20. Global White Putty Sales Market Share by Company in 2023
- Figure 21. White Putty Revenue Market by Company in 2023 (\$ Million)
- Figure 22. Global White Putty Revenue Market Share by Company in 2023
- Figure 23. Global White Putty Sales Market Share by Geographic Region (2019-2024)
- Figure 24. Global White Putty Revenue Market Share by Geographic Region in 2023
- Figure 25. Americas White Putty Sales 2019-2024 (Tons)
- Figure 26. Americas White Putty Revenue 2019-2024 (\$ Millions)
- Figure 27. APAC White Putty Sales 2019-2024 (Tons)
- Figure 28. APAC White Putty Revenue 2019-2024 (\$ Millions)
- Figure 29. Europe White Putty Sales 2019-2024 (Tons)
- Figure 30. Europe White Putty Revenue 2019-2024 (\$ Millions)
- Figure 31. Middle East & Africa White Putty Sales 2019-2024 (Tons)
- Figure 32. Middle East & Africa White Putty Revenue 2019-2024 (\$ Millions)
- Figure 33. Americas White Putty Sales Market Share by Country in 2023
- Figure 34. Americas White Putty Revenue Market Share by Country in 2023
- Figure 35. Americas White Putty Sales Market Share by Type (2019-2024)



- Figure 36. Americas White Putty Sales Market Share by Application (2019-2024)
- Figure 37. United States White Putty Revenue Growth 2019-2024 (\$ Millions)
- Figure 38. Canada White Putty Revenue Growth 2019-2024 (\$ Millions)
- Figure 39. Mexico White Putty Revenue Growth 2019-2024 (\$ Millions)
- Figure 40. Brazil White Putty Revenue Growth 2019-2024 (\$ Millions)
- Figure 41. APAC White Putty Sales Market Share by Region in 2023
- Figure 42. APAC White Putty Revenue Market Share by Regions in 2023
- Figure 43. APAC White Putty Sales Market Share by Type (2019-2024)
- Figure 44. APAC White Putty Sales Market Share by Application (2019-2024)
- Figure 45. China White Putty Revenue Growth 2019-2024 (\$ Millions)
- Figure 46. Japan White Putty Revenue Growth 2019-2024 (\$ Millions)
- Figure 47. South Korea White Putty Revenue Growth 2019-2024 (\$ Millions)
- Figure 48. Southeast Asia White Putty Revenue Growth 2019-2024 (\$ Millions)
- Figure 49. India White Putty Revenue Growth 2019-2024 (\$ Millions)
- Figure 50. Australia White Putty Revenue Growth 2019-2024 (\$ Millions)
- Figure 51. China Taiwan White Putty Revenue Growth 2019-2024 (\$ Millions)
- Figure 52. Europe White Putty Sales Market Share by Country in 2023
- Figure 53. Europe White Putty Revenue Market Share by Country in 2023
- Figure 54. Europe White Putty Sales Market Share by Type (2019-2024)
- Figure 55. Europe White Putty Sales Market Share by Application (2019-2024)
- Figure 56. Germany White Putty Revenue Growth 2019-2024 (\$ Millions)
- Figure 57. France White Putty Revenue Growth 2019-2024 (\$ Millions)
- Figure 58. UK White Putty Revenue Growth 2019-2024 (\$ Millions)
- Figure 59. Italy White Putty Revenue Growth 2019-2024 (\$ Millions)
- Figure 60. Russia White Putty Revenue Growth 2019-2024 (\$ Millions)
- Figure 61. Middle East & Africa White Putty Sales Market Share by Country in 2023
- Figure 62. Middle East & Africa White Putty Revenue Market Share by Country in 2023
- Figure 63. Middle East & Africa White Putty Sales Market Share by Type (2019-2024)
- Figure 64. Middle East & Africa White Putty Sales Market Share by Application (2019-2024)
- Figure 65. Egypt White Putty Revenue Growth 2019-2024 (\$ Millions)
- Figure 66. South Africa White Putty Revenue Growth 2019-2024 (\$ Millions)
- Figure 67. Israel White Putty Revenue Growth 2019-2024 (\$ Millions)
- Figure 68. Turkey White Putty Revenue Growth 2019-2024 (\$ Millions)
- Figure 69. GCC Country White Putty Revenue Growth 2019-2024 (\$ Millions)
- Figure 70. Manufacturing Cost Structure Analysis of White Putty in 2023
- Figure 71. Manufacturing Process Analysis of White Putty
- Figure 72. Industry Chain Structure of White Putty
- Figure 73. Channels of Distribution



- Figure 74. Global White Putty Sales Market Forecast by Region (2025-2030)
- Figure 75. Global White Putty Revenue Market Share Forecast by Region (2025-2030)
- Figure 76. Global White Putty Sales Market Share Forecast by Type (2025-2030)
- Figure 77. Global White Putty Revenue Market Share Forecast by Type (2025-2030)
- Figure 78. Global White Putty Sales Market Share Forecast by Application (2025-2030)
- Figure 79. Global White Putty Revenue Market Share Forecast by Application (2025-2030)



## I would like to order

Product name: Global White Putty Market Growth 2024-2030

Product link: https://marketpublishers.com/r/GA67D0C44FD1EN.html

Price: US\$ 3,660.00 (Single User License / Electronic Delivery)

If you want to order Corporate License or Hard Copy, please, contact our Customer

Service:

info@marketpublishers.com

## **Payment**

First name: Last name:

To pay by Credit Card (Visa, MasterCard, American Express, PayPal), please, click button on product page <a href="https://marketpublishers.com/r/GA67D0C44FD1EN.html">https://marketpublishers.com/r/GA67D0C44FD1EN.html</a>

Please, note that by ordering from marketpublishers.com you are agreeing to our Terms

To pay by Wire Transfer, please, fill in your contact details in the form below:

Email:	
Company:	
Address:	
City:	
Zip code:	
Country:	
Tel:	
Fax:	
Your message:	
	**All fields are required
	Custumer signature

& Conditions at https://marketpublishers.com/docs/terms.html

and fax the completed form to +44 20 7900 3970

To place an order via fax simply print this form, fill in the information below

Global White Putty Market Growth 2024-2030