

Global Whisky Glasses Market Growth 2024-2030

https://marketpublishers.com/r/G0E00D7E3513EN.html

Date: June 2024

Pages: 118

Price: US\$ 3,660.00 (Single User License)

ID: G0E00D7E3513EN

Abstracts

The report requires updating with new data and is sent in 48 hours after order is placed.

According to our LPI (LP Information) latest study, the global Whisky Glasses market size was valued at US\$ million in 2023. With growing demand in downstream market, the Whisky Glasses is forecast to a readjusted size of US\$ million by 2030 with a CAGR of % during review period.

The research report highlights the growth potential of the global Whisky Glasses market. Whisky Glasses are expected to show stable growth in the future market. However, product differentiation, reducing costs, and supply chain optimization remain crucial for the widespread adoption of Whisky Glasses. Market players need to invest in research and development, forge strategic partnerships, and align their offerings with evolving consumer preferences to capitalize on the immense opportunities presented by the Whisky Glasses market.

Whisky glasses are shaped to enhance the experience of drinking and nosing whisky. The most popular glasses feature a bulbous body shape which allows aromas to collect and be directed through a narrow rim.

Key Features:

The report on Whisky Glasses market reflects various aspects and provide valuable insights into the industry.

Market Size and Growth: The research report provide an overview of the current size and growth of the Whisky Glasses market. It may include historical data, market segmentation by Type (e.g., General Glasses, Crystal Glasses), and regional breakdowns.



Market Drivers and Challenges: The report can identify and analyse the factors driving the growth of the Whisky Glasses market, such as government regulations, environmental concerns, technological advancements, and changing consumer preferences. It can also highlight the challenges faced by the industry, including infrastructure limitations, range anxiety, and high upfront costs.

Competitive Landscape: The research report provides analysis of the competitive landscape within the Whisky Glasses market. It includes profiles of key players, their market share, strategies, and product offerings. The report can also highlight emerging players and their potential impact on the market.

Technological Developments: The research report can delve into the latest technological developments in the Whisky Glasses industry. This include advancements in Whisky Glasses technology, Whisky Glasses new entrants, Whisky Glasses new investment, and other innovations that are shaping the future of Whisky Glasses.

Downstream Procumbent Preference: The report can shed light on customer procumbent behaviour and adoption trends in the Whisky Glasses market. It includes factors influencing customer ' purchasing decisions, preferences for Whisky Glasses product.

Government Policies and Incentives: The research report analyse the impact of government policies and incentives on the Whisky Glasses market. This may include an assessment of regulatory frameworks, subsidies, tax incentives, and other measures aimed at promoting Whisky Glasses market. The report also evaluates the effectiveness of these policies in driving market growth.

Environmental Impact and Sustainability: The research report assess the environmental impact and sustainability aspects of the Whisky Glasses market.

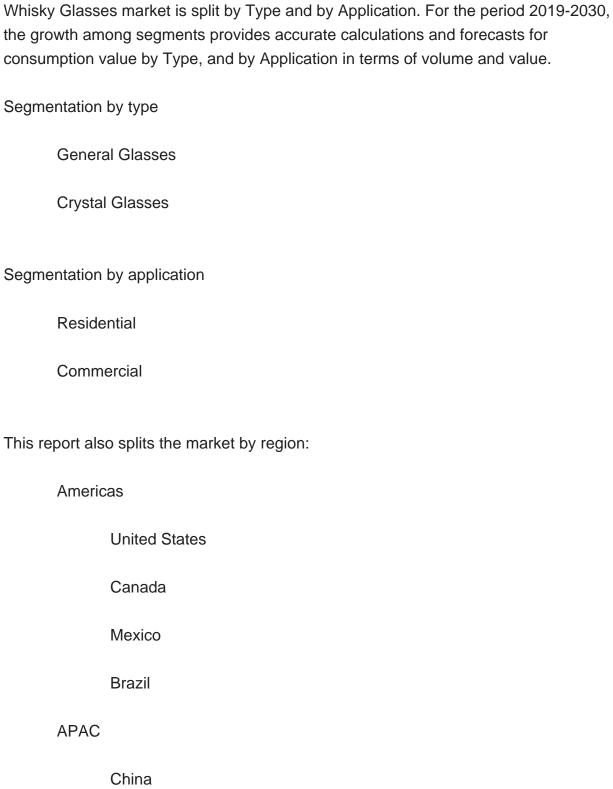
Market Forecasts and Future Outlook: Based on the analysis conducted, the research report provide market forecasts and outlook for the Whisky Glasses industry. This includes projections of market size, growth rates, regional trends, and predictions on technological advancements and policy developments.

Recommendations and Opportunities: The report conclude with recommendations for industry stakeholders, policymakers, and investors. It highlights potential opportunities for market players to capitalize on emerging trends, overcome challenges, and



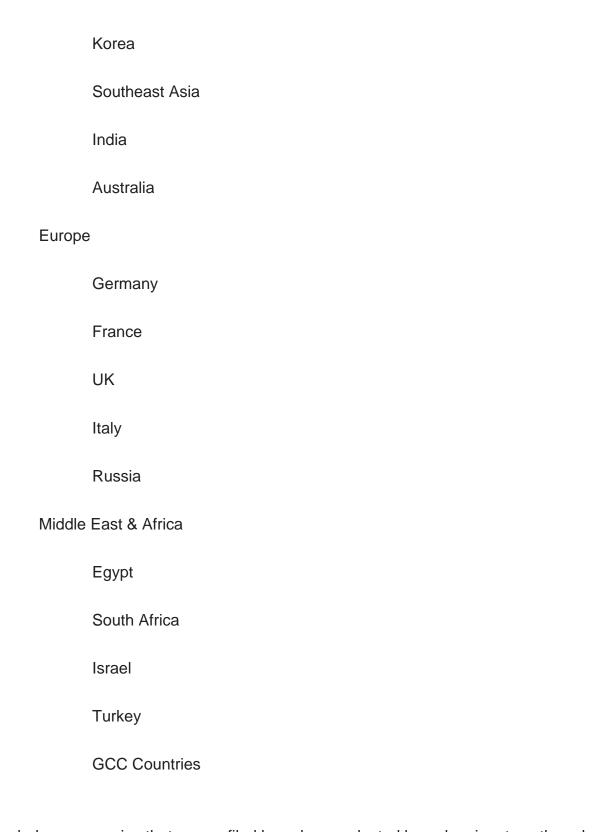
contribute to the growth and development of the Whisky Glasses market.

Market Segmentation:



Japan

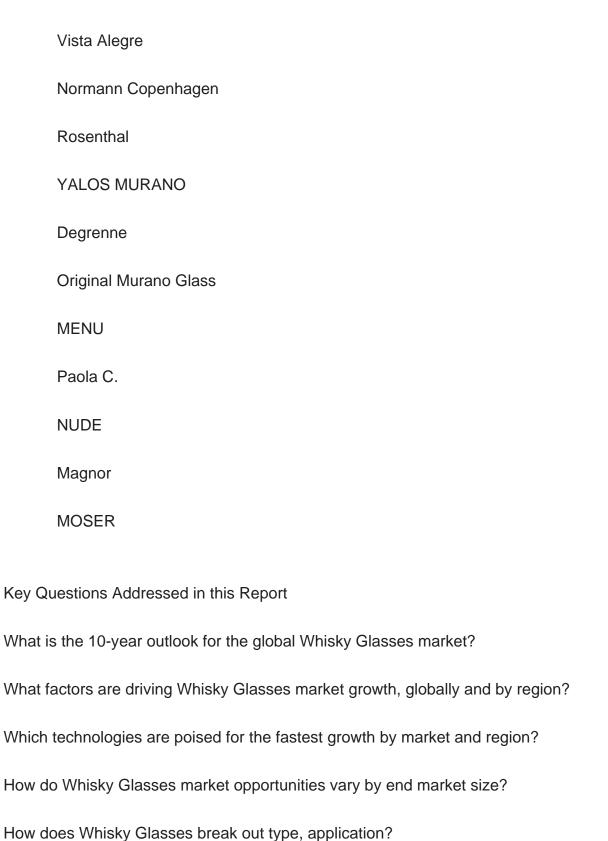




The below companies that are profiled have been selected based on inputs gathered from primary experts and analyzing the company's coverage, product portfolio, its market penetration.

Duccio di Segna







Contents

1 SCOPE OF THE REPORT

- 1.1 Market Introduction
- 1.2 Years Considered
- 1.3 Research Objectives
- 1.4 Market Research Methodology
- 1.5 Research Process and Data Source
- 1.6 Economic Indicators
- 1.7 Currency Considered
- 1.8 Market Estimation Caveats

2 EXECUTIVE SUMMARY

- 2.1 World Market Overview
 - 2.1.1 Global Whisky Glasses Annual Sales 2019-2030
- 2.1.2 World Current & Future Analysis for Whisky Glasses by Geographic Region, 2019, 2023 & 2030
- 2.1.3 World Current & Future Analysis for Whisky Glasses by Country/Region, 2019, 2023 & 2030
- 2.2 Whisky Glasses Segment by Type
 - 2.2.1 General Glasses
 - 2.2.2 Crystal Glasses
- 2.3 Whisky Glasses Sales by Type
 - 2.3.1 Global Whisky Glasses Sales Market Share by Type (2019-2024)
 - 2.3.2 Global Whisky Glasses Revenue and Market Share by Type (2019-2024)
 - 2.3.3 Global Whisky Glasses Sale Price by Type (2019-2024)
- 2.4 Whisky Glasses Segment by Application
 - 2.4.1 Residential
 - 2.4.2 Commercial
- 2.5 Whisky Glasses Sales by Application
 - 2.5.1 Global Whisky Glasses Sale Market Share by Application (2019-2024)
 - 2.5.2 Global Whisky Glasses Revenue and Market Share by Application (2019-2024)
 - 2.5.3 Global Whisky Glasses Sale Price by Application (2019-2024)

3 GLOBAL WHISKY GLASSES BY COMPANY

3.1 Global Whisky Glasses Breakdown Data by Company



- 3.1.1 Global Whisky Glasses Annual Sales by Company (2019-2024)
- 3.1.2 Global Whisky Glasses Sales Market Share by Company (2019-2024)
- 3.2 Global Whisky Glasses Annual Revenue by Company (2019-2024)
 - 3.2.1 Global Whisky Glasses Revenue by Company (2019-2024)
 - 3.2.2 Global Whisky Glasses Revenue Market Share by Company (2019-2024)
- 3.3 Global Whisky Glasses Sale Price by Company
- 3.4 Key Manufacturers Whisky Glasses Producing Area Distribution, Sales Area, Product Type
- 3.4.1 Key Manufacturers Whisky Glasses Product Location Distribution
- 3.4.2 Players Whisky Glasses Products Offered
- 3.5 Market Concentration Rate Analysis
 - 3.5.1 Competition Landscape Analysis
- 3.5.2 Concentration Ratio (CR3, CR5 and CR10) & (2019-2024)
- 3.6 New Products and Potential Entrants
- 3.7 Mergers & Acquisitions, Expansion

4 WORLD HISTORIC REVIEW FOR WHISKY GLASSES BY GEOGRAPHIC REGION

- 4.1 World Historic Whisky Glasses Market Size by Geographic Region (2019-2024)
- 4.1.1 Global Whisky Glasses Annual Sales by Geographic Region (2019-2024)
- 4.1.2 Global Whisky Glasses Annual Revenue by Geographic Region (2019-2024)
- 4.2 World Historic Whisky Glasses Market Size by Country/Region (2019-2024)
 - 4.2.1 Global Whisky Glasses Annual Sales by Country/Region (2019-2024)
- 4.2.2 Global Whisky Glasses Annual Revenue by Country/Region (2019-2024)
- 4.3 Americas Whisky Glasses Sales Growth
- 4.4 APAC Whisky Glasses Sales Growth
- 4.5 Europe Whisky Glasses Sales Growth
- 4.6 Middle East & Africa Whisky Glasses Sales Growth

5 AMERICAS

- 5.1 Americas Whisky Glasses Sales by Country
 - 5.1.1 Americas Whisky Glasses Sales by Country (2019-2024)
 - 5.1.2 Americas Whisky Glasses Revenue by Country (2019-2024)
- 5.2 Americas Whisky Glasses Sales by Type
- 5.3 Americas Whisky Glasses Sales by Application
- 5.4 United States
- 5.5 Canada
- 5.6 Mexico



5.7 Brazil

6 APAC

- 6.1 APAC Whisky Glasses Sales by Region
 - 6.1.1 APAC Whisky Glasses Sales by Region (2019-2024)
- 6.1.2 APAC Whisky Glasses Revenue by Region (2019-2024)
- 6.2 APAC Whisky Glasses Sales by Type
- 6.3 APAC Whisky Glasses Sales by Application
- 6.4 China
- 6.5 Japan
- 6.6 South Korea
- 6.7 Southeast Asia
- 6.8 India
- 6.9 Australia
- 6.10 China Taiwan

7 EUROPE

- 7.1 Europe Whisky Glasses by Country
 - 7.1.1 Europe Whisky Glasses Sales by Country (2019-2024)
 - 7.1.2 Europe Whisky Glasses Revenue by Country (2019-2024)
- 7.2 Europe Whisky Glasses Sales by Type
- 7.3 Europe Whisky Glasses Sales by Application
- 7.4 Germany
- 7.5 France
- 7.6 UK
- 7.7 Italy
- 7.8 Russia

8 MIDDLE EAST & AFRICA

- 8.1 Middle East & Africa Whisky Glasses by Country
 - 8.1.1 Middle East & Africa Whisky Glasses Sales by Country (2019-2024)
 - 8.1.2 Middle East & Africa Whisky Glasses Revenue by Country (2019-2024)
- 8.2 Middle East & Africa Whisky Glasses Sales by Type
- 8.3 Middle East & Africa Whisky Glasses Sales by Application
- 8.4 Egypt
- 8.5 South Africa



- 8.6 Israel
- 8.7 Turkey
- 8.8 GCC Countries

9 MARKET DRIVERS, CHALLENGES AND TRENDS

- 9.1 Market Drivers & Growth Opportunities
- 9.2 Market Challenges & Risks
- 9.3 Industry Trends

10 MANUFACTURING COST STRUCTURE ANALYSIS

- 10.1 Raw Material and Suppliers
- 10.2 Manufacturing Cost Structure Analysis of Whisky Glasses
- 10.3 Manufacturing Process Analysis of Whisky Glasses
- 10.4 Industry Chain Structure of Whisky Glasses

11 MARKETING, DISTRIBUTORS AND CUSTOMER

- 11.1 Sales Channel
 - 11.1.1 Direct Channels
 - 11.1.2 Indirect Channels
- 11.2 Whisky Glasses Distributors
- 11.3 Whisky Glasses Customer

12 WORLD FORECAST REVIEW FOR WHISKY GLASSES BY GEOGRAPHIC REGION

- 12.1 Global Whisky Glasses Market Size Forecast by Region
 - 12.1.1 Global Whisky Glasses Forecast by Region (2025-2030)
- 12.1.2 Global Whisky Glasses Annual Revenue Forecast by Region (2025-2030)
- 12.2 Americas Forecast by Country
- 12.3 APAC Forecast by Region
- 12.4 Europe Forecast by Country
- 12.5 Middle East & Africa Forecast by Country
- 12.6 Global Whisky Glasses Forecast by Type
- 12.7 Global Whisky Glasses Forecast by Application

13 KEY PLAYERS ANALYSIS



- 13.1 Duccio di Segna
 - 13.1.1 Duccio di Segna Company Information
 - 13.1.2 Duccio di Segna Whisky Glasses Product Portfolios and Specifications
- 13.1.3 Duccio di Segna Whisky Glasses Sales, Revenue, Price and Gross Margin (2019-2024)
 - 13.1.4 Duccio di Segna Main Business Overview
 - 13.1.5 Duccio di Segna Latest Developments
- 13.2 Vista Alegre
 - 13.2.1 Vista Alegre Company Information
 - 13.2.2 Vista Alegre Whisky Glasses Product Portfolios and Specifications
- 13.2.3 Vista Alegre Whisky Glasses Sales, Revenue, Price and Gross Margin (2019-2024)
 - 13.2.4 Vista Alegre Main Business Overview
 - 13.2.5 Vista Alegre Latest Developments
- 13.3 Normann Copenhagen
 - 13.3.1 Normann Copenhagen Company Information
 - 13.3.2 Normann Copenhagen Whisky Glasses Product Portfolios and Specifications
- 13.3.3 Normann Copenhagen Whisky Glasses Sales, Revenue, Price and Gross Margin (2019-2024)
 - 13.3.4 Normann Copenhagen Main Business Overview
 - 13.3.5 Normann Copenhagen Latest Developments
- 13.4 Rosenthal
 - 13.4.1 Rosenthal Company Information
 - 13.4.2 Rosenthal Whisky Glasses Product Portfolios and Specifications
- 13.4.3 Rosenthal Whisky Glasses Sales, Revenue, Price and Gross Margin (2019-2024)
 - 13.4.4 Rosenthal Main Business Overview
 - 13.4.5 Rosenthal Latest Developments
- 13.5 YALOS MURANO
 - 13.5.1 YALOS MURANO Company Information
 - 13.5.2 YALOS MURANO Whisky Glasses Product Portfolios and Specifications
- 13.5.3 YALOS MURANO Whisky Glasses Sales, Revenue, Price and Gross Margin (2019-2024)
 - 13.5.4 YALOS MURANO Main Business Overview
 - 13.5.5 YALOS MURANO Latest Developments
- 13.6 Degrenne
 - 13.6.1 Degrenne Company Information
- 13.6.2 Degrenne Whisky Glasses Product Portfolios and Specifications



- 13.6.3 Degrenne Whisky Glasses Sales, Revenue, Price and Gross Margin (2019-2024)
 - 13.6.4 Degrenne Main Business Overview
 - 13.6.5 Degrenne Latest Developments
- 13.7 Original Murano Glass
 - 13.7.1 Original Murano Glass Company Information
- 13.7.2 Original Murano Glass Whisky Glasses Product Portfolios and Specifications
- 13.7.3 Original Murano Glass Whisky Glasses Sales, Revenue, Price and Gross Margin (2019-2024)
 - 13.7.4 Original Murano Glass Main Business Overview
 - 13.7.5 Original Murano Glass Latest Developments
- 13.8 MENU
- 13.8.1 MENU Company Information
- 13.8.2 MENU Whisky Glasses Product Portfolios and Specifications
- 13.8.3 MENU Whisky Glasses Sales, Revenue, Price and Gross Margin (2019-2024)
- 13.8.4 MENU Main Business Overview
- 13.8.5 MENU Latest Developments
- 13.9 Paola C.
 - 13.9.1 Paola C. Company Information
 - 13.9.2 Paola C. Whisky Glasses Product Portfolios and Specifications
 - 13.9.3 Paola C. Whisky Glasses Sales, Revenue, Price and Gross Margin (2019-2024)
 - 13.9.4 Paola C. Main Business Overview
 - 13.9.5 Paola C. Latest Developments
- 13.10 NUDE
 - 13.10.1 NUDE Company Information
 - 13.10.2 NUDE Whisky Glasses Product Portfolios and Specifications
 - 13.10.3 NUDE Whisky Glasses Sales, Revenue, Price and Gross Margin (2019-2024)
 - 13.10.4 NUDE Main Business Overview
- 13.10.5 NUDE Latest Developments
- 13.11 Magnor
 - 13.11.1 Magnor Company Information
 - 13.11.2 Magnor Whisky Glasses Product Portfolios and Specifications
 - 13.11.3 Magnor Whisky Glasses Sales, Revenue, Price and Gross Margin
- (2019-2024)
 - 13.11.4 Magnor Main Business Overview
 - 13.11.5 Magnor Latest Developments
- 13.12 MOSER
- 13.12.1 MOSER Company Information
- 13.12.2 MOSER Whisky Glasses Product Portfolios and Specifications



13.12.3 MOSER Whisky Glasses Sales, Revenue, Price and Gross Margin (2019-2024)

13.12.4 MOSER Main Business Overview

13.12.5 MOSER Latest Developments

14 RESEARCH FINDINGS AND CONCLUSION



List Of Tables

LIST OF TABLES

- Table 1. Whisky Glasses Annual Sales CAGR by Geographic Region (2019, 2023 &
- 2030) & (\$ millions)
- Table 2. Whisky Glasses Annual Sales CAGR by Country/Region (2019, 2023 & 2030) & (\$ millions)
- Table 3. Major Players of General Glasses
- Table 4. Major Players of Crystal Glasses
- Table 5. Global Whisky Glasses Sales by Type (2019-2024) & (K Units)
- Table 6. Global Whisky Glasses Sales Market Share by Type (2019-2024)
- Table 7. Global Whisky Glasses Revenue by Type (2019-2024) & (\$ million)
- Table 8. Global Whisky Glasses Revenue Market Share by Type (2019-2024)
- Table 9. Global Whisky Glasses Sale Price by Type (2019-2024) & (USD/Unit)
- Table 10. Global Whisky Glasses Sales by Application (2019-2024) & (K Units)
- Table 11. Global Whisky Glasses Sales Market Share by Application (2019-2024)
- Table 12. Global Whisky Glasses Revenue by Application (2019-2024)
- Table 13. Global Whisky Glasses Revenue Market Share by Application (2019-2024)
- Table 14. Global Whisky Glasses Sale Price by Application (2019-2024) & (USD/Unit)
- Table 15. Global Whisky Glasses Sales by Company (2019-2024) & (K Units)
- Table 16. Global Whisky Glasses Sales Market Share by Company (2019-2024)
- Table 17. Global Whisky Glasses Revenue by Company (2019-2024) (\$ Millions)
- Table 18. Global Whisky Glasses Revenue Market Share by Company (2019-2024)
- Table 19. Global Whisky Glasses Sale Price by Company (2019-2024) & (USD/Unit)
- Table 20. Key Manufacturers Whisky Glasses Producing Area Distribution and Sales Area
- Table 21. Players Whisky Glasses Products Offered
- Table 22. Whisky Glasses Concentration Ratio (CR3, CR5 and CR10) & (2019-2024)
- Table 23. New Products and Potential Entrants
- Table 24. Mergers & Acquisitions, Expansion
- Table 25. Global Whisky Glasses Sales by Geographic Region (2019-2024) & (K Units)
- Table 26. Global Whisky Glasses Sales Market Share Geographic Region (2019-2024)
- Table 27. Global Whisky Glasses Revenue by Geographic Region (2019-2024) & (\$ millions)
- Table 28. Global Whisky Glasses Revenue Market Share by Geographic Region (2019-2024)
- Table 29. Global Whisky Glasses Sales by Country/Region (2019-2024) & (K Units)
- Table 30. Global Whisky Glasses Sales Market Share by Country/Region (2019-2024)



- Table 31. Global Whisky Glasses Revenue by Country/Region (2019-2024) & (\$ millions)
- Table 32. Global Whisky Glasses Revenue Market Share by Country/Region (2019-2024)
- Table 33. Americas Whisky Glasses Sales by Country (2019-2024) & (K Units)
- Table 34. Americas Whisky Glasses Sales Market Share by Country (2019-2024)
- Table 35. Americas Whisky Glasses Revenue by Country (2019-2024) & (\$ Millions)
- Table 36. Americas Whisky Glasses Revenue Market Share by Country (2019-2024)
- Table 37. Americas Whisky Glasses Sales by Type (2019-2024) & (K Units)
- Table 38. Americas Whisky Glasses Sales by Application (2019-2024) & (K Units)
- Table 39. APAC Whisky Glasses Sales by Region (2019-2024) & (K Units)
- Table 40. APAC Whisky Glasses Sales Market Share by Region (2019-2024)
- Table 41. APAC Whisky Glasses Revenue by Region (2019-2024) & (\$ Millions)
- Table 42. APAC Whisky Glasses Revenue Market Share by Region (2019-2024)
- Table 43. APAC Whisky Glasses Sales by Type (2019-2024) & (K Units)
- Table 44. APAC Whisky Glasses Sales by Application (2019-2024) & (K Units)
- Table 45. Europe Whisky Glasses Sales by Country (2019-2024) & (K Units)
- Table 46. Europe Whisky Glasses Sales Market Share by Country (2019-2024)
- Table 47. Europe Whisky Glasses Revenue by Country (2019-2024) & (\$ Millions)
- Table 48. Europe Whisky Glasses Revenue Market Share by Country (2019-2024)
- Table 49. Europe Whisky Glasses Sales by Type (2019-2024) & (K Units)
- Table 50. Europe Whisky Glasses Sales by Application (2019-2024) & (K Units)
- Table 51. Middle East & Africa Whisky Glasses Sales by Country (2019-2024) & (K Units)
- Table 52. Middle East & Africa Whisky Glasses Sales Market Share by Country (2019-2024)
- Table 53. Middle East & Africa Whisky Glasses Revenue by Country (2019-2024) & (\$ Millions)
- Table 54. Middle East & Africa Whisky Glasses Revenue Market Share by Country (2019-2024)
- Table 55. Middle East & Africa Whisky Glasses Sales by Type (2019-2024) & (K Units)
- Table 56. Middle East & Africa Whisky Glasses Sales by Application (2019-2024) & (K Units)
- Table 57. Key Market Drivers & Growth Opportunities of Whisky Glasses
- Table 58. Key Market Challenges & Risks of Whisky Glasses
- Table 59. Key Industry Trends of Whisky Glasses
- Table 60. Whisky Glasses Raw Material
- Table 61. Key Suppliers of Raw Materials
- Table 62. Whisky Glasses Distributors List



- Table 63. Whisky Glasses Customer List
- Table 64. Global Whisky Glasses Sales Forecast by Region (2025-2030) & (K Units)
- Table 65. Global Whisky Glasses Revenue Forecast by Region (2025-2030) & (\$ millions)
- Table 66. Americas Whisky Glasses Sales Forecast by Country (2025-2030) & (K Units)
- Table 67. Americas Whisky Glasses Revenue Forecast by Country (2025-2030) & (\$ millions)
- Table 68. APAC Whisky Glasses Sales Forecast by Region (2025-2030) & (K Units)
- Table 69. APAC Whisky Glasses Revenue Forecast by Region (2025-2030) & (\$ millions)
- Table 70. Europe Whisky Glasses Sales Forecast by Country (2025-2030) & (K Units)
- Table 71. Europe Whisky Glasses Revenue Forecast by Country (2025-2030) & (\$ millions)
- Table 72. Middle East & Africa Whisky Glasses Sales Forecast by Country (2025-2030) & (K Units)
- Table 73. Middle East & Africa Whisky Glasses Revenue Forecast by Country (2025-2030) & (\$ millions)
- Table 74. Global Whisky Glasses Sales Forecast by Type (2025-2030) & (K Units)
- Table 75. Global Whisky Glasses Revenue Forecast by Type (2025-2030) & (\$ Millions)
- Table 76. Global Whisky Glasses Sales Forecast by Application (2025-2030) & (K Units)
- Table 77. Global Whisky Glasses Revenue Forecast by Application (2025-2030) & (\$ Millions)
- Table 78. Duccio di Segna Basic Information, Whisky Glasses Manufacturing Base, Sales Area and Its Competitors
- Table 79. Duccio di Segna Whisky Glasses Product Portfolios and Specifications
- Table 80. Duccio di Segna Whisky Glasses Sales (K Units), Revenue (\$ Million), Price (USD/Unit) and Gross Margin (2019-2024)
- Table 81. Duccio di Segna Main Business
- Table 82. Duccio di Segna Latest Developments
- Table 83. Vista Alegre Basic Information, Whisky Glasses Manufacturing Base, Sales Area and Its Competitors
- Table 84. Vista Alegre Whisky Glasses Product Portfolios and Specifications
- Table 85. Vista Alegre Whisky Glasses Sales (K Units), Revenue (\$ Million), Price (USD/Unit) and Gross Margin (2019-2024)
- Table 86. Vista Alegre Main Business
- Table 87. Vista Alegre Latest Developments
- Table 88. Normann Copenhagen Basic Information, Whisky Glasses Manufacturing
- Base, Sales Area and Its Competitors



Table 89. Normann Copenhagen Whisky Glasses Product Portfolios and Specifications

Table 90. Normann Copenhagen Whisky Glasses Sales (K Units), Revenue (\$ Million),

Price (USD/Unit) and Gross Margin (2019-2024)

Table 91. Normann Copenhagen Main Business

Table 92. Normann Copenhagen Latest Developments

Table 93. Rosenthal Basic Information, Whisky Glasses Manufacturing Base, Sales

Area and Its Competitors

Table 94. Rosenthal Whisky Glasses Product Portfolios and Specifications

Table 95. Rosenthal Whisky Glasses Sales (K Units), Revenue (\$ Million), Price

(USD/Unit) and Gross Margin (2019-2024)

Table 96. Rosenthal Main Business

Table 97. Rosenthal Latest Developments

Table 98. YALOS MURANO Basic Information, Whisky Glasses Manufacturing Base,

Sales Area and Its Competitors

Table 99. YALOS MURANO Whisky Glasses Product Portfolios and Specifications

Table 100. YALOS MURANO Whisky Glasses Sales (K Units), Revenue (\$ Million),

Price (USD/Unit) and Gross Margin (2019-2024)

Table 101. YALOS MURANO Main Business

Table 102. YALOS MURANO Latest Developments

Table 103. Degrenne Basic Information, Whisky Glasses Manufacturing Base, Sales

Area and Its Competitors

Table 104. Degrenne Whisky Glasses Product Portfolios and Specifications

Table 105. Degrenne Whisky Glasses Sales (K Units), Revenue (\$ Million), Price

(USD/Unit) and Gross Margin (2019-2024)

Table 106. Degrenne Main Business

Table 107. Degrenne Latest Developments

Table 108. Original Murano Glass Basic Information, Whisky Glasses Manufacturing

Base, Sales Area and Its Competitors

Table 109. Original Murano Glass Whisky Glasses Product Portfolios and Specifications

Table 110. Original Murano Glass Whisky Glasses Sales (K Units), Revenue (\$ Million),

Price (USD/Unit) and Gross Margin (2019-2024)

Table 111. Original Murano Glass Main Business

Table 112. Original Murano Glass Latest Developments

Table 113. MENU Basic Information, Whisky Glasses Manufacturing Base, Sales Area

and Its Competitors

Table 114. MENU Whisky Glasses Product Portfolios and Specifications

Table 115. MENU Whisky Glasses Sales (K Units), Revenue (\$ Million), Price

(USD/Unit) and Gross Margin (2019-2024)

Table 116. MENU Main Business



Table 117. MENU Latest Developments

Table 118. Paola C. Basic Information, Whisky Glasses Manufacturing Base, Sales Area and Its Competitors

Table 119. Paola C. Whisky Glasses Product Portfolios and Specifications

Table 120. Paola C. Whisky Glasses Sales (K Units), Revenue (\$ Million), Price

(USD/Unit) and Gross Margin (2019-2024)

Table 121. Paola C. Main Business

Table 122. Paola C. Latest Developments

Table 123. NUDE Basic Information, Whisky Glasses Manufacturing Base, Sales Area and Its Competitors

Table 124. NUDE Whisky Glasses Product Portfolios and Specifications

Table 125. NUDE Whisky Glasses Sales (K Units), Revenue (\$ Million), Price

(USD/Unit) and Gross Margin (2019-2024)

Table 126. NUDE Main Business

Table 127. NUDE Latest Developments

Table 128. Magnor Basic Information, Whisky Glasses Manufacturing Base, Sales Area and Its Competitors

Table 129. Magnor Whisky Glasses Product Portfolios and Specifications

Table 130. Magnor Whisky Glasses Sales (K Units), Revenue (\$ Million), Price

(USD/Unit) and Gross Margin (2019-2024)

Table 131. Magnor Main Business

Table 132. Magnor Latest Developments

Table 133. MOSER Basic Information, Whisky Glasses Manufacturing Base, Sales Area and Its Competitors

Table 134. MOSER Whisky Glasses Product Portfolios and Specifications

Table 135. MOSER Whisky Glasses Sales (K Units), Revenue (\$ Million), Price

(USD/Unit) and Gross Margin (2019-2024)

Table 136. MOSER Main Business

Table 137. MOSER Latest Developments



List Of Figures

LIST OF FIGURES

- Figure 1. Picture of Whisky Glasses
- Figure 2. Whisky Glasses Report Years Considered
- Figure 3. Research Objectives
- Figure 4. Research Methodology
- Figure 5. Research Process and Data Source
- Figure 6. Global Whisky Glasses Sales Growth Rate 2019-2030 (K Units)
- Figure 7. Global Whisky Glasses Revenue Growth Rate 2019-2030 (\$ Millions)
- Figure 8. Whisky Glasses Sales by Region (2019, 2023 & 2030) & (\$ Millions)
- Figure 9. Product Picture of General Glasses
- Figure 10. Product Picture of Crystal Glasses
- Figure 11. Global Whisky Glasses Sales Market Share by Type in 2023
- Figure 12. Global Whisky Glasses Revenue Market Share by Type (2019-2024)
- Figure 13. Whisky Glasses Consumed in Residential
- Figure 14. Global Whisky Glasses Market: Residential (2019-2024) & (K Units)
- Figure 15. Whisky Glasses Consumed in Commercial
- Figure 16. Global Whisky Glasses Market: Commercial (2019-2024) & (K Units)
- Figure 17. Global Whisky Glasses Sales Market Share by Application (2023)
- Figure 18. Global Whisky Glasses Revenue Market Share by Application in 2023
- Figure 19. Whisky Glasses Sales Market by Company in 2023 (K Units)
- Figure 20. Global Whisky Glasses Sales Market Share by Company in 2023
- Figure 21. Whisky Glasses Revenue Market by Company in 2023 (\$ Million)
- Figure 22. Global Whisky Glasses Revenue Market Share by Company in 2023
- Figure 23. Global Whisky Glasses Sales Market Share by Geographic Region (2019-2024)
- Figure 24. Global Whisky Glasses Revenue Market Share by Geographic Region in 2023
- Figure 25. Americas Whisky Glasses Sales 2019-2024 (K Units)
- Figure 26. Americas Whisky Glasses Revenue 2019-2024 (\$ Millions)
- Figure 27. APAC Whisky Glasses Sales 2019-2024 (K Units)
- Figure 28. APAC Whisky Glasses Revenue 2019-2024 (\$ Millions)
- Figure 29. Europe Whisky Glasses Sales 2019-2024 (K Units)
- Figure 30. Europe Whisky Glasses Revenue 2019-2024 (\$ Millions)
- Figure 31. Middle East & Africa Whisky Glasses Sales 2019-2024 (K Units)
- Figure 32. Middle East & Africa Whisky Glasses Revenue 2019-2024 (\$ Millions)
- Figure 33. Americas Whisky Glasses Sales Market Share by Country in 2023



- Figure 34. Americas Whisky Glasses Revenue Market Share by Country in 2023
- Figure 35. Americas Whisky Glasses Sales Market Share by Type (2019-2024)
- Figure 36. Americas Whisky Glasses Sales Market Share by Application (2019-2024)
- Figure 37. United States Whisky Glasses Revenue Growth 2019-2024 (\$ Millions)
- Figure 38. Canada Whisky Glasses Revenue Growth 2019-2024 (\$ Millions)
- Figure 39. Mexico Whisky Glasses Revenue Growth 2019-2024 (\$ Millions)
- Figure 40. Brazil Whisky Glasses Revenue Growth 2019-2024 (\$ Millions)
- Figure 41. APAC Whisky Glasses Sales Market Share by Region in 2023
- Figure 42. APAC Whisky Glasses Revenue Market Share by Regions in 2023
- Figure 43. APAC Whisky Glasses Sales Market Share by Type (2019-2024)
- Figure 44. APAC Whisky Glasses Sales Market Share by Application (2019-2024)
- Figure 45. China Whisky Glasses Revenue Growth 2019-2024 (\$ Millions)
- Figure 46. Japan Whisky Glasses Revenue Growth 2019-2024 (\$ Millions)
- Figure 47. South Korea Whisky Glasses Revenue Growth 2019-2024 (\$ Millions)
- Figure 48. Southeast Asia Whisky Glasses Revenue Growth 2019-2024 (\$ Millions)
- Figure 49. India Whisky Glasses Revenue Growth 2019-2024 (\$ Millions)
- Figure 50. Australia Whisky Glasses Revenue Growth 2019-2024 (\$ Millions)
- Figure 51. China Taiwan Whisky Glasses Revenue Growth 2019-2024 (\$ Millions)
- Figure 52. Europe Whisky Glasses Sales Market Share by Country in 2023
- Figure 53. Europe Whisky Glasses Revenue Market Share by Country in 2023
- Figure 54. Europe Whisky Glasses Sales Market Share by Type (2019-2024)
- Figure 55. Europe Whisky Glasses Sales Market Share by Application (2019-2024)
- Figure 56. Germany Whisky Glasses Revenue Growth 2019-2024 (\$ Millions)
- Figure 57. France Whisky Glasses Revenue Growth 2019-2024 (\$ Millions)
- Figure 58. UK Whisky Glasses Revenue Growth 2019-2024 (\$ Millions)
- Figure 59. Italy Whisky Glasses Revenue Growth 2019-2024 (\$ Millions)
- Figure 60. Russia Whisky Glasses Revenue Growth 2019-2024 (\$ Millions)
- Figure 61. Middle East & Africa Whisky Glasses Sales Market Share by Country in 2023
- Figure 62. Middle East & Africa Whisky Glasses Revenue Market Share by Country in 2023
- Figure 63. Middle East & Africa Whisky Glasses Sales Market Share by Type (2019-2024)
- Figure 64. Middle East & Africa Whisky Glasses Sales Market Share by Application (2019-2024)
- Figure 65. Egypt Whisky Glasses Revenue Growth 2019-2024 (\$ Millions)
- Figure 66. South Africa Whisky Glasses Revenue Growth 2019-2024 (\$ Millions)
- Figure 67. Israel Whisky Glasses Revenue Growth 2019-2024 (\$ Millions)
- Figure 68. Turkey Whisky Glasses Revenue Growth 2019-2024 (\$ Millions)
- Figure 69. GCC Country Whisky Glasses Revenue Growth 2019-2024 (\$ Millions)



- Figure 70. Manufacturing Cost Structure Analysis of Whisky Glasses in 2023
- Figure 71. Manufacturing Process Analysis of Whisky Glasses
- Figure 72. Industry Chain Structure of Whisky Glasses
- Figure 73. Channels of Distribution
- Figure 74. Global Whisky Glasses Sales Market Forecast by Region (2025-2030)
- Figure 75. Global Whisky Glasses Revenue Market Share Forecast by Region (2025-2030)
- Figure 76. Global Whisky Glasses Sales Market Share Forecast by Type (2025-2030)
- Figure 77. Global Whisky Glasses Revenue Market Share Forecast by Type (2025-2030)
- Figure 78. Global Whisky Glasses Sales Market Share Forecast by Application (2025-2030)
- Figure 79. Global Whisky Glasses Revenue Market Share Forecast by Application (2025-2030)



I would like to order

Product name: Global Whisky Glasses Market Growth 2024-2030

Product link: https://marketpublishers.com/r/G0E00D7E3513EN.html

Price: US\$ 3,660.00 (Single User License / Electronic Delivery)

If you want to order Corporate License or Hard Copy, please, contact our Customer

Service:

info@marketpublishers.com

Payment

To pay by Credit Card (Visa, MasterCard, American Express, PayPal), please, click button on product page https://marketpublishers.com/r/G0E00D7E3513EN.html

To pay by Wire Transfer, please, fill in your contact details in the form below:

First name:	
Last name:	
Email:	
Company:	
Address:	
City:	
Zip code:	
Country:	
Tel:	
Fax:	
Your message:	
	**All fields are required
	Custumer signature

Please, note that by ordering from marketpublishers.com you are agreeing to our Terms & Conditions at https://marketpublishers.com/docs/terms.html

To place an order via fax simply print this form, fill in the information below and fax the completed form to +44 20 7900 3970